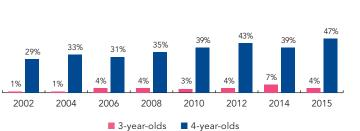
South Caroling



PERCENT OF STATE POPULATION ENROLLED*

STATE SPENDING PER CHILD ENROLLED* (2015 DOLLARS)



outh Carolina has two state-funded preschool programs administered by the state's new Office of Early Learning and Literacy (OELL), housed within SC Department of Education (SCDOE) and the Office of SC First Steps to School Readiness (First Steps). School districts are required to offer at least one part-day pre-K program. South Carolina added \$10.4 million in state funds to its pre-K spending, making the total amount \$60.2 million in 2014-2015.

The EIA Child Development Program (also called 4K) was initiated in 1984 by the South Carolina Education Improvement Act. The 25.3% of the districts that provide 4K services set their own eligibility criteria from a state-specified list of risk factors that include low parent education, history of foster care, homelessness, teen parents, and low income. State funding for the non-CDEP districts for half-day 4K is allocated to districts by the OELL and is based on the number of kindergarteners qualified for free or reduced-price lunch in each district. All of the 19,757 children who attended EIA 4K were served in public schools. About 25% of 4K programs have expanded the half-day program to provide school-day services using funds from other sources.

The Child Development Education Program (CDEP), the state's second early education initiative, was codified with the approval of the Read to Succeed legislation in June 2014 with passage of Act 284. CDEP is, therefore, no longer considered to be a pilot and its name reflects this change. CDEP was established in 2006, as a result of Abbeville County School District v. South Carolina. The court ruled that the state provide funding for school-day preschool in the counties named in the lawsuit if they opted to participate. Children qualified for free or reduced-price lunch, those receiving Medicaid, or those with a documented developmental delay were eligible. In 2014-2015, the program was expanded, with 68.6% of the 83 school districts providing CDEP. CDEP is administered by the OELL in public schools; for the 19.1% of children who are enrolled in private child-care centers, CDEP is administered by First Steps.

The Read to Succeed legislation requires that all pre-K students be given a readiness assessment beginning in 2014-2015. For the first year, only a language/literacy assessment is administered within 45 days of enrollment. In 2015-2016, programs will be able to choose from a list of three approved formative assessments.

OELL staff provides technical assistance to CDEP district coordinators, directors, and teachers through email, phone correspondence, and requisite onsite monitoring visits to the public school-based classrooms. Monitoring visits include an evaluation based on the ELLCO (Early Language and Literacy Classroom Observation) checklist and a fidelity verification measuring the curriculum being implemented. Feedback is provided to the district coordinators and to the teachers for quality improvements.

First Steps Regional Coordinators make both announced and unannounced monitoring and technical assistance visits to funded CDEP classrooms in private child-care centers throughout the school year. These technical assistance visits may include unannounced evaluative monitoring using an ERS Assessment appropriate to measure the curricular fidelity. Deficiencies noted during monitoring visits will be reviewed with the program administrator and shall form the basis of a Programmatic Improvement and Technical Assistance Plan.

All pre-K classes must be conducted in English only. In efforts to support teachers working with DLLs, professional development in best practices on teaching DLLs was offered statewide through a partnership with the Department of Social Services and other partners. In kindergarten, proficiency benchmarks have been established to exit children from DLL status.

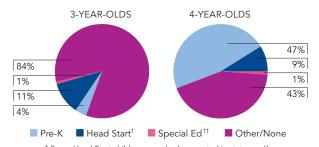
South Carolina's general contribution and commitment to state-funded prekindergarten, including state expenditure and enrollment for both 4K and CDEP, are summarized in the first two pages of their state profile. The 4K program is the focus of the third page and the fourth page covers the Child Development Education Program.

STATE OVERVIEW

ACCESS

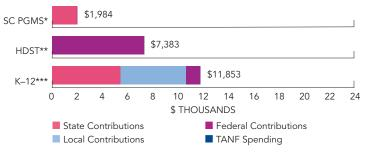
Total state program enrollment	
Total state spending	\$60,252,483
State spending per child enrolled	\$1,981
All reported spending per child enrolled*	\$1,984

STATE PRE-K AND HEAD START ENROLLMENT AS PERCENTAGE OF TOTAL POPULATION



 † Some Head Start children may also be counted in state pre-K. †† Estimates children in special education not also enrolled in state pre-K or Head Start.

SPENDING PER CHILD ENROLLED



* Pre-K programs may receive additional funds from federal or local sources that are not included in this figure.

** Head Start per-child spending for the 2014-2015 year includes funding only for 3- and 4-year-olds served. Past years' figures have unintentionally included funds for Early Head Start.

*** K–12 expenditures include capital spending as well as current operating expenditures. Data are for the '14-'15 school year, unless otherwise noted.

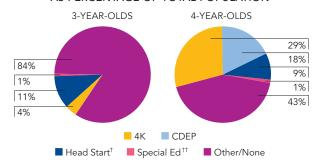


SOUTH CAROLINA EIA CHILD DEVELOPMENT PROGRAM (4K)

ACCESS

Total state program enrollment19,757
School districts that offer state program26% (school districts)
Income requirement
Hours of operation2.5 hours/day, 5 days/week
Operating scheduleSchool or academic year
Special education enrollment, ages 3 and 44,515
Federally funded Head Start enrollment, ages 3 and 411,553
State-funded Head Start enrollment, ages 3 and 40

STATE PRE-K AND HEAD START ENROLLMENT AS PERCENTAGE OF TOTAL POPULATION



[†] Some Head Start children may also be counted in state pre-K. ^{††} Estimates children in special education not also enrolled in state pre-K or Head Start.

QUALITY STANDARDS CHECKLIST

POLICY	STATE PRE-K REQUIREMENT	BENCHMARK		QUIREMENT NCHMARK?
Early learning standards	Comprehensive	Comprehensive	\checkmark	
Teacher degree	BA ¹	ВА	\checkmark	
Teacher specialized trainingECE Li	censure; EC Endorsement	Specializing in pre-K	\checkmark	
Assistant teacher degreeNo r	minimum degree required	CDA or equivalent		
Teacher in-service	6 credit hours/5 years	At least 15 hours/year		TOTAL
Maximum class size 3-year-olds 4-year-olds	20	20 or lower		BENCHMARKS MET
Staff-child ratio 3-year-olds 4-year-olds	1:10	1:10 or better		6
Screening/referralImmu and support services	unizations; developmental	Vision, hearing, health; and at least 1 support service		
Meals	Snack	At least 1/day		
Monitoring	None	Site visits		

RESOURCES

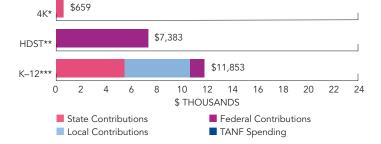
Total state pre-K spending	\$13,013,846
Local match required?	No
State spending per child enrolled	\$659
All reported spending per child enrolled*	\$659

* Pre-K programs may receive additional funds from federal or local sources that are not included in this figure.

** Head Start per-child spending for the 2014-2015 year includes funding only for 3- and 4-year-olds served. Past years' figures have unintentionally included funds for Early Head Start.

*** K–12 expenditures include capital spending as well as current operating expenditures. Data are for the '14-'15 school year, unless otherwise noted.

SPENDING PER CHILD ENROLLED

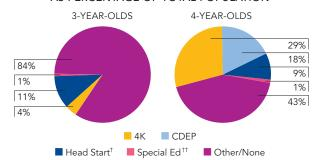


SOUTH CAROLINA CHILD DEVELOPMENT EDUCATION PROGRAM (CDEP)

ACCESS

Total state program enrollment10,665
School districts that offer state program74% (school districts)
Income requirement
Hours of operation6.5 hours/day, 5 days/week
Operating scheduleState determined; 180 days
Special education enrollment, ages 3 and 44,515
Federally funded Head Start enrollment, ages 3 and 411,553
State-funded Head Start enrollment, ages 3 and 40

STATE PRE-K AND HEAD START ENROLLMENT AS PERCENTAGE OF TOTAL POPULATION



[†] Some Head Start children may also be counted in state pre-K. ^{††} Estimates children in special education not also enrolled in state pre-K or Head Start.

QUALITY STANDARDS CHECKLIST

POLICY	STATE PRE-K REQUIREMENT	BENCHMARK		QUIREMENT NCHMARK?
Early learning standards	Comprehensive	Comprehensive	\checkmark	
Teacher degree	BA (public); AA (nonpublic) ¹	ВА		
Teacher specialized training	ECE Licensure (public)	Specializing in pre-K	\checkmark	
Assistant teacher degree	Completion of ECD 101 course	CDA or equivalent		
Teacher in-service		At least 15 hours/year	\checkmark	TOTAL
3-year-olds	NA 	20 or lower		BENCHMARKS MET
3-year-olds	NA 	1:10 or better		7
	Vision; hearing; immunizations; developmental; and support services			
Meals	Lunch	At least 1/day	V	
Monitoring	Site visits and other monitoring ²	Site visits		

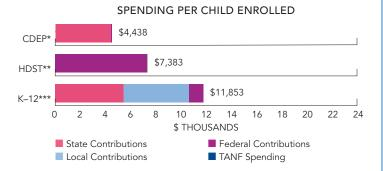
RESOURCES

Total state pre-K spending	\$47,238,637
Local match required?	No
State spending per child enrolled	\$4,429
All reported spending per child enrolled*	\$4,438

 \star Pre-K programs may receive additional funds from federal or local sources that are not included in this figure.

** Head Start per-child spending for the 2014-2015 year includes funding only for 3- and 4-year-olds served. Past years' figures have unintentionally included funds for Early Head Start.

*** K–12 expenditures include capital spending as well as current operating expenditures. Data are for the '14-'15 school year, unless otherwise noted.



¹ Lead teachers in nonpublic settings must be enrolled in, and demonstrating progress toward, the completion of a teacher education program within four years.

- ² Site visits are conducted annually in DSS programs and for DOE programs in their first year. Continuing DOE sites are randomly selected to receive a site visit. This does not meet NIEER's quality
- standard benchmark.