

Const of the second of the second

NO PROGRAM

ACCESS RANKINGS 4-YEAR-OLDS 3-YEAR-OLDS

88

RESOURCES RANKINGS STATE SPENDING ALL REPORTED SPENDING

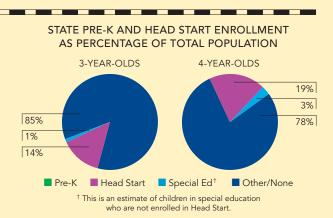


No Program

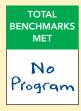
THE STATE OF PRESCHOOL 2009 - STATE PRESCHOOL YEARBOOK - NATIONAL INSTITUTE FOR EARLY EDUCATION RESEARCH - WWW.NIEER.ORG

ACCESS

| Total state program enrollment | 0 |
|---|-------|
| School districts that offer state program | NA |
| Income requirement | NA |
| Hours of operation | NA |
| Operating schedule | NA |
| Special education enrollment | 1,037 |
| Federally funded Head Start enrollment | 3,879 |
| State-funded Head Start enrollment | 0 |
| | |



QUALITY STANDARDS CHECKLIST



RESOURCES

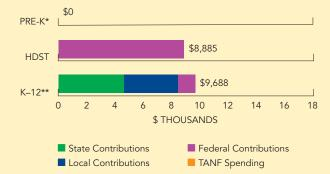
| Total state pre-K spending | \$0 |
|---|-----|
| Local match required? | NA |
| State Head Start spending | \$0 |
| State spending per child enrolled | \$0 |
| All reported spending per child enrolled* | \$0 |

* Pre-K programs may receive additional funds from federal or local sources that are not included in this figure.

**K–12 expenditures include capital spending as well as current operating expenditures.

Data are for the '08-'09 school year, unless otherwise noted.

SPENDING PER CHILD ENROLLED



7

89