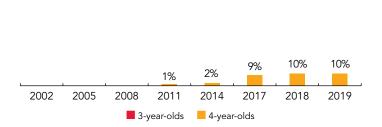
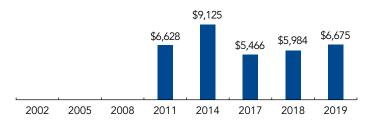
Rhode Island

PERCENT OF STATE POPULATION ENROLLED

STATE SPENDING PER CHILD ENROLLED (2019 DOLLARS)





OVERVIEW

Rhode Island preschool enrolled 1,080 children in 2018-2019, the same number as in 2017-2018. State funding totaled \$7,209,482, up \$746,322 (12%), adjusted for inflation, since last year. State spending per child equaled \$6,675 in 2018-2019, up \$691 from 2017-2018, adjusted for inflation. Rhode Island met 10 of 10 quality standards benchmarks.

WHAT'S NEW

The Rhode Island State Pre-Kindergarten Program expanded by 340 seats for the 2019-2020 school year and began to braid funding with federal Head Start funding. At the end of 2019, the Rhode Island Executive Office of Health and Human Services was awarded a Preschool Development Grant Birth through Age Five Renewal award for \$27 million over three years. Approximately \$3 million will be used each year to continue adding seats to provide access to high-quality Pre-K programs for 4 year olds.

BACKGROUND

The Rhode Island State PreKindergarten Program, launched in 2009, is provided in public schools, Head Start programs, and private child care. All children who turn 4 years old by September 1 and are living in participating communities are eligible for the program, but enrollment is determined by lottery.

The Rhode Island Department of Education oversees the pre-K program, which is funded through the Rhode Island school funding formula, approved in 2010. Using a phased-in approach, \$10 million is to be invested over 10 years to expand access to high-quality pre-K, beginning with communities with a high proportion of children eligible for free or reduced-price lunch.

In 2014, Rhode Island received a \$19 million federal Preschool Development Grant (PDG) to expand access to its high-quality pre-K program. PDG funding was used to expand access in high-need communities and to improve program monitoring, evaluation, and technical assistance. As a result of PDG support, enrollment nearly doubled between the 2015-2016 and 2016-2017 school years, and leveled off as planned in 2017-2018 and 2018-2019.

Teachers in the program must hold a bachelor's degree with an early childhood teaching certificate. The Rhode Island Department of Elementary and Secondary Education provides training and technical assistance through a vendor to all staff on an ongoing basis. The Rhode Island Pre-Kindergarten Program has been assessed for both process quality and program impact/child outcomes, including classroom quality and child outcomes in literacy, arithmetic, and social-emotional development. Additionally, a new evaluation of the program is underway, which will gauge child outcomes, overarching classroom quality and include an analysis of long-term costs.

ACCESS RANKINGS		
4-YEAR-OLDS	3-YEAR-OLDS	
35	None Served	

RESOURCE RANKINGS			
STATE SPENDING	ALL REPORTED SPENDING		
12	3		

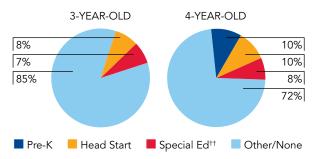


RHODE ISLAND STATE PREKINDERGARTEN PROGRAM

ACCESS

Total state pre-K enrollment
School districts that offer state program28% (communities)
Income requirement
Minimum hours of operation 6 hours/day; 5 days/week
Operating scheduleSchool or academic year
Special education enrollment, ages 3 and 4
Federally funded Head Start enrollment, ages 3 and 4 1,877
State-funded Head Start enrollment, ages 3 and 4

PERCENT OF POPULATION ENROLLED IN PUBLIC ECE



 $^{^{\}dagger\dagger}$ Estimates children in special education not also enrolled in state pre-K or Head Start.

QUALITY STANDARDS CHECKLIST

POLICY	RI PRE-K REQUIREMENT	BENCHMARK	REQUIREMENT MEETS BENCHMARK?
Early learning & development standards	Comprehensive, aligned, supported, culturally sensitive	Comprehensive, aligned, supported, culturally sensitive	\checkmark
Curriculum supports	Approval process & supports	Approval process & supports	\checkmark
Teacher degree	BA	ВА	\checkmark
Teacher specialized training	ECE	Specializing in pre-K	✓
Assistant teacher degree	HSD + 12 ECE/CD credits (public); HSD + 12 ECE/CD credits or a CDA (nonpublic)	CDA or equivalent	✓
Staff professional development	20 hours/year; PD plans; Coaching	For teachers & assistants: At least 15 hours/year; individual PD plans; coaching	\checkmark
Maximum class size	18 (4-year-olds)	20 or lower	✓
Staff-child ratio	1:9 (4-year-olds)	1:10 or better	✓
Screening & referral	Vision, hearing, health & more	Vision, hearing & health screenings; & referral	\checkmark
Continuous quality improvement system	Structured classroom observations; Data used for program improvement	Structured classroom observations; data used for program improvement	✓

For more information about the benchmarks, see the Executive Summary and Roadmap to State Profile Pages.

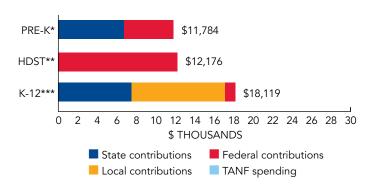
10

RESOURCES

Total state pre-K spending	\$7,209,482
Local match required?	No
State Head Start spending	\$1,190,000
State spending per child enrolled	\$6,675
All reported spending per child enrolled*	\$11,784

Pre-K programs may receive additional funds from federal or local sources that are not included in this figure.

SPENDING PER CHILD ENROLLED



^{**} Head Start per-child spending includes funding only for 3- and 4-year-olds.

^{***} K-12 expenditures include capital spending as well as current operating expenditures.