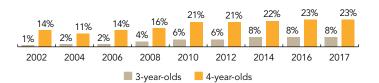
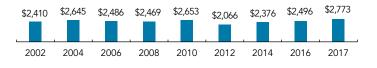
Colorado

PERCENT OF STATE POPULATION ENROLLED

STATE SPENDING PER CHILD ENROLLED (2017 DOLLARS)





he Colorado Preschool Program (CPP) was launched in 1988 in an effort to target 3- and 4-year-olds in need of language development support, with the goal of lowering school dropout rates and reducing dependence on public assistance. In 1992, CPP became a permanent program and expanded its target population to all children who lack overall school readiness due to family risk factors. Risk factors for eligibility are defined in statute and include eligibility for free or reduced-price meals, being a dual language learner, being in foster care, a family history of abuse or neglect, homelessness, parental substance abuse, or having a teen parent, as well as locally determined risk factors. Four-year-olds must meet at least one risk factor to enroll in CPP, while 3-year-olds are required to meet a minimum of three risk factors.

In the 2016-2017 school year, 98% of the 179 school districts in Colorado offered CPP. Two types of slots can be allocated to districts: CPP slots, which can be used to serve eligible pre-K students, and Early Childhood At-Risk Enhancement (ECARE) slots, which can be used to serve pre-K students or to provide full-day opportunities for eligible kindergartners. Two half-day slots can be combined to create full-day opportunities for pre-K children with very high needs. In the 2016-2017 school year, 21,622 pre-K children attended CPP/ECARE, a slight increase from the previous year.

Schools may subcontract with private child care centers, Head Start, or other community-based or public agencies. The Charter School Institute also participates in the Colorado Preschool Program as a direct recipient of funds. Funding is awarded competitively with priority given to districts not currently participating in CPP. CPP may use additional funding sources, such as federal Head Start money, to extend the program day, supplement services, or provide wraparound care.

CPP funding is determined through the Colorado school finance formula, with preschoolers receiving half the amount of students in grades 1 through 12. These funds are distributed directly to public schools, which are given a predetermined number of half-day slots to serve eligible children. Beginning in 2010-2012, the state enacted consecutive budget cuts, including a reduction in funding available for K–12 students. During those years, funding for CPP dropped by \$6 million to \$67 million. Funding for CPP has since recovered, with total state and local funding (through a required local match) in 2016-2017 at \$88.5 million.



RESOURCE RANKINGS			
STATE SPENDING	ALL REPORTED SPENDING		
39	35		

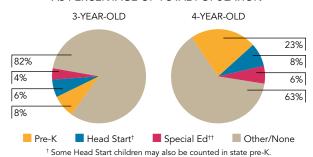
TOTAL BENCHMARKS MET		
CURRENT STANDARDS	NEW STANDARDS	
6	5	

COLORADO PRESCHOOL PROGRAM

ACCESS

Total state pre-K enrollment	21,622
School districts that offer state program	98%
Income requirement	185% FPL
Minimum hours of operation	2.5 hours/day
Operating scheduleSchool	or academic year
Special education enrollment, ages 3 and 4	8,081
Federally funded Head Start enrollment, ages 3 and 4	4 8,861
State-funded Head Start enrollment, ages 3 and 4	0

STATE PRE-K AND HEAD START ENROLLMENT AS PERCENTAGE OF TOTAL POPULATION



† Estimates children in special education not also enrolled in state pre-K or Head Start.

OUALITY STANDARDS CHECKLIST

QUALITY STANDARDS CHECKLIST						
POLICY	CO PRE-K REQUIREMENT	CURRENT BENCHMARK	MEETS CURRENT BENCHMARK?	NEW BENCHMARK	MEETS NEW BENCHMARK?	
Early learning & development standards	Comprehensive, aligned, supported, culturally sensitive	Comprehensive	✓	Comprehensive, aligned, supported, culturally sensitive	\checkmark	
Curriculum supports	Approval process & supports	New in 2015-2016	_	Approval process & supports	✓	
Teacher degree	CDA	BA		ВА		
Teacher specialized training	CDA	Specializing in pre-K	\checkmark	Specializing in pre-K	\checkmark	
Assistant teacher degree	None	CDA or equivalent		CDA or equivalent		
Staff professional development	15 hours/year	For teachers: At least 15 hours/year	✓	For teachers & assistants: At least 15 hours/year; individual PD plans; coaching		
Maximum class size	16 (3- & 4-year-olds)	20 or lower	✓	20 or lower	✓	
Staff-child ratio	1:8 (3- & 4-year-olds)	1:10 or better	✓	1:10 or better	✓	
Screening & referral	Support services	Vision, hearing, health & at least one support service		Vision, hearing & health screenings; & referral		
Meals	Depends on length of program day	At least one meal/day		Discontinued	_	
Monitoring/ Continuous quality improvement system	Structured classroom observations (above QRIS Level 1); Data used for program improvement	Site visits	✓	Structured classroom observation; program improvement plan		
			6		5	

RESOURCES

Total state pre-K spending	\$59,948,508
Local match required?	Yes
State Head Start spending	\$0
State spending per child enrolled	\$2,773
All reported spending per child enrolled*	\$4 095

Pre-K programs may receive additional funds from federal or local sources that are not included in this figure.

\$4,095 HDST** \$9,226 K-12*** \$12,978 0 2 4 6 8 10 12 14 16 18 20 22 24 26 28 \$THOUSANDS State contributions Local contributions TANF spending

 $^{^{\}star\star}$ Head Start per-child spending includes funding only for 3- and 4-year-olds.

^{***} K-12 expenditures include capital spending as well as current operating expenditures.