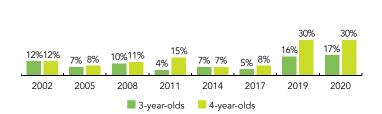


PERCENT OF STATE POPULATION ENROLLED

STATE SPENDING PER CHILD ENROLLED (2020 DOLLARS)





OVERVIEW

Massachusetts preschool programs enrolled 37,543 children in 2019-2020, an increase of 297 children from the prior year. State funding totaled \$105,778,125, up \$3,134,076 (3%), adjusted for inflation, since last year. State spending per child equaled \$2,818 in 2019-2020, up \$62 from 2018-2019, adjusted for inflation. Massachusetts met an average of 5 of 10 quality standards benchmarks.

WHAT'S NEW

In March 2020, all public preschool programs closed due to the COVID-19 pandemic, but all programs were required to provide remote instruction. For the UPK program, increased budget flexibility allowed programs the ability to move funds to provide virtual learning and supports.

BACKGROUND

In 2005, Massachusetts established the Department of Early Education and Care (EEC) and launched its Universal Pre-Kindergarten (UPK) initiative, which serves children from age 2 years, 9 months, until they arrive at the locally determined kindergarten eligibility age. During the 2019-2020 program year, the state issued \$5.6 million in grants through an open competitive procurement, further supported by \$33 million in federal CCDF grants. Individual child eligibility for enrollment in a UPK classroom is not based on income level, although programs must be willing to serve children from families with income levels at or below 85% of the state's median income (SMI).

Public schools, private child care centers, Head Start programs, family child care, and faith-based centers are eligible for UPK grants if they offer full-day, full-year services. UPK is usually a competitive grant program, though renewal grants have been used in recent years.

To have an income-eligible contract and/or voucher agreement in place, UPK programs are required to reach at least a Level 3 in EEC's Quality Rating and Improvement System (QRIS) and be willing to accept EEC subsidized or low-income children. UPK programs are also required to be accredited by one of several eligible agencies (including NAEYC), and to collect observational formative assessment data on all children in a UPK classroom. As part of the grant requirements, UPK programs must provide the state with: (1) child-level data using either a State Assigned Student Identification or program-specific child ID number and (2) staff information from EEC's Professional Qualifications (PQ) Registry.

Massachusetts also supports preschool enrollment through the Chapter 70 funding stream which is the state's funding formula for K–12 public schools. The Chapter 70 program is included in the State of Preschool report for the third time this year. During 2019-2020, over \$100.2 million supported preschool-age children, and a local match is also required. All children in the state are eligible and are served in public school settings, but local districts can set their own eligibility priorities. The Chapter 70 funding stream previously only supported preschool-age children with an IEP/IFSP but in recent years was expanded to also support general education preschool students. Lead teachers are required to have at least a bachelor's degree and a Preschool through Grade 2 license.

Previously, Massachusetts also supported preschool through the Inclusive Preschool Learning Environments (IPLE) Grant, or the Grant 391 program, which was designed to support inclusive learning environments serving preschool-age children with and without disabilities in high-quality early education and care settings. However, funding for IPLE is being phased out through fiscal year 2020.

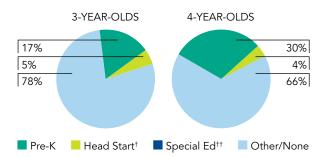
Massachusetts' overall support for state-funded preschool, including enrollment and funding for both Chapter 70 and UPK, is depicted in the first two pages of this state profile. The third page focuses solely on UPK and the fourth page provides information on Chapter 70.

MASSACHUSETTS STATE OVERVIEW

ACCESS

Total state pre-K enrollment
Special education enrollment, ages 3 and 4
Federally funded Head Start enrollment, ages 3 and 4 9,498
State-funded Head Start enrollment, ages 3 and 4 126

PERCENT OF POPULATION ENROLLED IN PUBLIC ECE

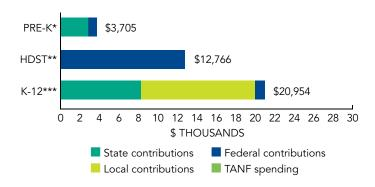


 † Some Head Start children may also be counted in state pre-K (Chapter 70). † Estimates children in special education not also enrolled in state pre-K or Head Start.

RESOURCES

Total state pre-K spending	\$105,778,125
State Head Start spending	\$15,000,000
State spending per child enrolled	\$2,818
All reported spending per child enrolled*	\$3,705

SPENDING PER CHILD ENROLLED



- * $\,$ Pre-K programs may receive additional funds from federal or local sources that are not included in this figure.
- ** Head Start per-child spending includes funding only for 3- and 4-year-olds.
- *** K-12 expenditures include capital spending as well as current operating expenditures.

ACCESS RANKINGS	
4-YEAR-OLDS	3-YEAR-OLDS
24	6

RESOURCE RANKINGS		
STATE SPENDING	ALL REPORTED SPENDING	
40	36	

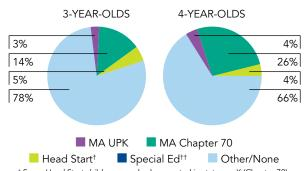


MASSACHUSETTS UNIVERSAL PRE-KINDERGARTEN (UPK)

ACCESS

School districts that offer state program............... 16% (communities) Income requirement No income requirement Minimum hours of operation...... Determined locally

PERCENT OF POPULATION ENROLLED IN PUBLIC ECE



[†] Some Head Start children may also be counted in state pre-K (Chapter 70). †† Estimates children in special education not also enrolled in state pre-K or Head Start.

DECLUDENTENIT

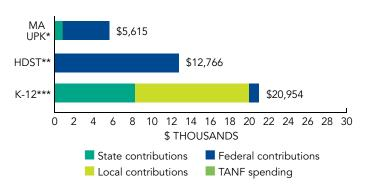
QUALITY STANDARDS CHECKLIST

POLICY	MA UPK REQUIREMENT	BENCHMARK	REQUIREMENT MEETS BENCHMARK?
Early learning & development standards	Comprehensive, aligned, supported, culturally sensitive	Comprehensive, aligned, supported, culturally sensitive	
Curriculum supports	Approval process & supports	Approval process & supports	\checkmark
Teacher degree	BA (public); HSD (nonpublic)	ВА	
Teacher specialized training	3 ECE credits	Specializing in pre-K	
Assistant teacher degree	HSD	CDA or equivalent	
Staff professional development	150 hours/5 years (public teachers); 20 hours/year (nonpublic teachers & assistants); PD plans; Coaching for some teachers	For teachers & assistants: At least 15 hours/year; individual PD plans; coaching	
Maximum class size	20 (3- & 4-year-olds)	20 or lower	\checkmark
Staff-child ratio	1:6-10 (3- & 4-year-olds)	1:10 or better	✓
Screening & referral	Required screenings vary by auspice	Vision, hearing & health screenings; & referral	
Continuous quality improvement system	Structured classroom observations; Data used for program improvement	Structured classroom observations; data used for program improvement	\checkmark
For more information about the b	enchmarks, see the Executive Summary and Roa	dmap to State Profile Pages.	5

RESOURCES

Total state pre-K spending	\$5,570,318
Local match required?	No
State spending per child enrolled	\$804
All reported spending per child enrolled*	\$5,615

SPENDING PER CHILD ENROLLED



Pre-K programs may receive additional funds from federal or local sources that are not included in

^{**} Head Start per-child spending includes funding only for 3- and 4-year-olds.

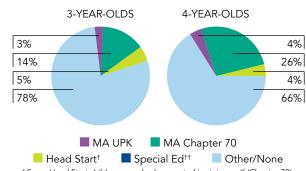
^{***} K-12 expenditures include capital spending as well as current operating expenditures.

MASSACHUSETTS CHAPTER 70

ACCESS

Total state pre-K enrollment	30,616
School districts that offer state program	69%
Income requirement	No income requirement
Minimum hours of operation	Determined locally
Operating schedule	Determined locally

PERCENT OF POPULATION ENROLLED IN PUBLIC ECE



 $^{^\}dagger$ Some Head Start children may also be counted in state pre-K (Chapter 70). † Estimates children in special education not also enrolled in state pre-K or Head Start.

QUALITY STANDARDS CHECKLIST

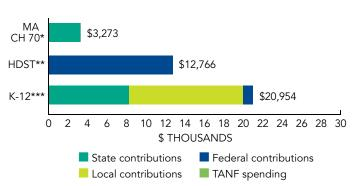
POLICY	MA CHAPTER 70 REQUIREMENT	BENCHMARK	REQUIREMENT MEETS BENCHMARK?
Early learning & development standards	Comprehensive, aligned, supported, culturally sensitive	Comprehensive, aligned, supported, culturally sensitive	$ \overline{\checkmark} $
Curriculum supports	Approval process & supports	Approval process & supports	✓
Teacher degree	BA	ВА	
Teacher specialized training	Pre-K-2	Specializing in pre-K	✓
Assistant teacher degree	Determined locally	CDA or equivalent	
Staff professional development	150 Professional Development Points/ 5 years (teachers only); PD plans (teachers only)	For teachers & assistants: At least 15 hours/year; individual PD plans; coaching	
Maximum class size	No limit (3- & 4-year-olds)	20 or lower	
Staff-child ratio	No limit (3- & 4-year-olds)	1:10 or better	
Screening & referral	Vision, hearing, physical exam; Referrals not required	Vision, hearing & health screenings; & referral	
Continuous quality improvement system	Structured classroom observations; Data used for program improvement	Structured classroom observations; data used for program improvement	\checkmark
For more information about the b	enchmarks, see the Executive Summary and Roa	dmap to State Profile Pages.	5

RESOURCES

Total state pre-K spending	\$100,207,807
Local match required?	No
State spending per child enrolled	\$3,273
All reported spending per child enrolled*	\$3,273

Pre-K programs may receive additional funds from federal or local sources that are not included in this figure.

SPENDING PER CHILD ENROLLED



 $^{^{\}star\star}$ Head Start per-child spending includes funding only for 3- and 4-year-olds.

^{***} K-12 expenditures include capital spending as well as current operating expenditures.