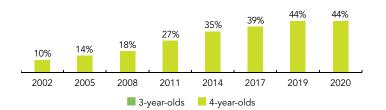


PERCENT OF STATE POPULATION ENROLLED

STATE SPENDING PER CHILD ENROLLED (2020 DOLLARS)





OVERVIEW

Maine preschool enrolled 6,155 children in 2019-2020, an increase of 40 children from the prior year. State funding totaled \$23,887,543, up \$1,343,118 (6%), adjusted for inflation, since last year. State spending per child equaled \$3,881 in 2019-2020, up \$194 from 2018-2019, adjusted for inflation. Maine met 9 of 10 quality standards benchmarks.

WHAT'S NEW

The Maine Department of Education (DOE) was awarded a Preschool Development Grant Birth through Five award in 2018 for over \$1 million to conduct a needs assessment of programs and services for children birth to age five and their families to determine overlaps and gaps. The state received an extension to use funds through December 31, 2020. In March state-funded preschool programs had the option to close due to the COVID-19 pandemic. Decisions to close and reopening delivery options (in-person, hybrid, or remote) were made at the local level.

BACKGROUND

Maine established its Two-Year Kindergarten initiative in 1983 by allocating resources to local districts through the school funding formula. Since 2007, state-funded programs for 4-year-olds have been separately defined as the Public Preschool Program (PPP), still funded through Maine's school funding formula, with distribution of funds to 150 of the 194 school administrative units (SAUs) that operated kindergarten.

PPP classrooms function as either stand-alone programs located in public schools or SAUs partner with community-based child care programs or Head Start agencies. Schools are required to provide a local match to draw down a per-pupil state subsidy. The required local match is part of the school funding formula based on property wealth.

Maine's Public Preschool Program Standards, promulgated as a regulation in December 2014, outlined programmatic changes including reduced child-staff ratio and group size, the use of evidence-based curricula, and child screening and assessments.

ACCESS RANKINGS		
4-YEAR-OLDS	3-YEAR-OLDS	
12	None Served	

RESOURCE RANKINGS			
STATE SPENDING	ALL REPORTED SPENDING		
31	16		

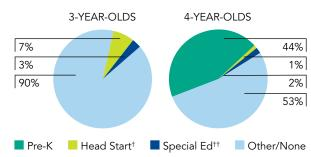


MAINE PUBLIC PRESCHOOL PROGRAM

ACCESS

Total state pre-K enrollment
School districts that offer state program
Income requirementNo income requirement
Minimum hours of operation
Operating scheduleSchool or academic year
Special education enrollment, ages 3 and 4
Federally funded Head Start enrollment, ages 3 and 4 2,209
State-funded Head Start enrollment, ages 3 and 4 0

PERCENT OF POPULATION ENROLLED IN PUBLIC ECE



 † Estimates children in Head Start not also enrolled in state pre-K. † Estimates children in special education not also enrolled in state pre-K or Head Start.

QUALITY STANDARDS CHECKLIST

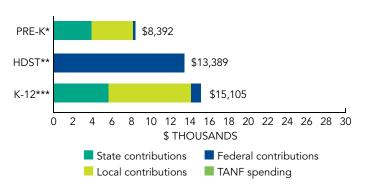
POLICY	ME PRE-K REQUIREMENT	BENCHMARK	REQUIREMENT MEETS BENCHMARK?
Early learning & development standards	Comprehensive, aligned, supported, culturally sensitive	Comprehensive, aligned, supported, culturally sensitive	✓
Curriculum supports	Approval process & supports	Approval process & supports	\checkmark
Teacher degree	BA	ВА	\checkmark
Teacher specialized training	ECE	Specializing in pre-K	\checkmark
Assistant teacher degree	Educator Technician II	CDA or equivalent	\checkmark
Staff professional development	6 credit hours/5 years (teachers only); PD plans (teachers only)	For teachers & assistants: At least 15 hours/year; individual PD plans; coaching	
Maximum class size	16 (4-year-olds)	20 or lower	\checkmark
Staff-child ratio	1:8 (4-year-olds)	1:10 or better	\checkmark
Screening & referral	Vision, hearing, health & more	Vision, hearing & health screenings; & referral	✓
Continuous quality improvement system	Structured classroom observations; Data used for program improvement	Structured classroom observations; data used for program improvement	✓
For more information about the benchmarks, see the Executive Summary and Roadmap to State Profile Pages.			9

RESOURCES

Total state pre-K spending	\$23,887,543
Local match required?	Yes
State Head Start spending	\$3,124,038
State spending per child enrolled	\$3,881
All reported spending per child enrolled*	\$8,392

Pre-K programs may receive additional funds from federal or local sources that are not included in this figure.

SPENDING PER CHILD ENROLLED



^{**} Head Start per-child spending includes funding only for 3- and 4-year-olds.

^{***} K–12 expenditures include capital spending as well as current operating expenditures.