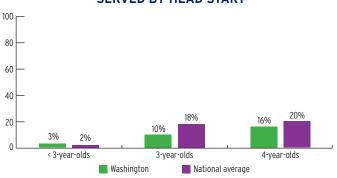
# WASHINGTON Head Start & Early Head Start 2014-2015 Overview

# FEDERALLY FUNDED ENROLLMENT

	NUMBER Enrolled	PERCENT OF STATE	PERCENT OF LOW-INCOME
TOTAL	13,453	3%	7%
Pregnant Women	273	N/A	N/A
< 3-Year-Olds	2,969	1%	3%
3-Year-Olds	4,101	5%	10%
4-Year-Olds	6,110	7%	16%

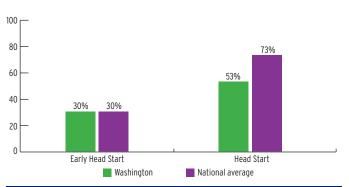
# **ENROLLMENT**

#### PERCENT OF LOW-INCOME CHILDREN SERVED BY HEAD START



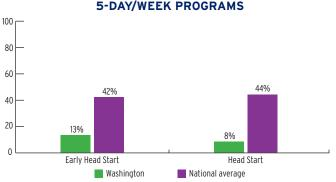
# TEACHER DEGREE

#### PERCENT OF TEACHERS WITH BA OR HIGHER



## **PROGRAM DURATION**

# PERCENT OF CHILDREN IN SCHOOL-DAY, 5-DAY/WEEK PROGRAMS

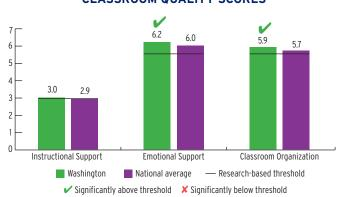


## **FEDERAL FUNDING**

	FUNDING
Total Federal Funding	\$138,345,728
Early Head Start Funding	\$39,713,000
Head Start Funding	\$98,632,728

# QUALITY

#### **CLASSROOM QUALITY SCORES**



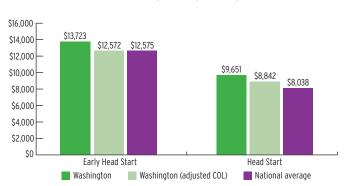
# **TEACHER SALARY**

#### **AVERAGE SALARY OF TEACHERS WITH A BA DEGREE**



## **FUNDING**

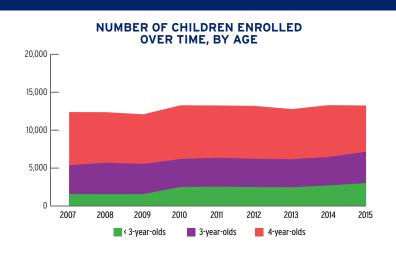
#### FEDERAL FUNDING PER CHILD



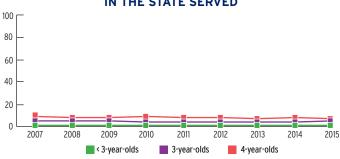
# **WASHINGTON** Head Start & Early Head Start

## **ENROLLMENT**

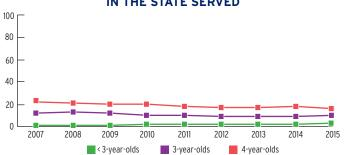
	TOTAL	EARLY HEAD START	HEAD START
Total Funded Enrollment	13,783	3,253	10,530
Federally Funded	12,040	2,894	9,146
State Supplemental	330	20	310
MIECHV Funded	0	0	0
American Indian/ Alaska Native	1,413	339	1,074
Cumulative Enrollment	16,989	4,400	12,589
In Center-Based Child Care Partner	372	32	340



# PERCENT OF CHILDREN IN THE STATE SERVED



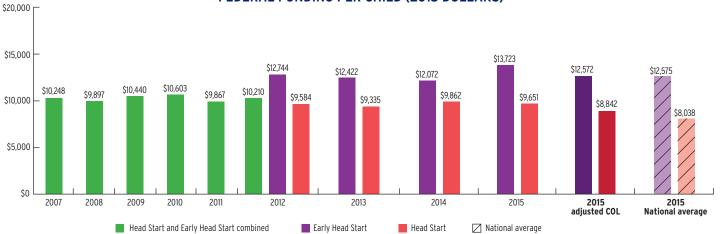
# PERCENT OF LOW-INCOME CHILDREN IN THE STATE SERVED



# **FUNDING**

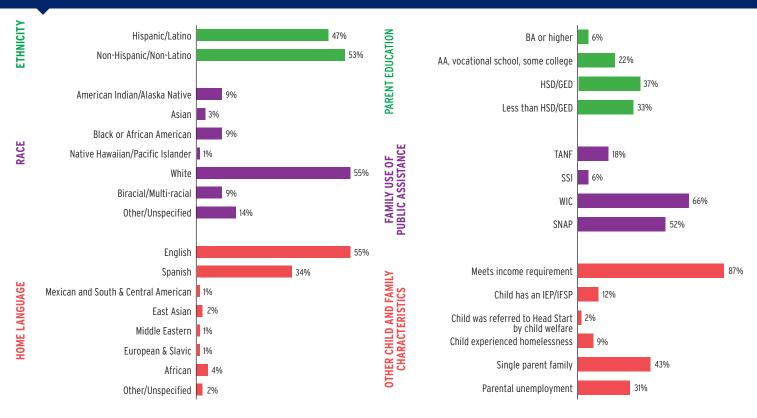
	TOTAL	EARLY HEAD START	HEAD START
Total Funding	\$138,345,728	\$39,713,000	\$98,632,728
Total Federal Funding	\$138,345,728	\$39,713,000	\$98,632,728
Head Start Federal Funding	\$128,465,154	\$39,713,000	\$88,752,154
American Indian/Alaska Native Head Start Funding	\$9,880,574	Not available	\$9,880,574
Head Start State Supplemental Funding	\$0	Not available	Not available



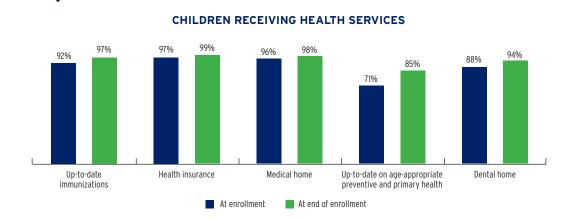


# **WASHINGTON** Head Start & Early Head Start

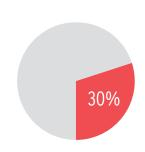
# **CHILD AND FAMILY CHARACTERISTICS**



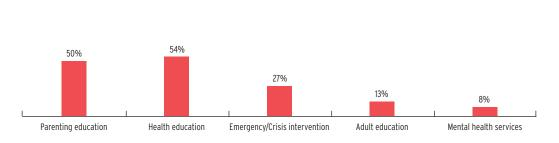
## SUPPORT SERVICES



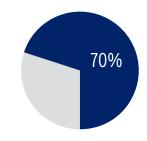




#### **FAMILIES' USE OF SUPPORT SERVICES**



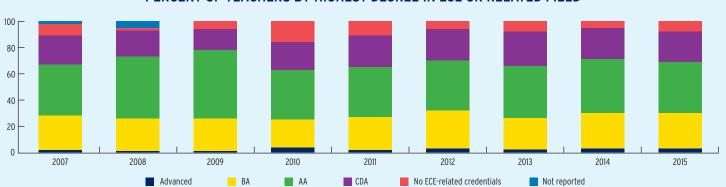
# FAMILIES RECEIVING AT LEAST ONE SUPPORT SERVICE



# **WASHINGTON** Early Head Start

# **EARLY HEAD START STAFF**

# PERCENT OF TEACHERS BY HIGHEST DEGREE IN ECE OR RELATED FIELD



#### **AVERAGE TEACHER SALARY**

# All assistant teachers All teachers S33,763 Teachers with a CDA or no ECE credentials Teachers with an AA Teachers with an AA S33,917 Teachers with a BA or higher Difference

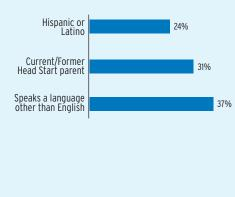
Public elementary

school teacher

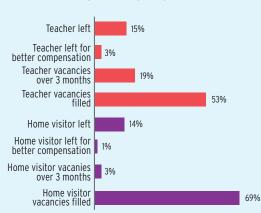
\$12,784

\$51,857

## STAFF CHARACTERISTICS



#### STAFF TURNOVER



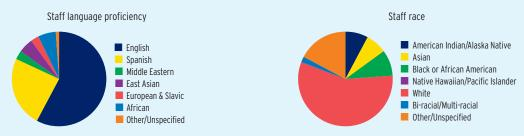
## **ADDITIONAL STAFF QUALIFICATIONS**







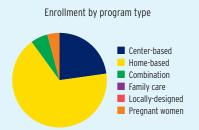
## STAFF DEMOGRAPHIC CHARACTERISTICS

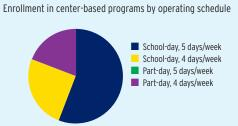


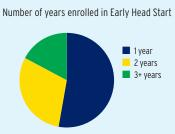
# **WASHINGTON** Early Head Start

# TYPE AND DURATION OF EARLY HEAD START SERVICES

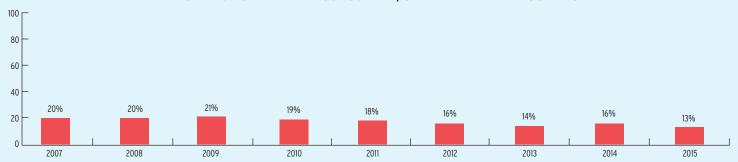
#### PROGRAM TYPE AND DURATION



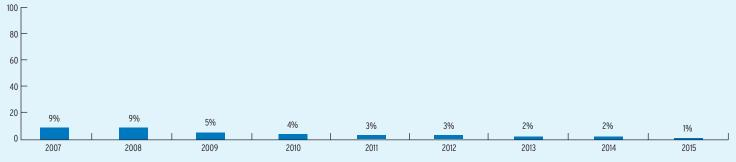




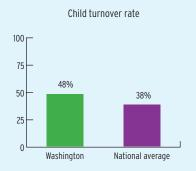
## PERCENT OF CHILDREN IN SCHOOL-DAY, 5-DAY PER WEEK PROGRAMS

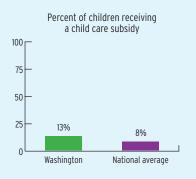


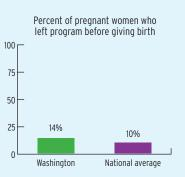
#### PERCENT OF CHILDREN IN CHILD CARE PARTNERSHIPS



#### **ADDITIONAL TYPE AND DURATION INFORMATION**

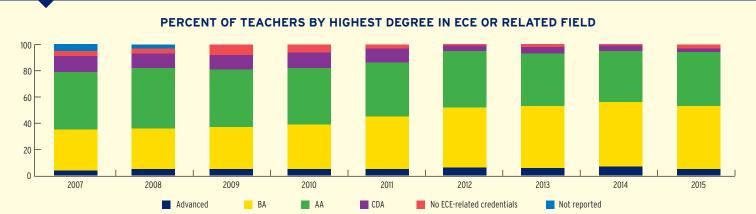


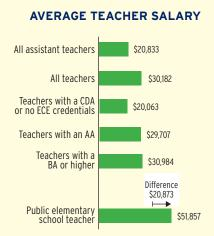




# **WASHINGTON Head Start**

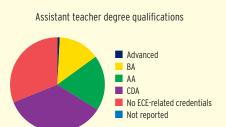
## **HEAD START STAFF**









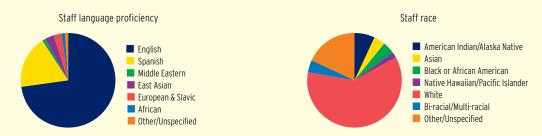




**ADDITIONAL STAFF QUALIFICATIONS** 



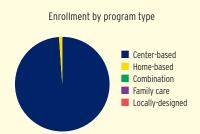
#### STAFF DEMOGRAPHIC CHARACTERISTICS

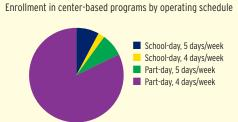


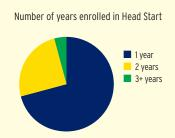
# **WASHINGTON Head Start**

## TYPE AND DURATION OF HEAD START SERVICES

#### **PROGRAM TYPE AND DURATION**







## PERCENT OF CHILDREN IN SCHOOL-DAY, 5-DAY PER WEEK PROGRAMS



## ADDITIONAL TYPE AND DURATION INFORMATION

