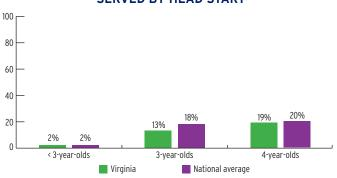
# VIRGINIA Head Start & Early Head Start 2014-2015 Overview

#### FEDERALLY FUNDED ENROLLMENT

	NUMBER Enrolled	PERCENT OF STATE	PERCENT OF LOW-INCOME
TOTAL	14,427	3%	8%
Pregnant Women	228	N/A	N/A
< 3-Year-Olds	2,237	1%	2%
3-Year-Olds	4,957	5%	13%
4-Year-Olds	7,005	7%	19%

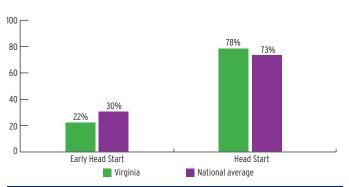
### **ENROLLMENT**

#### PERCENT OF LOW-INCOME CHILDREN SERVED BY HEAD START



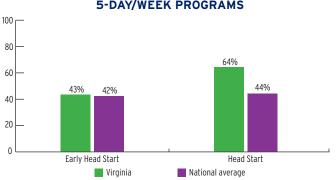
### TEACHER DEGREE

#### PERCENT OF TEACHERS WITH BA OR HIGHER



#### **PROGRAM DURATION**

### PERCENT OF CHILDREN IN SCHOOL-DAY, 5-DAY/WEEK PROGRAMS

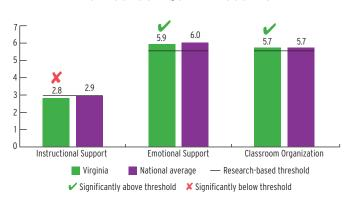


#### **FEDERAL FUNDING**

	FUNDING
Total Federal Funding	\$123,061,318
Early Head Start Funding	\$29,196,000
Head Start Funding	\$93,865,318

#### **QUALITY**

#### **CLASSROOM QUALITY SCORES**



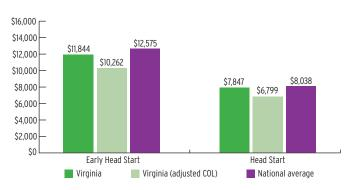
#### **TEACHER SALARY**

#### **AVERAGE SALARY OF TEACHERS WITH A BA DEGREE**



#### **FUNDING**

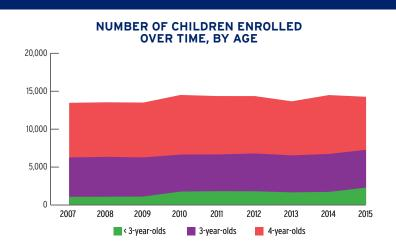
#### FEDERAL FUNDING PER CHILD



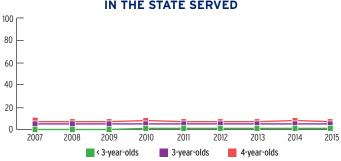
# **VIRGINIA** Head Start & Early Head Start

#### **ENROLLMENT**

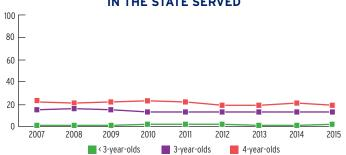
	TOTAL	EARLY HEAD START	HEAD START
Total Funded Enrollment	14,427	2,465	11,962
Federally Funded	14,427	2,465	11,962
State Supplemental	0	0	0
MIECHV Funded	0	0	0
American Indian/ Alaska Native	0	0	0
Cumulative Enrollment	17,176	2,755	14,421
In Center-Based Child Care Partner	287	0	287



# PERCENT OF CHILDREN IN THE STATE SERVED

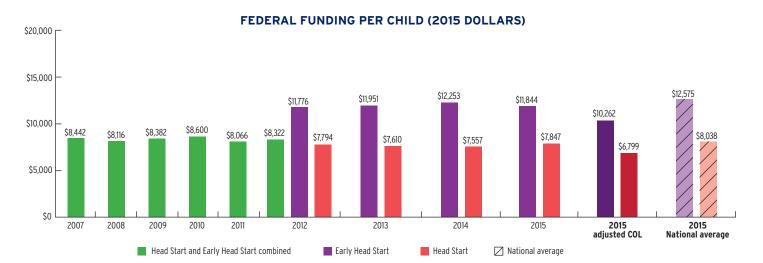


### PERCENT OF LOW-INCOME CHILDREN IN THE STATE SERVED



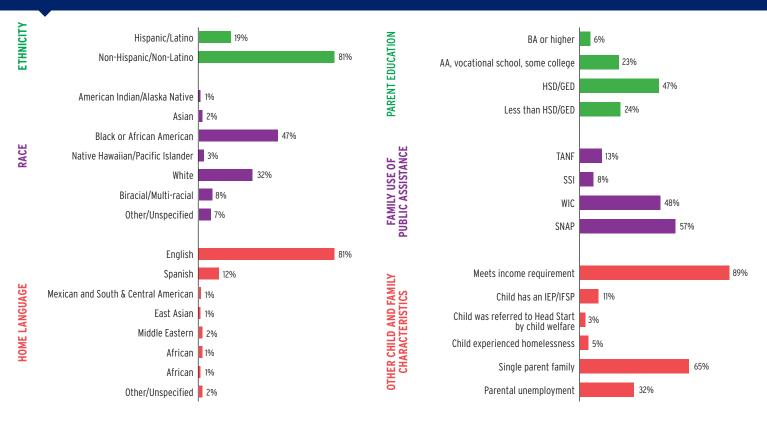
### **FUNDING**

	TOTAL	EARLY HEAD START	HEAD START
Total Funding	\$123,061,318	\$29,196,000	\$93,865,318
Total Federal Funding	\$123,061,318	\$29,196,000	\$93,865,318
Head Start Federal Funding	\$123,061,318	\$29,196,000	\$93,865,318
American Indian/Alaska Native Head Start Funding	\$0	\$0	\$0
Head Start State Supplemental Funding	\$0	\$0	\$0

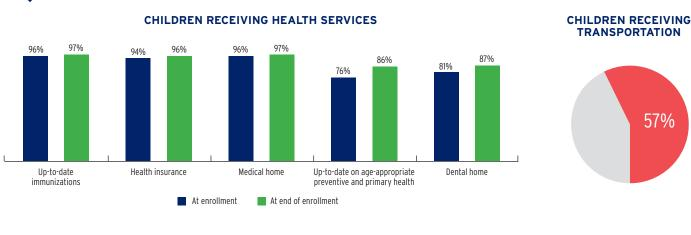


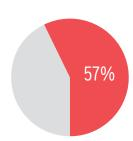
# **VIRGINIA** Head Start & Early Head Start

#### **CHILD AND FAMILY CHARACTERISTICS**

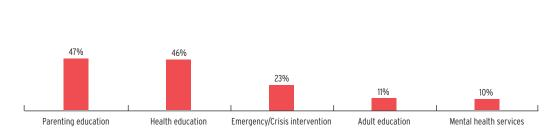


#### SUPPORT SERVICES

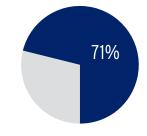




#### **FAMILIES' USE OF SUPPORT SERVICES**

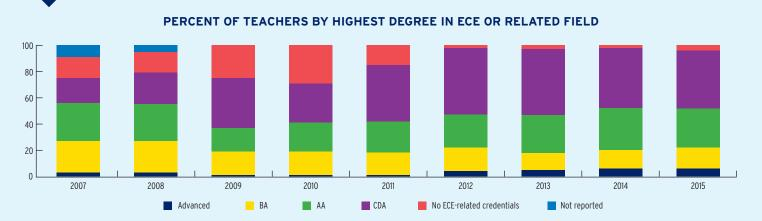


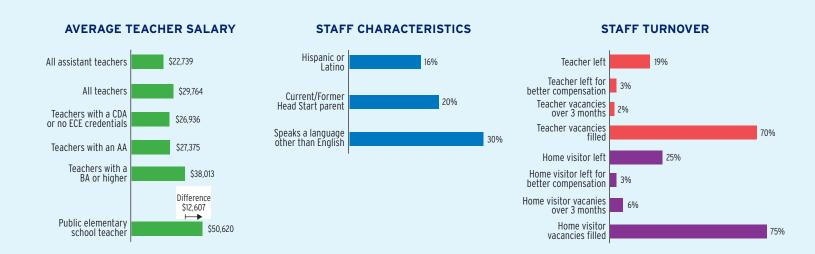
#### **FAMILIES RECEIVING AT LEAST ONE SUPPORT SERVICE**



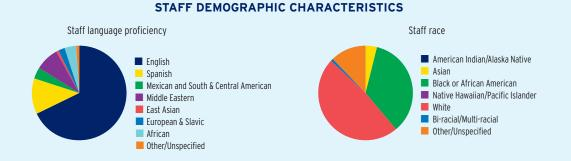
# **VIRGINIA** Early Head Start

#### **EARLY HEAD START STAFF**





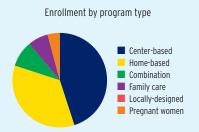


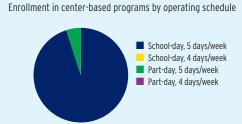


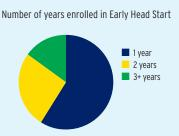
# **VIRGINIA** Early Head Start

#### TYPE AND DURATION OF EARLY HEAD START SERVICES

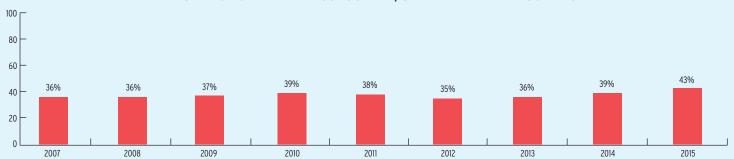
#### **PROGRAM TYPE AND DURATION**



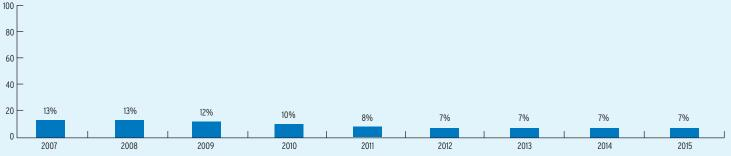




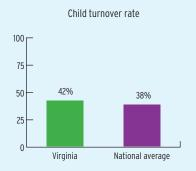
#### PERCENT OF CHILDREN IN SCHOOL-DAY, 5-DAY PER WEEK PROGRAMS

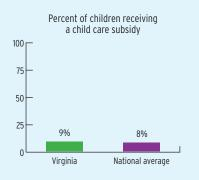


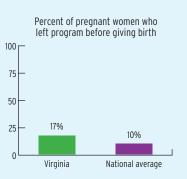




#### **ADDITIONAL TYPE AND DURATION INFORMATION**

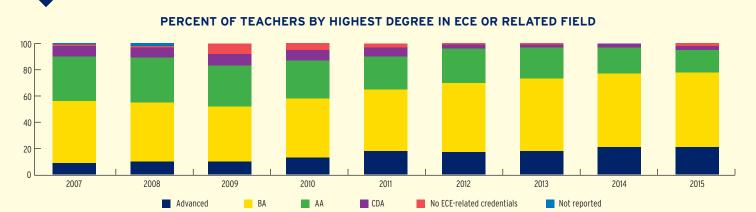






### **VIRGINIA** Head Start

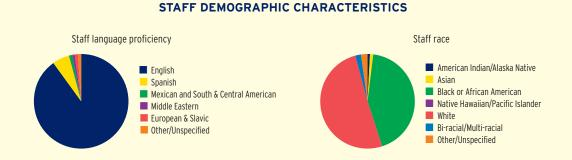
#### **HEAD START STAFF**



#### **AVERAGE TEACHER SALARY** STAFF CHARACTERISTICS **STAFF TURNOVER** Hispanic or Teacher left All assistant teachers \$19,210 14% Teacher left for All teachers \$34,916 better compensation Current/Former Head Start parent 24% Teacher vacancies over 3 months Teachers with a CDA \$23,982 or no ECE credentials Teacher vacancies Speaks a language other than English 72% 9% filled Teachers with an AA \$26,797 Home visitor left 19% Teachers with a \$38,124 Home visitor left for better compensation BA or higher Difference Home visitor vacanies over 3 months \$12,496 Public elementary Home visitor \$50,620 school teacher vacancies filled



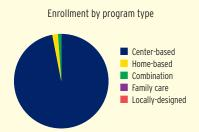
83%

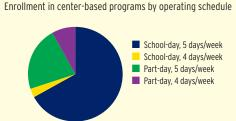


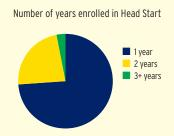
### **VIRGINIA** Head Start

#### TYPE AND DURATION OF HEAD START SERVICES

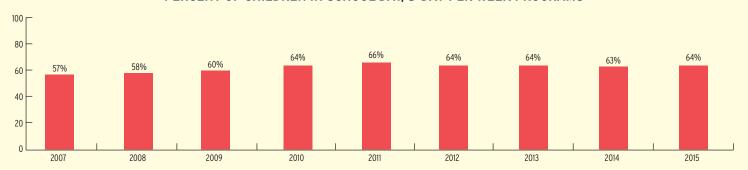
#### **PROGRAM TYPE AND DURATION**







#### PERCENT OF CHILDREN IN SCHOOL-DAY, 5-DAY PER WEEK PROGRAMS



#### ADDITIONAL TYPE AND DURATION INFORMATION

