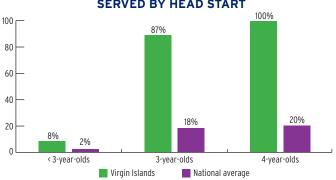
VIRGIN ISLANDS Head Start & Early Head Start 2014-2015 Overview

FEDERALLY FUNDED ENROLLMENT

	NUMBER Enrolled	PERCENT OF STATE	PERCENT OF LOW-INCOME
TOTAL	1,014	17%	47%
Pregnant Women	25	N/A	N/A
< 3-Year-Olds	95	3%	8%
3-Year-Olds	372	32%	87%
4-Year-Olds	522	43%	100%

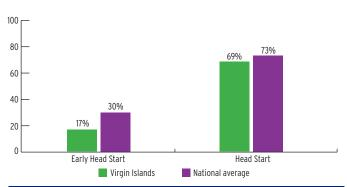
ENROLLMENT

PERCENT OF LOW-INCOME CHILDREN **SERVED BY HEAD START**



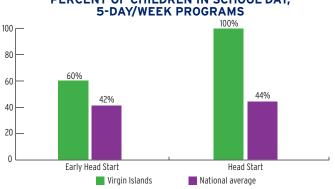
TEACHER DEGREE

PERCENT OF TEACHERS WITH BA OR HIGHER



PROGRAM DURATION

PERCENT OF CHILDREN IN SCHOOL-DAY,

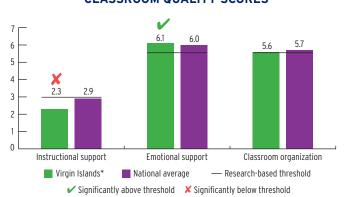


FEDERAL FUNDING

	FUNDING
Total Federal Funding	\$9,641,546
Early Head Start Funding	\$1,676,000
Head Start Funding	\$7,965,546

QUALITY

CLASSROOM QUALITY SCORES



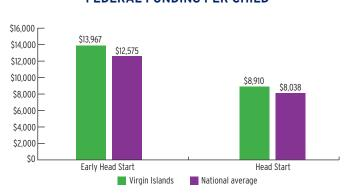
TEACHER SALARY

AVERAGE SALARY OF TEACHERS WITH A BA DEGREE



FUNDING

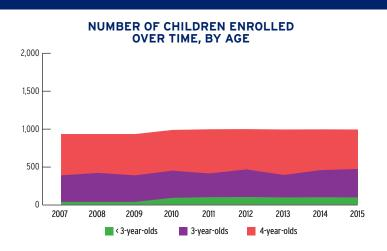
FEDERAL FUNDING PER CHILD



VIRGIN ISLANDS Head Start & Early Head Start

ENROLLMENT

	TOTAL	EARLY HEAD START	HEAD START
Total Funded Enrollment	1,014	120	894
Federally Funded	1,014	120	894
State Supplemental	0	0	0
MIECHV Funded	0	0	0
American Indian/ Alaska Native	0	0	0
Cumulative Enrollment	1,097	138	959
In Center-Based Child Care Partner	0	0	0

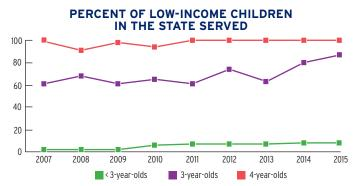


PERCENT OF CHILDREN IN THE STATE SERVED

3-year-olds

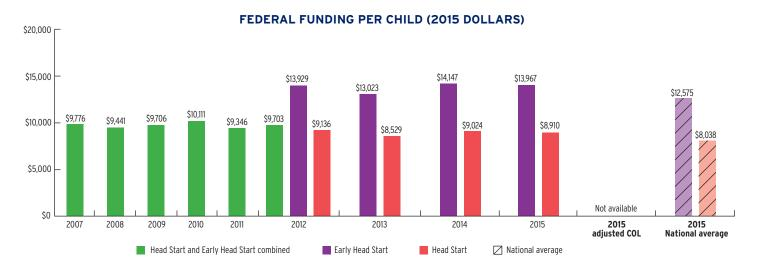
4-year-olds

< 3-year-olds</p>



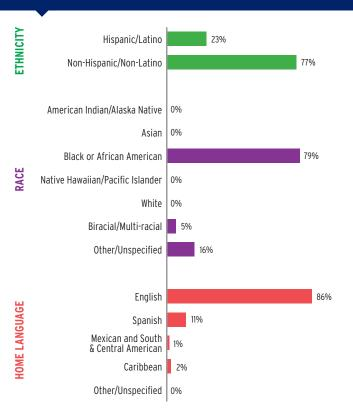
FUNDING

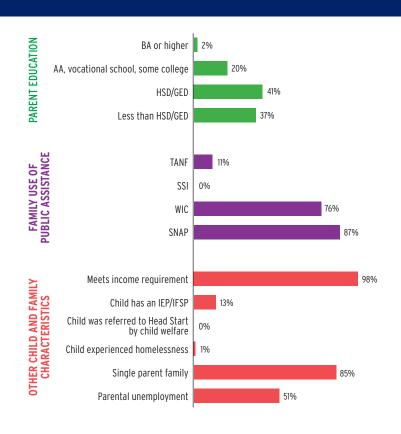
	TOTAL	EARLY HEAD START	HEAD START
Total Funding	\$9,641,546	\$1,676,000	\$7,965,546
Total Federal Funding	\$9,641,546	\$1,676,000	\$7,965,546
Head Start Federal Funding	\$9,641,546	\$1,676,000	\$7,965,546
American Indian/Alaska Native Head Start Funding	\$0	\$0	\$0
Head Start State Supplemental Funding	\$0	\$0	\$0



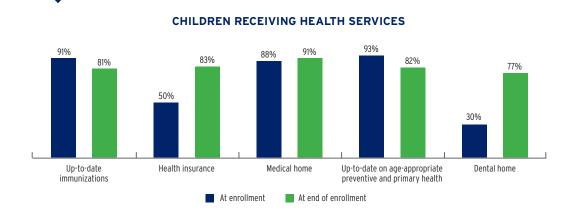
VIRGIN ISLANDS Head Start & Early Head Start

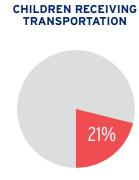
CHILD AND FAMILY CHARACTERISTICS



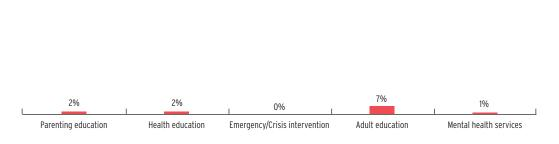


SUPPORT SERVICES

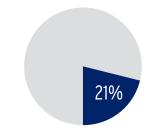




FAMILIES' USE OF SUPPORT SERVICES

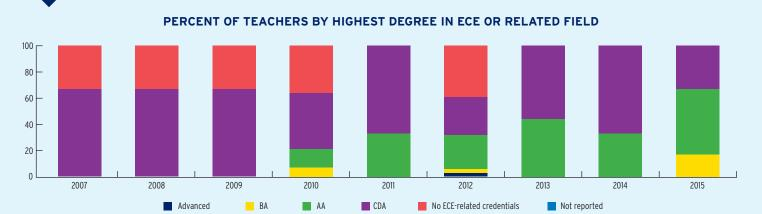


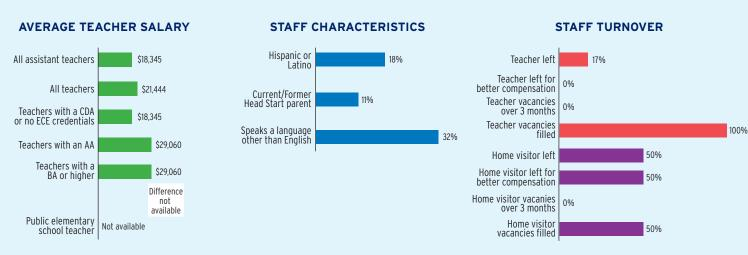
FAMILIES RECEIVING AT LEAST ONE SUPPORT SERVICE



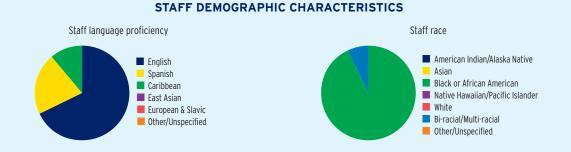
VIRGIN ISLANDS Early Head Start

EARLY HEAD START STAFF





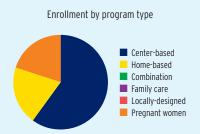


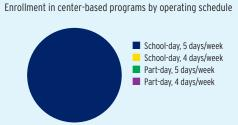


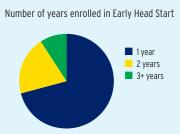
VIRGIN ISLANDS Early Head Start

TYPE AND DURATION OF EARLY HEAD START SERVICES

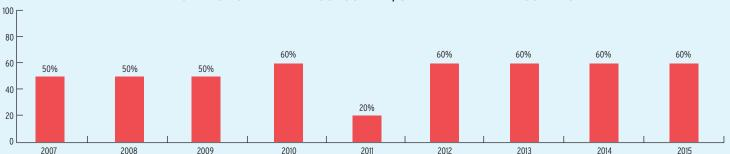
PROGRAM TYPE AND DURATION



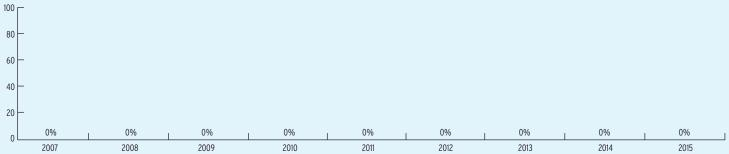




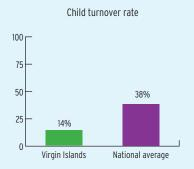
PERCENT OF CHILDREN IN SCHOOL-DAY, 5-DAY PER WEEK PROGRAMS

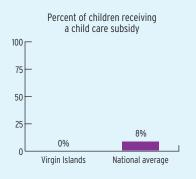


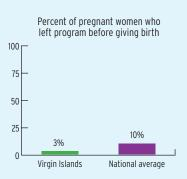
PERCENT OF CHILDREN IN CHILD CARE PARTNERSHIPS



ADDITIONAL TYPE AND DURATION INFORMATION







VIRGIN ISLANDS Head Start

HEAD START STAFF

PERCENT OF TEACHERS BY HIGHEST DEGREE IN ECE OR RELATED FIELD 100 80 60 40 20 2010 2007 2008 2009 2011 2012 2013 2014 2015 BA Advanced AA CDA No ECE-related credentials Not reported

AVERAGE TEACHER SALARY All assistant teachers \$24,950 All teachers \$30,045 Teachers with a CDA or no ECE credentials None Teachers with an AA \$29,393 Teachers with a \$31,576 BA or higher Difference not available Public elementary school teacher Not available





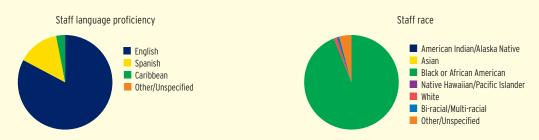






STAFF DEMOGRAPHIC CHARACTERISTICS

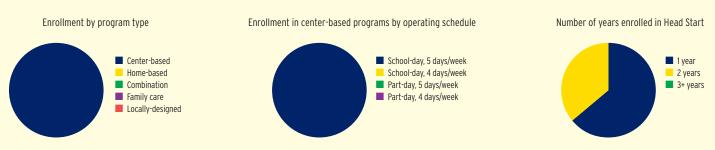
ADDITIONAL STAFF QUALIFICATIONS



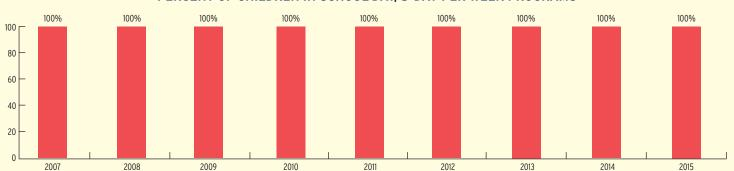
VIRGIN ISLANDS Head Start

TYPE AND DURATION OF HEAD START SERVICES

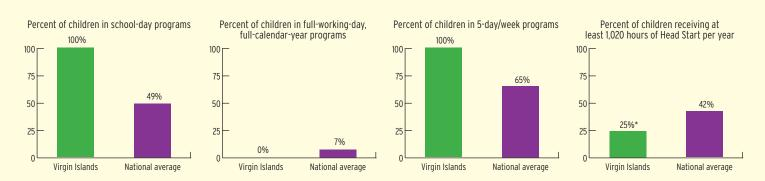
PROGRAM TYPE AND DURATION

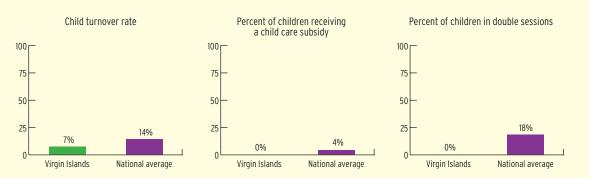


PERCENT OF CHILDREN IN SCHOOL-DAY, 5-DAY PER WEEK PROGRAMS



ADDITIONAL TYPE AND DURATION INFORMATION





^{*}Average for American Samoa, Guam, Northern Mariana Islands, Palau, and Virgin Islands