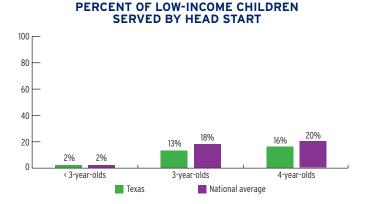
TEXAS Head Start & Early Head Start 2014-2015 Overview

FEDERALLY FUNDED ENROLLMENT

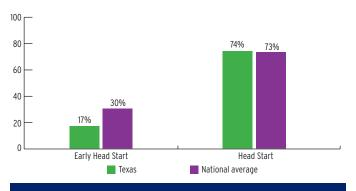
	NUMBER ENROLLED	PERCENT OF STATE	PERCENT OF LOW-INCOME
TOTAL	73,236	4%	7%
Pregnant Women	894	N/A	N/A
< 3-Year-Olds	9,513	1%	2%
3-Year-Olds	28,279	7%	13%
4-Year-Olds	34,550	9%	16%

ENROLLMENT



TEACHER DEGREE

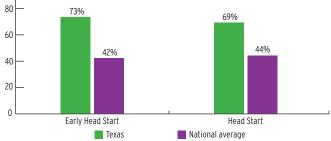
PERCENT OF TEACHERS WITH BA OR HIGHER



PROGRAM DURATION

100



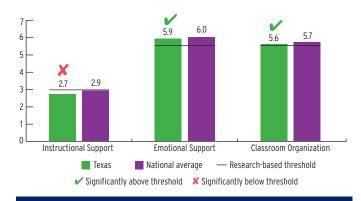


FEDERAL FUNDING

	FUNDING
Total Federal Funding	\$603,619,263
Early Head Start Funding	\$136,445,000
Head Start Funding	\$467,174,263

QUALITY

CLASSROOM QUALITY SCORES



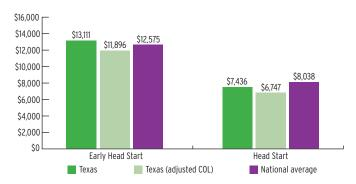
TEACHER SALARY

AVERAGE SALARY OF TEACHERS WITH A BA DEGREE



FUNDING

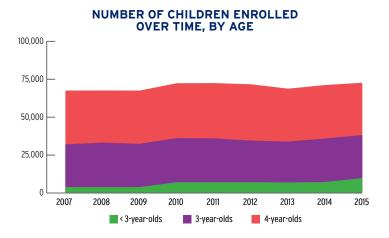
FEDERAL FUNDING PER CHILD

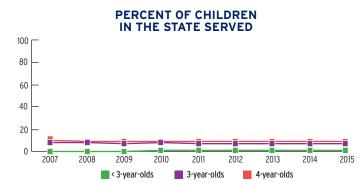


TEXAS Head Start & Early Head Start

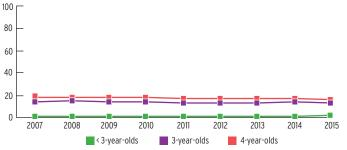
ENROLLMENT

	TOTAL	EARLY HEAD START	HEAD START
Total Funded Enrollment	73,260	10,431	62,829
Federally Funded	73,202	10,407	62,795
State Supplemental	0	0	0
MIECHV Funded	24	24	0
American Indian/ Alaska Native	34	0	34
Cumulative Enrollment	83,157	11,248	71,909
In Center-Based Child Care Partner	1,141	388	753





PERCENT OF LOW-INCOME CHILDREN IN THE STATE SERVED



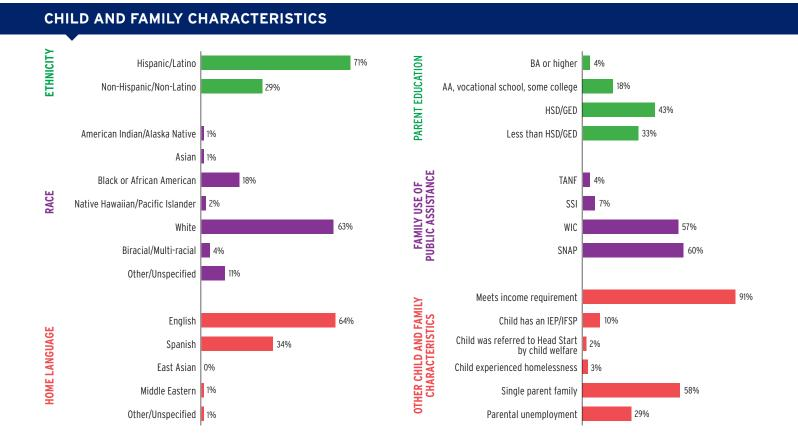
FUNDING

	TOTAL	EARLY HEAD START	HEAD START
Total Funding	\$603,619,263	\$136,445,000	\$467,174,263
Total Federal Funding	\$603,619,263	\$136,445,000	\$467,174,263
Head Start Federal Funding	\$603,179,267	\$136,445,000	\$466,734,267
American Indian/Alaska Native Head Start Funding	\$439,996	\$0	\$439,996
Head Start State Supplemental Funding	\$0	\$0	\$0

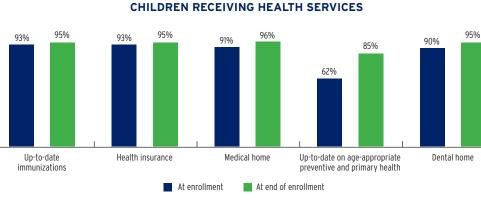


FEDERAL FUNDING PER CHILD (2015 DOLLARS)

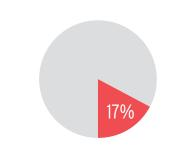
TEXAS Head Start & Early Head Start



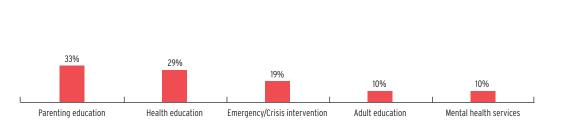
SUPPORT SERVICES



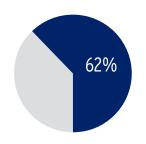
CHILDREN RECEIVING TRANSPORTATION



FAMILIES' USE OF SUPPORT SERVICES



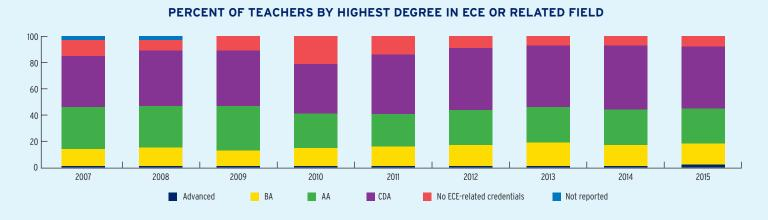
FAMILIES RECEIVING AT LEAST ONE SUPPORT SERVICE



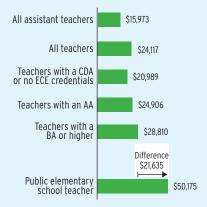
363

TEXAS Early Head Start

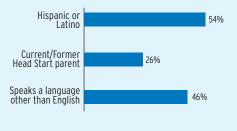
EARLY HEAD START STAFF



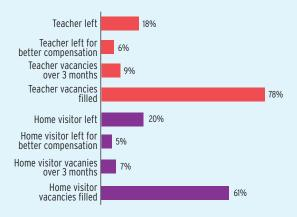
AVERAGE TEACHER SALARY



STAFF CHARACTERISTICS

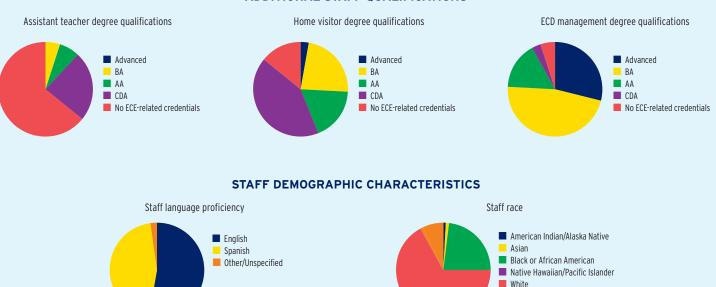


STAFF TURNOVER



Bi-racial/Multi-racial
Other/Unspecified

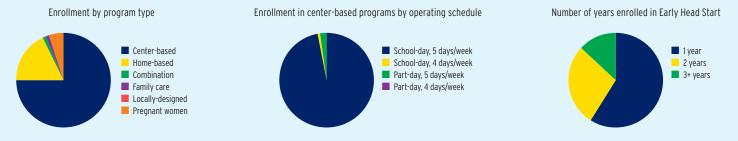
ADDITIONAL STAFF QUALIFICATIONS



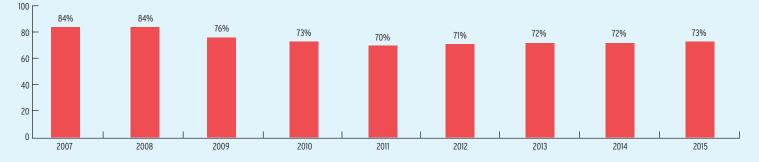
TEXAS Early Head Start

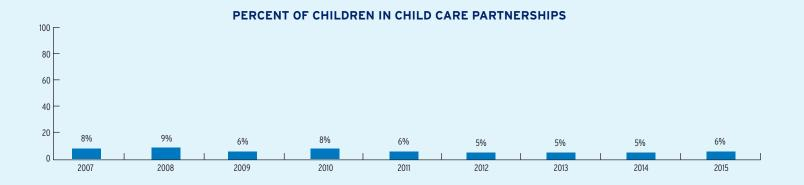
TYPE AND DURATION OF EARLY HEAD START SERVICES

PROGRAM TYPE AND DURATION

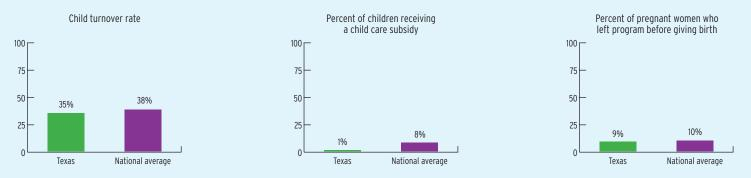


PERCENT OF CHILDREN IN SCHOOL-DAY, 5-DAY PER WEEK PROGRAMS



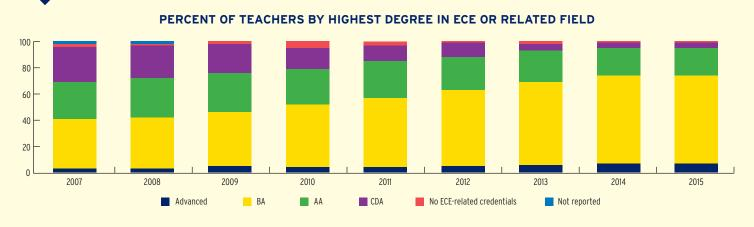


ADDITIONAL TYPE AND DURATION INFORMATION

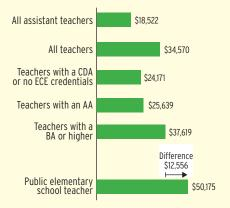


TEXAS Head Start

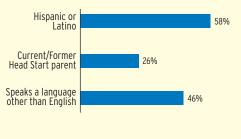
HEAD START STAFF



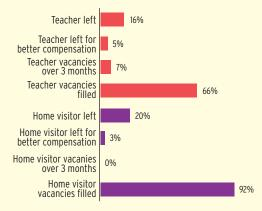
AVERAGE TEACHER SALARY



STAFF CHARACTERISTICS

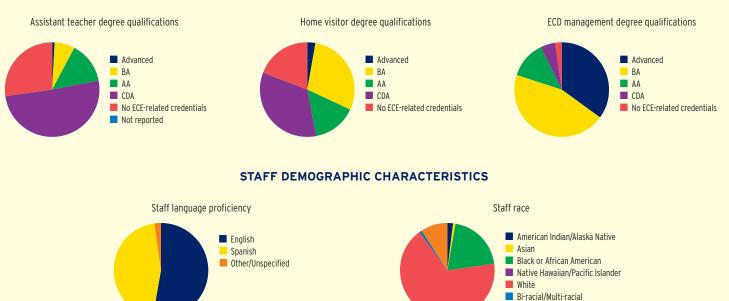


STAFF TURNOVER



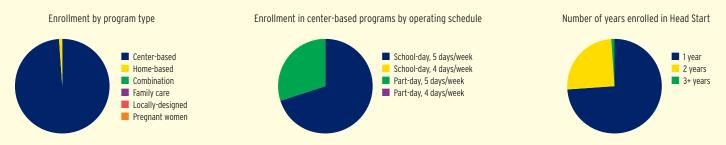
Other/Unspecified

ADDITIONAL STAFF QUALIFICATIONS

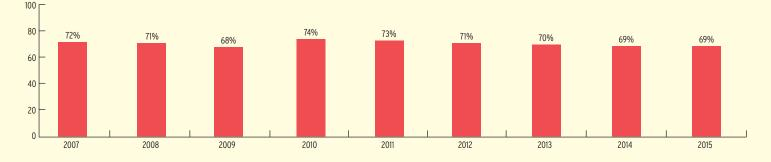


TYPE AND DURATION OF HEAD START SERVICES

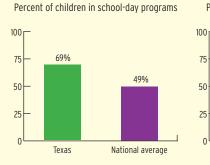
PROGRAM TYPE AND DURATION



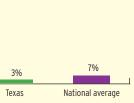
PERCENT OF CHILDREN IN SCHOOL-DAY, 5-DAY PER WEEK PROGRAMS



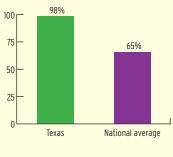
ADDITIONAL TYPE AND DURATION INFORMATION



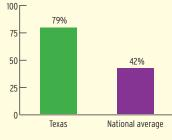
Percent of children in full-working-day, full-calendar-year programs



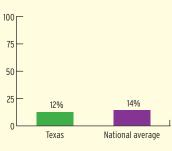
Percent of children in 5-day/week programs

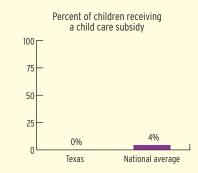


Percent of children receiving at least 1,020 hours of Head Start per year

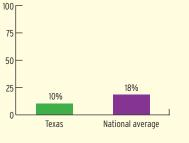


Child turnover rate





Percent of children in double sessions



367