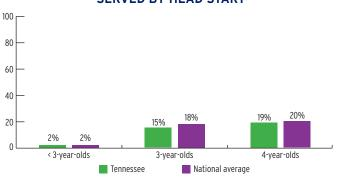
TENNESSEE Head Start & Early Head Start 2014-2015 Overview

FEDERALLY FUNDED ENROLLMENT

	NUMBER Enrolled	PERCENT OF STATE	PERCENT OF LOW-INCOME
TOTAL	17,750	4%	8%
Pregnant Women	213	N/A	N/A
< 3-Year-Olds	2,118	1%	2%
3-Year-Olds	6,368	8%	15%
4-Year-Olds	9,051	11%	19%

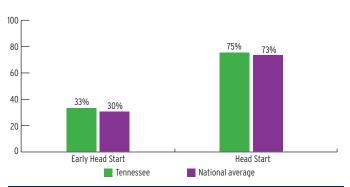
ENROLLMENT

PERCENT OF LOW-INCOME CHILDREN SERVED BY HEAD START



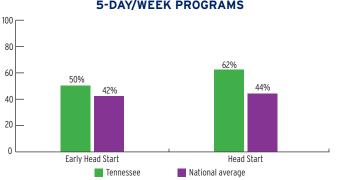
TEACHER DEGREE

PERCENT OF TEACHERS WITH BA OR HIGHER



PROGRAM DURATION

PERCENT OF CHILDREN IN SCHOOL-DAY, 5-DAY/WEEK PROGRAMS

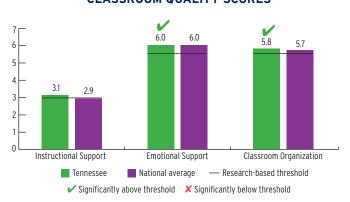


FEDERAL FUNDING

	FUNDING
Total Federal Funding	\$148,190,530
Early Head Start Funding	\$30,903,000
Head Start Funding	\$117,287,530

QUALITY

CLASSROOM QUALITY SCORES



TEACHER SALARY

AVERAGE SALARY OF TEACHERS WITH A BA DEGREE



FUNDING

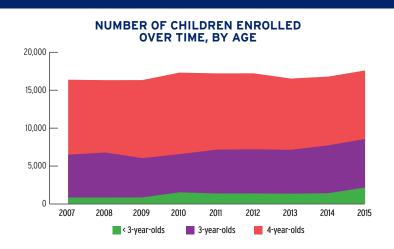
FEDERAL FUNDING PER CHILD



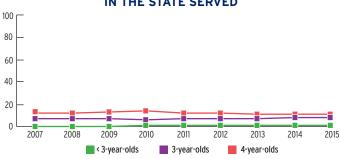
TENNESSEE Head Start & Early Head Start

ENROLLMENT

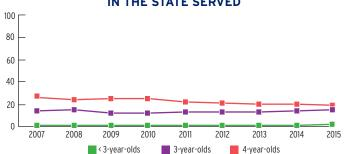
	TOTAL	EARLY HEAD START	HEAD START
Total Funded Enrollment	17,750	2,331	15,419
Federally Funded	17,750	2,331	15,419
State Supplemental	0	0	0
MIECHV Funded	0	0	0
American Indian/ Alaska Native	0	0	0
Cumulative Enrollment	20,256	2,165	18,091
In Center-Based Child Care Partner	328	88	240



PERCENT OF CHILDREN IN THE STATE SERVED

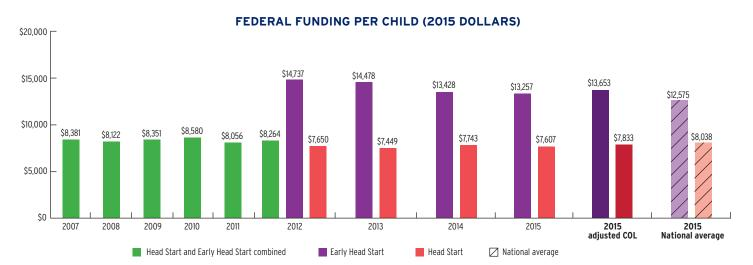


PERCENT OF LOW-INCOME CHILDREN IN THE STATE SERVED



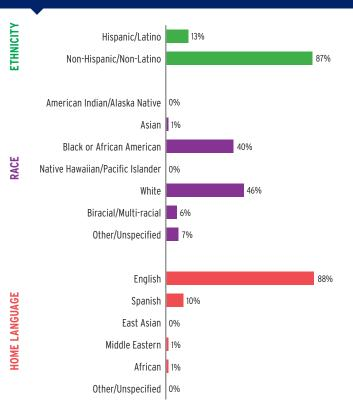
FUNDING

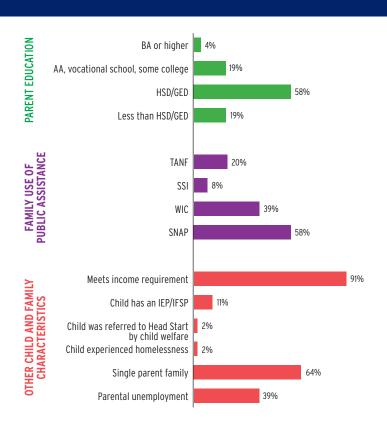
	TOTAL	EARLY HEAD START	HEAD START
Total Funding	\$148,190,530	\$30,903,000	\$117,287,530
Total Federal Funding	\$148,190,530	\$30,903,000	\$117,287,530
Head Start Federal Funding	\$148,190,530	\$30,903,000	\$117,287,530
American Indian/Alaska Native Head Start Funding	\$0	\$0	\$0
Head Start State Supplemental Funding	\$0	\$0	\$0



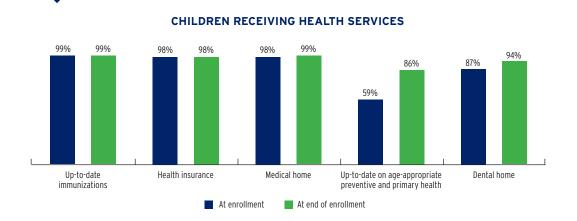
TENNESSEE Head Start & Early Head Start

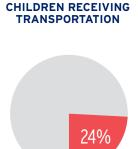
CHILD AND FAMILY CHARACTERISTICS



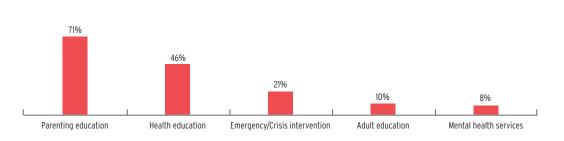


SUPPORT SERVICES

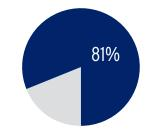




FAMILIES' USE OF SUPPORT SERVICES

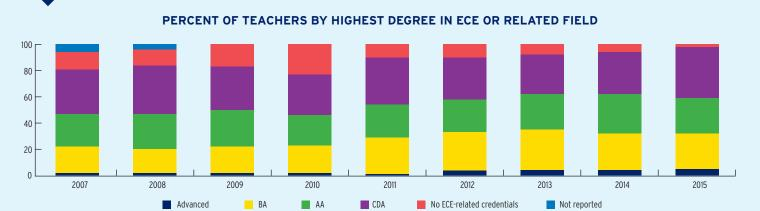


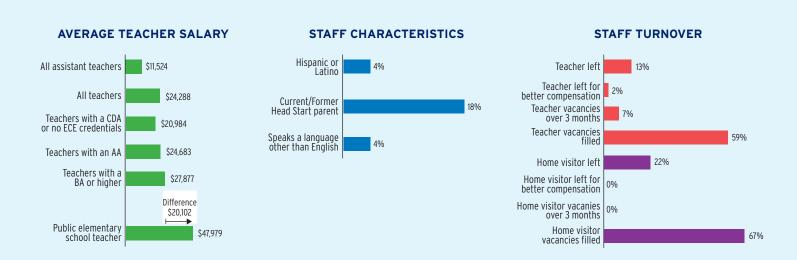
FAMILIES RECEIVING AT LEAST ONE SUPPORT SERVICE



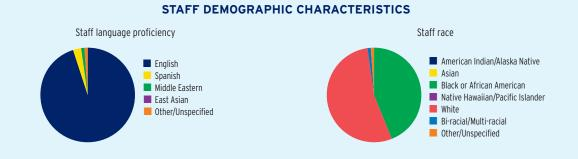
TENNESSEE Early Head Start

EARLY HEAD START STAFF





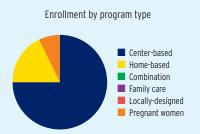


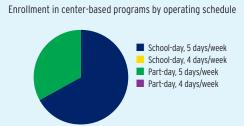


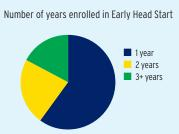
TENNESSEE Early Head Start

TYPE AND DURATION OF EARLY HEAD START SERVICES

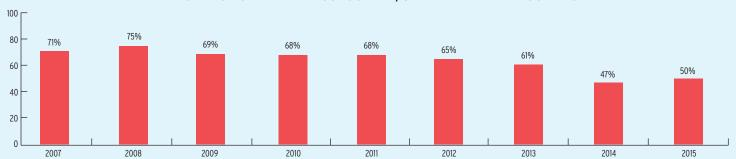
PROGRAM TYPE AND DURATION



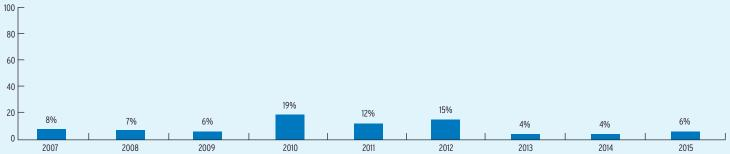




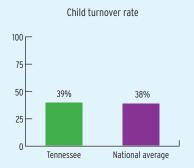
PERCENT OF CHILDREN IN SCHOOL-DAY, 5-DAY PER WEEK PROGRAMS

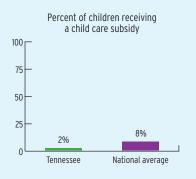


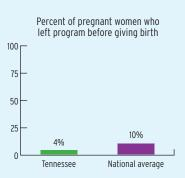
PERCENT OF CHILDREN IN CHILD CARE PARTNERSHIPS



ADDITIONAL TYPE AND DURATION INFORMATION

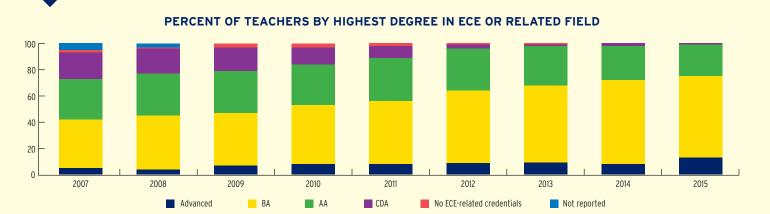







TENNESSEE Head Start

HEAD START STAFF



AVERAGE TEACHER SALARY All assistant teachers \$17,339 All teachers \$28,404 Teachers with a CDA or no ECE credentials \$10,256 Teachers with an AA \$20,664 Teachers with a \$32,836 BA or higher Difference \$15,143 Public elementary \$47,979 school teacher

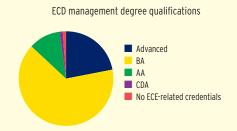




ADDITIONAL STAFF QUALIFICATIONS







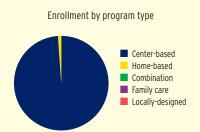
STAFF DEMOGRAPHIC CHARACTERISTICS

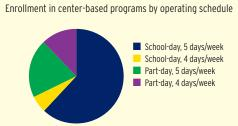


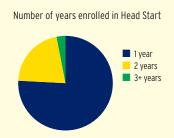
TENNESSEE Head Start

TYPE AND DURATION OF HEAD START SERVICES

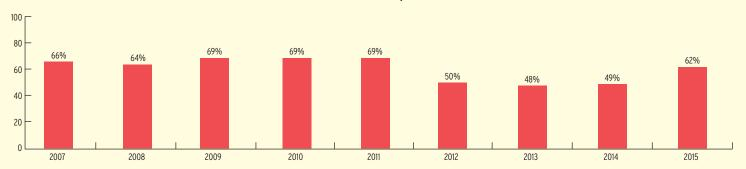
PROGRAM TYPE AND DURATION







PERCENT OF CHILDREN IN SCHOOL-DAY, 5-DAY PER WEEK PROGRAMS



ADDITIONAL TYPE AND DURATION INFORMATION

