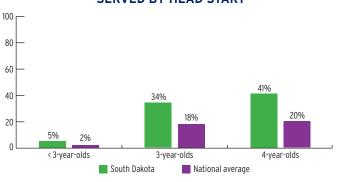
SOUTH DAKOTA Head Start & Early Head Start 2014-2015 Overview

FEDERALLY FUNDED ENROLLMENT

	NUMBER Enrolled	PERCENT OF STATE	PERCENT OF LOW-INCOME
TOTAL	4,602	7%	18%
Pregnant Women	87	N/A	N/A
< 3-Year-Olds	745	2%	5%
3-Year-Olds	1,725	14%	34%
4-Year-Olds	2,045	17%	41%

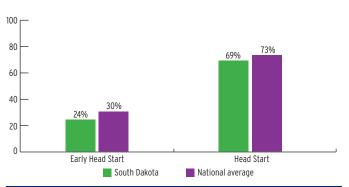
ENROLLMENT

PERCENT OF LOW-INCOME CHILDREN SERVED BY HEAD START



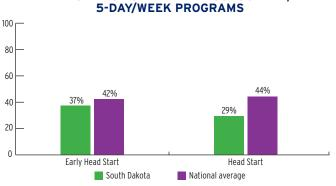
TEACHER DEGREE

PERCENT OF TEACHERS WITH BA OR HIGHER



PROGRAM DURATION

PERCENT OF CHILDREN IN SCHOOL-DAY,

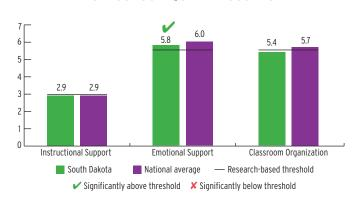


FEDERAL FUNDING

	FUNDING
Total Federal Funding	\$36,198,557
Early Head Start Funding	\$7,091,000
Head Start Funding	\$29,107,557

QUALITY

CLASSROOM QUALITY SCORES



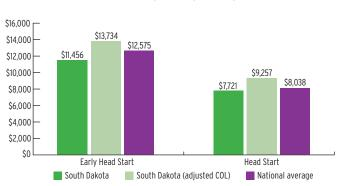
TEACHER SALARY

AVERAGE SALARY OF TEACHERS WITH A BA DEGREE



FUNDING

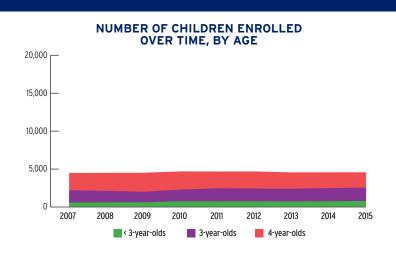
FEDERAL FUNDING PER CHILD



SOUTH DAKOTA Head Start & Early Head Start

ENROLLMENT

	TOTAL	EARLY HEAD START	HEAD START
Total Funded Enrollment	4,602	832	3,770
Federally Funded	2,912	619	2,293
State Supplemental	0	0	0
MIECHV Funded	0	0	0
American Indian/ Alaska Native	1,690	213	1,477
Cumulative Enrollment	5,397	1,188	4,209
In Center-Based Child Care Partner	3	0	3



PERCENT OF CHILDREN IN THE STATE SERVED

2011

3-year-olds

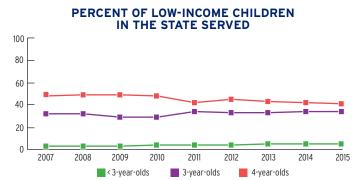
2012

2013

4-year-olds

2014

2015



FUNDING

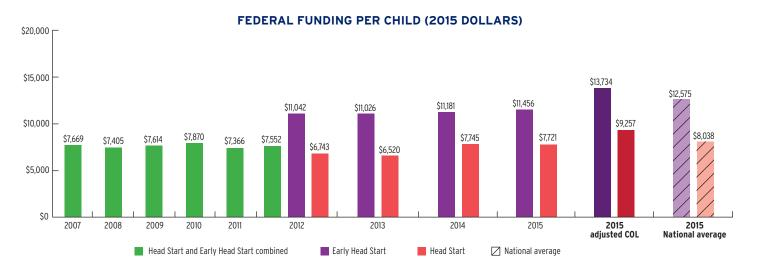
2007

2008

2009

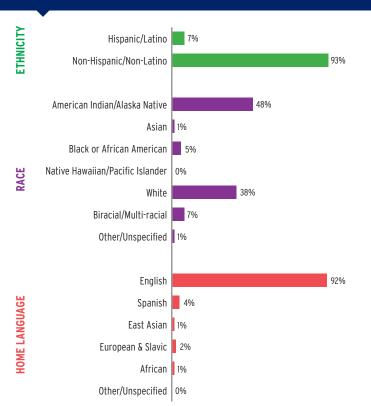
< 3-year-olds</p>

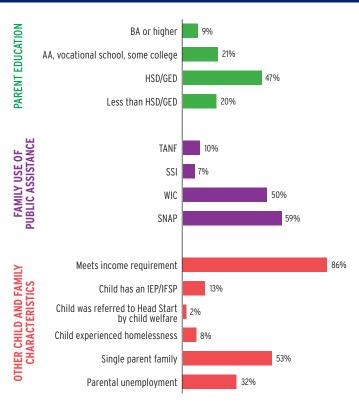
	TOTAL	EARLY HEAD START	HEAD START
Total Funding	\$36,198,557	\$7,091,000	\$29,107,557
Total Federal Funding	\$36,198,557	\$7,091,000	\$29,107,557
Head Start Federal Funding	\$22,843,940	\$7,091,000	\$15,752,940
American Indian/Alaska Native Head Start Funding	\$13,354,617	Not available	\$13,354,617
Head Start State Supplemental Funding	\$0	\$0	\$0



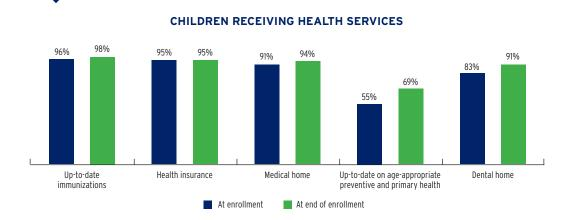
SOUTH DAKOTA Head Start & Early Head Start

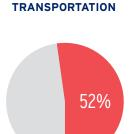
CHILD AND FAMILY CHARACTERISTICS





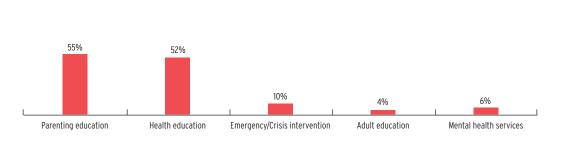
SUPPORT SERVICES



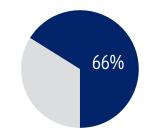


CHILDREN RECEIVING

FAMILIES' USE OF SUPPORT SERVICES

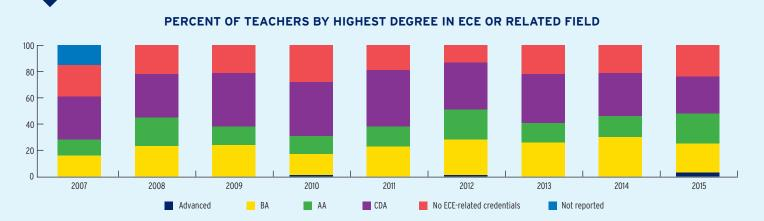


FAMILIES RECEIVING AT LEAST ONE SUPPORT SERVICE



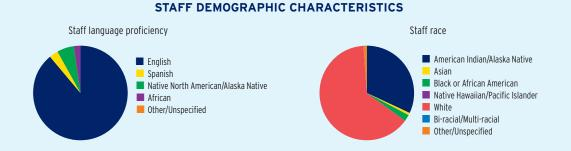
SOUTH DAKOTA Early Head Start

EARLY HEAD START STAFF



AVERAGE TEACHER SALARY STAFF CHARACTERISTICS **STAFF TURNOVER** Hispanic or Latino All assistant teachers Teacher left \$23,396 24% Teacher left for better compensation All teachers \$28,252 Current/Former Head Start parent 23% Teacher vacancies 26% Teachers with a CDA or no ECE credentials over 3 months \$24,491 Teacher vacancies filled Speaks a language other than English 68% \$29,581 Teachers with an AA Home visitor left Teachers with a \$34,514 Home visitor left for BA or higher better compensation Difference Home visitor vacanies over 3 months \$6,272 + Public elementary Home visitor \$40,786 100% school teacher vacancies filled

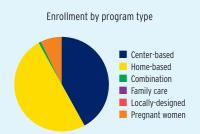


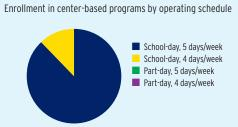


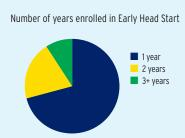
SOUTH DAKOTA Early Head Start

TYPE AND DURATION OF EARLY HEAD START SERVICES

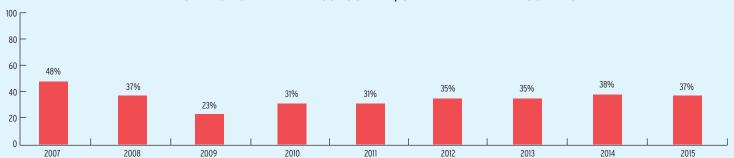
PROGRAM TYPE AND DURATION



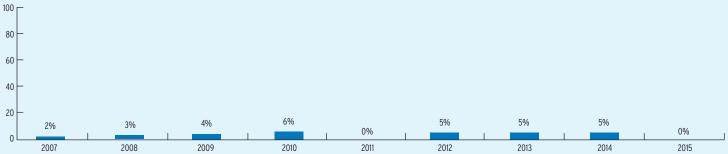




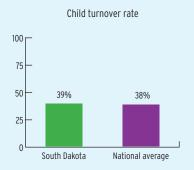
PERCENT OF CHILDREN IN SCHOOL-DAY, 5-DAY PER WEEK PROGRAMS

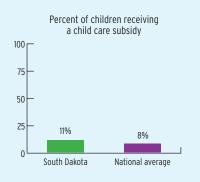


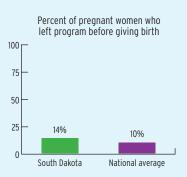
PERCENT OF CHILDREN IN CHILD CARE PARTNERSHIPS



ADDITIONAL TYPE AND DURATION INFORMATION

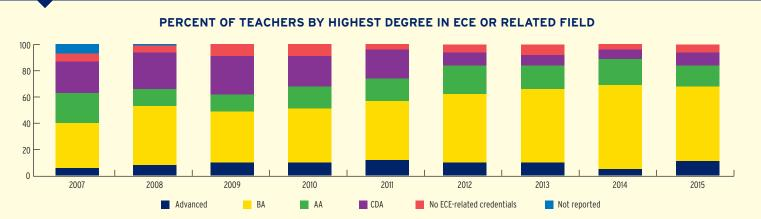


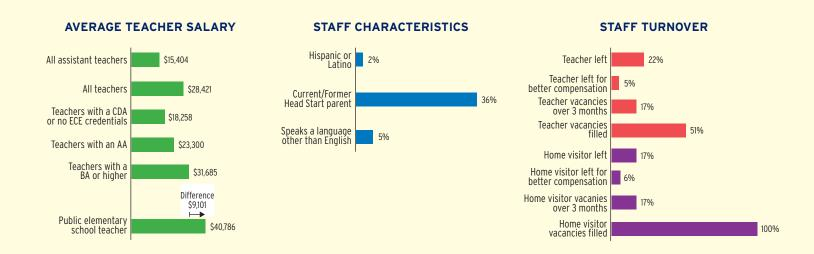





SOUTH DAKOTA Head Start

HEAD START STAFF







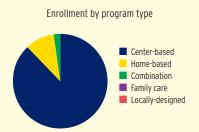


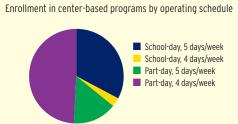
STAFF DEMOGRAPHIC CHARACTERISTICS

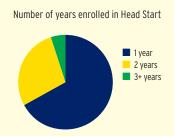
SOUTH DAKOTA Head Start

TYPE AND DURATION OF HEAD START SERVICES

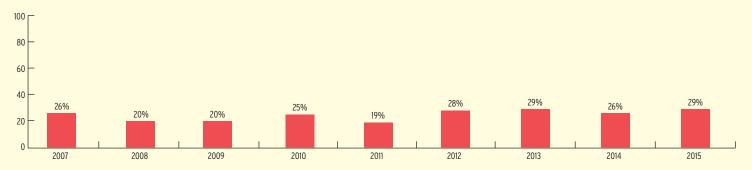
PROGRAM TYPE AND DURATION







PERCENT OF CHILDREN IN SCHOOL-DAY, 5-DAY PER WEEK PROGRAMS



ADDITIONAL TYPE AND DURATION INFORMATION

