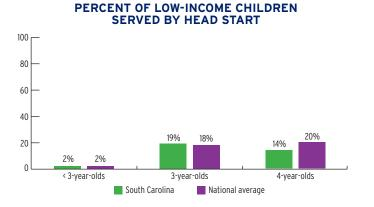
# SOUTH CAROLINA Head Start & Early Head Start 2014-2015 Overview

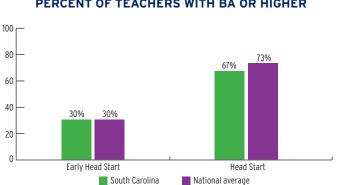
## FEDERALLY FUNDED ENROLLMENT

	NUMBER ENROLLED	PERCENT OF STATE	PERCENT OF LOW-INCOME
TOTAL	13,544	5%	8%
Pregnant Women	154	N/A	N/A
< 3-Year-Olds	1,971	1%	2%
3-Year-Olds	6,377	11%	19%
4-Year-Olds	5,042	8%	14%

## ENROLLMENT



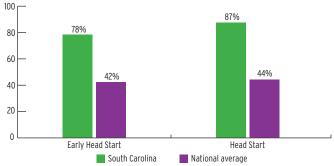
## TEACHER DEGREE



## PERCENT OF TEACHERS WITH BA OR HIGHER

**PROGRAM DURATION** 



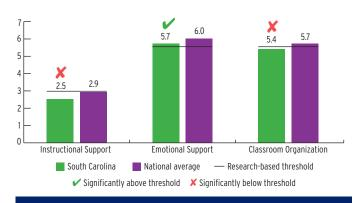


# FEDERAL FUNDING

	FUNDING
Total Federal Funding	\$110,707,548
Early Head Start Funding	\$27,231,000
Head Start Funding	\$83,476,548

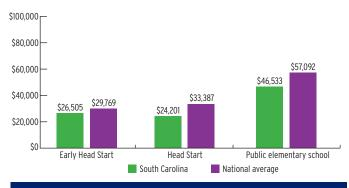
# QUALITY

## **CLASSROOM QUALITY SCORES**



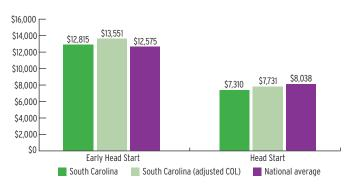
# **TEACHER SALARY**

## AVERAGE SALARY OF TEACHERS WITH A BA DEGREE



FUNDING

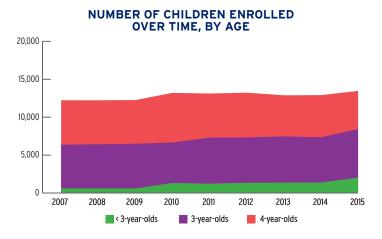
## FEDERAL FUNDING PER CHILD

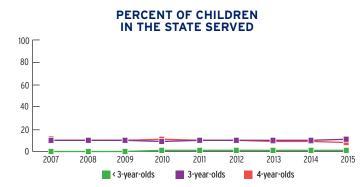


# **SOUTH CAROLINA** Head Start & Early Head Start

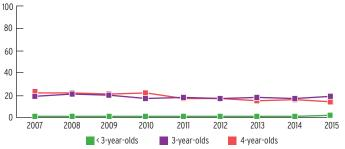
## ENROLLMENT

	TOTAL	EARLY HEAD START	HEAD START
Total Funded Enrollment	13,544	2,125	11,419
Federally Funded	13,464	2,125	11,339
State Supplemental	0	0	0
MIECHV Funded	0	0	0
American Indian/ Alaska Native	80	0	80
Cumulative Enrollment	14,925	1,824	13,101
In Center-Based Child Care Partner	145	144	1



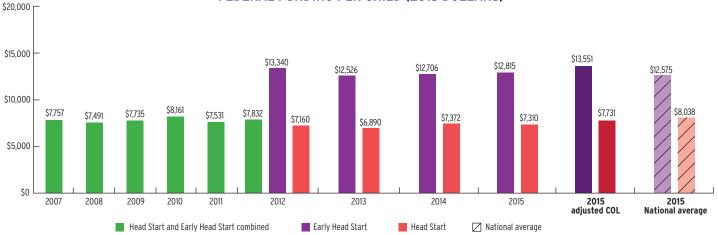


## PERCENT OF LOW-INCOME CHILDREN IN THE STATE SERVED



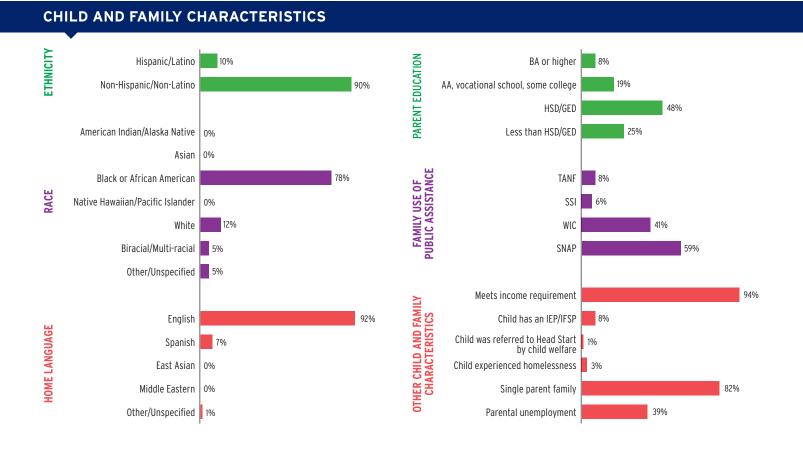
## FUNDING

	TOTAL	EARLY HEAD START	HEAD START
Total Funding	\$110,707,548	\$27,231,000	\$83,476,548
Total Federal Funding	\$110,707,548	\$27,231,000	\$83,476,548
Head Start Federal Funding	\$109,764,780	\$27,231,000	\$82,533,780
American Indian/Alaska Native Head Start Funding	\$942,768	\$0	\$942,768
Head Start State Supplemental Funding	\$0	\$0	\$0

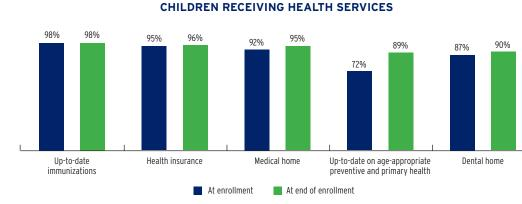


#### FEDERAL FUNDING PER CHILD (2015 DOLLARS)

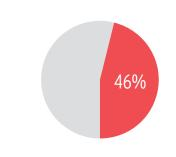
# **SOUTH CAROLINA** Head Start & Early Head Start



## SUPPORT SERVICES

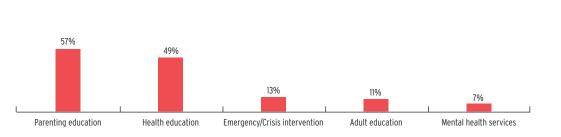


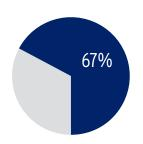
#### CHILDREN RECEIVING TRANSPORTATION



### FAMILIES' USE OF SUPPORT SERVICES



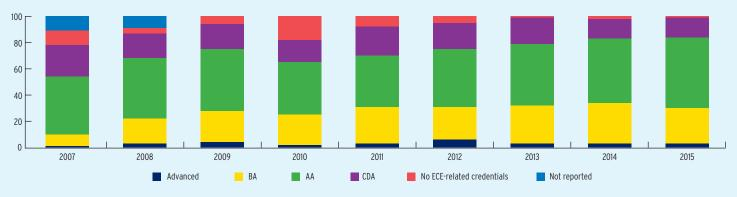




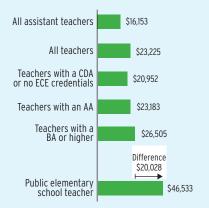
# **SOUTH CAROLINA** Early Head Start

## EARLY HEAD START STAFF

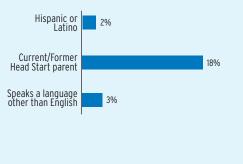




#### AVERAGE TEACHER SALARY



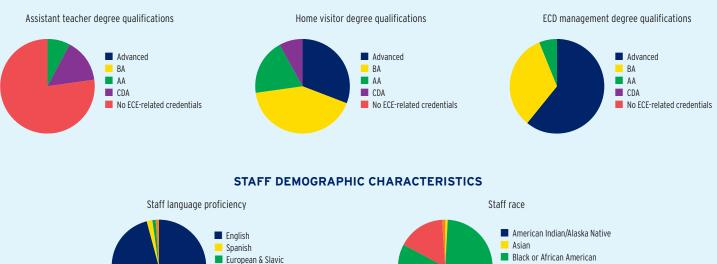
#### STAFF CHARACTERISTICS



#### STAFF TURNOVER



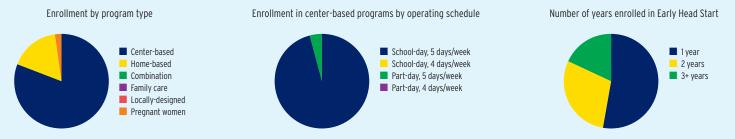
#### ADDITIONAL STAFF QUALIFICATIONS



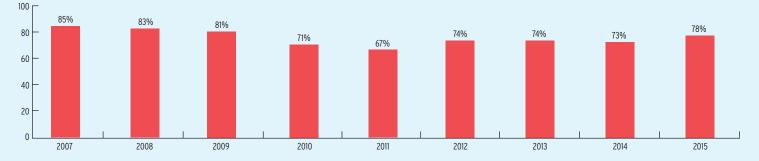
Other/Unspecified

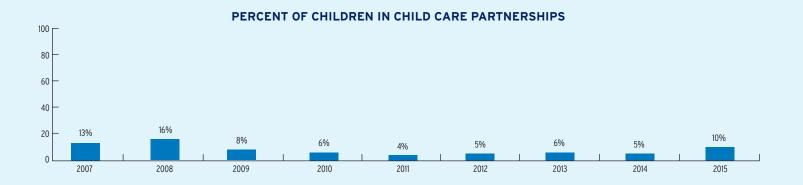
## TYPE AND DURATION OF EARLY HEAD START SERVICES

### **PROGRAM TYPE AND DURATION**

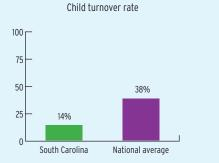


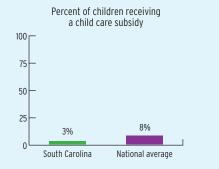
PERCENT OF CHILDREN IN SCHOOL-DAY, 5-DAY PER WEEK PROGRAMS

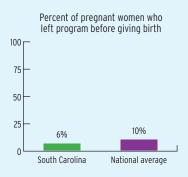




ADDITIONAL TYPE AND DURATION INFORMATION

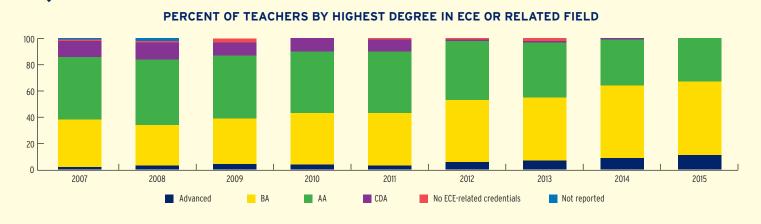




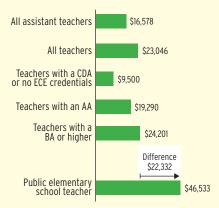


# **SOUTH CAROLINA Head Start**

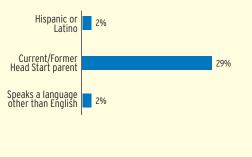
## HEAD START STAFF



### AVERAGE TEACHER SALARY



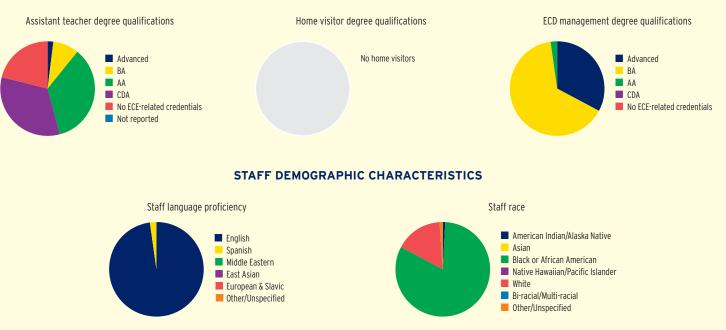
### STAFF CHARACTERISTICS



#### **STAFF TURNOVER**



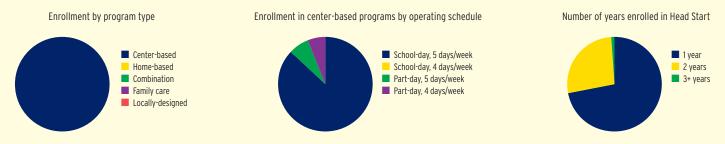
## ADDITIONAL STAFF QUALIFICATIONS



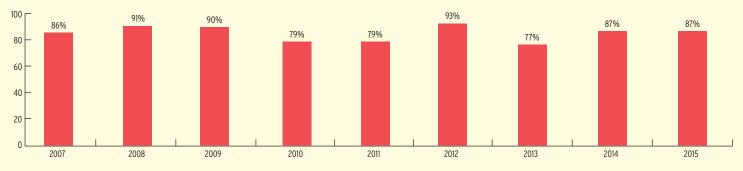
# **SOUTH CAROLINA Head Start**

## TYPE AND DURATION OF HEAD START SERVICES

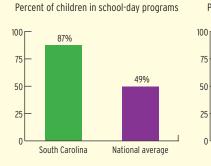
#### **PROGRAM TYPE AND DURATION**



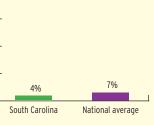
## PERCENT OF CHILDREN IN SCHOOL-DAY, 5-DAY PER WEEK PROGRAMS



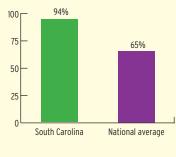
### ADDITIONAL TYPE AND DURATION INFORMATION



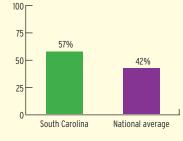
Percent of children in full-working-day, full-calendar-year programs



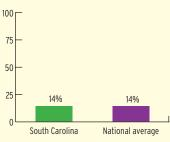
Percent of children in 5-day/week programs



Percent of children receiving at least 1,020 hours of Head Start per year

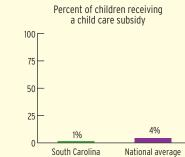


Child turnover rate



75

0



Percent of children in double sessions

