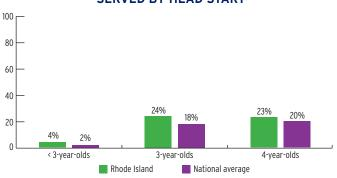
RHODE ISLAND Head Start & Early Head Start 2014-2015 Overview

FEDERALLY FUNDED ENROLLMENT

	NUMBER Enrolled	PERCENT OF STATE	PERCENT OF LOW-INCOME
TOTAL	2,763	5%	11%
Pregnant Women	39	N/A	N/A
< 3-Year-Olds	590	2%	4%
3-Year-Olds	943	9%	24%
4-Year-Olds	1,191	11%	23%

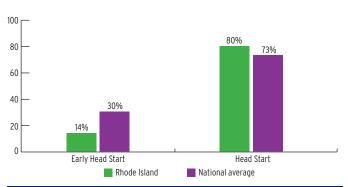
ENROLLMENT

PERCENT OF LOW-INCOME CHILDREN SERVED BY HEAD START



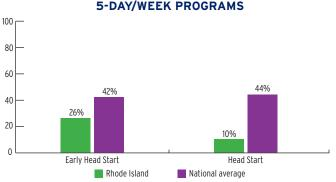
TEACHER DEGREE

PERCENT OF TEACHERS WITH BA OR HIGHER



PROGRAM DURATION

PERCENT OF CHILDREN IN SCHOOL-DAY, 5-DAY/WEEK PROGRAMS

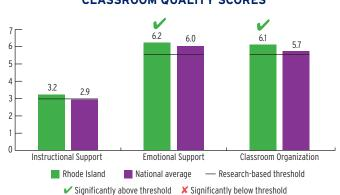


FEDERAL FUNDING

	FUNDING
Total Federal Funding	\$27,335,954
Early Head Start Funding	\$8,264,000
Head Start Funding	\$19,071,954

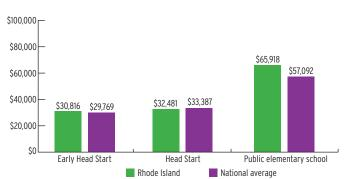
QUALITY

CLASSROOM QUALITY SCORES



TEACHER SALARY

AVERAGE SALARY OF TEACHERS WITH A BA DEGREE



FUNDING

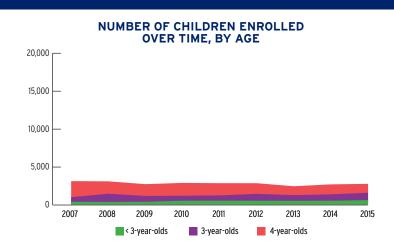
FEDERAL FUNDING PER CHILD



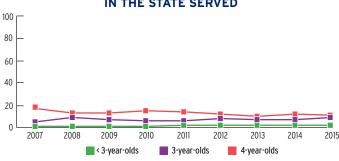
RHODE ISLAND Head Start & Early Head Start

ENROLLMENT

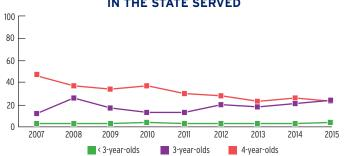
	TOTAL	EARLY HEAD START	HEAD START
Total Funded Enrollment	2,893	629	2,264
Federally Funded	2,763	629	2,134
State Supplemental	130	0	130
MIECHV Funded	0	0	0
American Indian/ Alaska Native	0	0	0
Cumulative Enrollment	3,669	927	2,742
In Center-Based Child Care Partner	115	0	115



PERCENT OF CHILDREN IN THE STATE SERVED

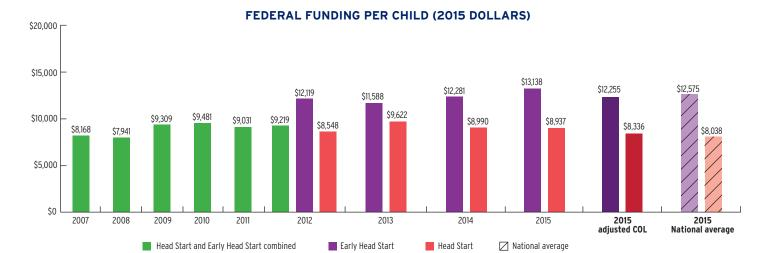


PERCENT OF LOW-INCOME CHILDREN IN THE STATE SERVED



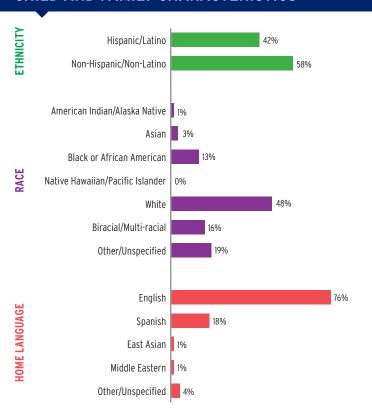
FUNDING

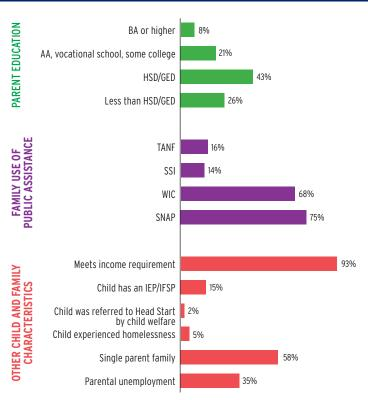
	TOTAL	EARLY HEAD START	HEAD START
Total Funding	\$28,135,954	\$8,264,000	\$19,871,954
Total Federal Funding	\$27,335,954	\$8,264,000	\$19,071,954
Head Start Federal Funding	\$27,335,954	\$8,264,000	\$19,071,954
American Indian/Alaska Native Head Start Funding	\$0	\$0	\$0
Head Start State Supplemental Funding	\$800,000	\$0	\$800,000



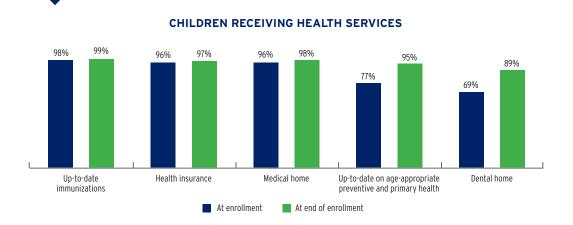
RHODE ISLAND Head Start & Early Head Start

CHILD AND FAMILY CHARACTERISTICS

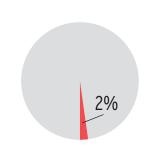




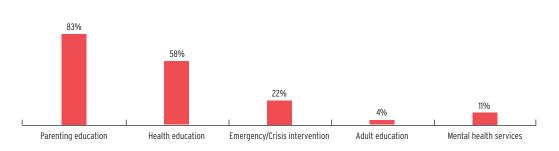
SUPPORT SERVICES



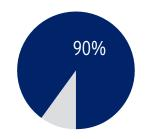




FAMILIES' USE OF SUPPORT SERVICES

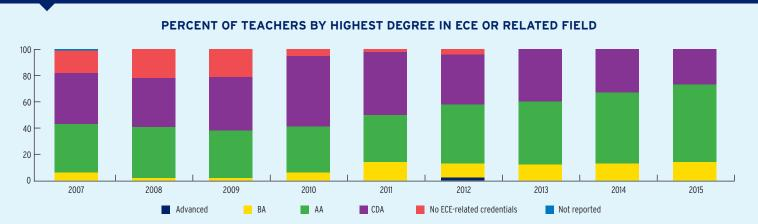


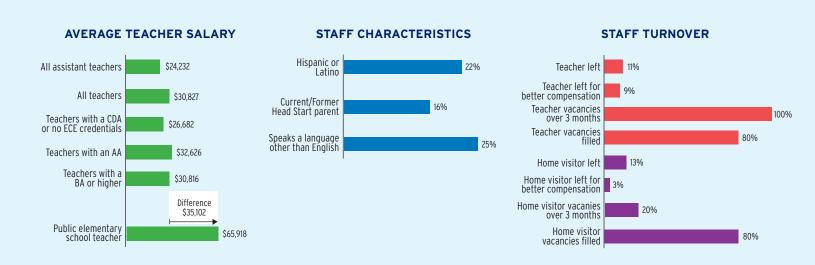
FAMILIES RECEIVING AT LEAST ONE SUPPORT SERVICE



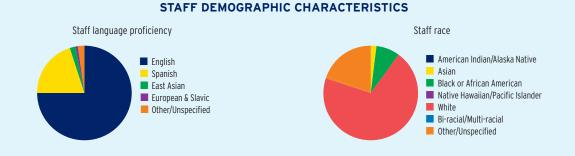
RHODE ISLAND Early Head Start

EARLY HEAD START STAFF





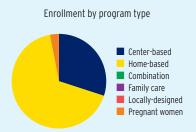


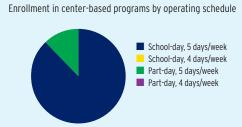


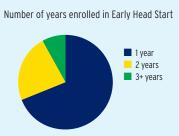
RHODE ISLAND Early Head Start

TYPE AND DURATION OF EARLY HEAD START SERVICES

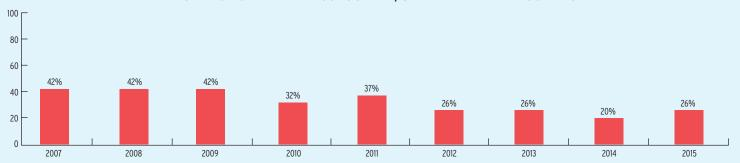
PROGRAM TYPE AND DURATION



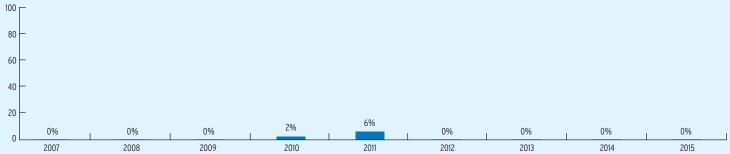




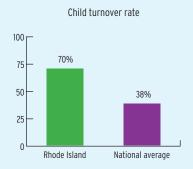
PERCENT OF CHILDREN IN SCHOOL-DAY, 5-DAY PER WEEK PROGRAMS

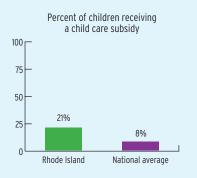


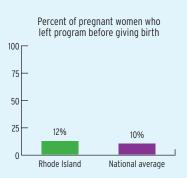
PERCENT OF CHILDREN IN CHILD CARE PARTNERSHIPS



ADDITIONAL TYPE AND DURATION INFORMATION








RHODE ISLAND Head Start

HEAD START STAFF

PERCENT OF TEACHERS BY HIGHEST DEGREE IN ECE OR RELATED FIELD 100 80 60 40 20 2008 2009 2010 2015 2007 2011 2012 2013 2014 Advanced BA No ECE-related credentials AA CDA Not reported

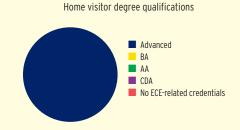






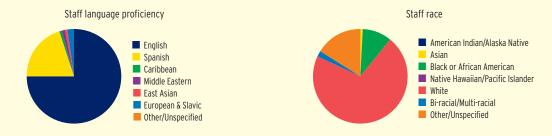
ADDITIONAL STAFF QUALIFICATIONS







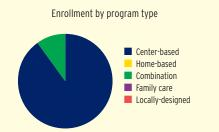
STAFF DEMOGRAPHIC CHARACTERISTICS

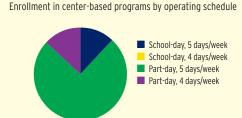


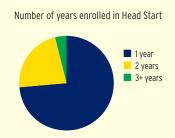
RHODE ISLAND Head Start

TYPE AND DURATION OF HEAD START SERVICES

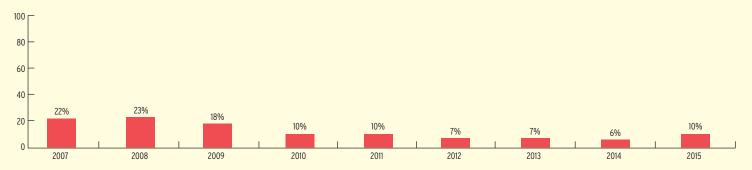
PROGRAM TYPE AND DURATION







PERCENT OF CHILDREN IN SCHOOL-DAY, 5-DAY PER WEEK PROGRAMS



ADDITIONAL TYPE AND DURATION INFORMATION

