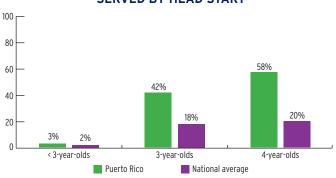
PUERTO RICO Head Start & Early Head Start 2014-2015 Overview

FEDERALLY FUNDED ENROLLMENT

	NUMBER ENROLLED	PERCENT OF STATE	PERCENT OF LOW-INCOME
TOTAL	36,776	19%	23%
Pregnant Women	519	N/A	N/A
< 3-Year-Olds	3,205	3%	3%
3-Year-Olds	13,445	36%	42%
4-Year-Olds	19,607	49%	58%

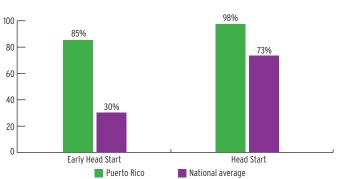
ENROLLMENT

PERCENT OF LOW-INCOME CHILDREN SERVED BY HEAD START



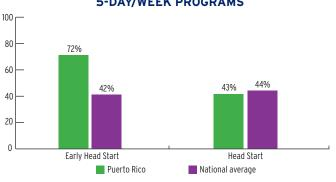
TEACHER DEGREE

PERCENT OF TEACHERS WITH BA OR HIGHER



PROGRAM DURATION

PERCENT OF CHILDREN IN SCHOOL-DAY, 5-DAY/WEEK PROGRAMS

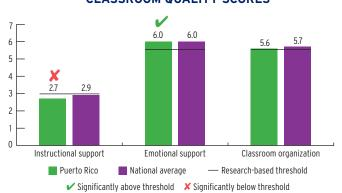


FEDERAL FUNDING

	FUNDING
Total Federal Funding	\$286,890,332
Early Head Start Funding	\$46,818,000
Head Start Funding	\$240,072,332

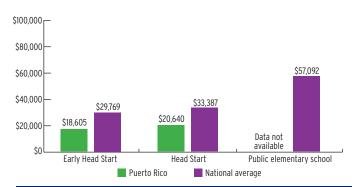
QUALITY

CLASSROOM QUALITY SCORES



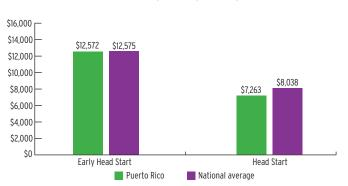
TEACHER SALARY

AVERAGE SALARY OF TEACHERS WITH A BA DEGREE



FUNDING

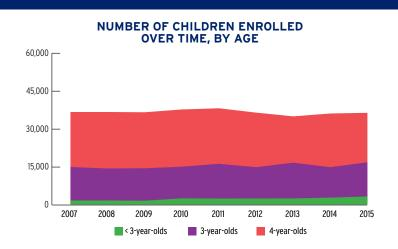
FEDERAL FUNDING PER CHILD



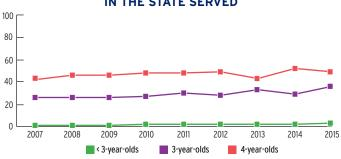
PUERTO RICO Head Start & Early Head Start

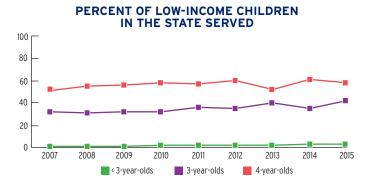
ENROLLMENT

	TOTAL	EARLY HEAD START	HEAD START
Total Funded Enrollment	36,776	3,724	33,052
Federally Funded	36,776	3,724	33,052
State Supplemental	0	0	0
MIECHV Funded	0	0	0
American Indian/ Alaska Native	0	0	0
Cumulative Enrollment	37,856	3,579	34,277
In Center-Based Child Care Partner	88	88	0



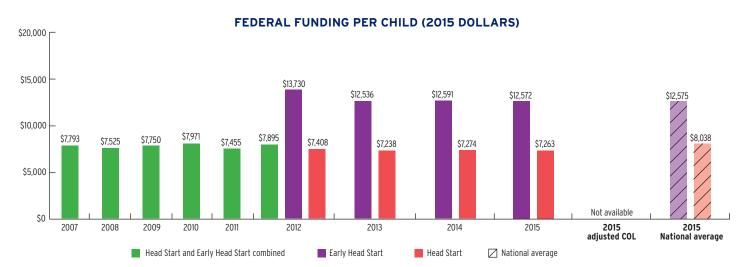
PERCENT OF CHILDREN IN THE STATE SERVED





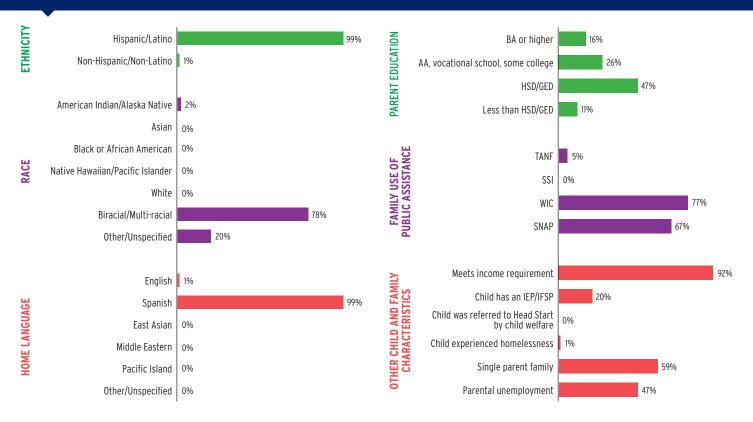
FUNDING

	TOTAL	EARLY HEAD START	HEAD START
Total Funding	\$286,890,332	\$46,818,000	\$240,072,332
Total Federal Funding	\$286,890,332	\$46,818,000	\$240,072,332
Head Start Federal Funding	\$286,890,332	\$46,818,000	\$240,072,332
American Indian/Alaska Native Head Start Funding	\$0	\$0	\$0
Head Start State Supplemental Funding	\$0	\$0	\$0

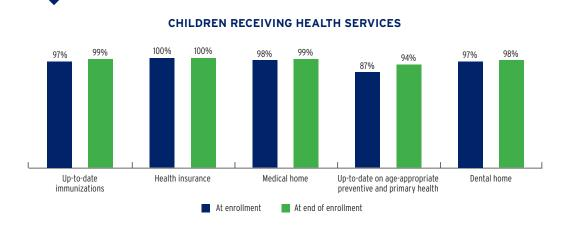


PUERTO RICO Head Start & Early Head Start

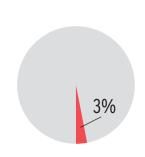
CHILD AND FAMILY CHARACTERISTICS



SUPPORT SERVICES

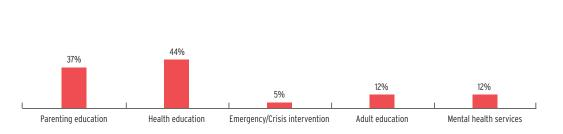


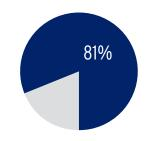
CHILDREN RECEIVING TRANSPORTATION



FAMILIES' USE OF SUPPORT SERVICES

FAMILIES RECEIVING AT LEAST ONE SUPPORT SERVICE





PUERTO RICO Early Head Start

2008

Advanced

2009

BA

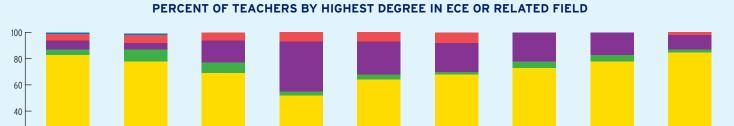
2010

AA

EARLY HEAD START STAFF

20

2007



2011

CDA

2012


No ECE-related credentials

2013

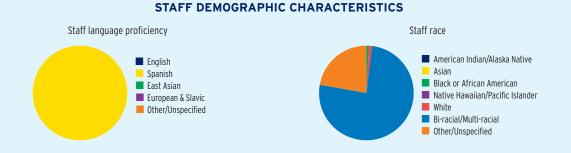
Not reported

2014

2015



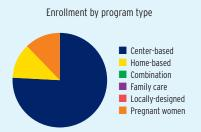


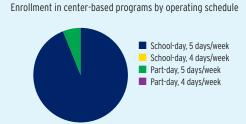


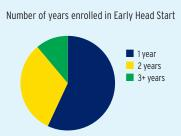
PUERTO RICO Early Head Start

TYPE AND DURATION OF EARLY HEAD START SERVICES

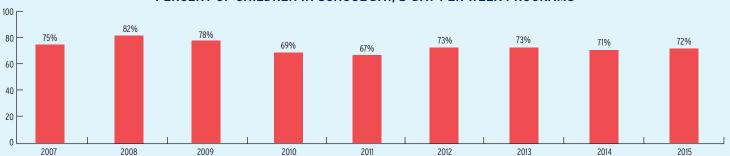
PROGRAM TYPE AND DURATION



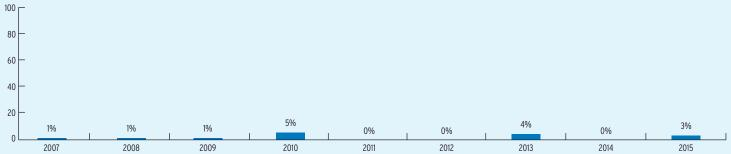




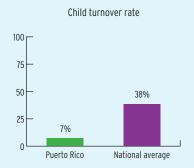
PERCENT OF CHILDREN IN SCHOOL-DAY, 5-DAY PER WEEK PROGRAMS

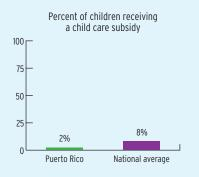


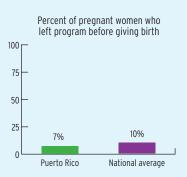
PERCENT OF CHILDREN IN CHILD CARE PARTNERSHIPS



ADDITIONAL TYPE AND DURATION INFORMATION

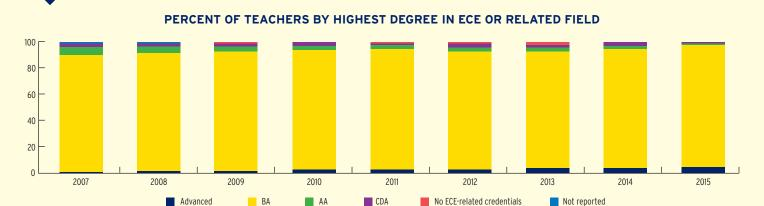


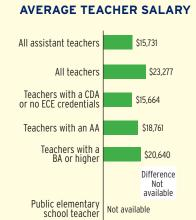





PUERTO RICO Head Start

HEAD START STAFF









Assistant teacher degree qualifications Advanced BA AA CDA No ECE-related credentials Not reported



ADDITIONAL STAFF QUALIFICATIONS



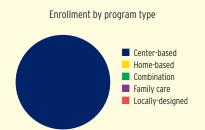
STAFF DEMOGRAPHIC CHARACTERISTICS

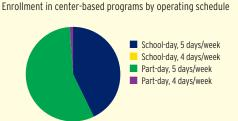


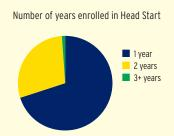
PUERTO RICO Head Start

TYPE AND DURATION OF HEAD START SERVICES

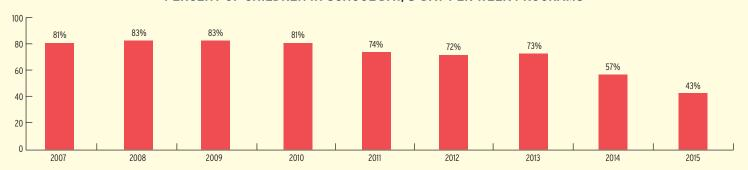
PROGRAM TYPE AND DURATION







PERCENT OF CHILDREN IN SCHOOL-DAY, 5-DAY PER WEEK PROGRAMS



ADDITIONAL TYPE AND DURATION INFORMATION

