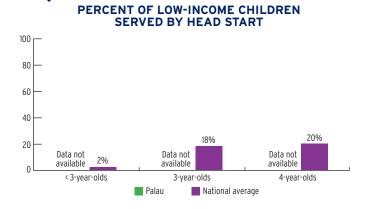
# PALAU Head Start & Early Head Start 2014-2015 Overview

# FEDERALLY FUNDED ENROLLMENT

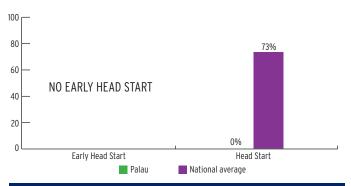
	NUMBER ENROLLED	PERCENT OF STATE	PERCENT OF LOW-INCOME
TOTAL	400	36%	Not available
Pregnant Women	0	N/A	N/A
< 3-Year-Olds	0	0%	Not available
3-Year-Olds	124	56%	Not available
4-Year-Olds	276	100%	Not available

### ENROLLMENT

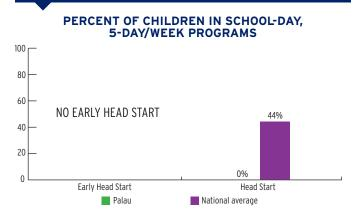


# **TEACHER DEGREE**

#### PERCENT OF TEACHERS WITH BA OR HIGHER



## **PROGRAM DURATION**

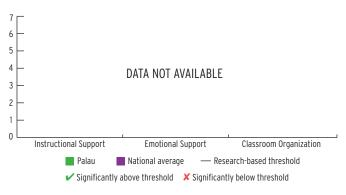


# FEDERAL FUNDING

	FUNDING	
Total Federal Funding	\$1,437,508	
Early Head Start Funding	\$0	
Head Start Funding	\$1,437,508	

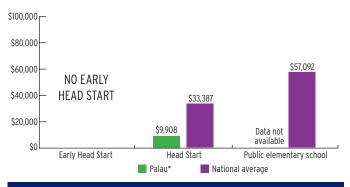
# QUALITY

#### CLASSROOM QUALITY SCORES



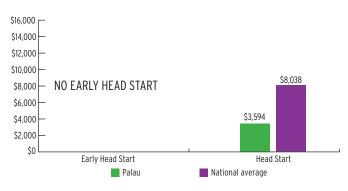
## **TEACHER SALARY**

#### AVERAGE SALARY OF TEACHERS WITH A BA DEGREE



#### FUNDING

#### FEDERAL FUNDING PER CHILD

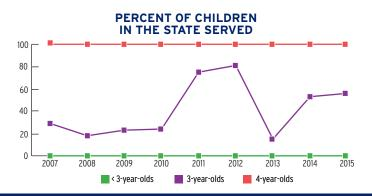


\*No teachers had a BA or higher. Salary data is for teachers with an AA.

# PALAU Head Start & Early Head Start

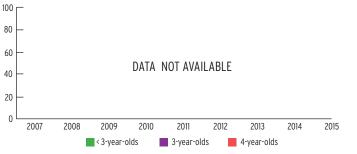
# ENROLLMENT

	TOTAL	EARLY HEAD START	HEAD START
Total Funded Enrollment	400	0	400
Federally Funded	400	0	400
State Supplemental	0	0	0
MIECHV Funded	0	0	0
American Indian/ Alaska Native	0	0	0
Cumulative Enrollment	489	0	489
In Center-Based Child Care Partner	0	0	0



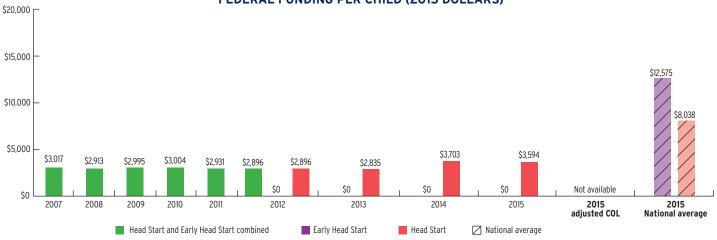
#### NUMBER OF CHILDREN ENROLLED **OVER TIME, BY AGE** 2,000 1.500 1,000 500 0 2007 2008 2015 2009 2010 2011 2012 2013 2014 < 3-year-olds</p> 3-year-olds 4-year-olds

#### PERCENT OF LOW-INCOME CHILDREN IN THE STATE SERVED



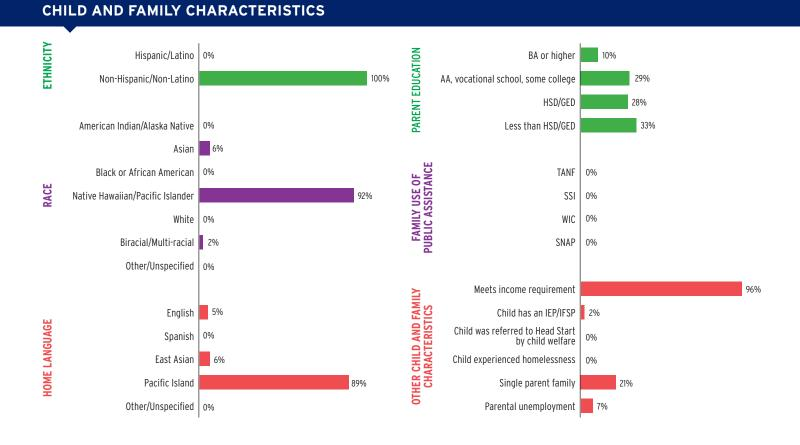
## FUNDING

	TOTAL	EARLY HEAD START	HEAD START
Total Funding	\$1,437,508	\$0	\$1,437,508
Total Federal Funding	\$1,437,508	\$0	\$1,437,508
Head Start Federal Funding	\$1,437,508	\$0	\$1,437,508
American Indian/Alaska Native Head Start Funding	\$0	\$0	\$0
Head Start State Supplemental Funding	\$0	\$0	\$0

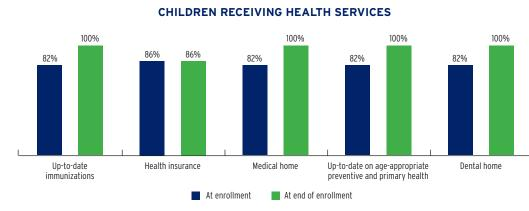


#### FEDERAL FUNDING PER CHILD (2015 DOLLARS)

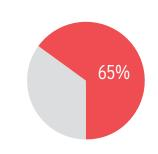
# PALAU Head Start & Early Head Start



# SUPPORT SERVICES

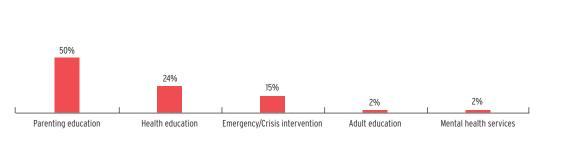


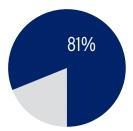
#### CHILDREN RECEIVING TRANSPORTATION



#### FAMILIES' USE OF SUPPORT SERVICES



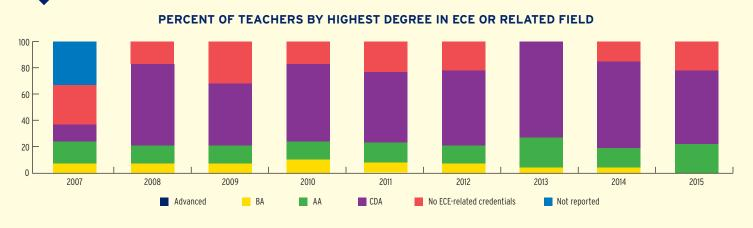





# NO EARLY HEAD START ENROLLMENT

# **PALAU Head Start**

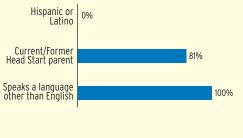
## HEAD START STAFF



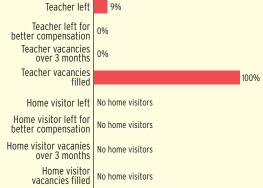
#### AVERAGE TEACHER SALARY



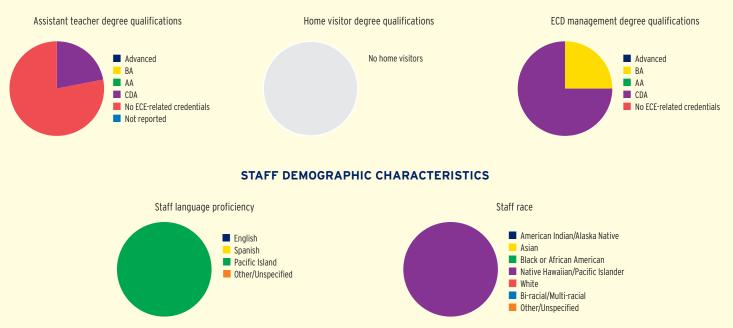
#### STAFF CHARACTERISTICS



#### **STAFF TURNOVER**



#### ADDITIONAL STAFF QUALIFICATIONS

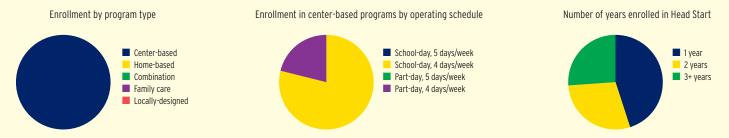


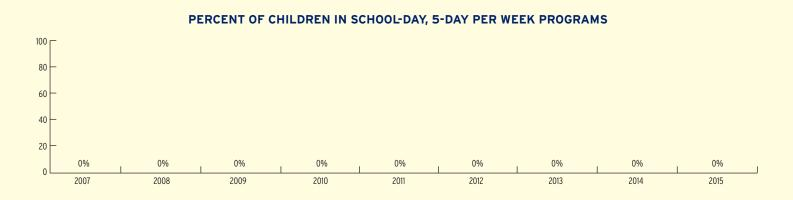
0

Palau

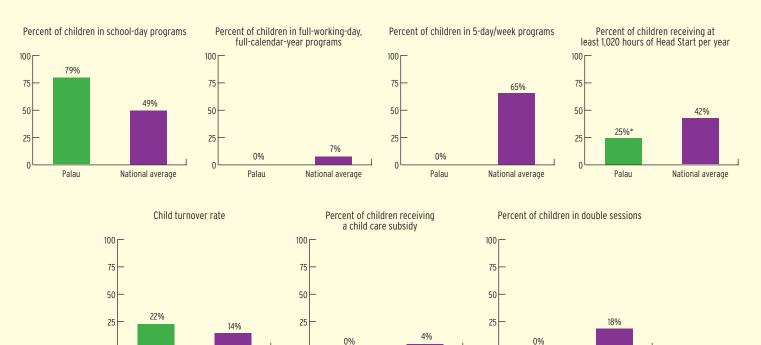
# TYPE AND DURATION OF HEAD START SERVICES

#### **PROGRAM TYPE AND DURATION**





#### ADDITIONAL TYPE AND DURATION INFORMATION



\*Reflects data for American Samoa, Guam, Northern Mariana Islands, Palau, and Virgin Islands

National average

ſ

Palau

National average

0

Palau

National average