Palau

FUNDING OVERVIEW

\$1,916,424

Federal Funding

\$0

State Supplemental Funding

ENROLLMENT OVERVIEW

NO DATA

on percent of 3- and 4-year-olds in poverty in Palau enrolled in Head Start NO EARLY HEAD START IN PALAU

Funding Per Child

HEAD START

\$5,475

per child

EARLY HEAD START

\$0 per child



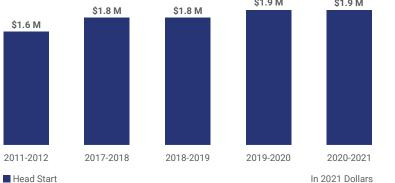
POVERTY

Both Head Start and Early Head Start are falling short of reaching children in poverty, despite a decrease in the number of children in poverty.

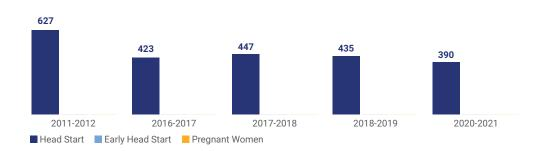
Nationally, Head Start funding per child is less in states with higher child poverty whereas Early Head Start funding per child is higher in states with higher child poverty.

Learn more on page 16 of this report.

Total Head Start and Early Head Start Federal Funding (in millions)



Total Number of Children and Pregnant Women Enrolled



Percent and Number of Children in Poverty Enrolled in Head Start and Early Head Start Compared to Number of Children in Poverty in the State



:O:IMPACTS OF COVID-19

Impact of Covid-19 on: Number Enrolled

-45

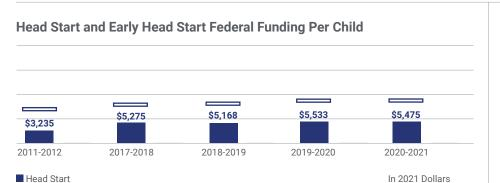
fewer children enrolled in Head Start than in 2018-2019.

NO EARLY HEAD START ENROLLMENT

Percent of Children in Poverty Enrolled

NO DATA

Learn more about the impact of the COVID-19 Pandemic on page 12.





RACE & ETHNICITY

Nationally, Head Start funding per child is less in states with a higher percent of Black children in enrolled. Additionally, observed classroom quality—specifically Emotional Support and Classroom Organization scores—was significantly lower in states in which Black children were a larger percentage of Head Start enrollment.

Learn more on page 18 of this report.

Head Start and Early Head Start Funded Enrollment



Average CLASS Pre-K Scores 2016-2019





■ National Average

STATE VARIATION

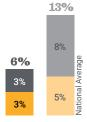
There are large state-by-state differences in Head Start and Early Head Start funding, enrollment, teacher salaries, program components, and quality that are not explained by differences in state population eligibility and needs. How does your state compare?

Learn more on page 22 of this report.



■ IEP/IFSP at enrollment

■ IEP/IFSP determined during program year



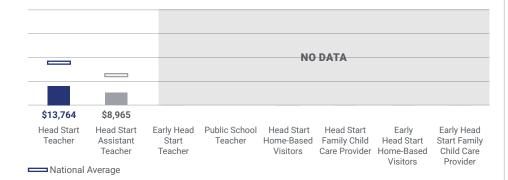
Head Start



COVID-19

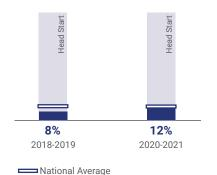
Nationally, the Covid-19 pandemic did not have a negative impact on staff turnover, though it is still concerning that 14% of Head Start and Early Head Start staff left during the program year. How did your state compare?

Average Head Start and Early Head Start Education & Child Development Staff Salaries Compared to Public School Teacher Salaries



Head Start and Early Head Start Staff Turnover

2018-2019 compared to 2020-2021



Percent of Children in Poverty Enrolled, by Race:

HEAD START

NO DATA

EARLY HEAD START

NO EARLY HEAD START IN PALAU

*

RACE & ETHNICITY

Head Start enrollment, funding, and classroom experiences vary by child race and ethnicity in ways that are not easily explained, highlighting inequities. Head Start reaches a smaller percent of eligible children in more racially and ethnically diverse states. How does your state compare?

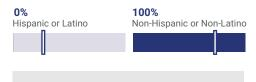
Percent of Children in Poverty Enrolled, by Ethnicity:

NO DATA

NO EARLY HEAD START IN PALAU

Percent of Education & Child Development Staff, by Ethnicity:

HEAD START



NO EARLY HEAD START IN PALAU

■ National Average

Child Home Languages HEAD START



Percent of Education & Child Development Staff, by Race:

HEAD START

American Indian or Alaska Native 3%



Black or African American 0%

Native Hawaiian or other Pacific Islander 97%

White 0%

Biracial or Multi-racial 0%

Other or Unspecified 0%

■ National Average

EARLY HEAD START

NO EARLY HEAD START IN PALAU

Child Home Languages EARLY HEAD START

NO EARLY HEAD START IN PALAU

Education & Child Development Staff Language Proficiency

92%

of Head Start Education & Child Development Staff are proficient in a language other than English.

NO EARLY HEAD START IN PALAU

Location of Head Start Centers

Total Centers	10
■ Head Start	10
■ Early Head Start	0
■ Head Start & Early Head Start	0
■ AIAN Head Start & Early Head Start	0
■ Migrant and Seasonal Head Start	0





The location of Head Start programs in relation to where children in poverty live varies greatly by state.

In some states centers tend to be concentrated in higher poverty counties; but in other states, the location of Head Start centers is related to population density.

States should ensure programs are accessible to eligible families. This could include ensuring programs are located in neighborhoods near children living in poverty and/or providing transportation to a greater number of children.

Learn more on page 22 of this report.

Percent of Children Who Receive Transportation to and from Head Start NO EARLY HEAD START IN PALAU

of Head Start children receive transportation

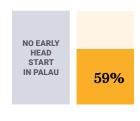
of Early Head Start children receive transportation

Percent of Head Start Funded Enrollment Receiving At Least 1,020 Hours Annually



National Average

Percent of Early Head Start Funded Enrollment Receiving At Least 1,380 Hours Annually



Palau

National Average