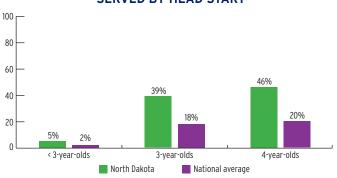
NORTH DAKOTA Head Start & Early Head Start 2014-2015 Overview

FEDERALLY FUNDED ENROLLMENT

	NUMBER Enrolled	PERCENT OF STATE	PERCENT OF LOW-INCOME
TOTAL	3,442	7%	20%
Pregnant Women	52	N/A	N/A
< 3-Year-Olds	565	2%	5%
3-Year-Olds	1,269	13%	39%
4-Year-Olds	1,556	16%	46%

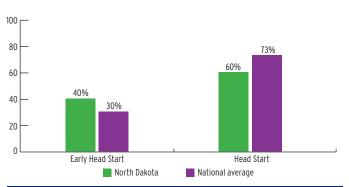
ENROLLMENT

PERCENT OF LOW-INCOME CHILDREN SERVED BY HEAD START



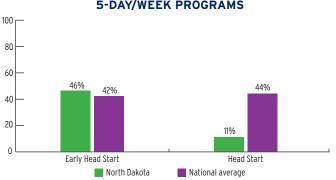
TEACHER DEGREE

PERCENT OF TEACHERS WITH BA OR HIGHER



PROGRAM DURATION

PERCENT OF CHILDREN IN SCHOOL-DAY, 5-DAY/WEEK PROGRAMS

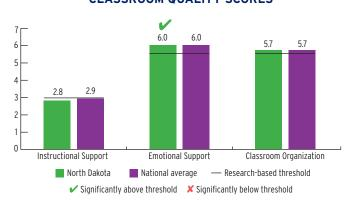


FEDERAL FUNDING

	FUNDING
Total Federal Funding	\$29,065,990
Early Head Start Funding	\$6,213,000
Head Start Funding	\$22,852,990

QUALITY

CLASSROOM QUALITY SCORES



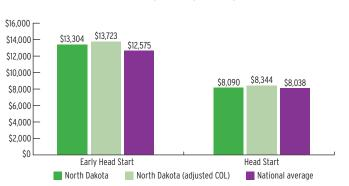
TEACHER SALARY

AVERAGE SALARY OF TEACHERS WITH A BA DEGREE



FUNDING

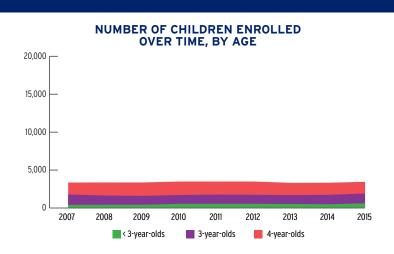
FEDERAL FUNDING PER CHILD



NORTH DAKOTA Head Start & Early Head Start

ENROLLMENT

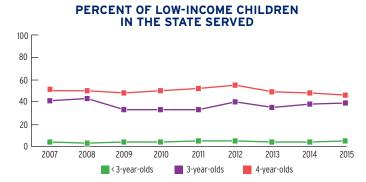
	TOTAL	EARLY HEAD START	HEAD START
Total Funded Enrollment	3,442	617	2,825
Federally Funded	2,442	467	1,975
State Supplemental	0	0	0
MIECHV Funded	0	0	0
American Indian/ Alaska Native	1,000	150	850
Cumulative Enrollment	3,994	824	3,170
In Center-Based Child Care Partner	0	0	0



PERCENT OF CHILDREN IN THE STATE SERVED

3-year-olds

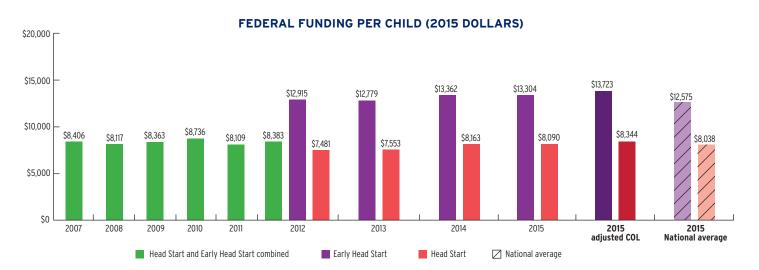
4-year-olds



FUNDING

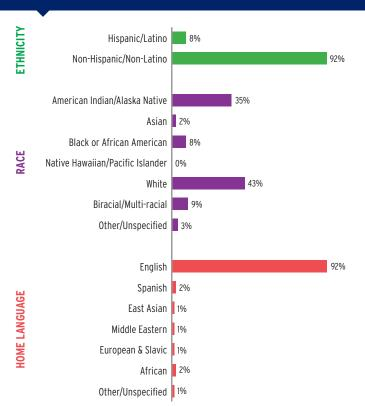
< 3-year-olds</p>

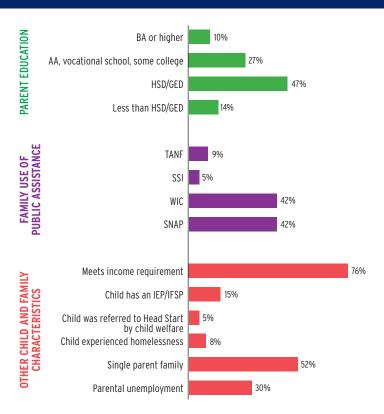
	TOTAL	EARLY HEAD START	HEAD START
Total Funding	\$29,065,990	\$6,213,000	\$22,852,990
Total Federal Funding	\$29,065,990	\$6,213,000	\$22,852,990
Head Start Federal Funding	\$21,282,274	\$6,213,000	\$15,069,274
American Indian/Alaska Native Head Start Funding	\$7,783,716	Not available	\$7,783,716
Head Start State Supplemental Funding	\$0	\$0	\$0



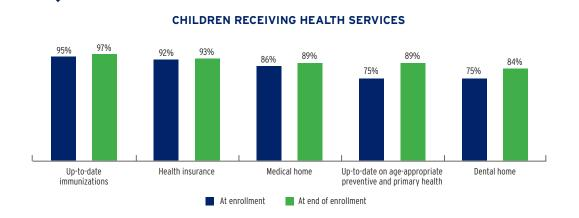
NORTH DAKOTA Head Start & Early Head Start

CHILD AND FAMILY CHARACTERISTICS

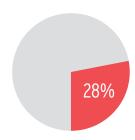




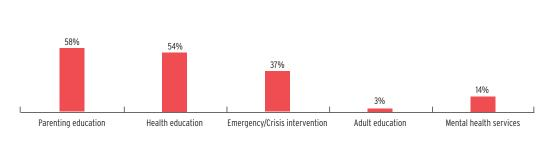
SUPPORT SERVICES



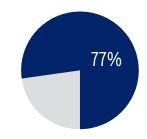




FAMILIES' USE OF SUPPORT SERVICES

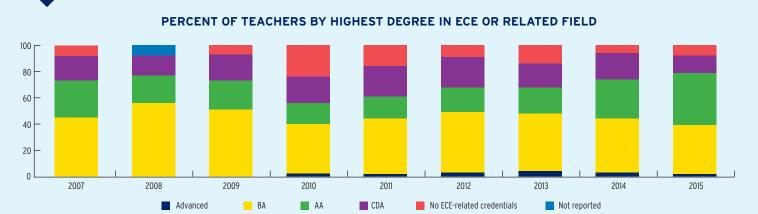


FAMILIES RECEIVING AT LEAST ONE SUPPORT SERVICE



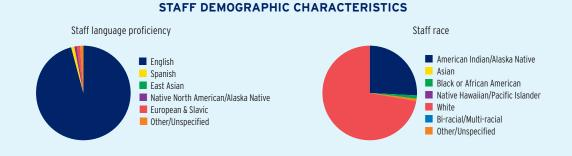
NORTH DAKOTA Early Head Start

EARLY HEAD START STAFF



AVERAGE TEACHER SALARY STAFF CHARACTERISTICS **STAFF TURNOVER** Hispanic or Latino All assistant teachers \$20,183 Teacher left 43% Teacher left for 6% All teachers \$27,995 better compensation Current/Former Head Start parent 30% Teacher vacancies 24% Teachers with a CDA or no ECE credentials over 3 months \$23,747 Teacher vacancies Speaks a language other than English 76% Teachers with an AA \$29,640 Home visitor left 27% Teachers with a \$28,019 Home visitor left for better compensation BA or higher Difference Home visitor vacanies over 3 months \$22,006 Public elementary Home visitor \$50,025 71% school teacher vacancies filled

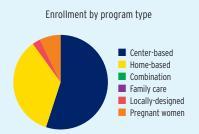


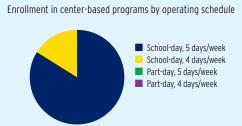


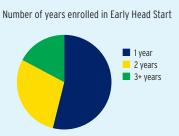
NORTH DAKOTA Early Head Start

TYPE AND DURATION OF EARLY HEAD START SERVICES

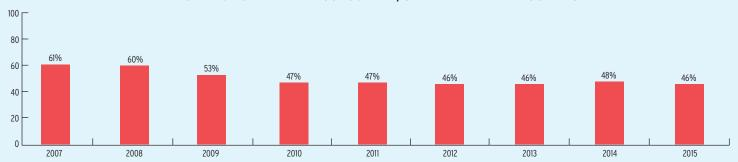
PROGRAM TYPE AND DURATION



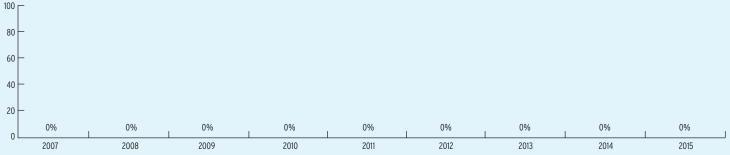




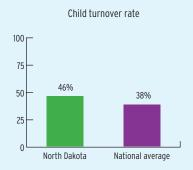
PERCENT OF CHILDREN IN SCHOOL-DAY, 5-DAY PER WEEK PROGRAMS

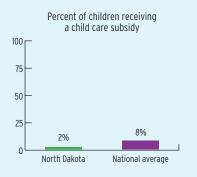


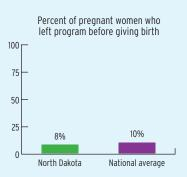
PERCENT OF CHILDREN IN CHILD CARE PARTNERSHIPS



ADDITIONAL TYPE AND DURATION INFORMATION

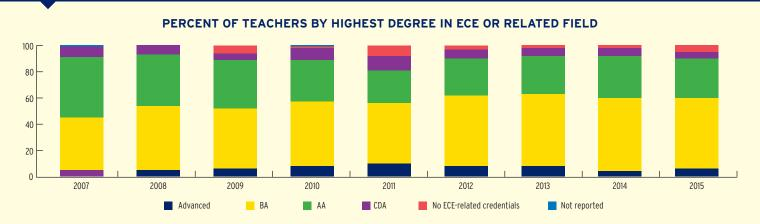


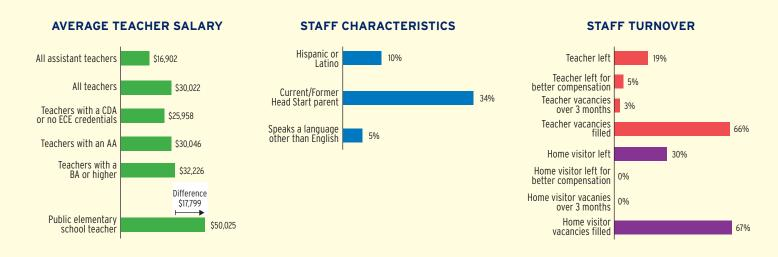




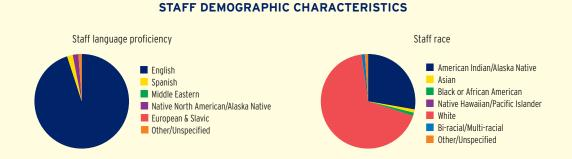
NORTH DAKOTA Head Start

HEAD START STAFF





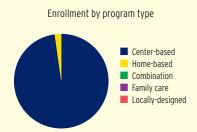


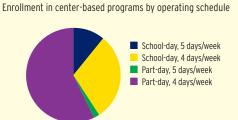


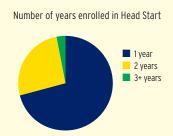
NORTH DAKOTA Head Start

TYPE AND DURATION OF HEAD START SERVICES

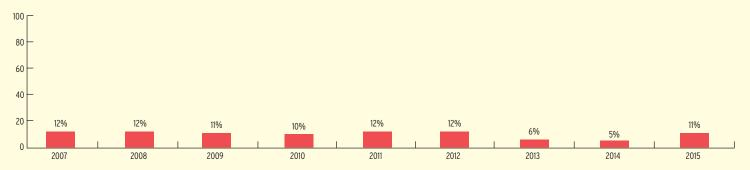
PROGRAM TYPE AND DURATION







PERCENT OF CHILDREN IN SCHOOL-DAY, 5-DAY PER WEEK PROGRAMS



ADDITIONAL TYPE AND DURATION INFORMATION

