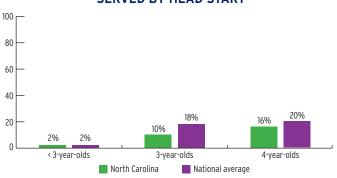
# NORTH CAROLINA Head Start & Early Head Start 2014-2015 Overview

## FEDERALLY FUNDED ENROLLMENT

	NUMBER Enrolled	PERCENT OF STATE	PERCENT OF LOW-INCOME
TOTAL	22,020	4%	7%
Pregnant Women	325	N/A	N/A
< 3-Year-Olds	4,166	1%	2%
3-Year-Olds	6,873	6%	10%
4-Year-Olds	10,656	9%	16%

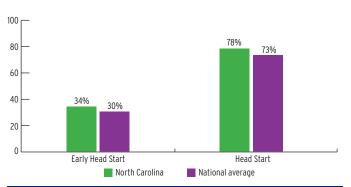
## **ENROLLMENT**

#### PERCENT OF LOW-INCOME CHILDREN SERVED BY HEAD START



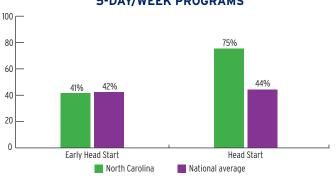
## **TEACHER DEGREE**

#### PERCENT OF TEACHERS WITH BA OR HIGHER



### **PROGRAM DURATION**

## PERCENT OF CHILDREN IN SCHOOL-DAY, 5-DAY/WEEK PROGRAMS

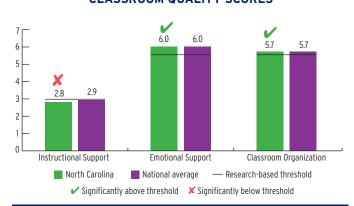


### **FEDERAL FUNDING**

	FUNDING
Total Federal Funding	\$192,383,889
Early Head Start Funding	\$57,056,000
Head Start Funding	\$135,327,889

## QUALITY

#### **CLASSROOM QUALITY SCORES**



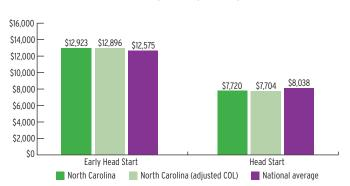
## **TEACHER SALARY**

#### **AVERAGE SALARY OF TEACHERS WITH A BA DEGREE**



### **FUNDING**

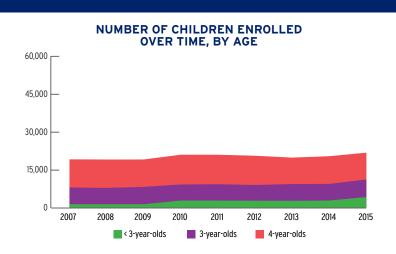
#### FEDERAL FUNDING PER CHILD



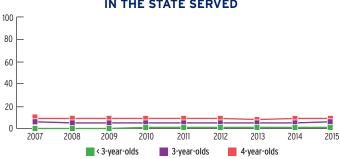
# **NORTH CAROLINA** Head Start & Early Head Start

### **ENROLLMENT**

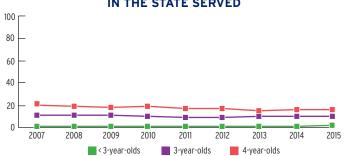
	TOTAL	EARLY HEAD START	HEAD START
Total Funded Enrollment	22,020	4,491	17,529
Federally Funded	21,800	4,415	17,385
State Supplemental	0	0	0
MIECHV Funded	0	0	0
American Indian/ Alaska Native	220	76	144
Cumulative Enrollment	24,913	4,342	20,571
In Center-Based Child Care Partner	1,061	33	1,028



# PERCENT OF CHILDREN IN THE STATE SERVED

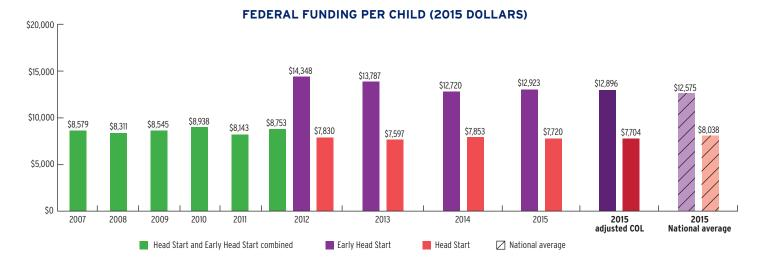


## PERCENT OF LOW-INCOME CHILDREN IN THE STATE SERVED



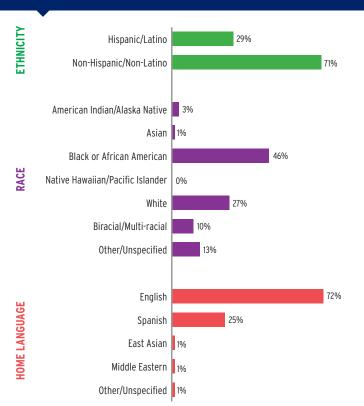
## **FUNDING**

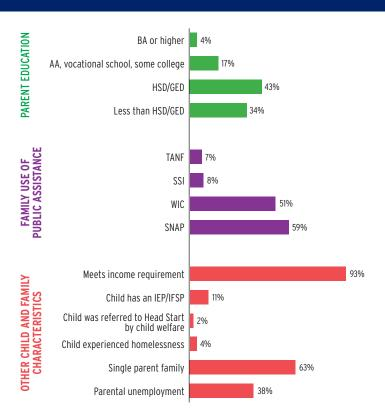
	TOTAL	EARLY HEAD START	HEAD START
Total Funding	\$192,383,889	\$57,056,000	\$135,327,889
Total Federal Funding	\$192,383,889	\$57,056,000	\$135,327,889
Head Start Federal Funding	\$190,807,343	\$57,056,000	\$133,751,343
American Indian/Alaska Native Head Start Funding	\$1,576,546	Not available	\$1,576,546
Head Start State Supplemental Funding	\$0	\$0	\$0



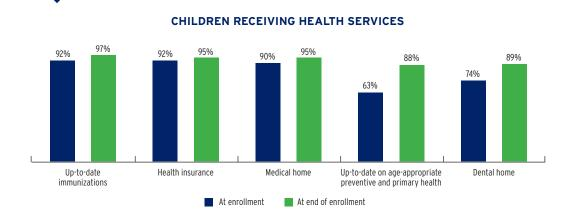
# **NORTH CAROLINA** Head Start & Early Head Start

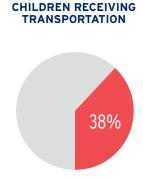
## **CHILD AND FAMILY CHARACTERISTICS**



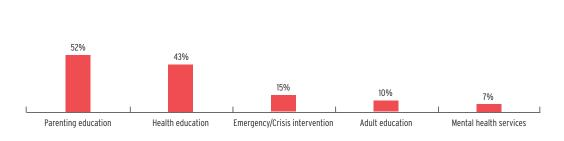


### SUPPORT SERVICES

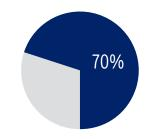




#### **FAMILIES' USE OF SUPPORT SERVICES**



## FAMILIES RECEIVING AT LEAST ONE SUPPORT SERVICE



# **NORTH CAROLINA Early Head Start**

## **EARLY HEAD START STAFF**

2008

Advanced

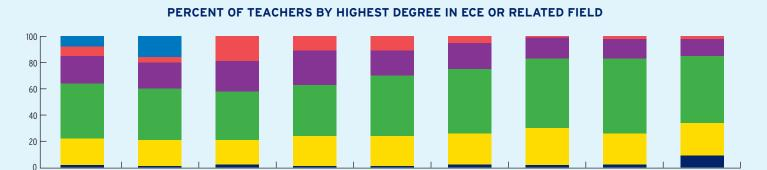
2009

BA

2010

AA

2007



2011

CDA

2012

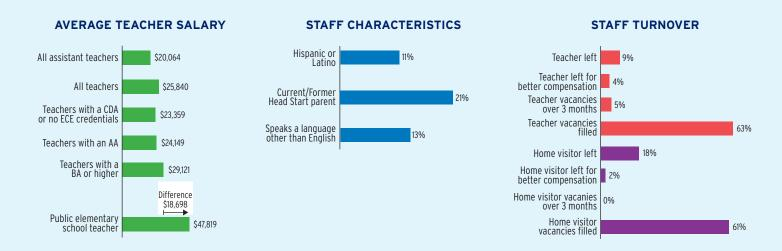
No ECE-related credentials

2013

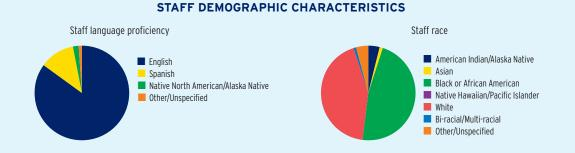
Not reported

2014

2015



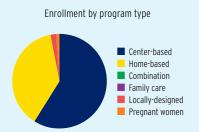


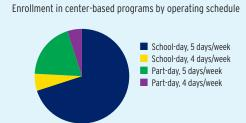


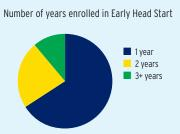
# **NORTH CAROLINA Early Head Start**

## TYPE AND DURATION OF EARLY HEAD START SERVICES

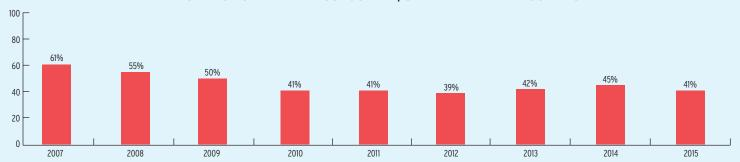
#### **PROGRAM TYPE AND DURATION**



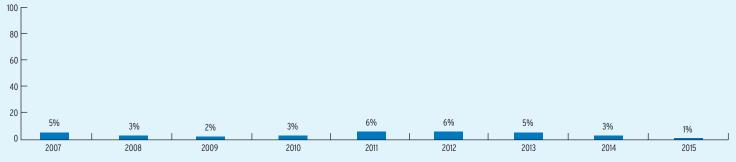




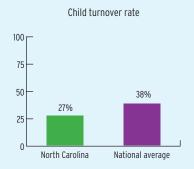
#### PERCENT OF CHILDREN IN SCHOOL-DAY, 5-DAY PER WEEK PROGRAMS

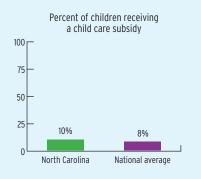


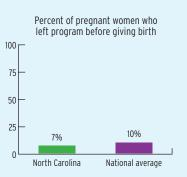
#### PERCENT OF CHILDREN IN CHILD CARE PARTNERSHIPS



#### **ADDITIONAL TYPE AND DURATION INFORMATION**

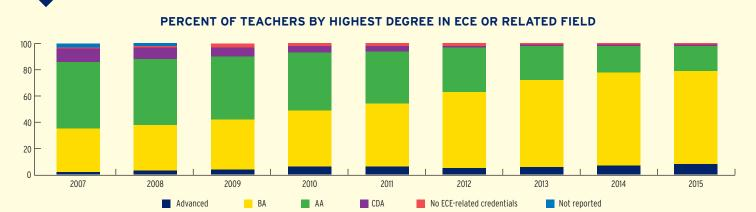




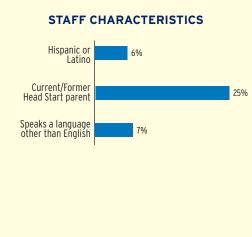


## **NORTH CAROLINA Head Start**

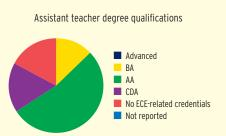
#### **HEAD START STAFF**



#### **AVERAGE TEACHER SALARY** All assistant teachers \$18,417 All teachers \$26,428 Teachers with a CDA \$20,470 or no ECE credentials Teachers with an AA \$21,361 Teachers with a \$28,014 BA or higher Difference \$19,805 Public elementary \$47,819 school teacher





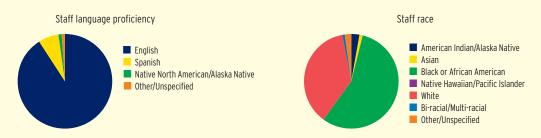




**ADDITIONAL STAFF QUALIFICATIONS** 



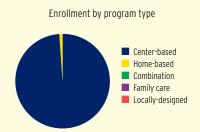
#### STAFF DEMOGRAPHIC CHARACTERISTICS

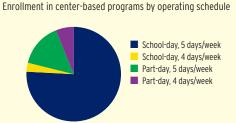


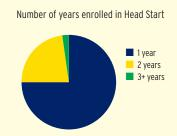
## **NORTH CAROLINA Head Start**

## TYPE AND DURATION OF HEAD START SERVICES

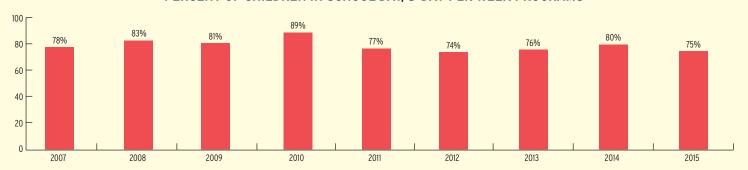
#### **PROGRAM TYPE AND DURATION**







## PERCENT OF CHILDREN IN SCHOOL-DAY, 5-DAY PER WEEK PROGRAMS



### ADDITIONAL TYPE AND DURATION INFORMATION

