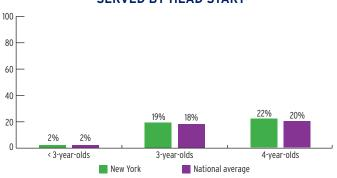
# **NEW YORK** Head Start & Early Head Start 2014-2015 Overview

## FEDERALLY FUNDED ENROLLMENT

|                | NUMBER<br>ENROLLED | PERCENT<br>OF STATE | PERCENT OF LOW-INCOME |
|----------------|--------------------|---------------------|-----------------------|
| TOTAL          | 51,130             | 4%                  | 10%                   |
| Pregnant Women | 1,061              | N/A                 | N/A                   |
| < 3-Year-Olds  | 7,569              | 1%                  | 2%                    |
| 3-Year-Olds    | 19,663             | 8%                  | 19%                   |
| 4-Year-Olds    | 22,837             | 10%                 | 22%                   |

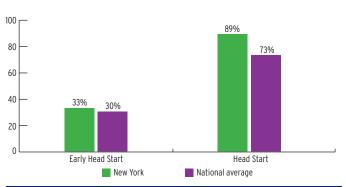
## **ENROLLMENT**

#### PERCENT OF LOW-INCOME CHILDREN SERVED BY HEAD START



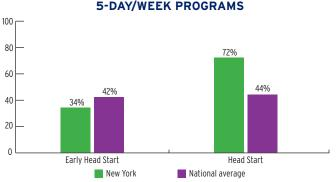
## **TEACHER DEGREE**

#### PERCENT OF TEACHERS WITH BA OR HIGHER



### **PROGRAM DURATION**

## PERCENT OF CHILDREN IN SCHOOL-DAY, 5-DAY/WEEK PROGRAMS

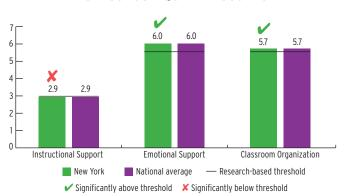


## **FEDERAL FUNDING**

|                          | FUNDING       |
|--------------------------|---------------|
| Total Federal Funding    | \$527,831,135 |
| Early Head Start Funding | \$105,669,000 |
| Head Start Funding       | \$422,162,135 |

## **QUALITY**

#### **CLASSROOM QUALITY SCORES**



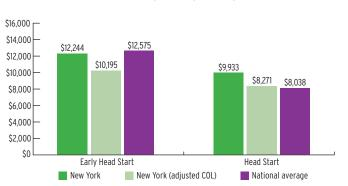
## **TEACHER SALARY**

#### **AVERAGE SALARY OF TEACHERS WITH A BA DEGREE**



### **FUNDING**

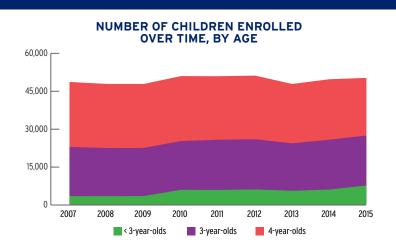
#### FEDERAL FUNDING PER CHILD



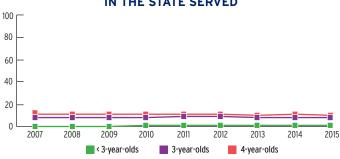
# **NEW YORK** Head Start & Early Head Start

### **ENROLLMENT**

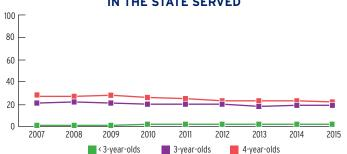
|                                       | TOTAL  | EARLY<br>HEAD START | HEAD<br>START |
|---------------------------------------|--------|---------------------|---------------|
| Total Funded Enrollment               | 51,130 | 8,630               | 42,500        |
| Federally Funded                      | 50,987 | 8,630               | 42,357        |
| State Supplemental                    | 0      | 0                   | 0             |
| MIECHV Funded                         | 0      | 0                   | 0             |
| American Indian/<br>Alaska Native     | 143    | 0                   | 143           |
| Cumulative Enrollment                 | 64,731 | 9,777               | 54,954        |
| In Center-Based<br>Child Care Partner | 681    | 284                 | 397           |



## PERCENT OF CHILDREN IN THE STATE SERVED

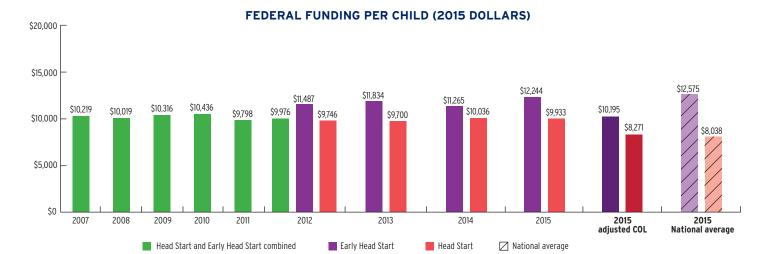


## PERCENT OF LOW-INCOME CHILDREN IN THE STATE SERVED



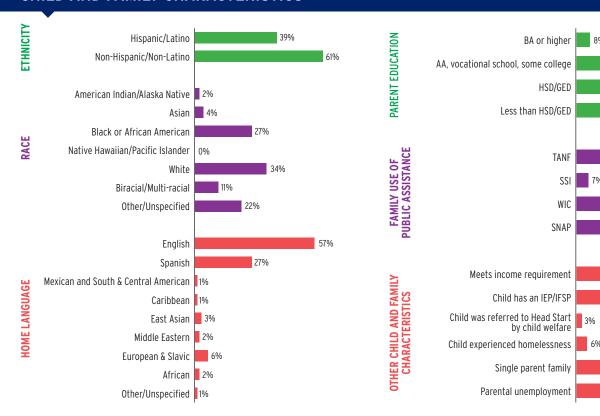
## **FUNDING**

|                                                  | TOTAL         | EARLY HEAD START | HEAD START    |
|--------------------------------------------------|---------------|------------------|---------------|
| Total Funding                                    | \$527,831,135 | \$105,669,000    | \$422,162,135 |
| Total Federal Funding                            | \$527,831,135 | \$105,669,000    | \$422,162,135 |
| Head Start Federal Funding                       | \$526,522,384 | \$105,669,000    | \$420,853,384 |
| American Indian/Alaska Native Head Start Funding | \$1,308,751   | \$0              | \$1,308,751   |
| Head Start State Supplemental Funding            | \$0           | \$0              | \$0           |

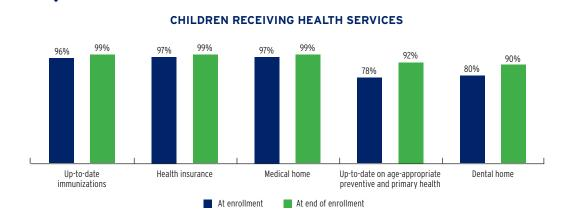


## **NEW YORK** Head Start & Early Head Start

## **CHILD AND FAMILY CHARACTERISTICS**



### SUPPORT SERVICES





16%

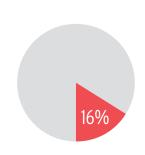
27%

45%

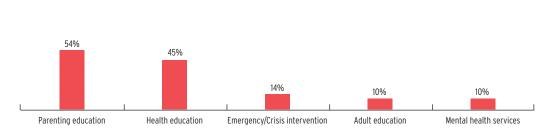
56%

50%

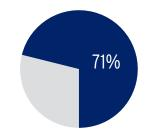
89%



#### **FAMILIES' USE OF SUPPORT SERVICES**

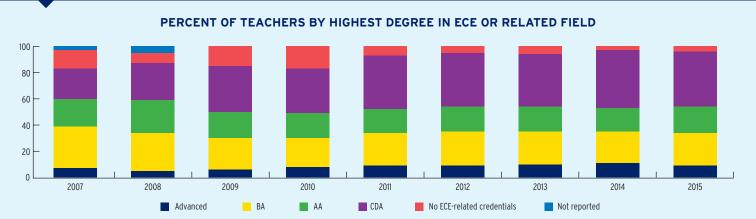



## FAMILIES RECEIVING AT LEAST ONE SUPPORT SERVICE



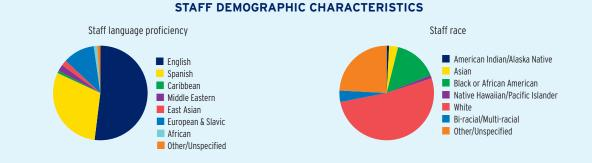
# **NEW YORK Early Head Start**

## **EARLY HEAD START STAFF**





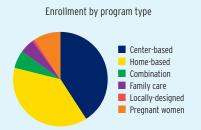


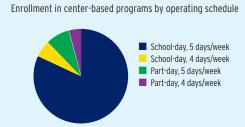


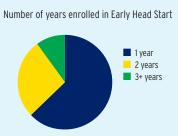
# **NEW YORK Early Head Start**

## TYPE AND DURATION OF EARLY HEAD START SERVICES

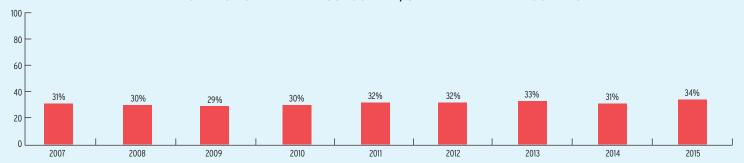
#### **PROGRAM TYPE AND DURATION**



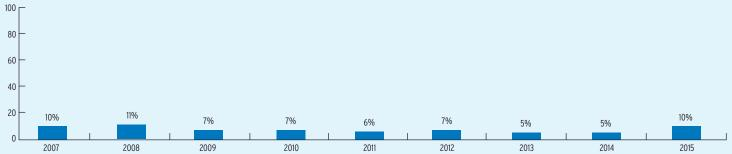




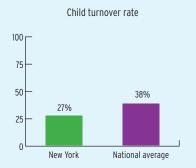
#### PERCENT OF CHILDREN IN SCHOOL-DAY, 5-DAY PER WEEK PROGRAMS

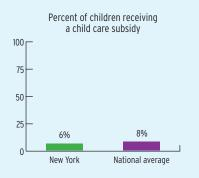


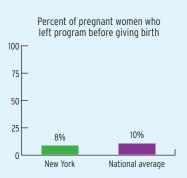
#### PERCENT OF CHILDREN IN CHILD CARE PARTNERSHIPS



#### **ADDITIONAL TYPE AND DURATION INFORMATION**

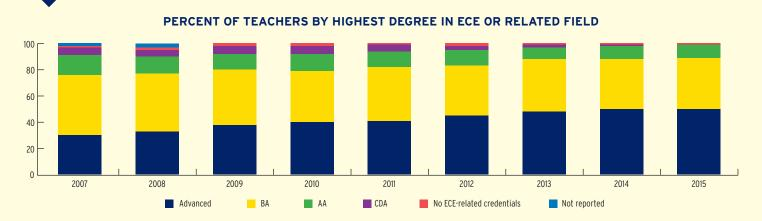


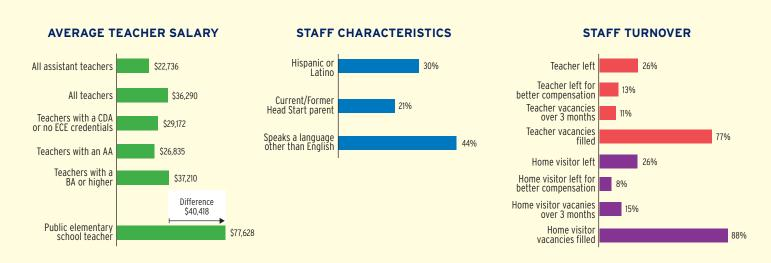




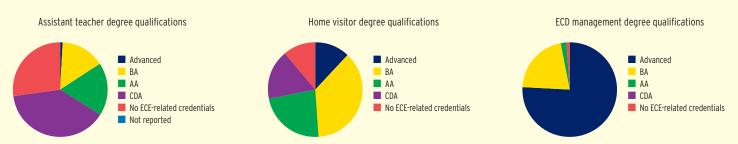
## **NEW YORK Head Start**

#### **HEAD START STAFF**

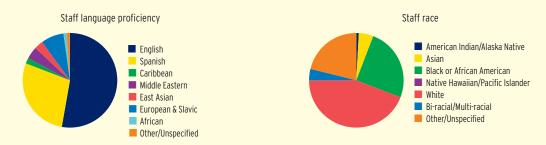






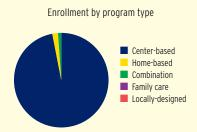


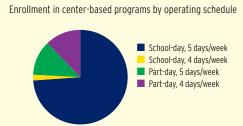
#### STAFF DEMOGRAPHIC CHARACTERISTICS

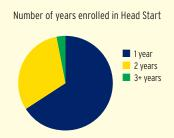


## TYPE AND DURATION OF HEAD START SERVICES

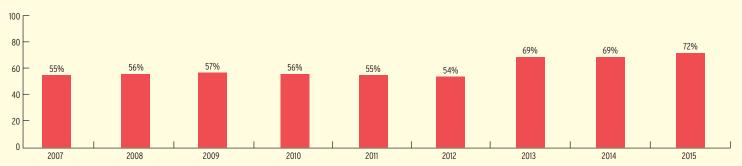
#### **PROGRAM TYPE AND DURATION**







#### PERCENT OF CHILDREN IN SCHOOL-DAY, 5-DAY PER WEEK PROGRAMS



### ADDITIONAL TYPE AND DURATION INFORMATION

