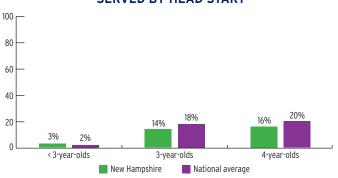
# **NEW HAMPSHIRE** Head Start & Early Head Start 2014-2015 Overview

# FEDERALLY FUNDED ENROLLMENT

|                | NUMBER<br>Enrolled | PERCENT<br>OF STATE | PERCENT OF LOW-INCOME |
|----------------|--------------------|---------------------|-----------------------|
| TOTAL          | 1,686              | 3%                  | 7%                    |
| Pregnant Women | 22                 | N/A                 | N/A                   |
| < 3-Year-Olds  | 363                | 1%                  | 3%                    |
| 3-Year-Olds    | 581                | 4%                  | 14%                   |
| 4-Year-Olds    | 720                | 5%                  | 16%                   |

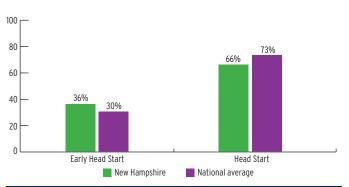
# **ENROLLMENT**

#### PERCENT OF LOW-INCOME CHILDREN SERVED BY HEAD START



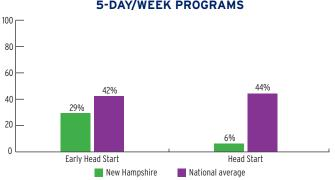
# TEACHER DEGREE

#### PERCENT OF TEACHERS WITH BA OR HIGHER



## **PROGRAM DURATION**

#### PERCENT OF CHILDREN IN SCHOOL-DAY, 5-DAY/WEEK PROGRAMS

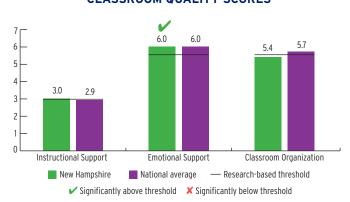


# **FEDERAL FUNDING**

|                          | FUNDING      |
|--------------------------|--------------|
| Total Federal Funding    | \$16,527,328 |
| Early Head Start Funding | \$4,679,000  |
| Head Start Funding       | \$11,848,328 |

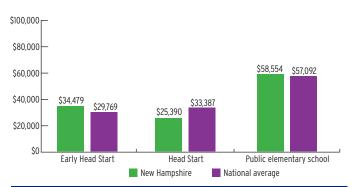
# QUALITY

#### **CLASSROOM QUALITY SCORES**



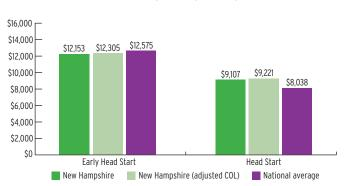
# **TEACHER SALARY**

#### **AVERAGE SALARY OF TEACHERS WITH A BA DEGREE**



### **FUNDING**

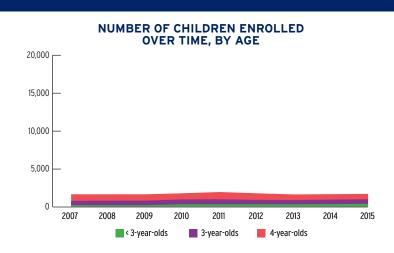
#### FEDERAL FUNDING PER CHILD



# **NEW HAMPSHIRE** Head Start & Early Head Start

### **ENROLLMENT**

|                                       | TOTAL | EARLY<br>HEAD START | HEAD<br>START |
|---------------------------------------|-------|---------------------|---------------|
| Total Funded Enrollment               | 1,686 | 385                 | 1,301         |
| Federally Funded                      | 1,686 | 385                 | 1,301         |
| State Supplemental                    | 0     | 0                   | 0             |
| MIECHV Funded                         | 0     | 0                   | 0             |
| American Indian/<br>Alaska Native     | 0     | 0                   | 0             |
| Cumulative Enrollment                 | 2,054 | 565                 | 1,489         |
| In Center-Based<br>Child Care Partner | 0     | 0                   | 0             |



# PERCENT OF CHILDREN IN THE STATE SERVED

2011

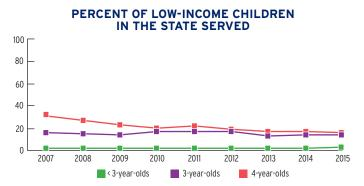
3-year-olds

2013

4-year-olds

2014

2015



# **FUNDING**

2007

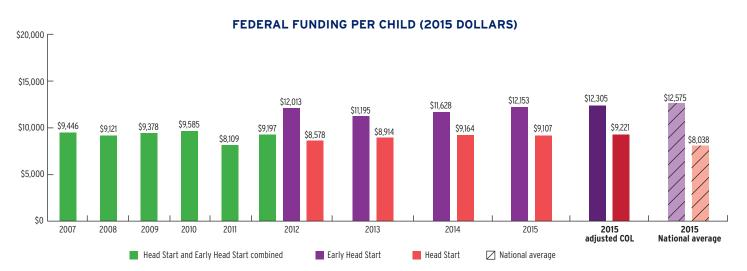
2008

2009

< 3-year-olds</p>

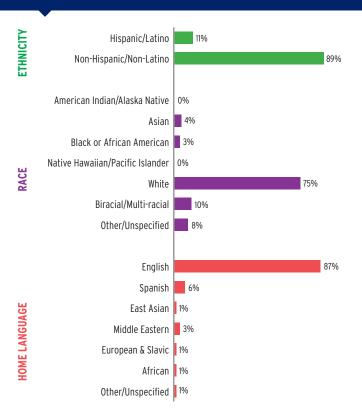
2010

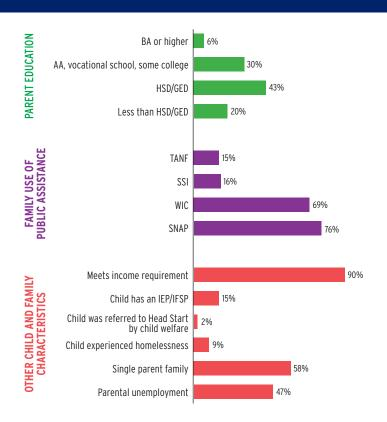
|  | TOTAL        | EARLY HEAD START | HEAD START   |
|--|--------------|------------------|--------------|
| Total Funding                                    | \$16,527,328 | \$4,679,000      | \$11,848,328 |
| Total Federal Funding                            | \$16,527,328 | \$4,679,000      | \$11,848,328 |
| Head Start Federal Funding                       | \$16,527,328 | \$4,679,000      | \$11,848,328 |
| American Indian/Alaska Native Head Start Funding | \$0          | \$0              | \$0          |
| Head Start State Supplemental Funding            | \$0          | \$0              | \$0          |



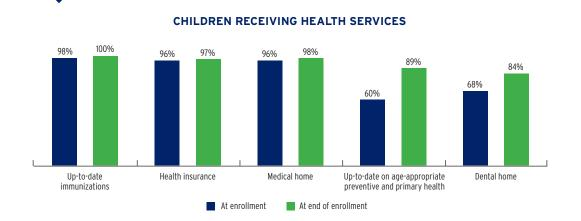
# **NEW HAMPSHIRE** Head Start & Early Head Start

# **CHILD AND FAMILY CHARACTERISTICS**



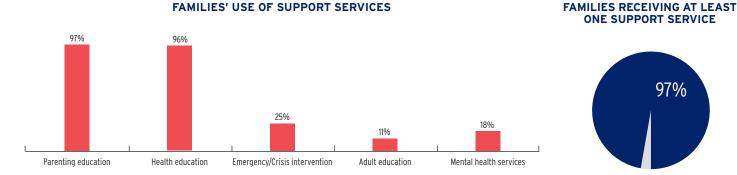


### SUPPORT SERVICES

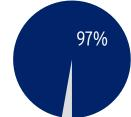




**CHILDREN RECEIVING** 

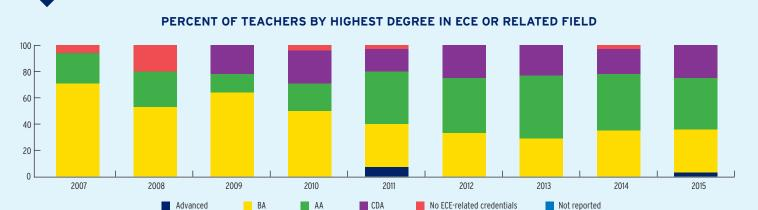







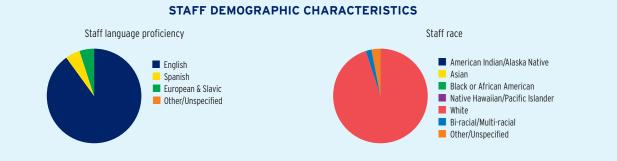
# **NEW HAMPSHIRE** Early Head Start

# **EARLY HEAD START STAFF**





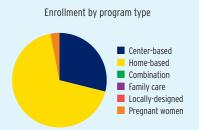


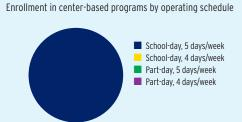


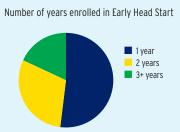
# **NEW HAMPSHIRE** Early Head Start

# TYPE AND DURATION OF EARLY HEAD START SERVICES

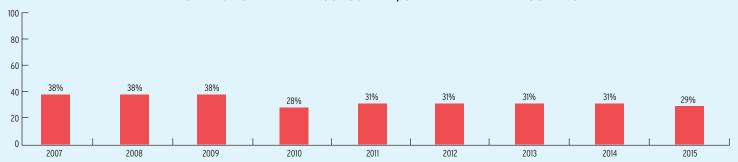
#### **PROGRAM TYPE AND DURATION**



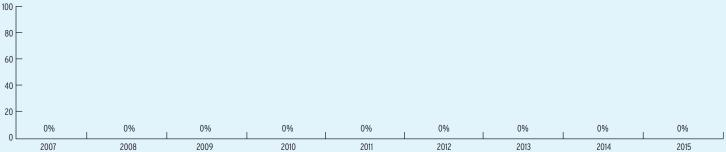




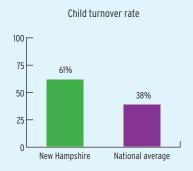
#### PERCENT OF CHILDREN IN SCHOOL-DAY, 5-DAY PER WEEK PROGRAMS

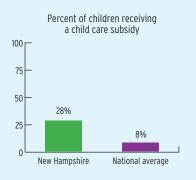


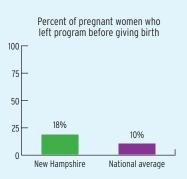
#### PERCENT OF CHILDREN IN CHILD CARE PARTNERSHIPS



#### **ADDITIONAL TYPE AND DURATION INFORMATION**

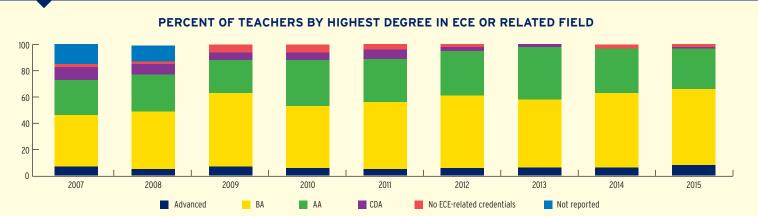


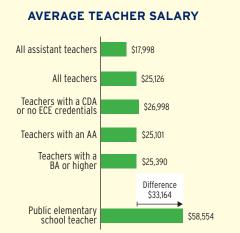





# **NEW HAMPSHIRE Head Start**

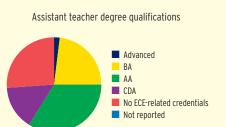
#### **HEAD START STAFF**














**ADDITIONAL STAFF QUALIFICATIONS** 



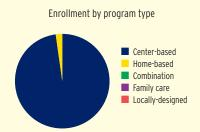
#### STAFF DEMOGRAPHIC CHARACTERISTICS

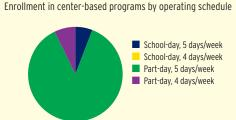


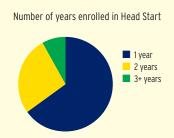
# **NEW HAMPSHIRE Head Start**

## TYPE AND DURATION OF HEAD START SERVICES

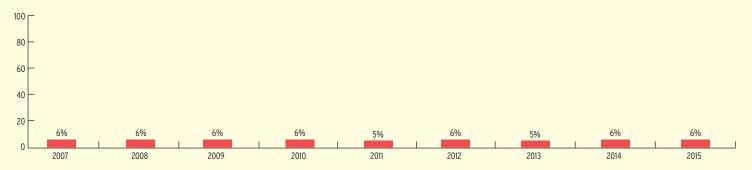
#### **PROGRAM TYPE AND DURATION**







#### PERCENT OF CHILDREN IN SCHOOL-DAY, 5-DAY PER WEEK PROGRAMS



## ADDITIONAL TYPE AND DURATION INFORMATION

