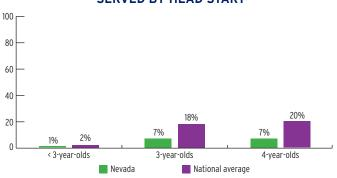
# **NEVADA** Head Start & Early Head Start 2014-2015 Overview

#### FEDERALLY FUNDED ENROLLMENT

	NUMBER Enrolled	PERCENT OF STATE	PERCENT OF LOW-INCOME
TOTAL	3,490	2%	4%
Pregnant Women	75	N/A	N/A
< 3-Year-Olds	719	1%	1%
3-Year-Olds	1,316	4%	7%
4-Year-Olds	1,380	4%	7%

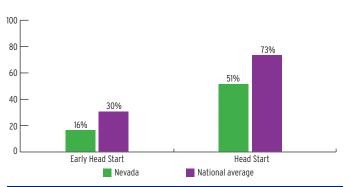
#### **ENROLLMENT**

#### PERCENT OF LOW-INCOME CHILDREN SERVED BY HEAD START



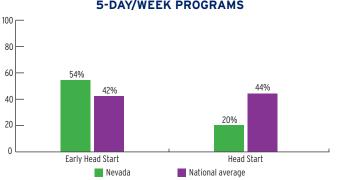
#### **TEACHER DEGREE**

#### PERCENT OF TEACHERS WITH BA OR HIGHER



#### **PROGRAM DURATION**

## PERCENT OF CHILDREN IN SCHOOL-DAY, 5-DAY/WEEK PROGRAMS

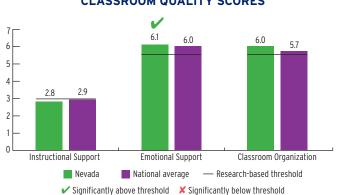


#### **FEDERAL FUNDING**

	FUNDING
Total Federal Funding	\$37,002,575
Early Head Start Funding	\$11,912,000
Head Start Funding	\$25,090,575

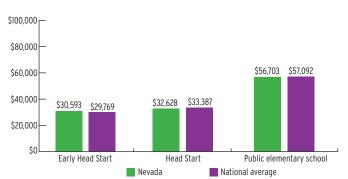
#### **QUALITY**

#### **CLASSROOM QUALITY SCORES**



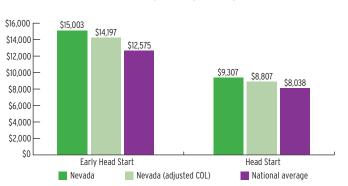
#### **TEACHER SALARY**

#### **AVERAGE SALARY OF TEACHERS WITH A BA DEGREE**



#### **FUNDING**

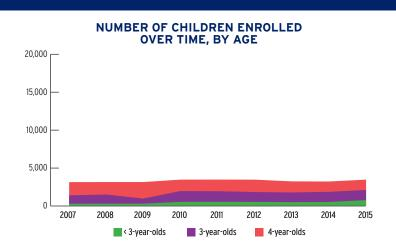
#### FEDERAL FUNDING PER CHILD



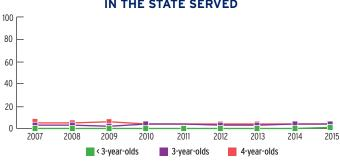
# **NEVADA** Head Start & Early Head Start

#### **ENROLLMENT**

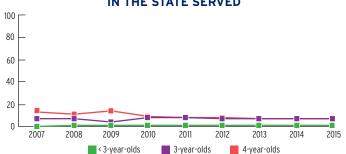
	TOTAL	EARLY HEAD START	HEAD START
Total Funded Enrollment	3,545	849	2,696
Federally Funded	3,128	794	2,334
State Supplemental	0	0	0
MIECHV Funded	55	55	0
American Indian/ Alaska Native	362	0	362
Cumulative Enrollment	4,364	893	3,471
In Center-Based Child Care Partner	24	24	0



# PERCENT OF CHILDREN IN THE STATE SERVED

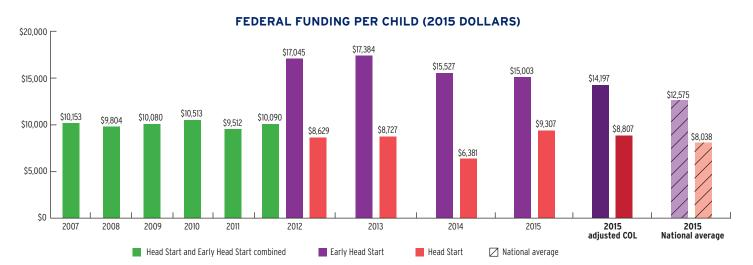


# PERCENT OF LOW-INCOME CHILDREN IN THE STATE SERVED



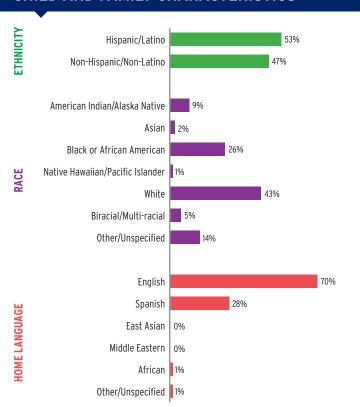
#### **FUNDING**

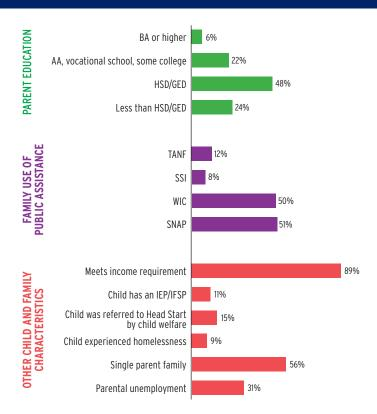
	TOTAL	EARLY HEAD START	HEAD START
Total Funding	\$37,002,575	\$11,912,000	\$25,090,575
Total Federal Funding	\$37,002,575	\$11,912,000	\$25,090,575
Head Start Federal Funding	\$33,441,731	\$11,912,000	\$21,529,731
American Indian/Alaska Native Head Start Funding	\$3,560,844	\$0	\$3,560,844
Head Start State Supplemental Funding	\$0	\$0	\$0



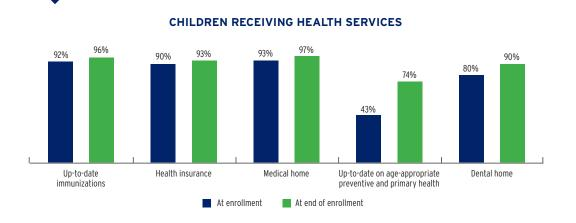
# **NEVADA** Head Start & Early Head Start

#### **CHILD AND FAMILY CHARACTERISTICS**



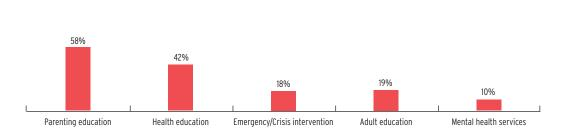


#### **SUPPORT SERVICES**

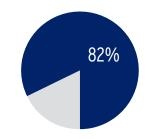




#### **FAMILIES' USE OF SUPPORT SERVICES**

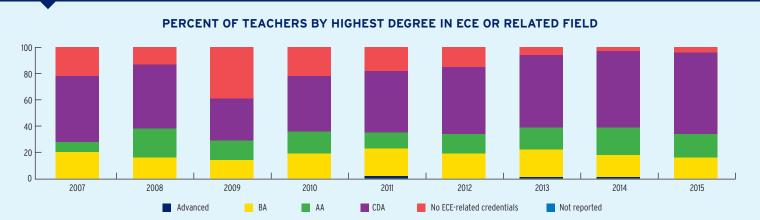


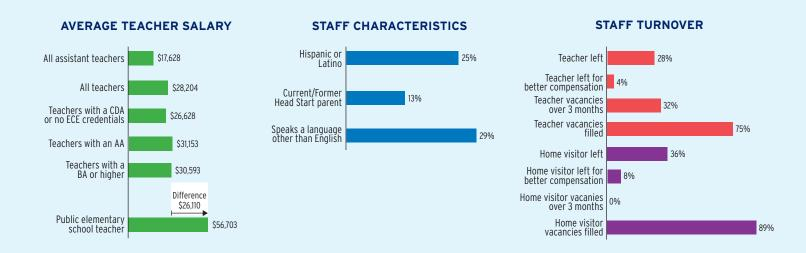
# FAMILIES RECEIVING AT LEAST ONE SUPPORT SERVICE



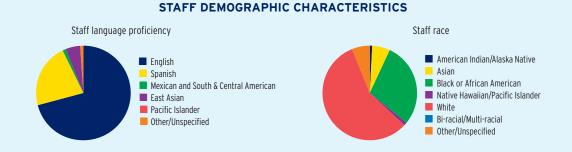
# **NEVADA** Early Head Start

#### **EARLY HEAD START STAFF**





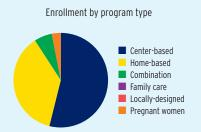


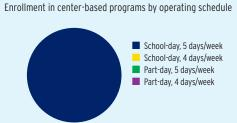


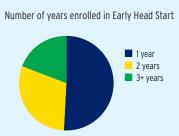
# **NEVADA** Early Head Start

#### TYPE AND DURATION OF EARLY HEAD START SERVICES

#### **PROGRAM TYPE AND DURATION**

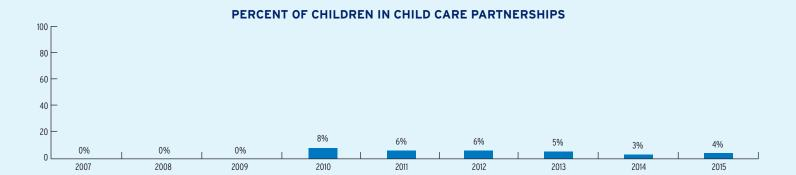




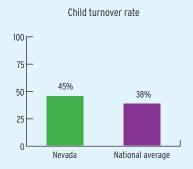


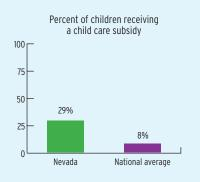
#### PERCENT OF CHILDREN IN SCHOOL-DAY, 5-DAY PER WEEK PROGRAMS

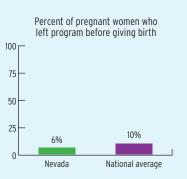




#### **ADDITIONAL TYPE AND DURATION INFORMATION**

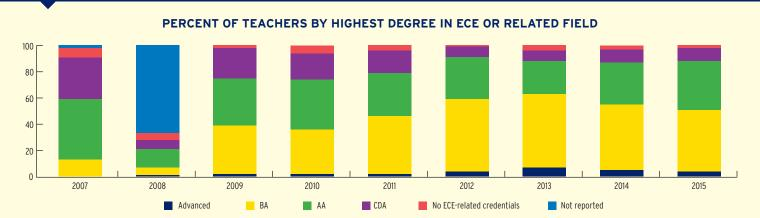







### **NEVADA Head Start**

#### **HEAD START STAFF**



# AVERAGE TEACHER SALARY All assistant teachers \$22,822 All teachers \$30,098 Teachers with a CDA or no ECE credentials Teachers with an AA Teachers with a BA or higher Public elementary school teacher \$52,003





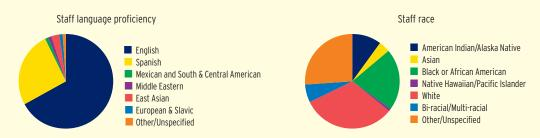
# Assistant teacher degree qualifications Advanced BA CDA CDA No ECE-related credentials Not reported





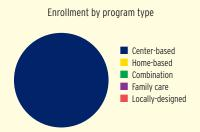
#### STAFF DEMOGRAPHIC CHARACTERISTICS

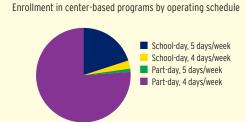
**ADDITIONAL STAFF QUALIFICATIONS** 

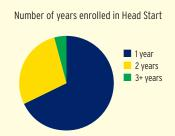


#### TYPE AND DURATION OF HEAD START SERVICES

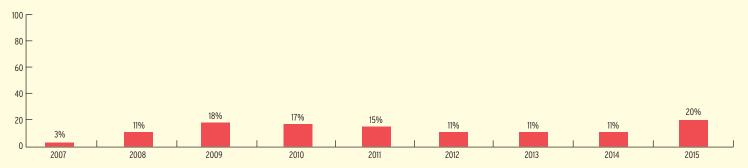
#### **PROGRAM TYPE AND DURATION**







#### PERCENT OF CHILDREN IN SCHOOL-DAY, 5-DAY PER WEEK PROGRAMS



#### ADDITIONAL TYPE AND DURATION INFORMATION

