# State(s) of **Head Start**

NATIONAL PROFILE

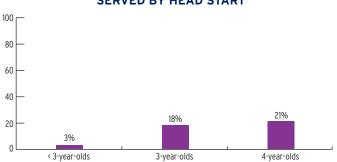
# NATIONAL Head Start & Early Head Start 2014-2015 Overview

### FEDERALLY FUNDED ENROLLMENT

	NUMBER Enrolled	PERCENT OF STATE	PERCENT OF LOW-INCOME
TOTAL	929,941	5%	10%
Pregnant Women	13,329	N/A	N/A
< 3-Year-Olds	153,073	1%	3%
3-Year-Olds	351,215	9%	18%
4-Year-Olds	412,324	10%	21%

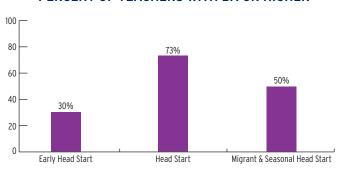
### **ENROLLMENT**

# PERCENT OF LOW-INCOME CHILDREN SERVED BY HEAD START



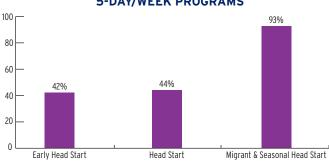
### **TEACHER DEGREE**

### PERCENT OF TEACHERS WITH BA OR HIGHER



### PROGRAM DURATION

### PERCENT OF CHILDREN IN SCHOOL-DAY, 5-DAY/WEEK PROGRAMS

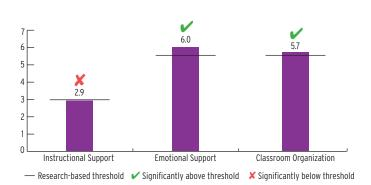


### **FEDERAL FUNDING**

•	
	FUNDING
Total Federal Funding	\$8,244,919,188
Early Head Start Funding	\$1,829,389,000
Head Start Funding	\$5,844,297,882
AIAN Early Head Start Funding	\$60,935,000
AIAN Head Start Funding	\$176,373,066
Migrant & Seasonal Head Start Funding	\$333,924,240

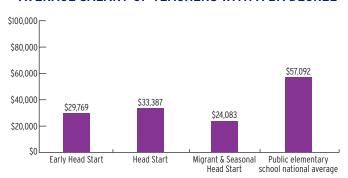
### **QUALITY**

### **CLASSROOM QUALITY SCORES**



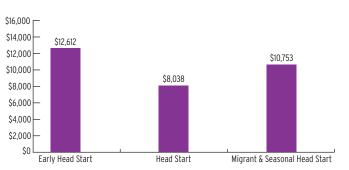
### **TEACHER SALARY**

### **AVERAGE SALARY OF TEACHERS WITH A BA DEGREE**



### **FUNDING**

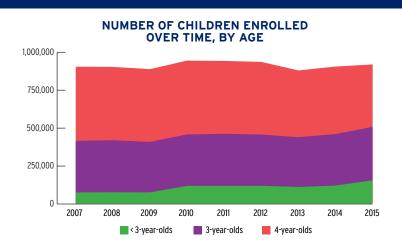
### FEDERAL FUNDING PER CHILD



# **NATIONAL** Head Start & Early Head Start

### **ENROLLMENT**

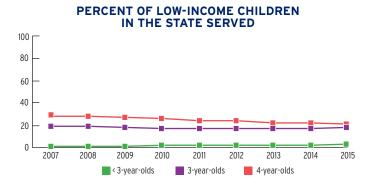
	TOTAL	EARLY HEAD START	HEAD START	MIGRANT & SEASONAL HEAD START
Total Funded Enrollment	944,479	151,322	762,103	31,054
Federally Funded	907,181	145,474	730,653	31,054
State Supplemental	13,593	489	13,104	0
MIECHV Funded	945	945	0	0
American Indian/ Alaska Native	22,760	4,414	18,346	N/A
Cumulative Enrollment	1,098,788	172,819	897,090	28,879
In Center-Based Child Care Partner	34,979	5,983	28,236	760



# PERCENT OF CHILDREN IN THE STATE SERVED

3-year-olds

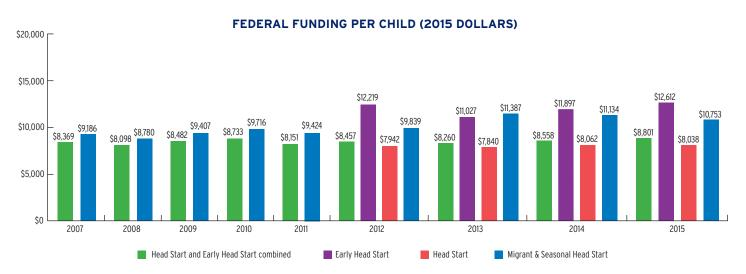
4-year-olds



### **FUNDING**

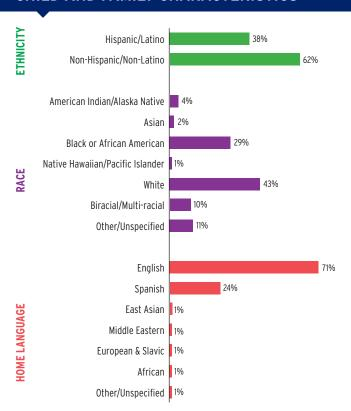
< 3-year-olds</p>

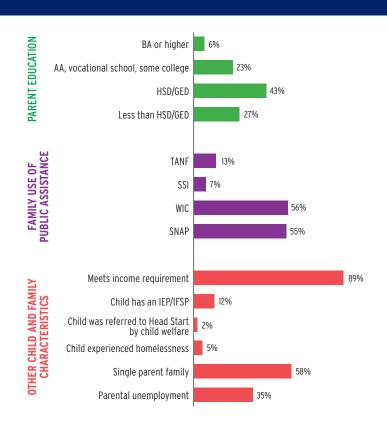
	TOTAL	EARLY HEAD START	HEAD START	MIGRANT & SEASONAL HEAD START
Total Funding	\$8,421,604,566	\$1,903,119,056	\$6,184,561,270	\$333,924,240
Total Federal Funding	\$8,244,919,188	\$1,890,324,000	\$6,020,670,948	\$333,924,240
Head Start Federal Funding	\$8,007,611,122	\$1,829,389,000	\$5,844,297,882	\$333,924,240
American Indian/Alaska Native Head Start Funding	\$237,308,066	\$60,935,000	\$176,373,066	Not applicable
Head Start State Supplemental Funding	\$176,685,378	\$12,795,056	\$163,890,322	\$0



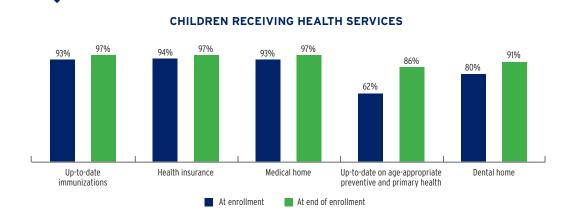
# **NATIONAL** Head Start & Early Head Start

### **CHILD AND FAMILY CHARACTERISTICS**



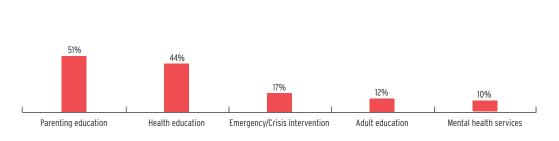


### SUPPORT SERVICES





### **FAMILIES' USE OF SUPPORT SERVICES**

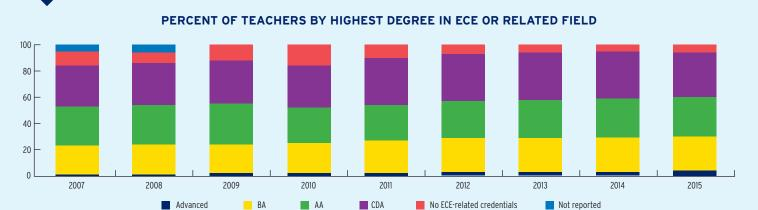


# FAMILIES RECEIVING AT LEAST ONE SUPPORT SERVICE



# **NATIONAL** Early Head Start

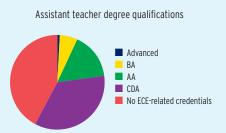
### **EARLY HEAD START STAFF**



### **AVERAGE TEACHER SALARY** All assistant teachers \$20,870 All teachers \$26,484 Teachers with a CDA \$22,805 or no ECE credentials Teachers with an AA \$26,479 Teachers with a BA or higher \$29,769 Difference \$27,323 Public elementary \$57,092 school teacher





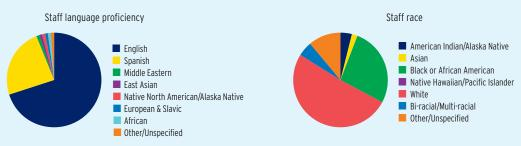




**ADDITIONAL STAFF QUALIFICATIONS** 



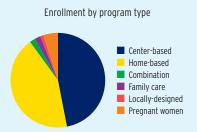
### STAFF DEMOGRAPHIC CHARACTERISTICS

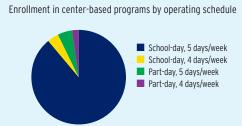


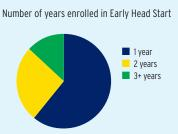
# **NATIONAL** Early Head Start

### TYPE AND DURATION OF EARLY HEAD START SERVICES

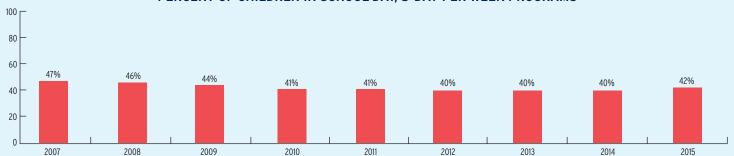
### **PROGRAM TYPE AND DURATION**



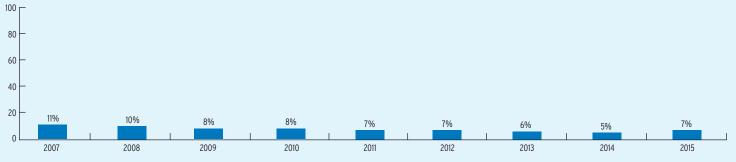




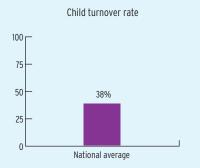
### PERCENT OF CHILDREN IN SCHOOL-DAY, 5-DAY PER WEEK PROGRAMS

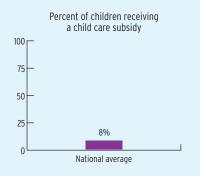


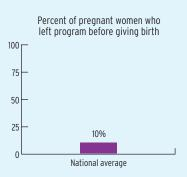
### PERCENT OF CHILDREN IN CHILD CARE PARTNERSHIPS



### **ADDITIONAL TYPE AND DURATION INFORMATION**

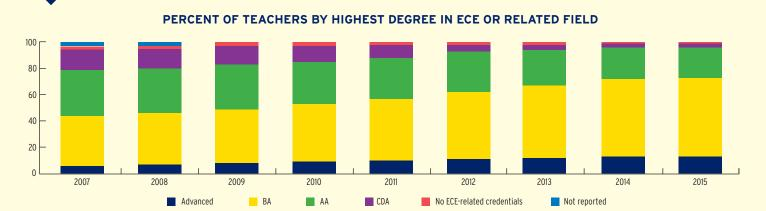







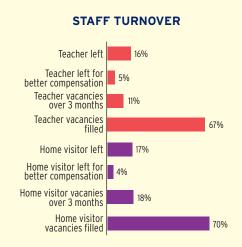
### **NATIONAL** Head Start

### **HEAD START STAFF**



### **AVERAGE TEACHER SALARY** All assistant teachers \$19,452 All teachers \$31,220 Teachers with a CDA or no ECE credentials \$22,376 Teachers with an AA \$24,979 Teachers with a \$33,387 BA or higher Difference \$23,705 Public elementary \$57,092 school teacher

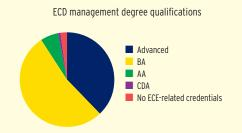




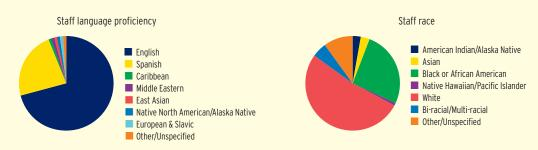




**ADDITIONAL STAFF QUALIFICATIONS** 



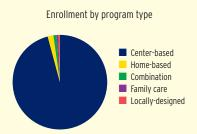
### STAFF DEMOGRAPHIC CHARACTERISTICS

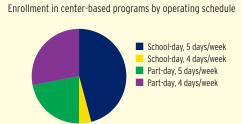


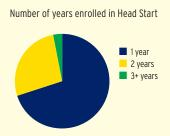
# **NATIONAL** Head Start

### TYPE AND DURATION OF HEAD START SERVICES

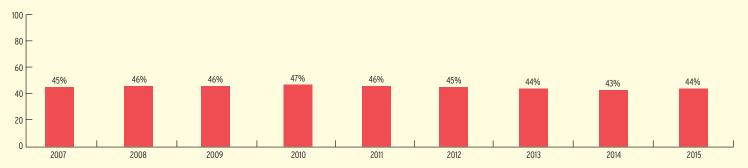
### **PROGRAM TYPE AND DURATION**







### PERCENT OF CHILDREN IN SCHOOL-DAY, 5-DAY PER WEEK PROGRAMS



### ADDITIONAL TYPE AND DURATION INFORMATION

