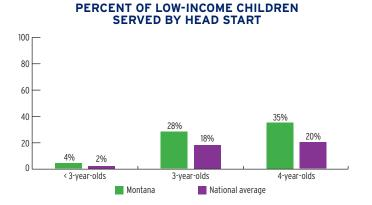
MONTANA Head Start & Early Head Start 2014-2015 Overview

FEDERALLY FUNDED ENROLLMENT

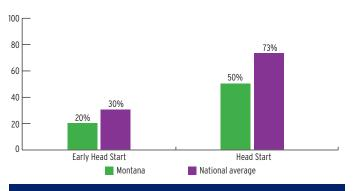
	NUMBER ENROLLED	PERCENT OF STATE	PERCENT OF LOW-INCOME
TOTAL	4,901	8%	15%
Pregnant Women	64	N/A	N/A
< 3-Year-Olds	738	2%	4%
3-Year-Olds	1,719	14%	28%
4-Year-Olds	2,380	19%	35%

ENROLLMENT

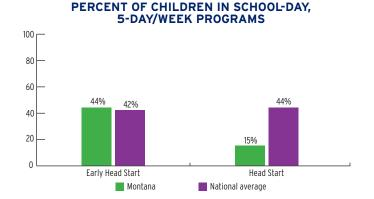


TEACHER DEGREE

PERCENT OF TEACHERS WITH BA OR HIGHER



PROGRAM DURATION

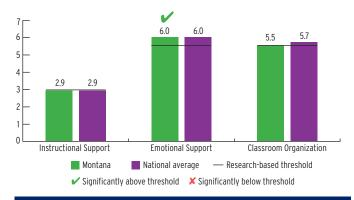


FEDERAL FUNDING

	FUNDING
Total Federal Funding	\$39,510,370
Early Head Start Funding	\$6,599,000
Head Start Funding	\$32,911,370

QUALITY

CLASSROOM QUALITY SCORES



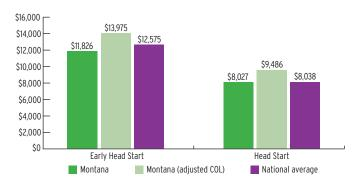
TEACHER SALARY

AVERAGE SALARY OF TEACHERS WITH A BA DEGREE



FUNDING

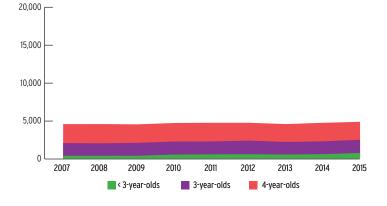
FEDERAL FUNDING PER CHILD



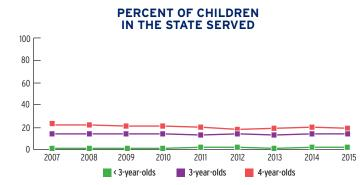
MONTANA Head Start & Early Head Start

ENROLLMENT

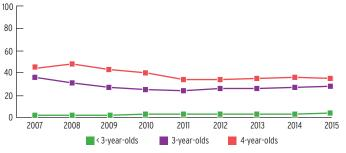
	TOTAL	EARLY HEAD START	HEAD START
Total Funded Enrollment	4,901	801	4,100
Federally Funded	3,193	558	2,635
State Supplemental	0	0	0
MIECHV Funded	0	0	0
American Indian/ Alaska Native	1,708	243	1,465
Cumulative Enrollment	5,228	959	4,269
In Center-Based Child Care Partner	40	40	0



NUMBER OF CHILDREN ENROLLED OVER TIME, BY AGE

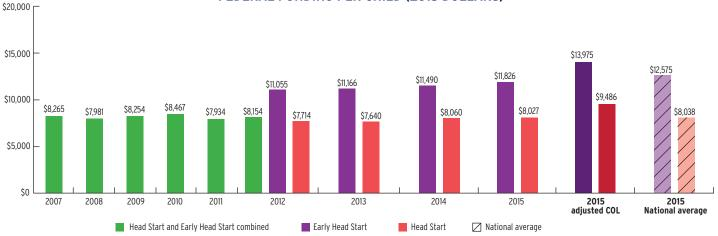


PERCENT OF LOW-INCOME CHILDREN IN THE STATE SERVED



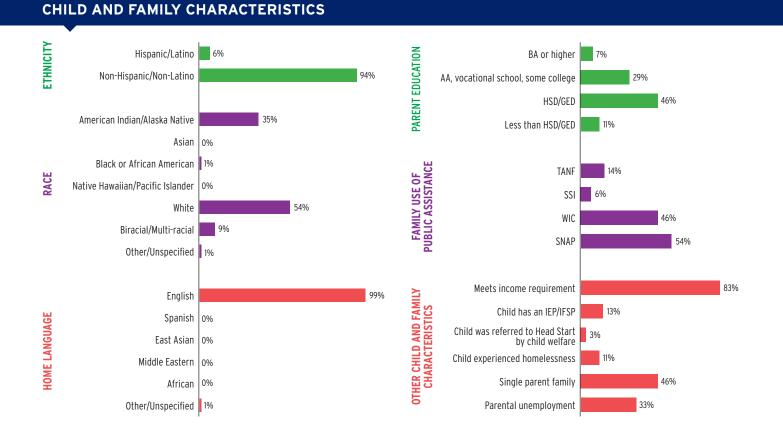
FUNDING

	TOTAL	EARLY HEAD START	HEAD START
Total Funding	\$39,510,370	\$6,599,000	\$32,911,370
Total Federal Funding	\$39,510,370	\$6,599,000	\$32,911,370
Head Start Federal Funding	\$26,537,354	\$6,599,000	\$19,938,354
American Indian/Alaska Native Head Start Funding	\$12,973,016	Not available	\$12,973,016
Head Start State Supplemental Funding	\$0	\$0	\$0

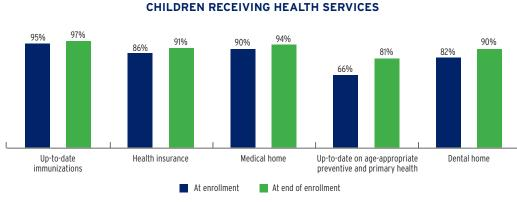


FEDERAL FUNDING PER CHILD (2015 DOLLARS)

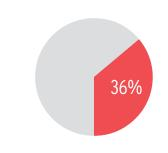
MONTANA Head Start & Early Head Start



SUPPORT SERVICES

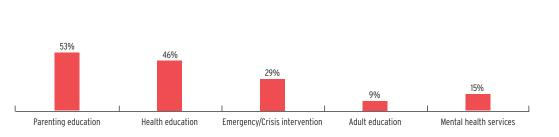


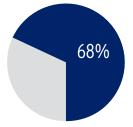
CHILDREN RECEIVING TRANSPORTATION



FAMILIES' USE OF SUPPORT SERVICES

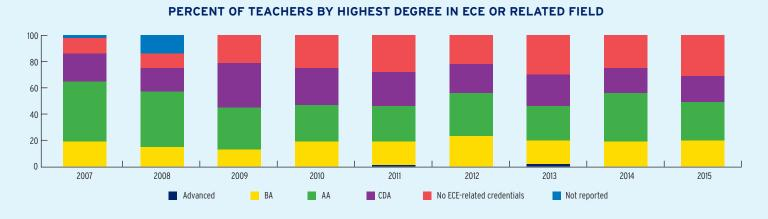




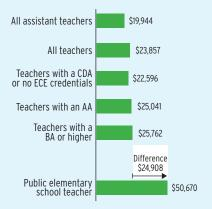


MONTANA Early Head Start

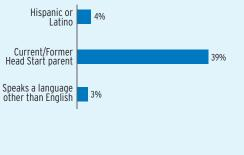
EARLY HEAD START STAFF



AVERAGE TEACHER SALARY



STAFF CHARACTERISTICS

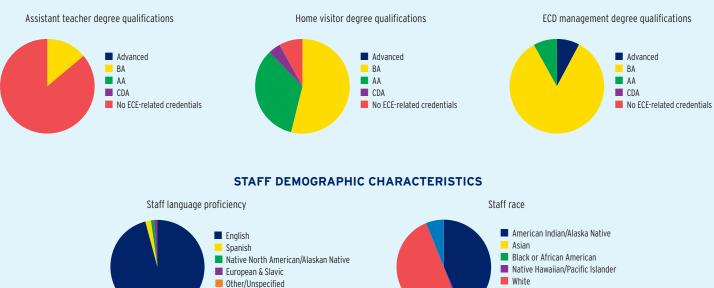


STAFF TURNOVER



Bi-racial/Multi-racialOther/Unspecified

ADDITIONAL STAFF QUALIFICATIONS

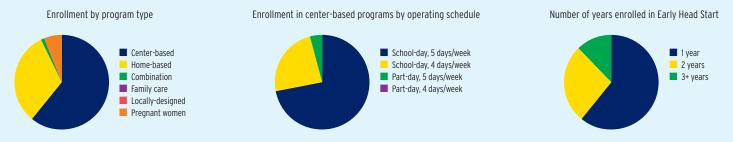


245

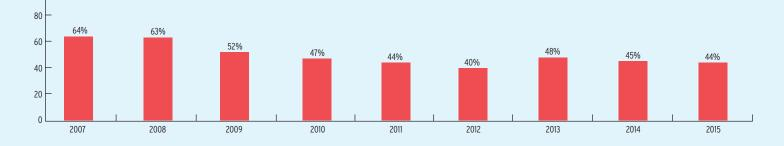
100

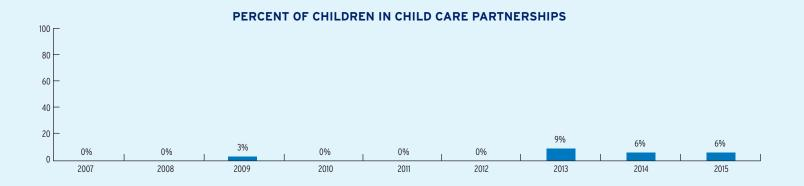
TYPE AND DURATION OF EARLY HEAD START SERVICES

PROGRAM TYPE AND DURATION

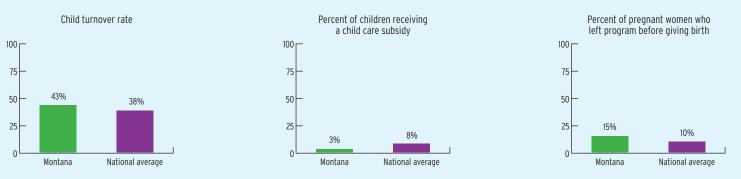


PERCENT OF CHILDREN IN SCHOOL-DAY, 5-DAY PER WEEK PROGRAMS



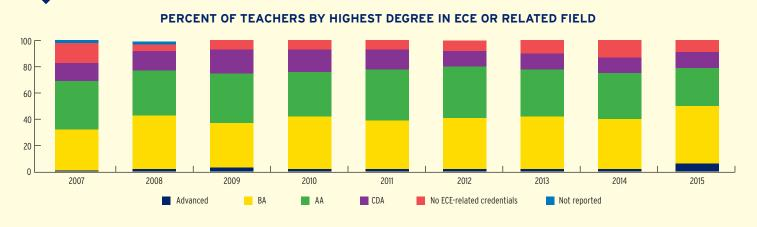


ADDITIONAL TYPE AND DURATION INFORMATION

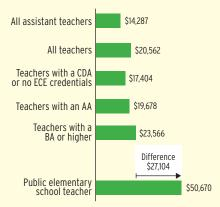


MONTANA Head Start

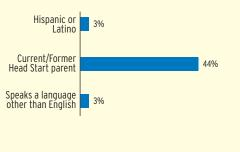
HEAD START STAFF



AVERAGE TEACHER SALARY



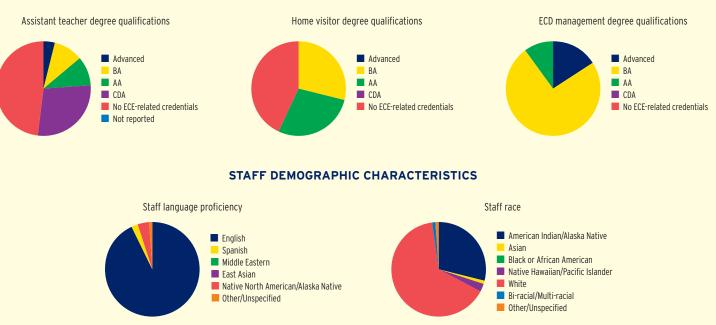
STAFF CHARACTERISTICS



STAFF TURNOVER



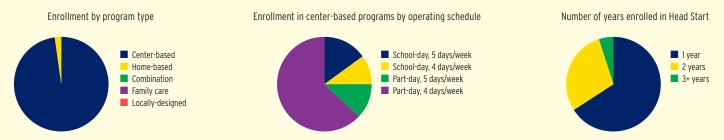
ADDITIONAL STAFF QUALIFICATIONS

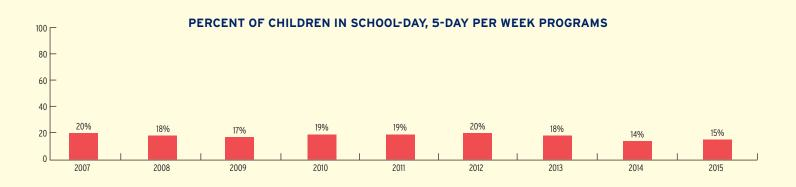


MONTANA Head Start

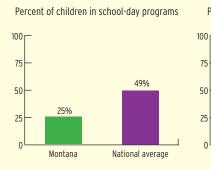
TYPE AND DURATION OF HEAD START SERVICES

PROGRAM TYPE AND DURATION





ADDITIONAL TYPE AND DURATION INFORMATION



Percent of children in full-working-day, full-calendar-year programs

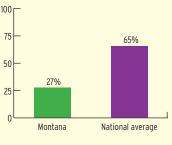
1%

Montana

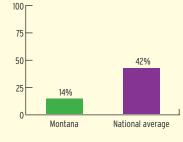
7%

National average

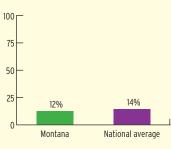
Percent of children in 5-day/week programs

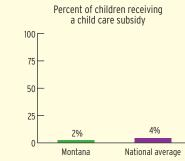


Percent of children receiving at least 1,020 hours of Head Start per year



Child turnover rate





Percent of children in double sessions

