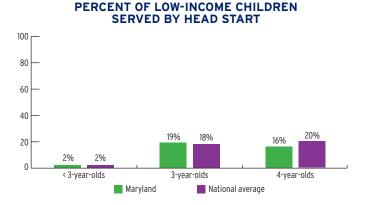
MARYLAND Head Start & Early Head Start 2014-2015 Overview

FEDERALLY FUNDED ENROLLMENT

	NUMBER ENROLLED	PERCENT OF STATE	PERCENT OF LOW-INCOME
TOTAL	10,426	3%	8%
Pregnant Women	144	N/A	N/A
< 3-Year-Olds	1,421	1%	2%
3-Year-Olds	4,605	6%	19%
4-Year-Olds	4,256	6%	16%

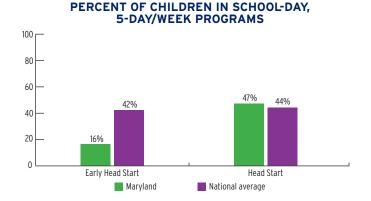
ENROLLMENT



TEACHER DEGREE

PERCENT OF TEACHERS WITH BA OR HIGHER

PROGRAM DURATION

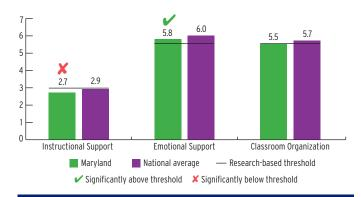


FEDERAL FUNDING

	FUNDING
Total Federal Funding	\$94,631,931
Early Head Start Funding	\$21,608,000
Head Start Funding	\$73,023,931

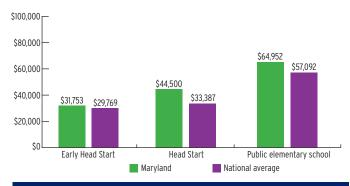
QUALITY

CLASSROOM QUALITY SCORES



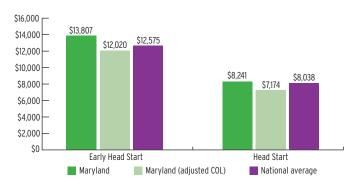
TEACHER SALARY

AVERAGE SALARY OF TEACHERS WITH A BA DEGREE



FUNDING

FEDERAL FUNDING PER CHILD

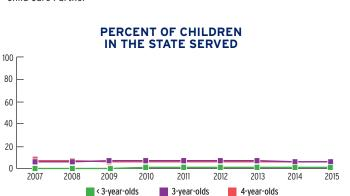


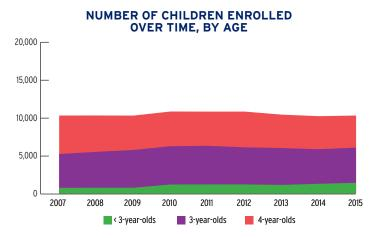
200

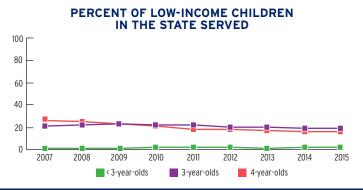
MARYLAND Head Start & Early Head Start

ENROLLMENT

	TOTAL	EARLY HEAD START	HEAD START
Total Funded Enrollment	10,426	1,565	8,861
Federally Funded	10,426	1,565	8,861
State Supplemental	0	0	0
MIECHV Funded	0	0	0
American Indian/ Alaska Native	0	0	0
Cumulative Enrollment	12,335	2,330	10,005
In Center-Based Child Care Partner	75	0	75

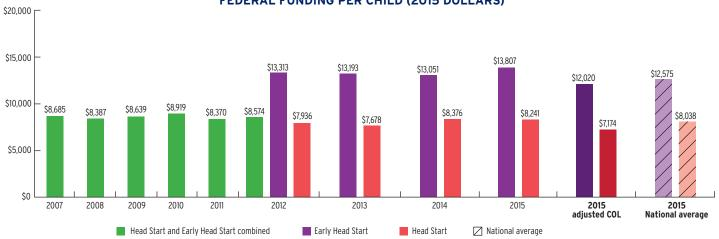






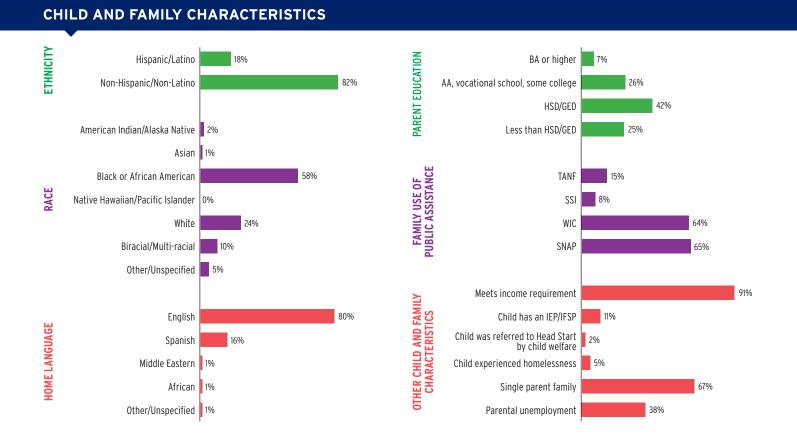
FUNDING

	TOTAL	EARLY HEAD START	HEAD START
Total Funding	\$96,431,931	\$21,608,000	\$74,823,931
Total Federal Funding	\$94,631,931	\$21,608,000	\$73,023,931
Head Start Federal Funding	\$94,631,931	\$21,608,000	\$73,023,931
American Indian/Alaska Native Head Start Funding	\$0	\$0	\$0
Head Start State Supplemental Funding	\$1,800,000	\$0	\$1,800,000

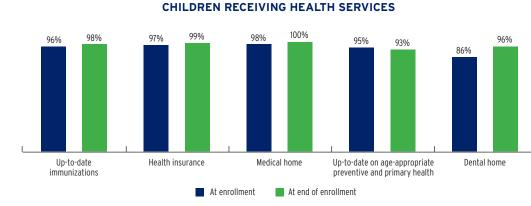


FEDERAL FUNDING PER CHILD (2015 DOLLARS)

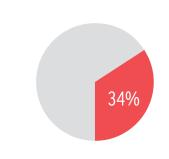
MARYLAND Head Start & Early Head Start



SUPPORT SERVICES

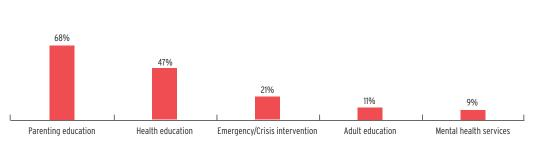


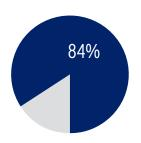
CHILDREN RECEIVING TRANSPORTATION



FAMILIES' USE OF SUPPORT SERVICES



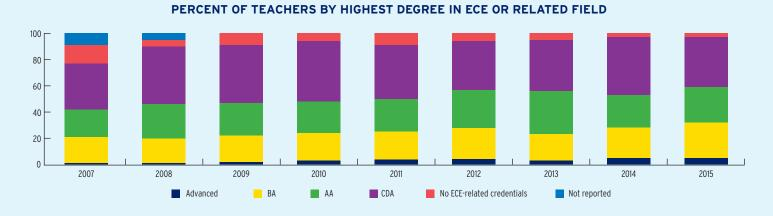




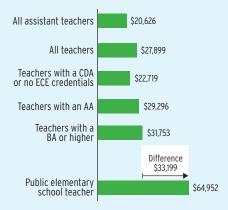
202

MARYLAND Early Head Start

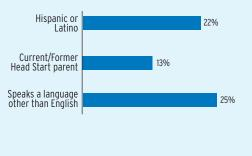
EARLY HEAD START STAFF



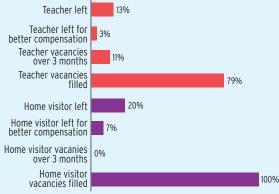
AVERAGE TEACHER SALARY



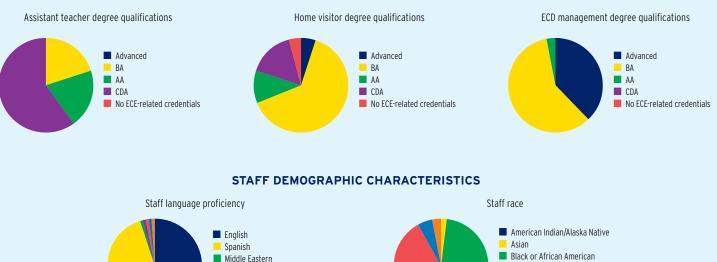
STAFF CHARACTERISTICS



STAFF TURNOVER



ADDITIONAL STAFF QUALIFICATIONS



📕 East Asian

African

European & Slavic

Other/Unspecified

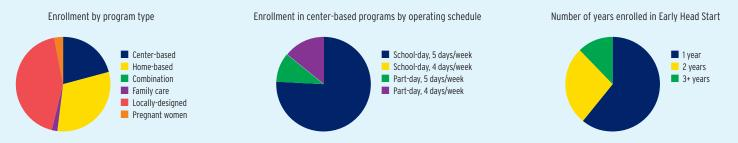
- Black or African American Native Hawaiian/Pacific Islander
- White

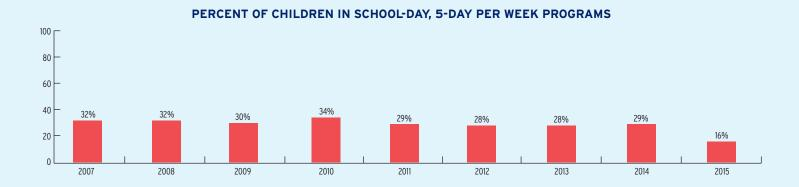
Other/Unspecified

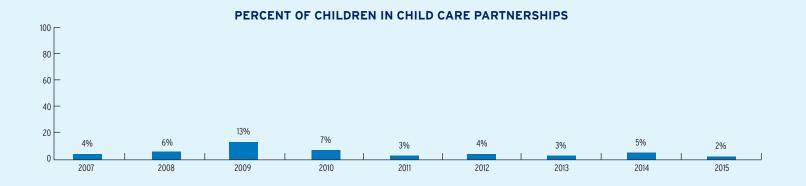
Bi-racial/Multi-racial

TYPE AND DURATION OF EARLY HEAD START SERVICES

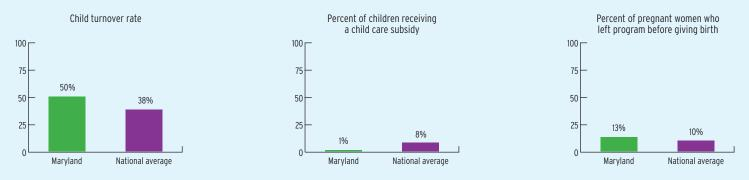
PROGRAM TYPE AND DURATION





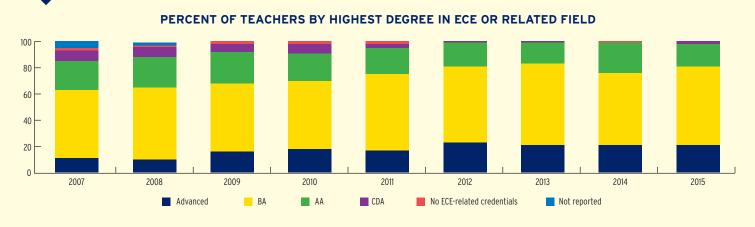


ADDITIONAL TYPE AND DURATION INFORMATION

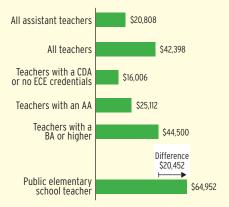


MARYLAND Head Start

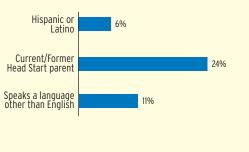
HEAD START STAFF



AVERAGE TEACHER SALARY



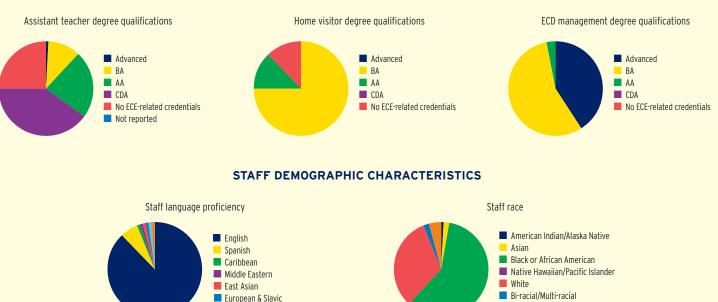
STAFF CHARACTERISTICS



STAFF TURNOVER



ADDITIONAL STAFF QUALIFICATIONS



Other/Unspecified

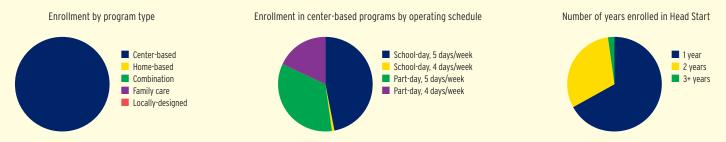
205

African
Other/Unspecified

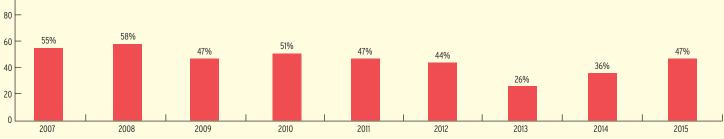
MARYLAND Head Start

TYPE AND DURATION OF HEAD START SERVICES

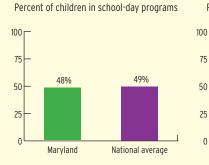
PROGRAM TYPE AND DURATION



PERCENT OF CHILDREN IN SCHOOL-DAY, 5-DAY PER WEEK PROGRAMS

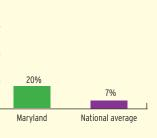


ADDITIONAL TYPE AND DURATION INFORMATION

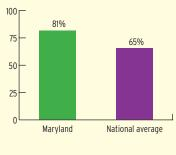


100 r

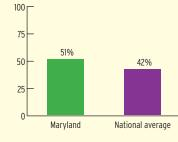
Percent of children in full-working-day, full-calendar-year programs



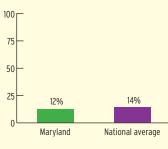
Percent of children in 5-day/week programs

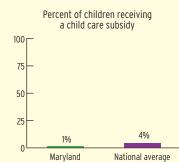


Percent of children receiving at least 1,020 hours of Head Start per year

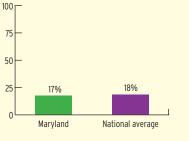


Child turnover rate





Percent of children in double sessions



National average