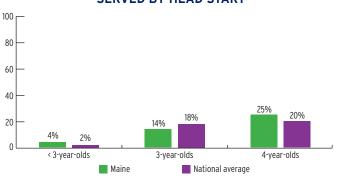
# MAINE Head Start & Early Head Start 2014-2015 Overview

# FEDERALLY FUNDED ENROLLMENT

	NUMBER Enrolled	PERCENT OF STATE	PERCENT OF LOW-INCOME
TOTAL	3,274	5%	10%
Pregnant Women	50	N/A	N/A
< 3-Year-Olds	746	2%	4%
3-Year-Olds	1,051	8%	14%
4-Year-Olds	1,427	11%	25%

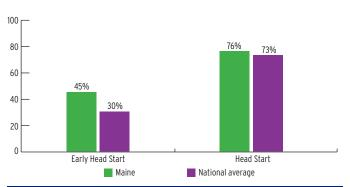
# **ENROLLMENT**

#### PERCENT OF LOW-INCOME CHILDREN **SERVED BY HEAD START**



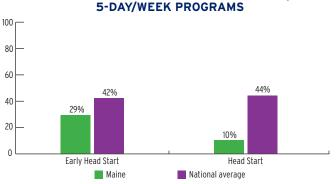
# TEACHER DEGREE

### PERCENT OF TEACHERS WITH BA OR HIGHER



### PROGRAM DURATION

#### PERCENT OF CHILDREN IN SCHOOL-DAY, 5-DAY/WEEK PROGRAMS

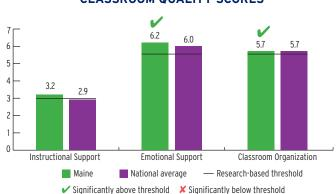


### **FEDERAL FUNDING**

	FUNDING
Total Federal Funding	\$34,607,389
Early Head Start Funding	\$11,135,000
Head Start Funding	\$23,472,389

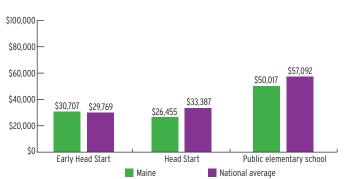
# **QUALITY**

### **CLASSROOM QUALITY SCORES**



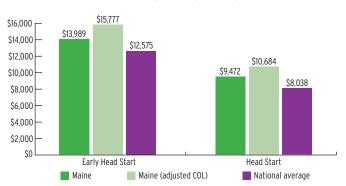
## **TEACHER SALARY**

### AVERAGE SALARY OF TEACHERS WITH A BA DEGREE



### **FUNDING**

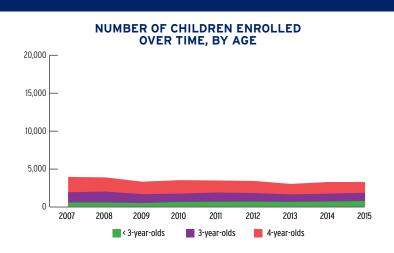
### FEDERAL FUNDING PER CHILD



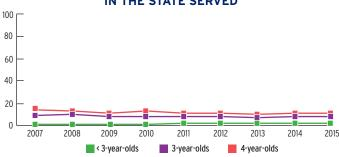
# **MAINE** Head Start & Early Head Start

### **ENROLLMENT**

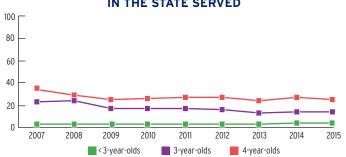
	TOTAL	EARLY HEAD START	HEAD START
Total Funded Enrollment	3,303	825	2,478
Federally Funded	3,214	796	2,418
State Supplemental	29	29	0
MIECHV Funded	0	0	0
American Indian/ Alaska Native	60	0	60
Cumulative Enrollment	4,154	1,251	2,903
In Center-Based Child Care Partner	8	8	0



# PERCENT OF CHILDREN IN THE STATE SERVED



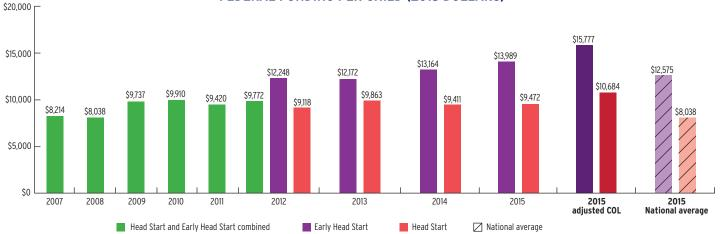
### PERCENT OF LOW-INCOME CHILDREN IN THE STATE SERVED



# **FUNDING**

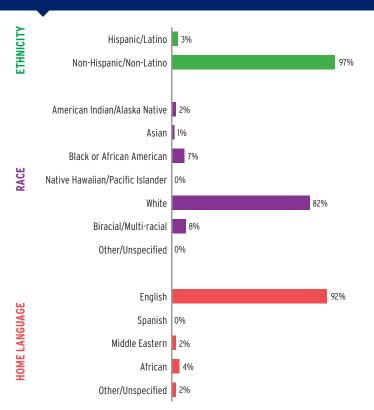
	TOTAL	EARLY HEAD START	HEAD START
Total Funding	\$37,120,119	\$11,135,000	\$25,985,119
Total Federal Funding	\$34,607,389	\$11,135,000	\$23,472,389
Head Start Federal Funding	\$33,851,382	\$11,135,000	\$22,716,382
American Indian/Alaska Native Head Start Funding	\$756,007	\$0	\$756,007
Head Start State Supplemental Funding	\$2.512.730	Not available	\$2.512.730

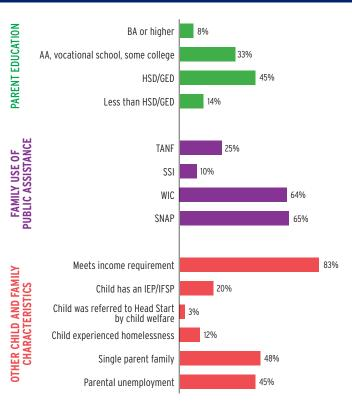
# FEDERAL FUNDING PER CHILD (2015 DOLLARS)



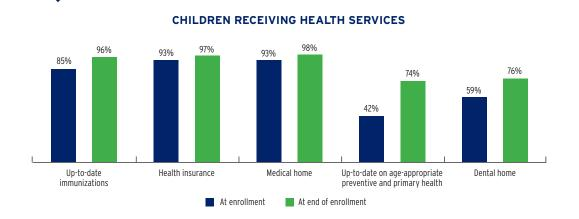
# **MAINE** Head Start & Early Head Start

## **CHILD AND FAMILY CHARACTERISTICS**

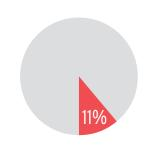




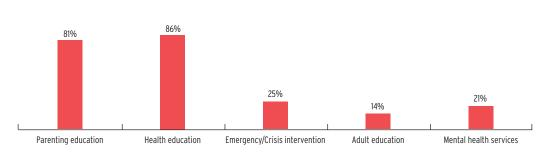
### SUPPORT SERVICES



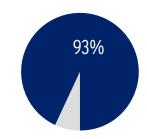




#### **FAMILIES' USE OF SUPPORT SERVICES**

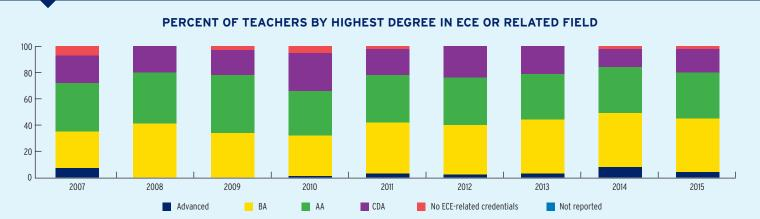


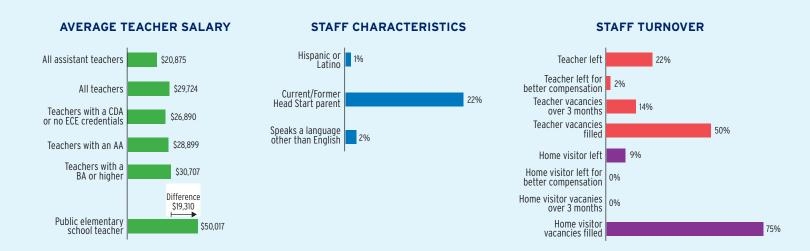
# FAMILIES RECEIVING AT LEAST ONE SUPPORT SERVICE



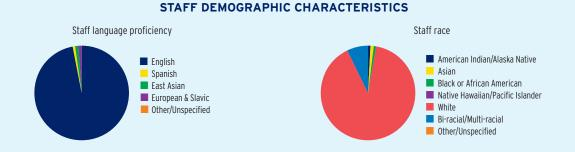
# **MAINE** Early Head Start

### **EARLY HEAD START STAFF**





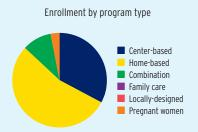


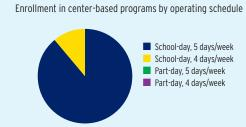


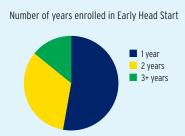
# **MAINE** Early Head Start

## TYPE AND DURATION OF EARLY HEAD START SERVICES

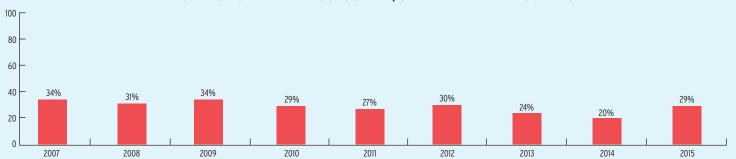
#### **PROGRAM TYPE AND DURATION**

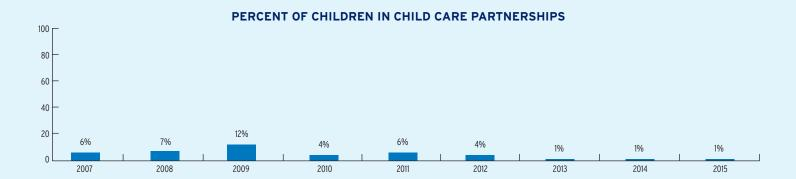




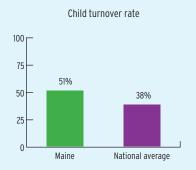


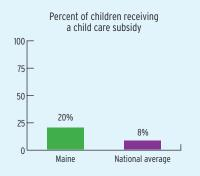
### PERCENT OF CHILDREN IN SCHOOL-DAY, 5-DAY PER WEEK PROGRAMS

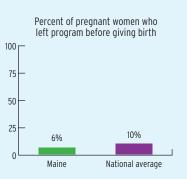




### **ADDITIONAL TYPE AND DURATION INFORMATION**

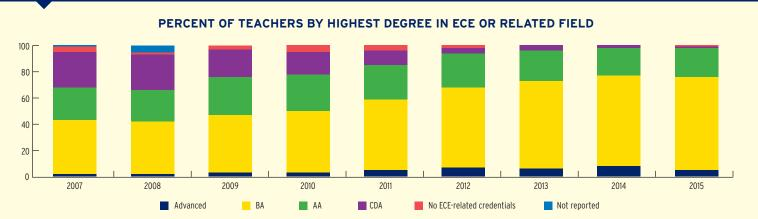


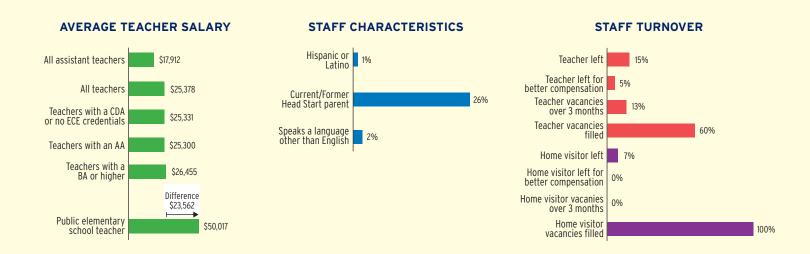




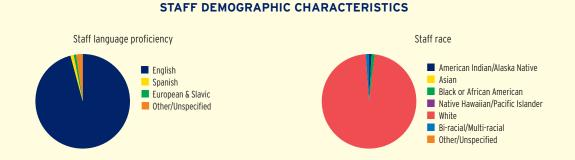
# **MAINE Head Start**

### **HEAD START STAFF**



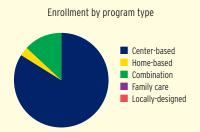


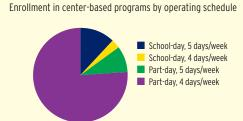


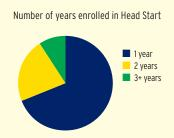


# TYPE AND DURATION OF HEAD START SERVICES

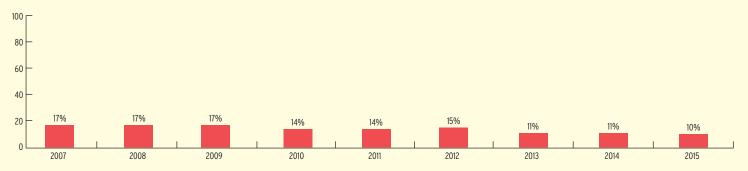
#### **PROGRAM TYPE AND DURATION**







### PERCENT OF CHILDREN IN SCHOOL-DAY, 5-DAY PER WEEK PROGRAMS



### ADDITIONAL TYPE AND DURATION INFORMATION

