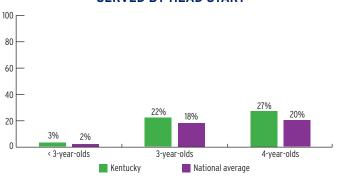
KENTUCKY Head Start & Early Head Start 2014-2015 Overview

FEDERALLY FUNDED ENROLLMENT

	NUMBER Enrolled	PERCENT OF STATE	PERCENT OF LOW-INCOME
TOTAL	16.961	6%	12%
Pregnant Women	145	N/A	N/A
< 3-Year-Olds	2.300	1%	3%
3-Year-Olds	6.703	12%	22%
4-Year-Olds	7.813	14%	27%

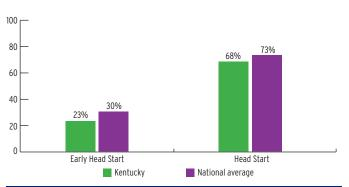
ENROLLMENT

PERCENT OF LOW-INCOME CHILDREN SERVED BY HEAD START



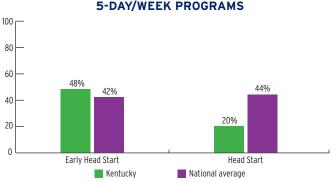
TEACHER DEGREE

PERCENT OF TEACHERS WITH BA OR HIGHER



PROGRAM DURATION

PERCENT OF CHILDREN IN SCHOOL-DAY, 5-DAY/WEEK PROGRAMS

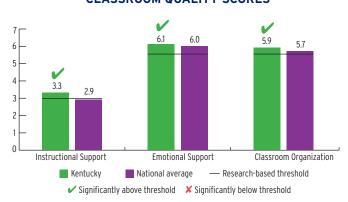


FEDERAL FUNDING

	FUNDING
Total Federal Funding	\$136,136,497
Early Head Start Funding	\$31,953,000
Head Start Funding	\$104,183,497

QUALITY

CLASSROOM QUALITY SCORES



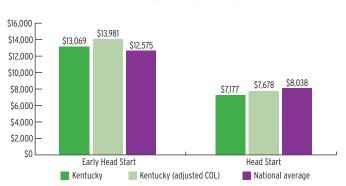
TEACHER SALARY

AVERAGE SALARY OF TEACHERS WITH A BA DEGREE



FUNDING

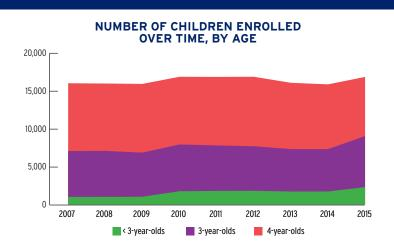
FEDERAL FUNDING PER CHILD



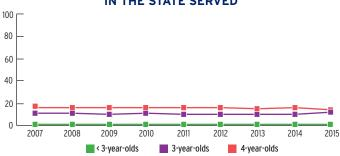
KENTUCKY Head Start & Early Head Start

ENROLLMENT

	TOTAL	EARLY HEAD START	HEAD START
Total Funded Enrollment	16,961	2,445	14,516
Federally Funded	16,961	2,445	14,516
State Supplemental	0	0	0
MIECHV Funded	0	0	0
American Indian/ Alaska Native	0	0	0
Cumulative Enrollment	19,711	2,836	16,875
In Center-Based Child Care Partner	567	129	438

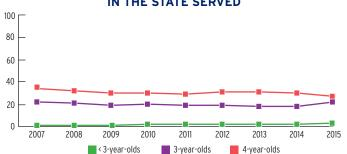


PERCENT OF CHILDREN IN THE STATE SERVED



Head Start and Early Head Start combined

PERCENT OF LOW-INCOME CHILDREN IN THE STATE SERVED



FUNDING

	TOTAL	EARLY HEAD START	HEAD START
Total Funding	\$136,136,497	\$31,953,000	\$104,183,497
Total Federal Funding	\$136,136,497	\$31,953,000	\$104,183,497
Head Start Federal Funding	\$136,136,497	\$31,953,000	\$104,183,497
American Indian/Alaska Native Head Start Funding	\$0	\$0	\$0
Head Start State Supplemental Funding	\$0	\$0	\$0

FEDERAL FUNDING PER CHILD (2015 DOLLARS) \$20,000 \$15,000 \$13,981 \$13,069 \$12,957 \$12,575 \$12,345 \$12,021 \$10,000 \$7.725 \$8,035 \$8,038 \$7,736 \$7.678 \$7,503 \$7,148 \$7,177 \$6,998 \$5,000 \$0 2007 2008 2009 2010 2012 2013 2014 2015 2015 2015 National average

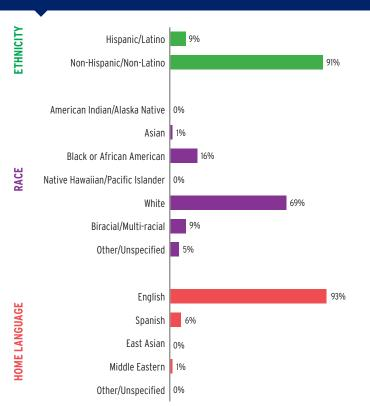
Head Start

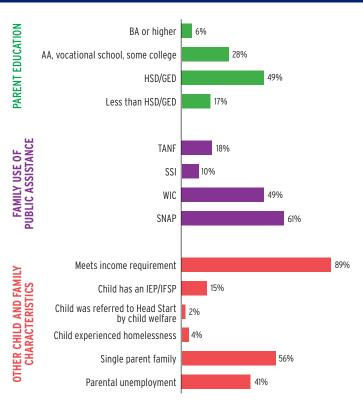
✓ National average

Early Head Start

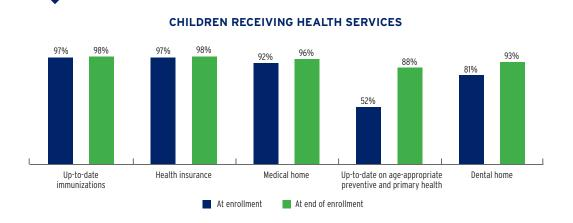
KENTUCKY Head Start & Early Head Start

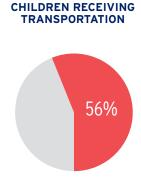
CHILD AND FAMILY CHARACTERISTICS



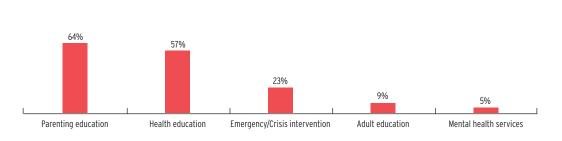


SUPPORT SERVICES

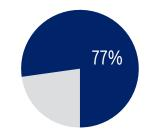




FAMILIES' USE OF SUPPORT SERVICES

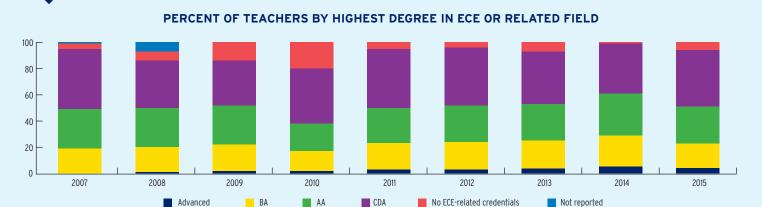


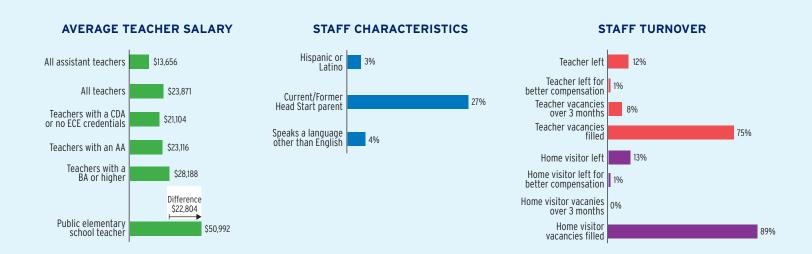
FAMILIES RECEIVING AT LEAST ONE SUPPORT SERVICE



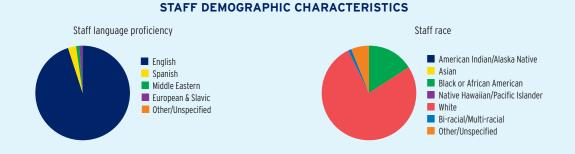
KENTUCKY Early Head Start

EARLY HEAD START STAFF





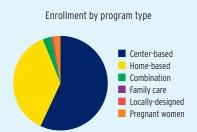
ADDITIONAL STAFF QUALIFICATIONS Assistant teacher degree qualifications Home visitor degree qualifications ECD management degree qualifications Advanced Advanced Advanced BA BA BA AA AA AA CDA CDA CDA No ECE-related credentials No ECE-related credentials No ECE-related credentials

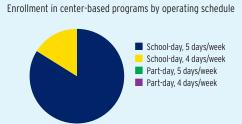


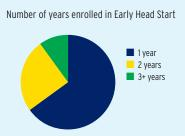
KENTUCKY Early Head Start

TYPE AND DURATION OF EARLY HEAD START SERVICES

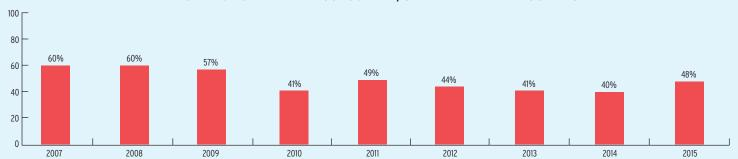
PROGRAM TYPE AND DURATION



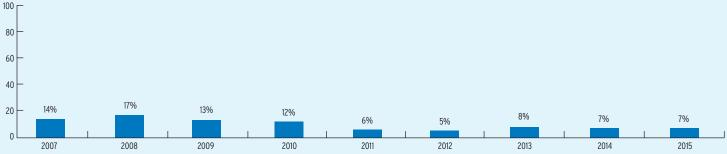




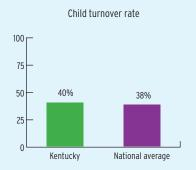
PERCENT OF CHILDREN IN SCHOOL-DAY, 5-DAY PER WEEK PROGRAMS

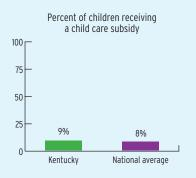


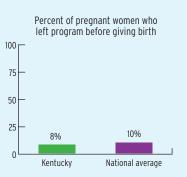
PERCENT OF CHILDREN IN CHILD CARE PARTNERSHIPS



ADDITIONAL TYPE AND DURATION INFORMATION

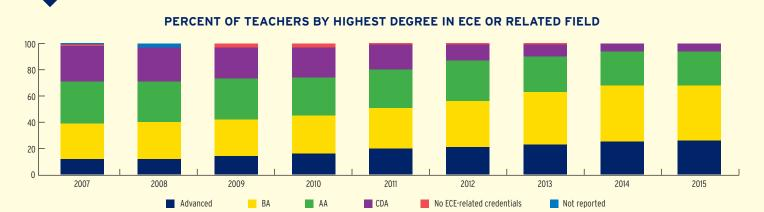


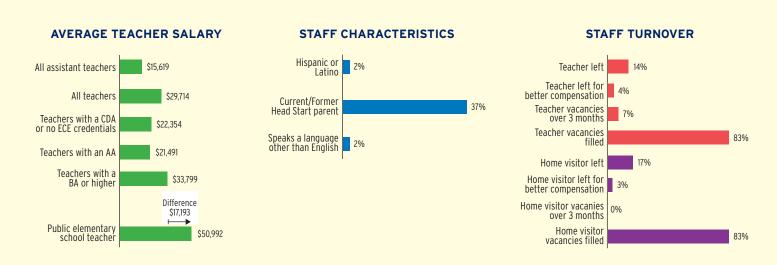




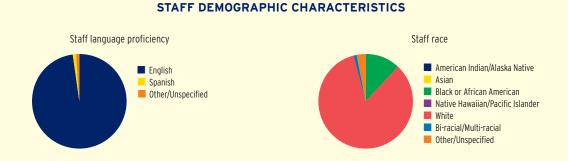
KENTUCKY Head Start

HEAD START STAFF





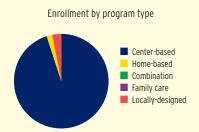


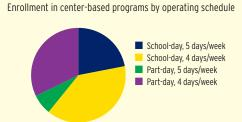


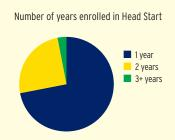
KENTUCKY Head Start

TYPE AND DURATION OF HEAD START SERVICES

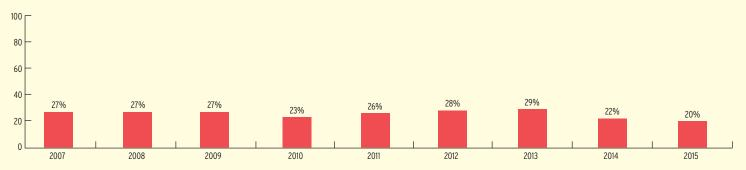
PROGRAM TYPE AND DURATION







PERCENT OF CHILDREN IN SCHOOL-DAY, 5-DAY PER WEEK PROGRAMS



ADDITIONAL TYPE AND DURATION INFORMATION

