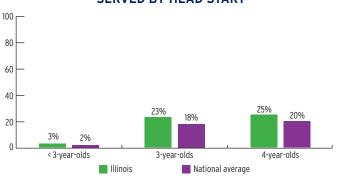
ILLINOIS Head Start & Early Head Start 2014-2015 Overview

FEDERALLY FUNDED ENROLLMENT

	NUMBER Enrolled	PERCENT OF STATE	PERCENT OF LOW-INCOME
TOTAL	41,188	5%	12%
Pregnant Women	526	N/A	N/A
< 3-Year-Olds	6,391	1%	3%
3-Year-Olds	16,145	10%	23%
4-Year-Olds	18,126	11%	25%

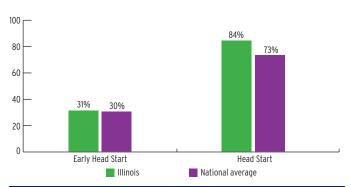
ENROLLMENT

PERCENT OF LOW-INCOME CHILDREN SERVED BY HEAD START



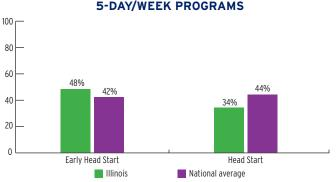
TEACHER DEGREE

PERCENT OF TEACHERS WITH BA OR HIGHER



PROGRAM DURATION

PERCENT OF CHILDREN IN SCHOOL-DAY, 5-DAY/WEEK PROGRAMS

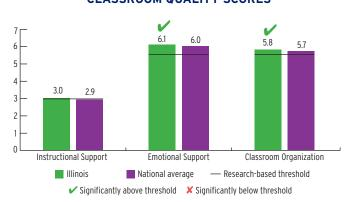


FEDERAL FUNDING

	FUNDING
Total Federal Funding	\$334,780,363
Early Head Start Funding	\$75,122,000
Head Start Funding	\$259,658,363

QUALITY

CLASSROOM QUALITY SCORES



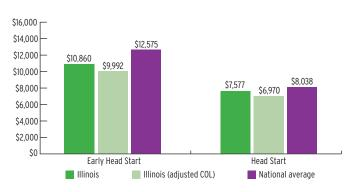
TEACHER SALARY

AVERAGE SALARY OF TEACHERS WITH A BA DEGREE



FUNDING

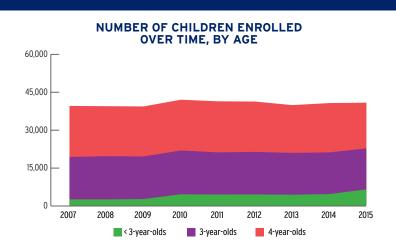
FEDERAL FUNDING PER CHILD



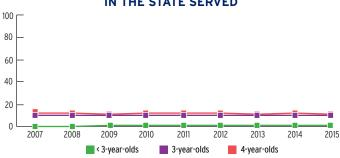
ILLINOIS Head Start & Early Head Start

ENROLLMENT

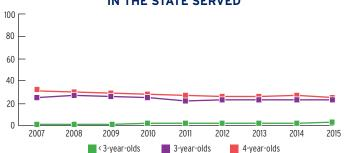
	TOTAL	EARLY HEAD START	HEAD START
Total Funded Enrollment	41,188	6,917	34,271
Federally Funded	41,188	6,917	34,271
State Supplemental	0	0	0
MIECHV Funded	0	0	0
American Indian/ Alaska Native	0	0	0
Cumulative Enrollment	50,386	8,656	41,730
In Center-Based Child Care Partner	6,531	840	5,691



PERCENT OF CHILDREN IN THE STATE SERVED

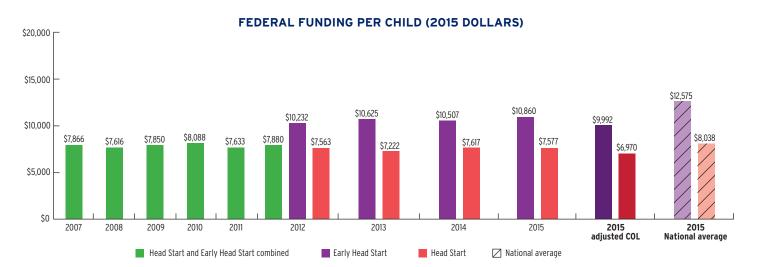


PERCENT OF LOW-INCOME CHILDREN IN THE STATE SERVED



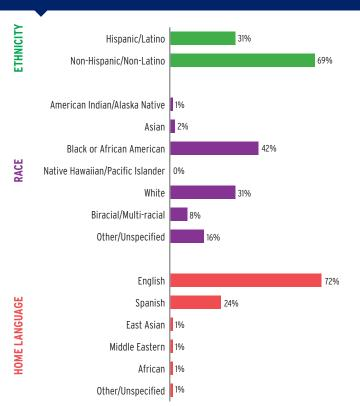
FUNDING

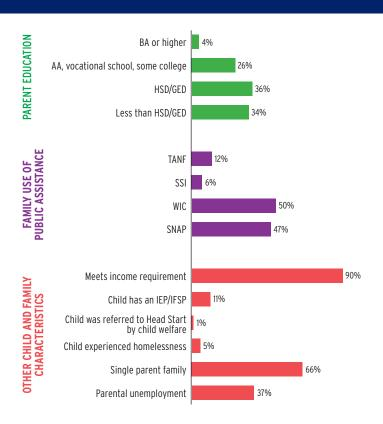
	TOTAL	EARLY HEAD START	HEAD START
Total Funding	\$334,780,363	\$75,122,000	\$259,658,363
Total Federal Funding	\$334,780,363	\$75,122,000	\$259,658,363
Head Start Federal Funding	\$334,780,363	\$75,122,000	\$259,658,363
American Indian/Alaska Native Head Start Funding	\$0	\$0	\$0
Head Start State Supplemental Funding	\$0	\$0	\$0



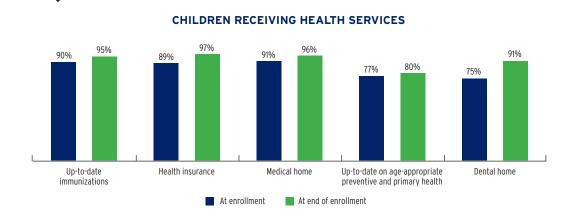
ILLINOIS Head Start & Early Head Start

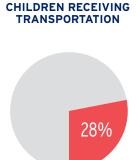
CHILD AND FAMILY CHARACTERISTICS



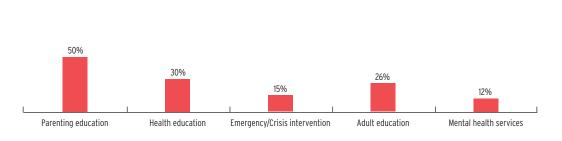


SUPPORT SERVICES

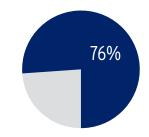




FAMILIES' USE OF SUPPORT SERVICES



FAMILIES RECEIVING AT LEAST ONE SUPPORT SERVICE



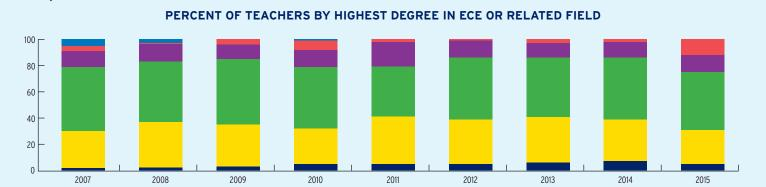
ILLINOIS Early Head Start

Advanced

BA

AA

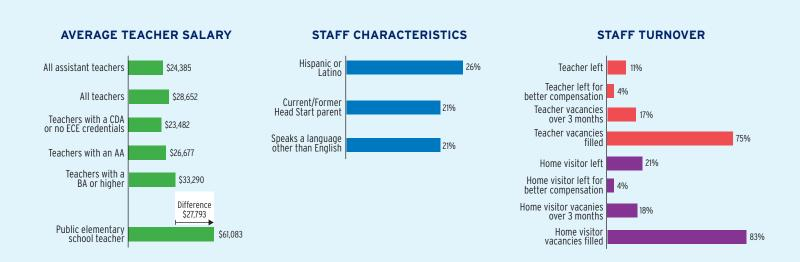
EARLY HEAD START STAFF



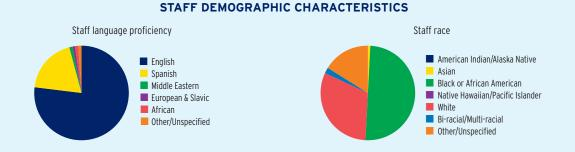
CDA

No ECE-related credentials

Not reported



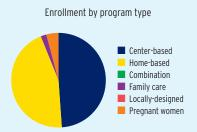


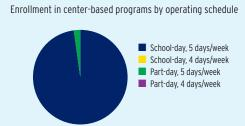


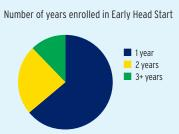
ILLINOIS Early Head Start

TYPE AND DURATION OF EARLY HEAD START SERVICES

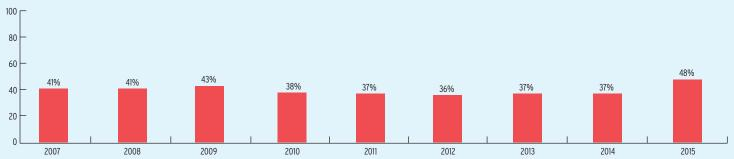
PROGRAM TYPE AND DURATION



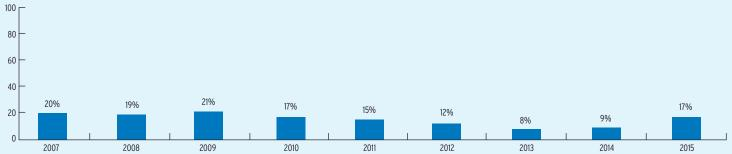




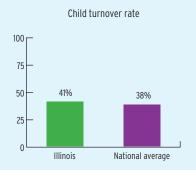
PERCENT OF CHILDREN IN SCHOOL-DAY, 5-DAY PER WEEK PROGRAMS

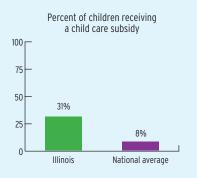


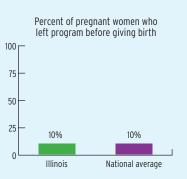
PERCENT OF CHILDREN IN CHILD CARE PARTNERSHIPS



ADDITIONAL TYPE AND DURATION INFORMATION

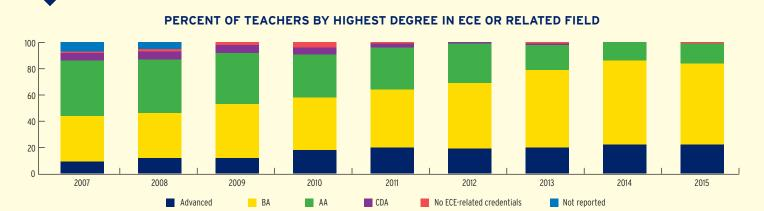


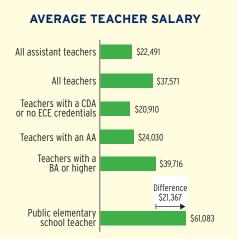





ILLINOIS Head Start

HEAD START STAFF









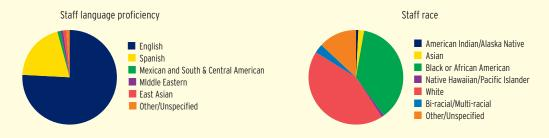




ADDITIONAL STAFF QUALIFICATIONS



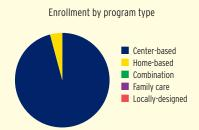
STAFF DEMOGRAPHIC CHARACTERISTICS

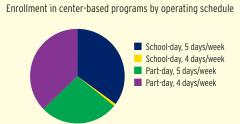


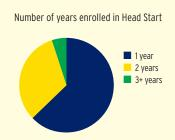
ILLINOIS Head Start

TYPE AND DURATION OF HEAD START SERVICES

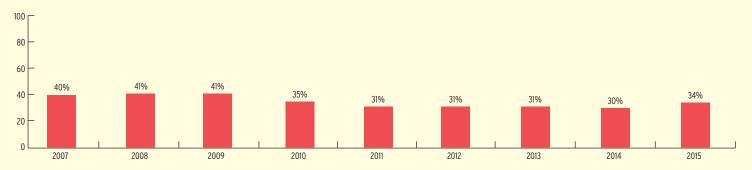
PROGRAM TYPE AND DURATION







PERCENT OF CHILDREN IN SCHOOL-DAY, 5-DAY PER WEEK PROGRAMS



ADDITIONAL TYPE AND DURATION INFORMATION

