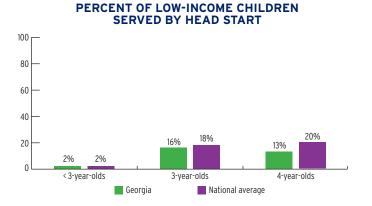
GEORGIA Head Start & Early Head Start 2014-2015 Overview

FEDERALLY FUNDED ENROLLMENT

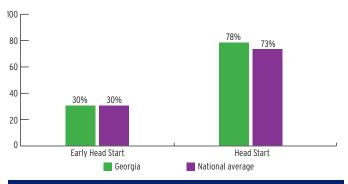
	NUMBER ENROLLED	PERCENT OF STATE	PERCENT OF LOW-INCOME
TOTAL	25,205	4%	7%
Pregnant Women	239	N/A	N/A
< 3-Year-Olds	3,819	1%	2%
3-Year-Olds	11,894	9%	16%
4-Year-Olds	9,253	7%	13%

ENROLLMENT

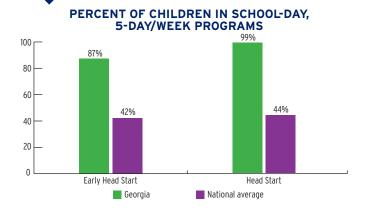


TEACHER DEGREE

PERCENT OF TEACHERS WITH BA OR HIGHER



PROGRAM DURATION

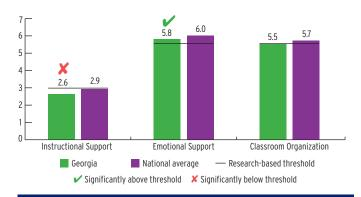


FEDERAL FUNDING

	FUNDING	
Total Federal Funding	\$217,487,366	
Early Head Start Funding	\$52,259,000	
Head Start Funding	\$165,228,366	

QUALITY

CLASSROOM QUALITY SCORES



TEACHER SALARY

AVERAGE SALARY OF TEACHERS WITH A BA DEGREE



FUNDING

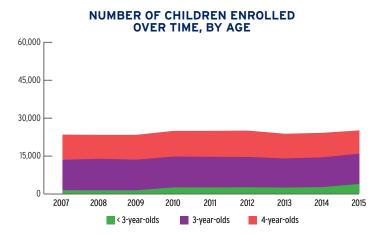
FEDERAL FUNDING PER CHILD

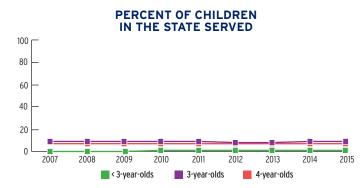


GEORGIA Head Start & Early Head Start

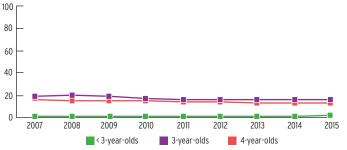
ENROLLMENT

	TOTAL	EARLY HEAD START	HEAD START
Total Funded Enrollment	25,217	4,070	21,147
Federally Funded	25,205	4,058	21,147
State Supplemental	0	0	0
MIECHV Funded	12	12	0
American Indian/ Alaska Native	0	0	0
Cumulative Enrollment	28,025	3,685	24,340
In Center-Based Child Care Partner	1,964	152	1,812



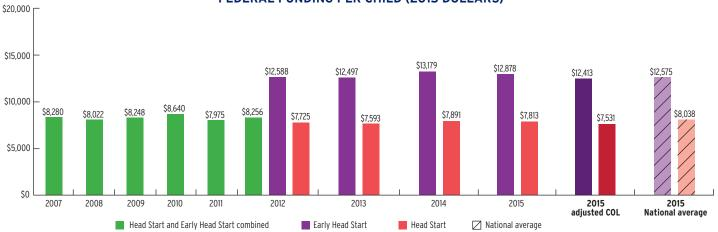


PERCENT OF LOW-INCOME CHILDREN IN THE STATE SERVED



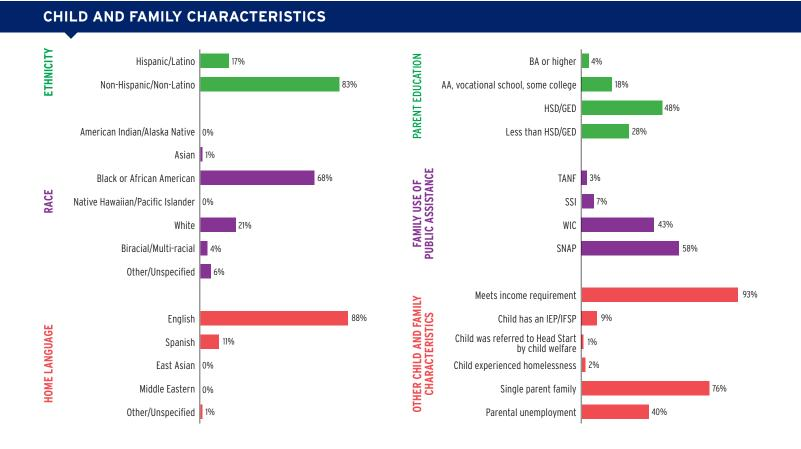
FUNDING

	TOTAL	EARLY HEAD START	HEAD START
Total Funding	\$217,487,366	\$52,259,000	\$165,228,366
Total Federal Funding	\$217,487,366	\$52,259,000	\$165,228,366
Head Start Federal Funding	\$217,487,366	\$52,259,000	\$165,228,366
American Indian/Alaska Native Head Start Funding	\$0	\$0	\$0
Head Start State Supplemental Funding	\$0	\$0	\$0

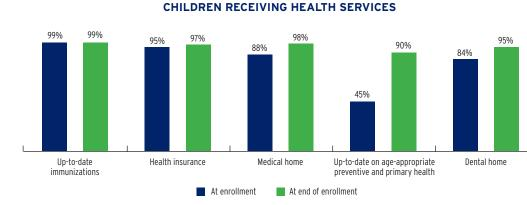


FEDERAL FUNDING PER CHILD (2015 DOLLARS)

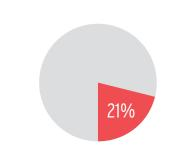
GEORGIA Head Start & Early Head Start



SUPPORT SERVICES

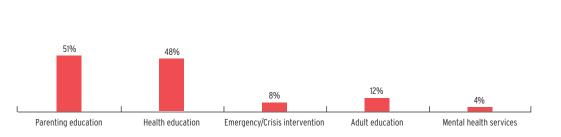


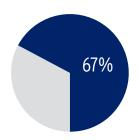
CHILDREN RECEIVING TRANSPORTATION



FAMILIES' USE OF SUPPORT SERVICES



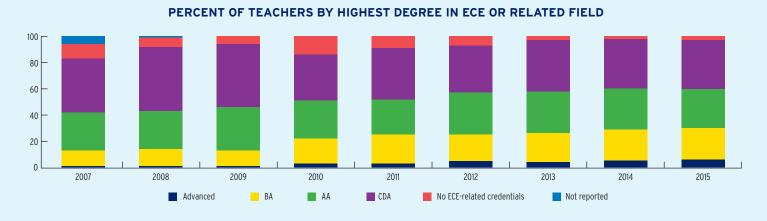




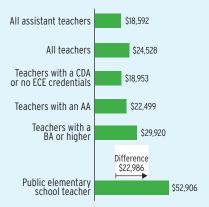
132

GEORGIA Early Head Start

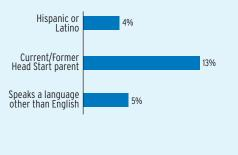
EARLY HEAD START STAFF



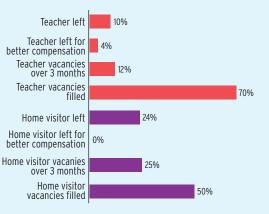
AVERAGE TEACHER SALARY



STAFF CHARACTERISTICS

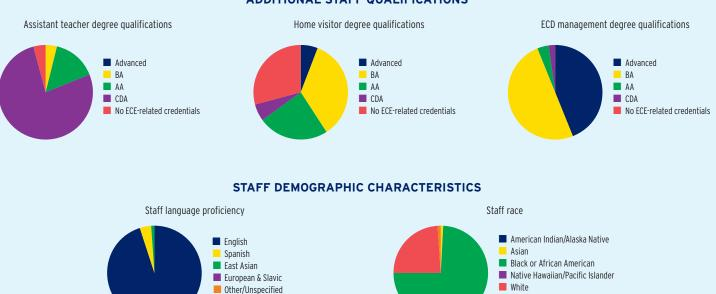


STAFF TURNOVER



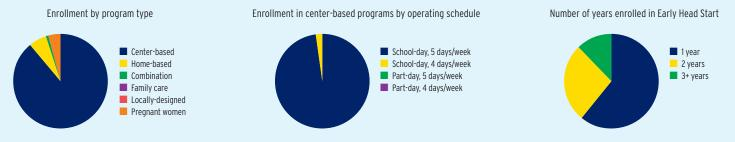
Bi-racial/Multi-racialOther/Unspecified

ADDITIONAL STAFF QUALIFICATIONS

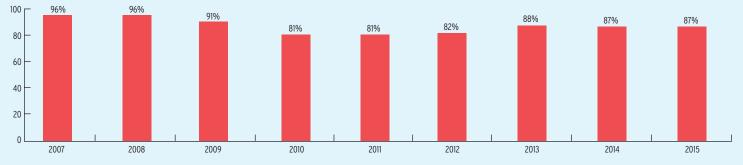


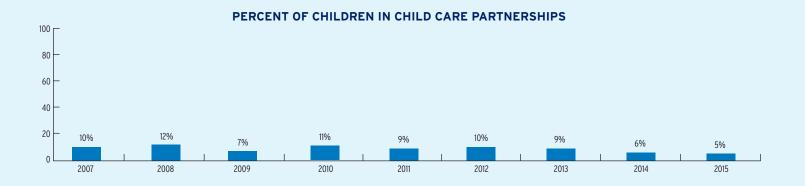
TYPE AND DURATION OF EARLY HEAD START SERVICES

PROGRAM TYPE AND DURATION

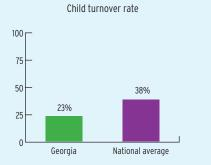


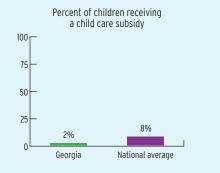
PERCENT OF CHILDREN IN SCHOOL-DAY, 5-DAY PER WEEK PROGRAMS

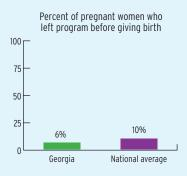




ADDITIONAL TYPE AND DURATION INFORMATION

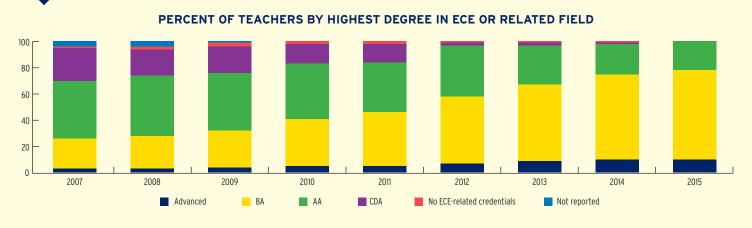




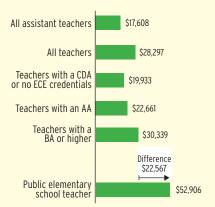


GEORGIA Head Start

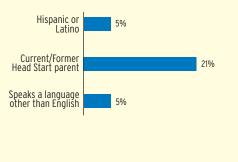
HEAD START STAFF



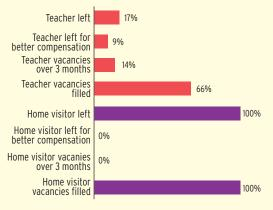
AVERAGE TEACHER SALARY



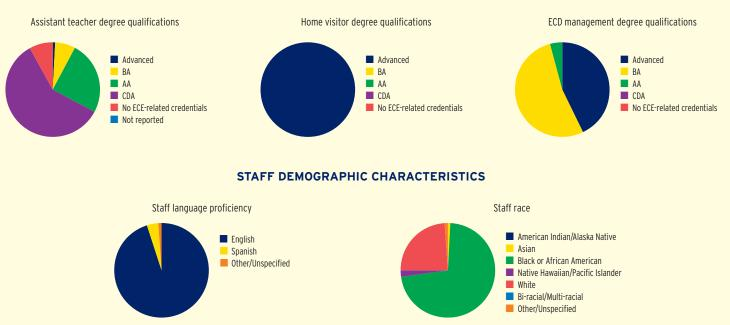
STAFF CHARACTERISTICS



STAFF TURNOVER



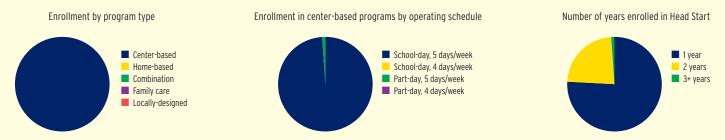
ADDITIONAL STAFF QUALIFICATIONS



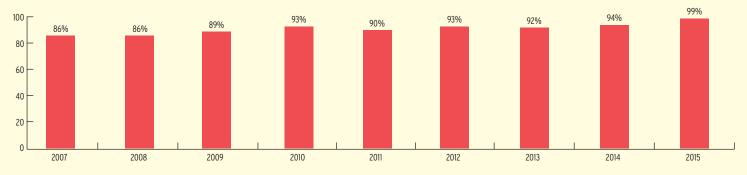
GEORGIA Head Start

TYPE AND DURATION OF HEAD START SERVICES

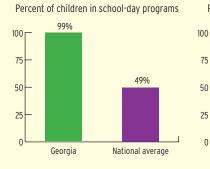
PROGRAM TYPE AND DURATION



PERCENT OF CHILDREN IN SCHOOL-DAY, 5-DAY PER WEEK PROGRAMS

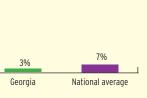


ADDITIONAL TYPE AND DURATION INFORMATION

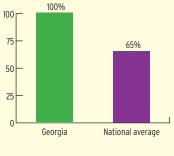


full-calendar-year programs

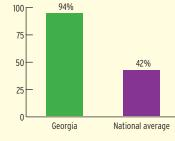
Percent of children in full-working-day,



Percent of children in 5-day/week programs



Percent of children receiving at least 1,020 hours of Head Start per year

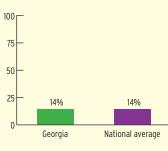


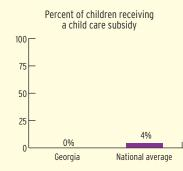
Child turnover rate

75

25

0





Percent of children in double sessions

