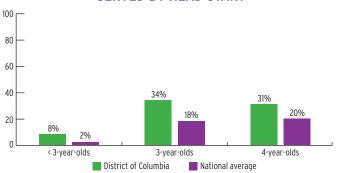
DISTRICT OF COLUMBIA Head Start & Early Head Start 2014-2015 Overview

FEDERALLY FUNDED ENROLLMENT

	NUMBER Enrolled	PERCENT OF STATE	PERCENT OF LOW-INCOME
TOTAL	3,306	8%	18%
Pregnant Women	98	N/A	N/A
< 3-Year-Olds	866	3%	8%
3-Year-Olds	1,286	15%	34%
4-Year-Olds	1,056	14%	31%

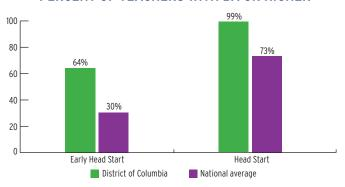
ENROLLMENT

PERCENT OF LOW-INCOME CHILDREN **SERVED BY HEAD START**



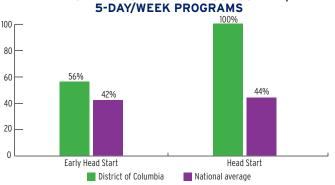
TEACHER DEGREE

PERCENT OF TEACHERS WITH BA OR HIGHER



PROGRAM DURATION

PERCENT OF CHILDREN IN SCHOOL-DAY,



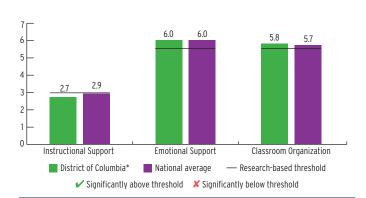
*Scores for only one grantee were available. It cannot be determined if DC scored significantly above/below the threshold.

FEDERAL FUNDING

	FUNDING
Total Federal Funding	\$27,928,766
Early Head Start Funding	\$10,712,000
Head Start Funding	\$17,216,766

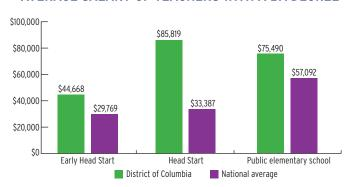
QUALITY

CLASSROOM QUALITY SCORES



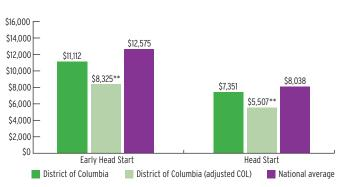
TEACHER SALARY

AVERAGE SALARY OF TEACHERS WITH A BA DEGREE



FUNDING

FEDERAL FUNDING PER CHILD

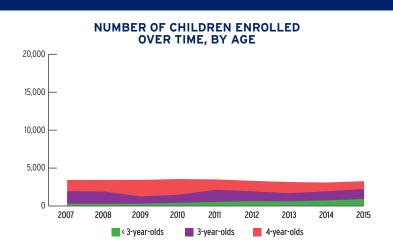


**The cost of living adjustment for DC is exceptionally large and may overestimate the necessary adjustment for Head Start.

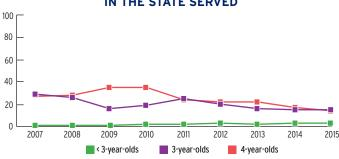
DISTRICT OF COLUMBIA Head Start & Early Head Start

ENROLLMENT

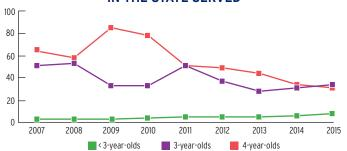
	TOTAL	EARLY HEAD START	HEAD START
Total Funded Enrollment	3,306	964	2,342
Federally Funded	3,306	964	2,342
State Supplemental	0	0	0
MIECHV Funded	0	0	0
American Indian/ Alaska Native	0	0	0
Cumulative Enrollment	7,112	1,140	5,972
In Center-Based Child Care Partner	0	0	0



PERCENT OF CHILDREN IN THE STATE SERVED

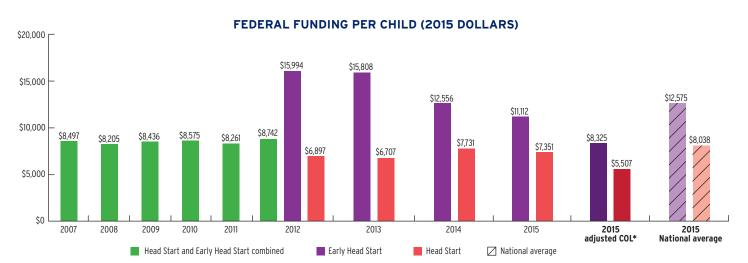


PERCENT OF LOW-INCOME CHILDREN IN THE STATE SERVED



FUNDING

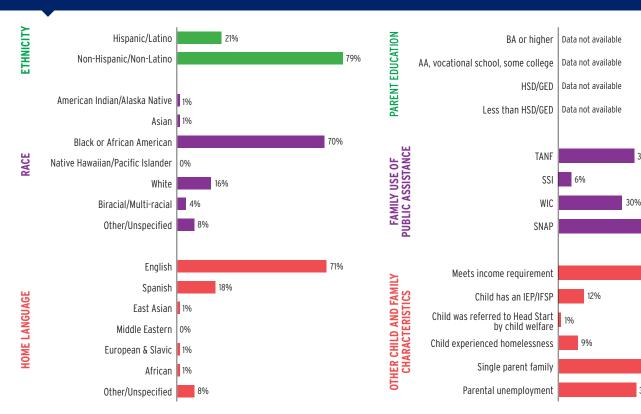
	TOTAL	EARLY HEAD START	HEAD START
Total Funding	\$27,928,766	\$10,712,000	\$17,216,766
Total Federal Funding	\$27,928,766	\$10,712,000	\$17,216,766
Head Start Federal Funding	\$27,928,766	\$10,712,000	\$17,216,766
American Indian/Alaska Native Head Start Funding	\$0	\$0	\$0
Head Start State Supplemental Funding	\$0	\$0	\$0



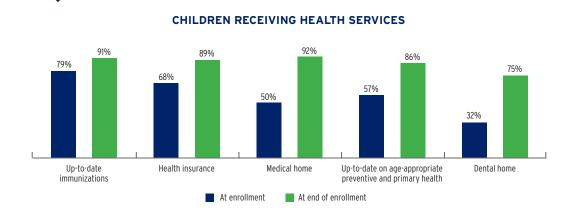
^{**}The cost of living adjustment for DC is exceptionally large and may overestimate the necessary adjustment for Head Start.

DISTRICT OF COLUMBIA Head Start & Early Head Start

CHILD AND FAMILY CHARACTERISTICS



SUPPORT SERVICES



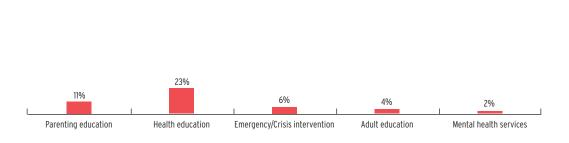


62%

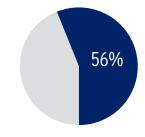
52%

37%



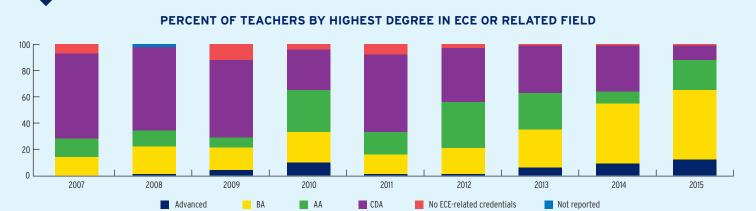



FAMILIES RECEIVING AT LEAST ONE SUPPORT SERVICE



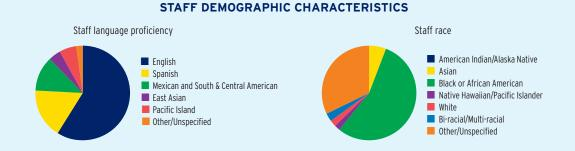
DISTRICT OF COLUMBIA Early Head Start

EARLY HEAD START STAFF





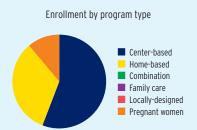


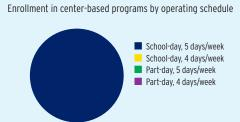


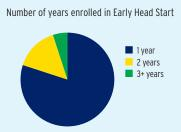
DISTRICT OF COLUMBIA Early Head Start

TYPE AND DURATION OF EARLY HEAD START SERVICES

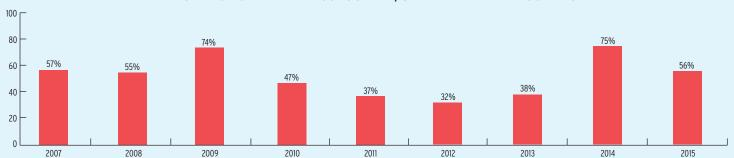
PROGRAM TYPE AND DURATION







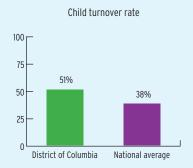
PERCENT OF CHILDREN IN SCHOOL-DAY, 5-DAY PER WEEK PROGRAMS

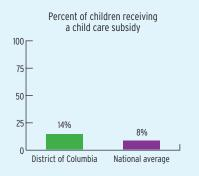


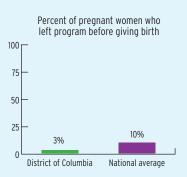
PERCENT OF CHILDREN IN CHILD CARE PARTNERSHIPS



ADDITIONAL TYPE AND DURATION INFORMATION

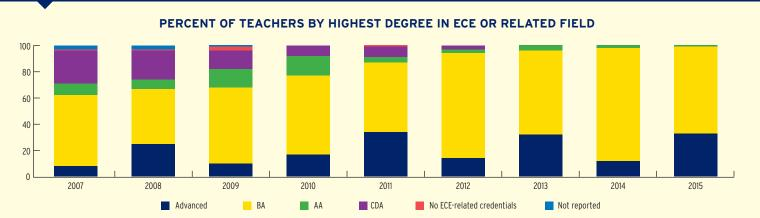


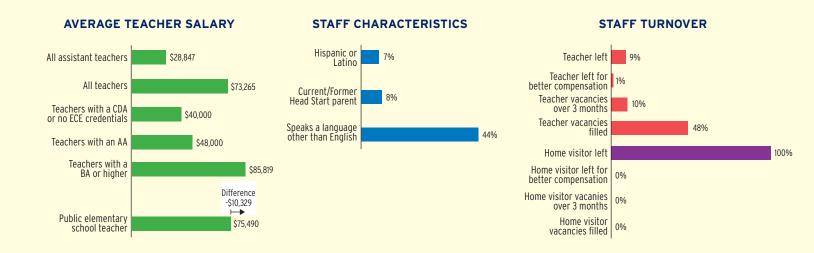




DISTRICT OF COLUMBIA Head Start

HEAD START STAFF







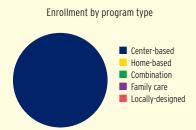


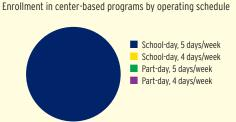
STAFF DEMOGRAPHIC CHARACTERISTICS

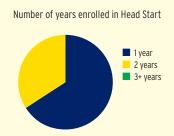
DISTRICT OF COLUMBIA Head Start

TYPE AND DURATION OF HEAD START SERVICES

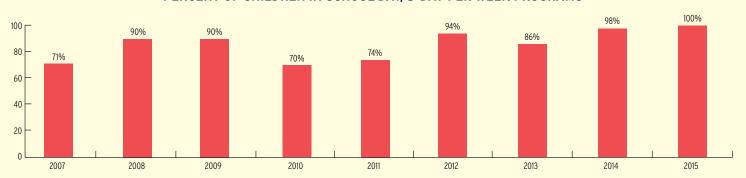
PROGRAM TYPE AND DURATION







PERCENT OF CHILDREN IN SCHOOL-DAY, 5-DAY PER WEEK PROGRAMS



ADDITIONAL TYPE AND DURATION INFORMATION

