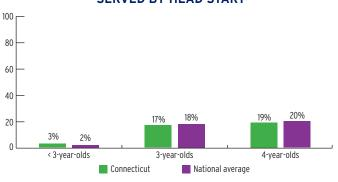
CONNECTICUT Head Start & Early Head Start 2014-2015 Overview

FEDERALLY FUNDED ENROLLMENT

	NUMBER Enrolled	PERCENT OF STATE	PERCENT OF LOW-INCOME
TOTAL	6,198	3%	9%
Pregnant Women	69	N/A	N/A
< 3-Year-Olds	1,143	1%	3%
3-Year-Olds	2,317	6%	17%
4-Year-Olds	2,669	7%	19%

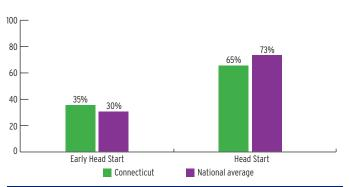
ENROLLMENT

PERCENT OF LOW-INCOME CHILDREN SERVED BY HEAD START



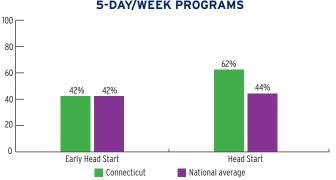
TEACHER DEGREE

PERCENT OF TEACHERS WITH BA OR HIGHER



PROGRAM DURATION

PERCENT OF CHILDREN IN SCHOOL-DAY, 5-DAY/WEEK PROGRAMS

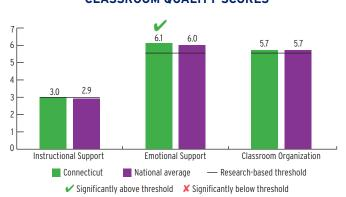


FEDERAL FUNDING

	FUNDING	
Total Federal Funding	\$64,583,555	
Early Head Start Funding	\$16,036,000	
Head Start Funding	\$48,547,555	

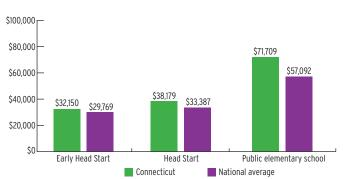
QUALITY

CLASSROOM QUALITY SCORES



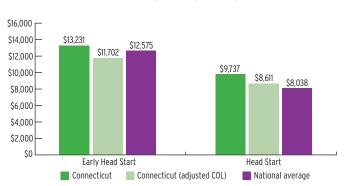
TEACHER SALARY

AVERAGE SALARY OF TEACHERS WITH A BA DEGREE



FUNDING

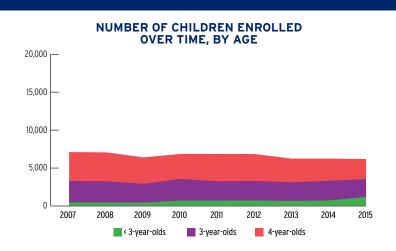
FEDERAL FUNDING PER CHILD



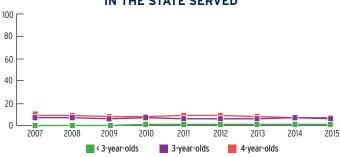
CONNECTICUT Head Start & Early Head Start

ENROLLMENT

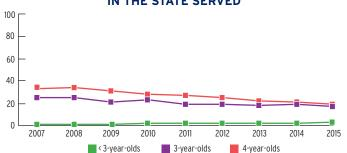
	TOTAL	EARLY HEAD START	HEAD START
Total Funded Enrollment	6,547	1,294	5,253
Federally Funded	6,198	1,212	4,986
State Supplemental	297	30	267
MIECHV Funded	52	52	0
American Indian/ Alaska Native	0	0	0
Cumulative Enrollment	7,581	881	6,700
In Center-Based Child Care Partner	40	40	0



PERCENT OF CHILDREN IN THE STATE SERVED

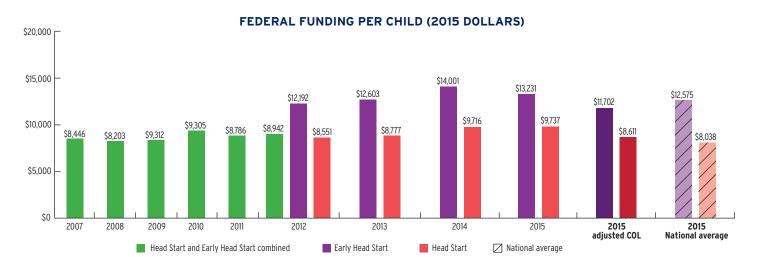


PERCENT OF LOW-INCOME CHILDREN IN THE STATE SERVED



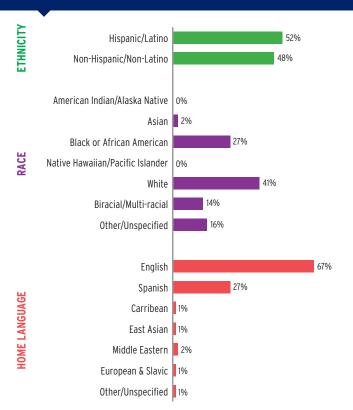
FUNDING

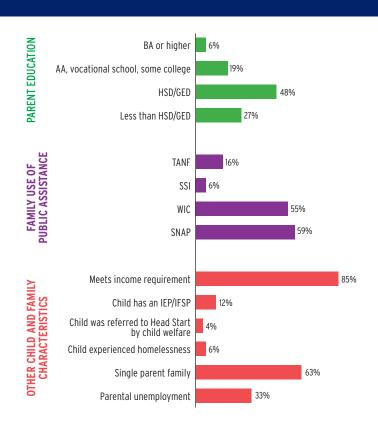
	TOTAL	EARLY HEAD START	HEAD START
Total Funding	\$70,327,648	\$16,036,000	\$54,291,648
Total Federal Funding	\$64,583,555	\$16,036,000	\$48,547,555
Head Start Federal Funding	\$64,583,555	\$16,036,000	\$48,547,555
American Indian/Alaska Native Head Start Funding	\$0	\$0	\$0
Head Start State Supplemental Funding	\$5.744.093	Not available	\$5.744.093



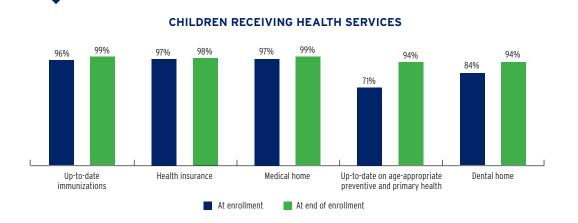
CONNECTICUT Head Start & Early Head Start

CHILD AND FAMILY CHARACTERISTICS

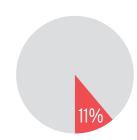




SUPPORT SERVICES

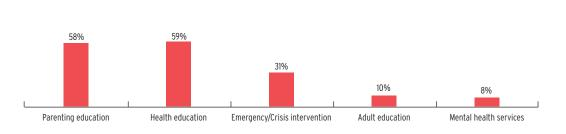


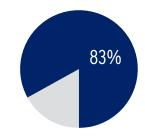




FAMILIES' USE OF SUPPORT SERVICES

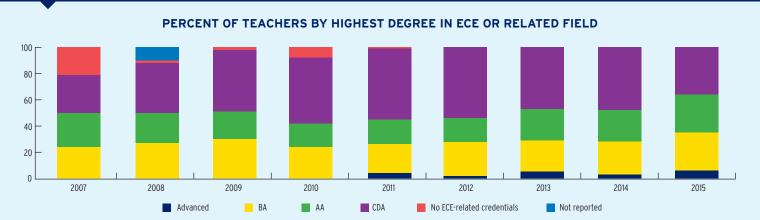
FAMILIES RECEIVING AT LEAST ONE SUPPORT SERVICE






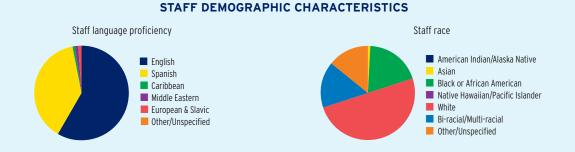
CONNECTICUT Early Head Start

EARLY HEAD START STAFF





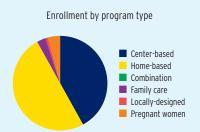


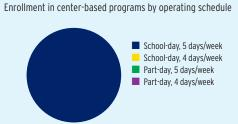


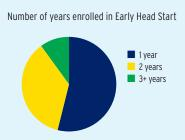
CONNECTICUT Early Head Start

TYPE AND DURATION OF EARLY HEAD START SERVICES

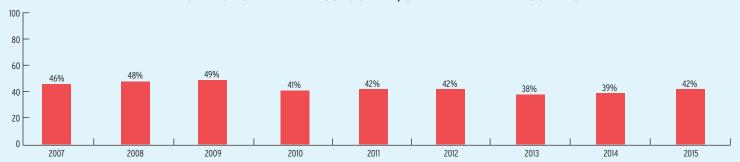
PROGRAM TYPE AND DURATION



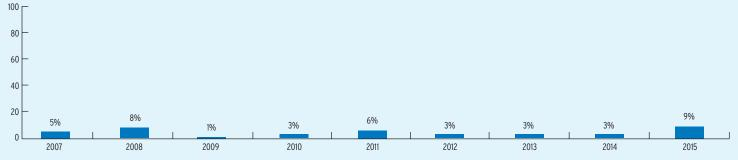




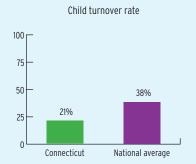
PERCENT OF CHILDREN IN SCHOOL-DAY, 5-DAY PER WEEK PROGRAMS

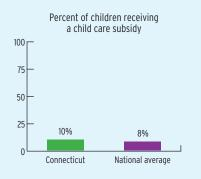


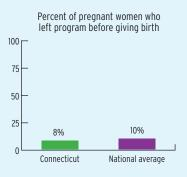
PERCENT OF CHILDREN IN CHILD CARE PARTNERSHIPS



ADDITIONAL TYPE AND DURATION INFORMATION

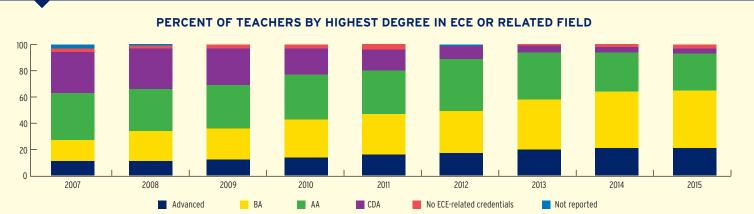







CONNECTICUT Head Start

HEAD START STAFF



AVERAGE TEACHER SALARY All assistant teachers \$23,304 All teachers \$35,342 Teachers with a CDA \$29,925 or no ECE credentials Teachers with an AA \$30,349 Teachers with a BA or higher \$38,179 Difference \$33,530 Public elementary \$71,709 school teacher





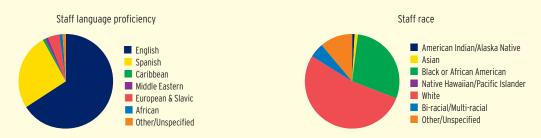
ADDITIONAL STAFF QUALIFICATIONS







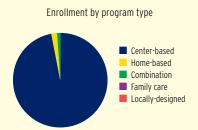
STAFF DEMOGRAPHIC CHARACTERISTICS

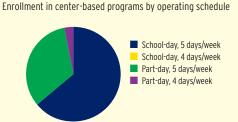


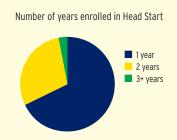
CONNECTICUT Head Start

TYPE AND DURATION OF HEAD START SERVICES

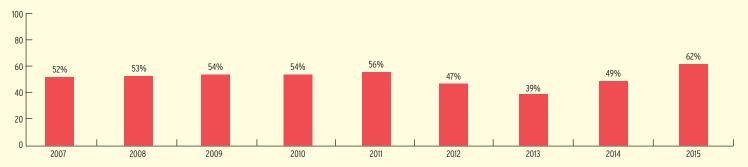
PROGRAM TYPE AND DURATION







PERCENT OF CHILDREN IN SCHOOL-DAY, 5-DAY PER WEEK PROGRAMS



ADDITIONAL TYPE AND DURATION INFORMATION

