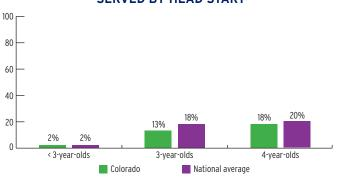
COLORADO Head Start & Early Head Start 2014-2015 Overview

FEDERALLY FUNDED ENROLLMENT

	NUMBER ENROLLED	PERCENT OF STATE	PERCENT OF LOW-INCOME
TOTAL	11,136	3%	8%
Pregnant Women	150	N/A	N/A
< 3-Year-Olds	1,663	1%	2%
3-Year-Olds	4,157	6%	13%
4-Year-Olds	5,166	8%	18%

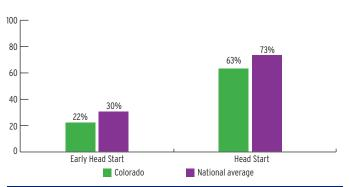
ENROLLMENT

PERCENT OF LOW-INCOME CHILDREN SERVED BY HEAD START



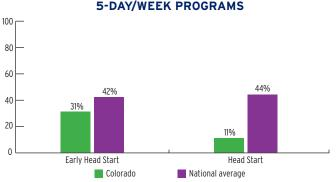
TEACHER DEGREE

PERCENT OF TEACHERS WITH BA OR HIGHER



PROGRAM DURATION

PERCENT OF CHILDREN IN SCHOOL-DAY, 5-DAY/WEEK PROGRAMS

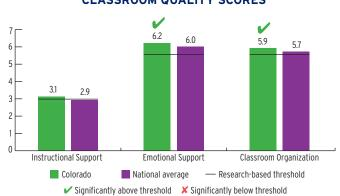


FEDERAL FUNDING

	FUNDING
Total Federal Funding	\$90,137,162
Early Head Start Funding	\$22,345,000
Head Start Funding	\$67,792,162

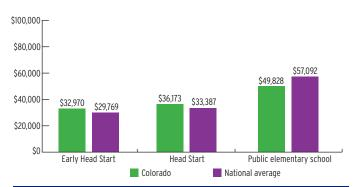
QUALITY

CLASSROOM QUALITY SCORES



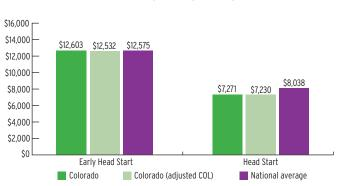
TEACHER SALARY

AVERAGE SALARY OF TEACHERS WITH A BA DEGREE



FUNDING

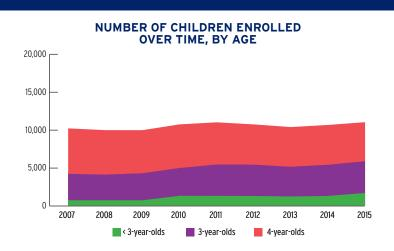
FEDERAL FUNDING PER CHILD



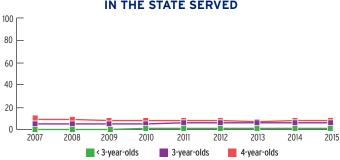
COLORADO Head Start & Early Head Start

ENROLLMENT

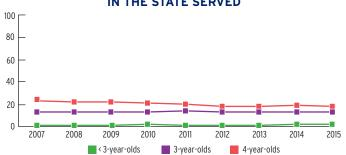
	TOTAL	EARLY HEAD START	HEAD START
Total Funded Enrollment	11,136	1,813	9,323
Federally Funded	10,945	1,773	9,172
State Supplemental	0	0	0
MIECHV Funded	0	0	0
American Indian/ Alaska Native	191	40	151
Cumulative Enrollment	13,688	2,315	11,373
In Center-Based Child Care Partner	426	206	220



PERCENT OF CHILDREN IN THE STATE SERVED

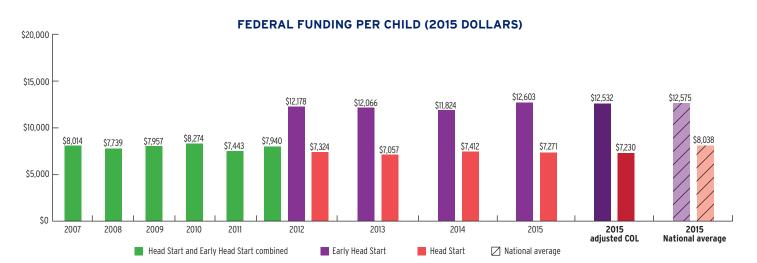


PERCENT OF LOW-INCOME CHILDREN IN THE STATE SERVED



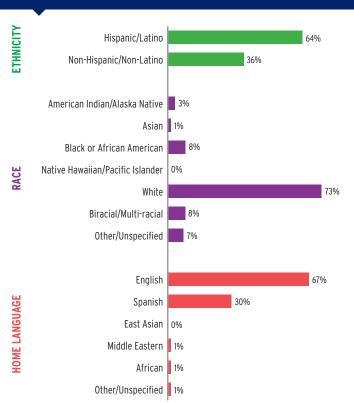
FUNDING

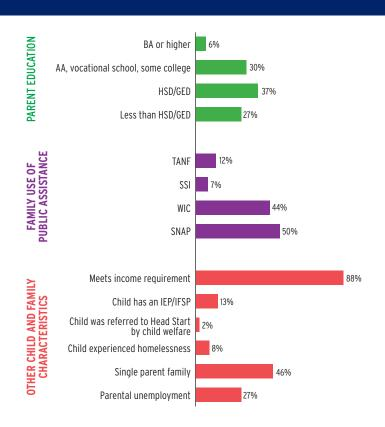
	TOTAL	EARLY HEAD START	HEAD START
Total Funding	\$90,137,162	\$22,345,000	\$67,792,162
Total Federal Funding	\$90,137,162	\$22,345,000	\$67,792,162
Head Start Federal Funding	\$88,256,806	\$22,345,000	\$65,911,806
American Indian/Alaska Native Head Start Funding	\$1,880,356	Not available	\$1,880,356
Head Start State Supplemental Funding	\$0	\$0	\$0



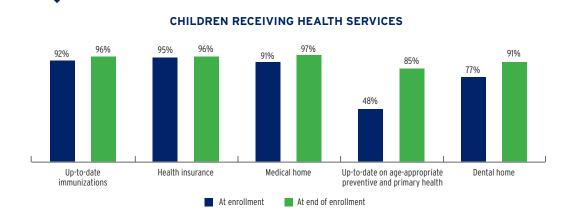
COLORADO Head Start & Early Head Start

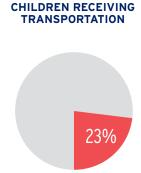
CHILD AND FAMILY CHARACTERISTICS



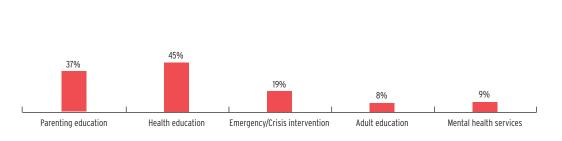


SUPPORT SERVICES

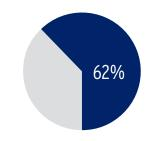




FAMILIES' USE OF SUPPORT SERVICES



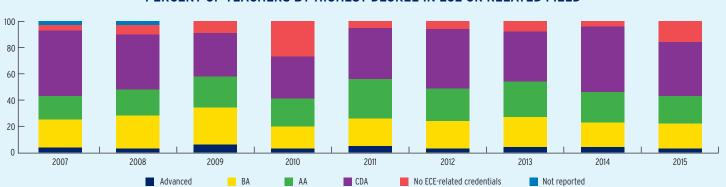
FAMILIES RECEIVING AT LEAST ONE SUPPORT SERVICE



COLORADO Early Head Start

EARLY HEAD START STAFF






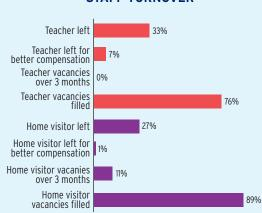
AVERAGE TEACHER SALARY

All assistant teachers \$21,521 All teachers \$28,589 Teachers with a CDA \$26,473 or no ECE credentials Teachers with an AA \$31,442 Teachers with a BA or higher \$32,970 Difference \$16,858 Public elementary \$49,828 school teacher

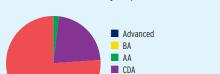
STAFF CHARACTERISTICS



STAFF TURNOVER




ADDITIONAL STAFF QUALIFICATIONS

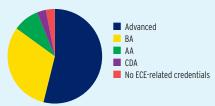


No ECE-related credentials

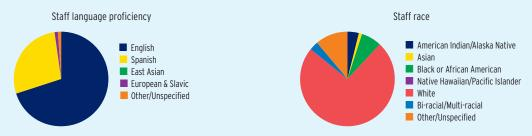
Assistant teacher degree qualifications







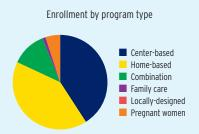
STAFF DEMOGRAPHIC CHARACTERISTICS

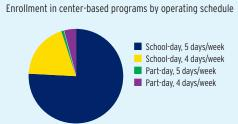


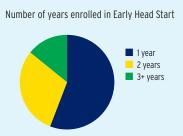
COLORADO Early Head Start

TYPE AND DURATION OF EARLY HEAD START SERVICES

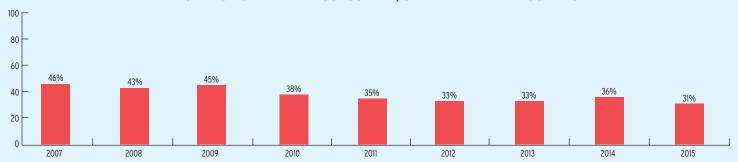
PROGRAM TYPE AND DURATION





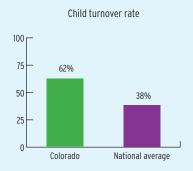


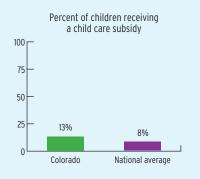
PERCENT OF CHILDREN IN SCHOOL-DAY, 5-DAY PER WEEK PROGRAMS

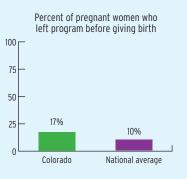


PERCENT OF CHILDREN IN CHILD CARE PARTNERSHIPS 100 80 60 40 26% 24% 23% 21% 20% 20% 18% 17% 14% 20 0 2007 2008 2010 2012 2013 2014 2009 2011 2015

ADDITIONAL TYPE AND DURATION INFORMATION

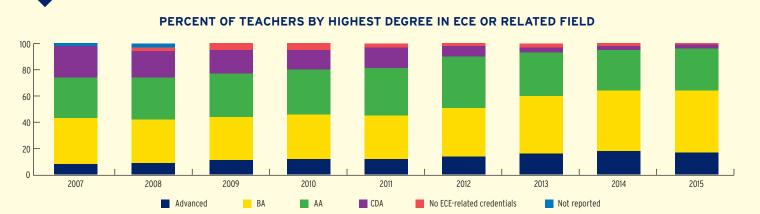


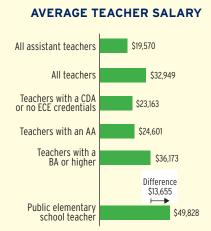





COLORADO Head Start

HEAD START STAFF









Assistant teacher degree qualifications Advanced BA AA CDA

No ECE-related credentials

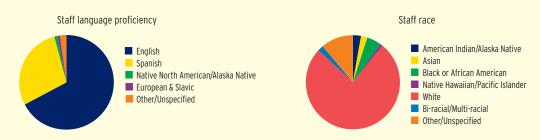
Not reported



ADDITIONAL STAFF QUALIFICATIONS

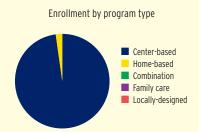


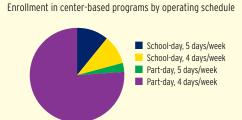
STAFF DEMOGRAPHIC CHARACTERISTICS

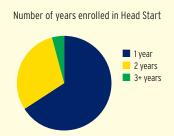


TYPE AND DURATION OF HEAD START SERVICES

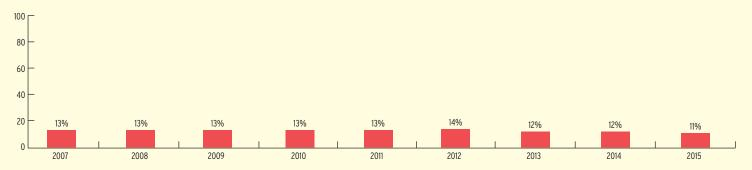
PROGRAM TYPE AND DURATION







PERCENT OF CHILDREN IN SCHOOL-DAY, 5-DAY PER WEEK PROGRAMS



ADDITIONAL TYPE AND DURATION INFORMATION

