AMERICAN SAMOA Head Start & Early Head Start 2014-2015 Overview

FEDERALLY FUNDED ENROLLMENT

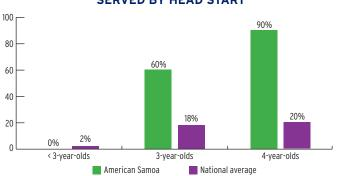
	NUMBER Enrolled	PERCENT OF STATE	PERCENT OF LOW-INCOME
TOTAL	1,322	26%	26%
Pregnant Women	0	N/A	N/A
< 3-Year-Olds	0	0%	0%
3-Year-Olds	572	60%	60%
4-Year-Olds	760	90%	90%

FEDERAL FUNDING

	FUNDING
Total Federal Funding	\$2,317,881
Early Head Start Funding	\$0
Head Start Funding	\$2,317,881

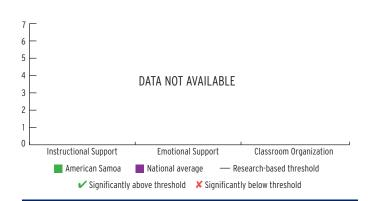
ENROLLMENT

PERCENT OF LOW-INCOME CHILDREN **SERVED BY HEAD START**



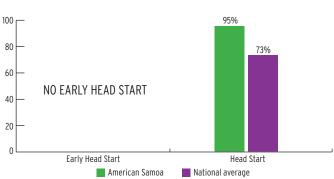
QUALITY

CLASSROOM QUALITY SCORES



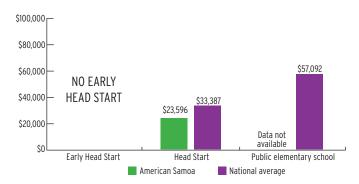
TEACHER DEGREE

PERCENT OF TEACHERS WITH BA OR HIGHER



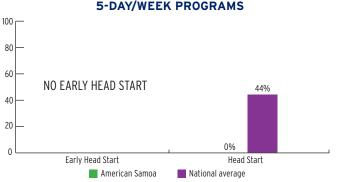
TEACHER SALARY

AVERAGE SALARY OF TEACHERS WITH A BA DEGREE



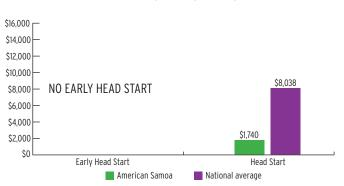
PROGRAM DURATION

PERCENT OF CHILDREN IN SCHOOL-DAY, 5-DAY/WEEK PROGRAMS



FUNDING

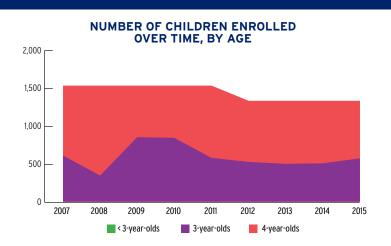
FEDERAL FUNDING PER CHILD



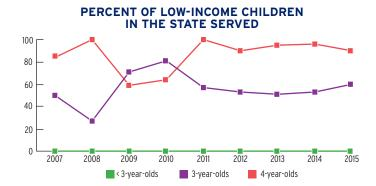
AMERICAN SAMOA Head Start & Early Head Start

ENROLLMENT

	TOTAL	EARLY HEAD START	HEAD START
Total Funded Enrollment	1,332	0	1,332
Federally Funded	1,332	0	1,332
State Supplemental	0	0	0
MIECHV Funded	0	0	0
American Indian/ Alaska Native	0	0	0
Cumulative Enrollment	1,339	0	1,339
In Center-Based Child Care Partner	0	0	0

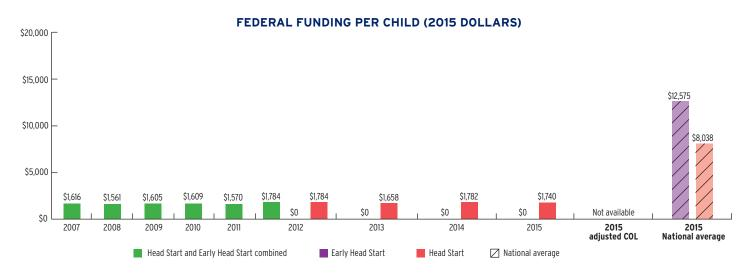


PERCENT OF CHILDREN IN THE STATE SERVED 100 60 40 20 2007 2008 2009 2010 2011 2012 2013 2014 2015 (3-year-olds 3-year-olds 4-year-olds



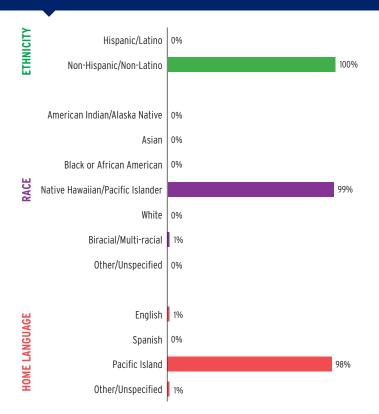
FUNDING

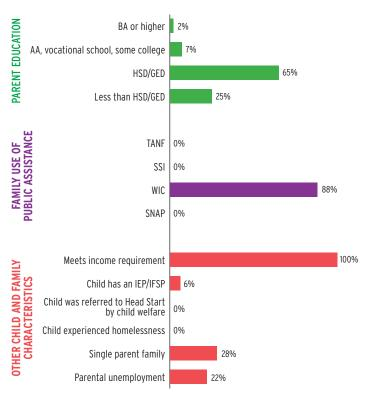
	TOTAL	EARLY HEAD START	HEAD START
Total Funding	\$2,317,881	\$0	\$2,317,881
Total Federal Funding	\$2,317,881	\$0	\$2,317,881
Head Start Federal Funding	\$2,317,881	\$0	\$2,317,881
American Indian/Alaska Native Head Start Funding	\$0	\$0	\$0
Head Start State Supplemental Funding	\$0	\$0	\$0



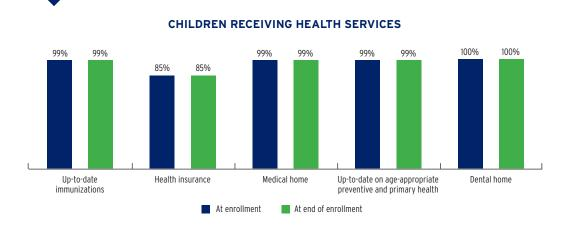
AMERICAN SAMOA Head Start & Early Head Start

CHILD AND FAMILY CHARACTERISTICS



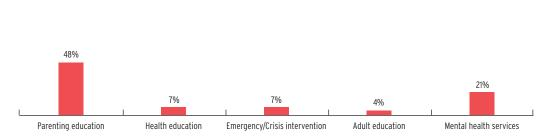


SUPPORT SERVICES

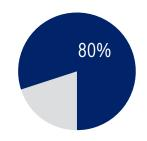




FAMILIES' USE OF SUPPORT SERVICES



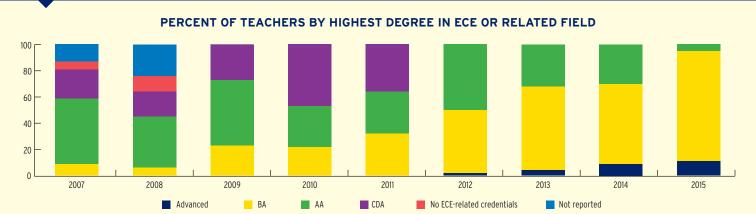
FAMILIES RECEIVING AT LEAST ONE SUPPORT SERVICE

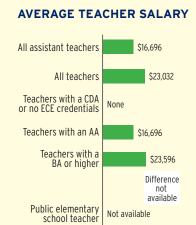


NO EARLY HEAD START ENROLLMENT

AMERICAN SAMOA Head Start

HEAD START STAFF















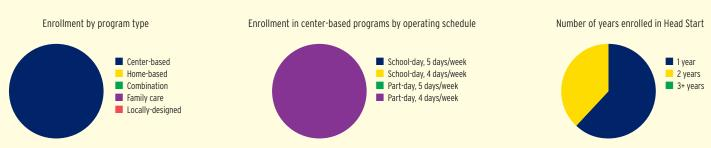
STAFF DEMOGRAPHIC CHARACTERISTICS



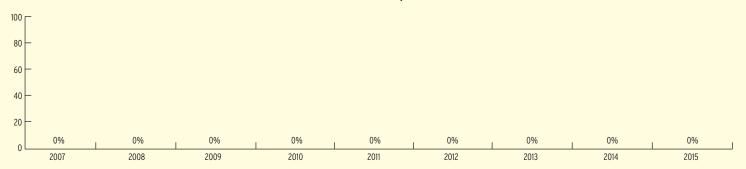
AMERICAN SAMOA Head Start

TYPE AND DURATION OF HEAD START SERVICES

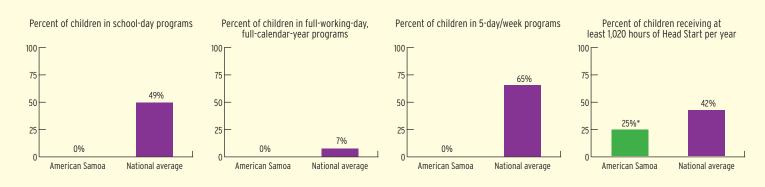
PROGRAM TYPE AND DURATION

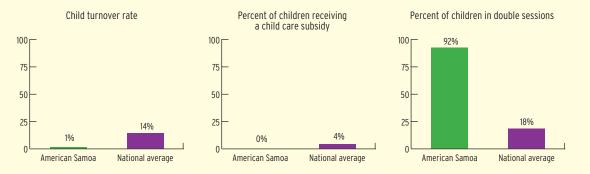


PERCENT OF CHILDREN IN SCHOOL-DAY, 5-DAY PER WEEK PROGRAMS



ADDITIONAL TYPE AND DURATION INFORMATION





*Reflects data for American Samoa, Guam, Northern Mariana Islands, Palau, and Virgin Islands