ALASKA Head Start & Early Head Start 2014-2015 Overview

FEDERALLY FUNDED ENROLLMENT

| | NUMBER Enrolled | PERCENT OF STATE | PERCENT OF LOW-INCOME |
|----------------|--------------------|---------------------|-----------------------|
| TOTAL | 3,038 | 6% | 14% |
| Pregnant Women | 12 | N/A | N/A |
| < 3-Year-Olds | 514 | 2% | 4% |
| 3-Year-Olds | 1,055 | 9% | 23% |
| 4-Year-Olds | 1,457 | 14% | 34% |

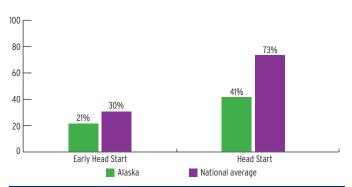
ENROLLMENT

PERCENT OF LOW-INCOME CHILDREN SERVED BY HEAD START



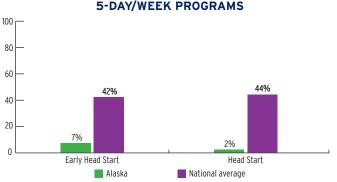
TEACHER DEGREE

PERCENT OF TEACHERS WITH BA OR HIGHER



PROGRAM DURATION

PERCENT OF CHILDREN IN SCHOOL-DAY, 5-DAY/WEEK PROGRAMS

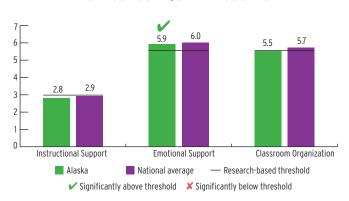


FEDERAL FUNDING

| | FUNDING |
|--------------------------|--------------|
| Total Federal Funding | \$30,646,111 |
| Early Head Start Funding | \$2,267,000 |
| Head Start Funding | \$28,379,111 |

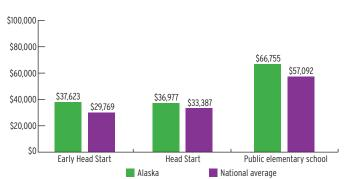
QUALITY

CLASSROOM QUALITY SCORES



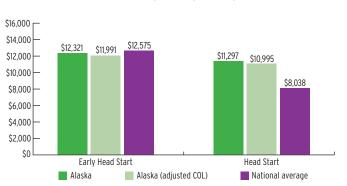
TEACHER SALARY

AVERAGE SALARY OF TEACHERS WITH A BA DEGREE



FUNDING

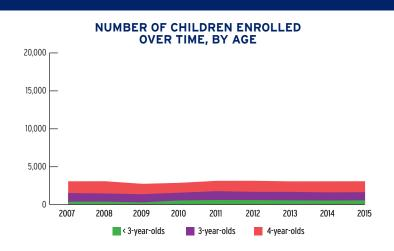
FEDERAL FUNDING PER CHILD



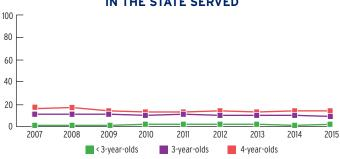
ALASKA Head Start & Early Head Start

ENROLLMENT

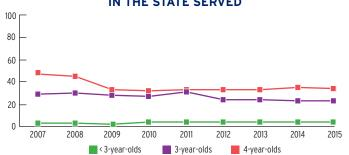
| | TOTAL | EARLY HEAD START | HEAD START |
|---------------------------------------|-------|---------------------|---------------|
| Total Funded Enrollment | 3,244 | 568 | 2,676 |
| Federally Funded | 1,387 | 184 | 1,203 |
| State Supplemental | 206 | 42 | 164 |
| MIECHV Funded | 0 | 0 | 0 |
| American Indian/ Alaska Native | 1,651 | 342 | 1,309 |
| Cumulative Enrollment | 3,819 | 750 | 3,069 |
| In Center-Based Child Care Partner | 0 | 0 | 0 |



PERCENT OF CHILDREN IN THE STATE SERVED



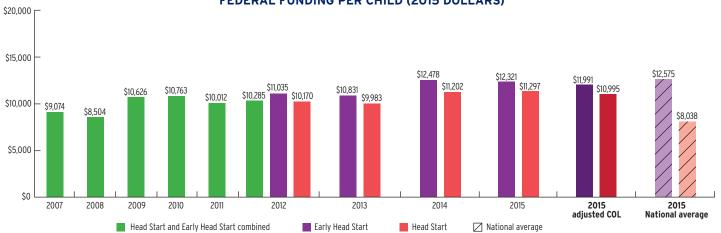
PERCENT OF LOW-INCOME CHILDREN IN THE STATE SERVED



FUNDING

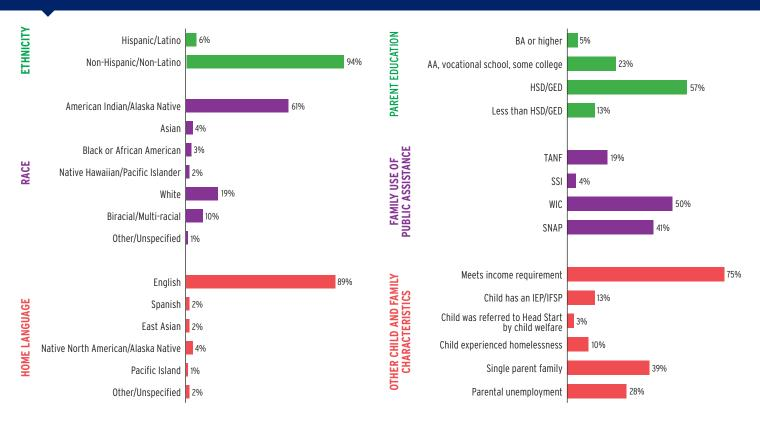
| | TOTAL | EARLY HEAD START | HEAD START |
|--|--------------|------------------|--------------|
| Total Funding | \$39,831,211 | \$2,267,000 | \$37,564,211 |
| Total Federal Funding | \$30,646,111 | \$2,267,000 | \$28,379,111 |
| Head Start Federal Funding | \$14,697,079 | \$2,267,000 | \$12,430,079 |
| American Indian/Alaska Native Head Start Funding | \$15,949,032 | Not available | \$15,949,032 |
| Head Start State Supplemental Funding | \$9.185.100 | Not available | \$9.185.100 |

FEDERAL FUNDING PER CHILD (2015 DOLLARS)

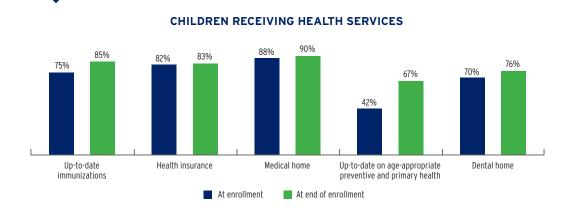


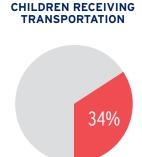
ALASKA Head Start & Early Head Start

CHILD AND FAMILY CHARACTERISTICS

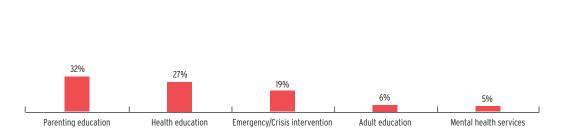


SUPPORT SERVICES

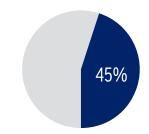




FAMILIES' USE OF SUPPORT SERVICES

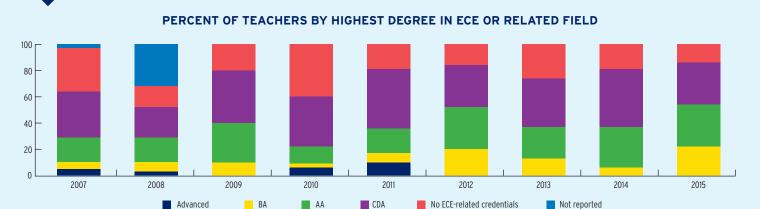


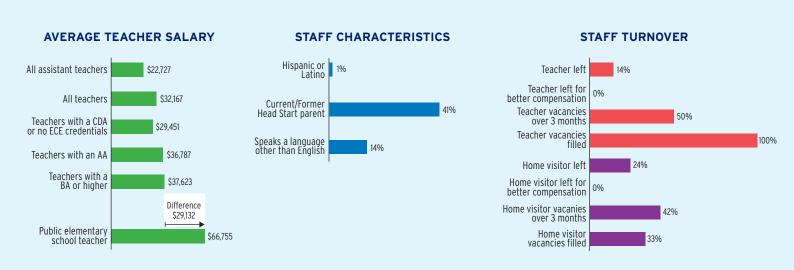
FAMILIES RECEIVING AT LEAST ONE SUPPORT SERVICE



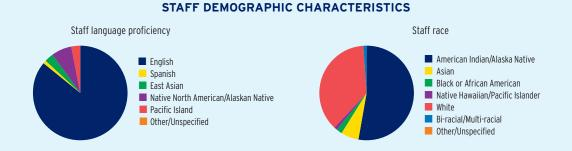
ALASKA Early Head Start

EARLY HEAD START STAFF





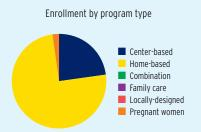


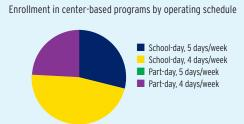


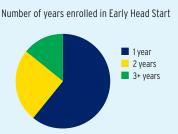
ALASKA Early Head Start

TYPE AND DURATION OF EARLY HEAD START SERVICES

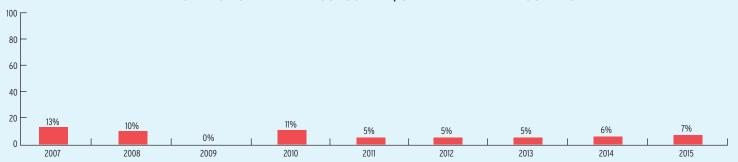
PROGRAM TYPE AND DURATION




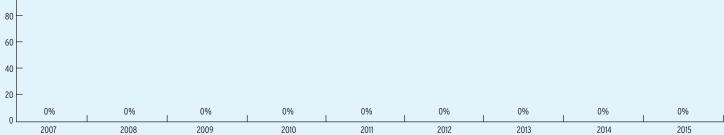




PERCENT OF CHILDREN IN SCHOOL-DAY, 5-DAY PER WEEK PROGRAMS

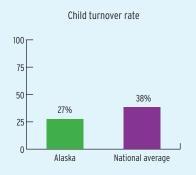




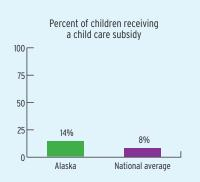


PERCENT OF CHILDREN IN CHILD CARE PARTNERSHIPS

ADDITIONAL TYPE AND DURATION INFORMATION



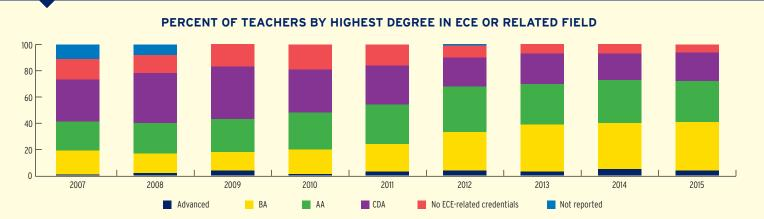
100

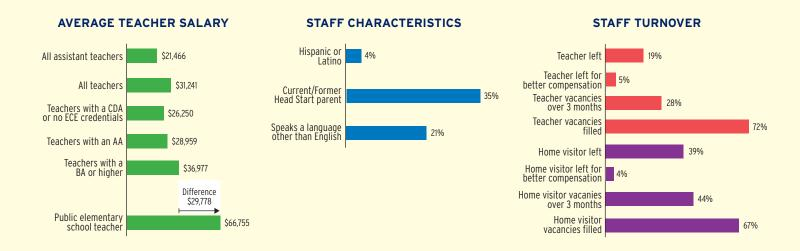




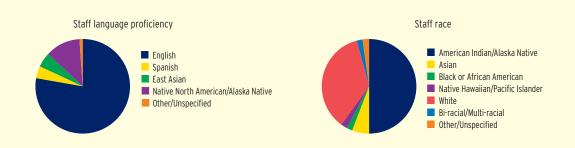
ALASKA Head Start

HEAD START STAFF





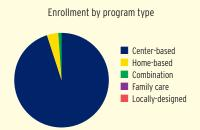
ADDITIONAL STAFF QUALIFICATIONS Assistant teacher degree qualifications Home visitor degree qualifications ECD management degree qualifications Advanced Advanced Advanced RΑ RΑ RΑ AA AA AA CDA CDA CDA No ECE-related credentials No ECE-related credentials No ECE-related credentials Not reported

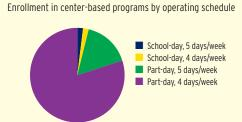


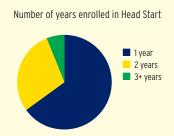
STAFF DEMOGRAPHIC CHARACTERISTICS

TYPE AND DURATION OF HEAD START SERVICES

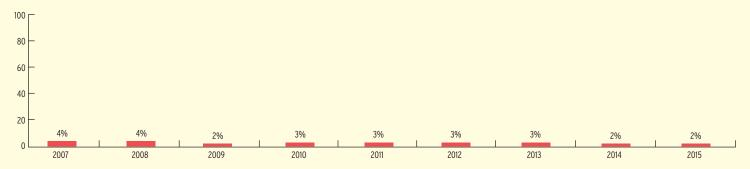
PROGRAM TYPE AND DURATION







PERCENT OF CHILDREN IN SCHOOL-DAY, 5-DAY PER WEEK PROGRAMS



ADDITIONAL TYPE AND DURATION INFORMATION

