State(s) of **Head Start**

AMERICAN INDIAN AND ALASKA NATIVE HEAD START PROFILE

AIAN Head Start & Early Head Start 2014-2015 Overview

FEDERALLY FUNDED ENROLLMENT

	NUMBER Enrolled	PERCENT OF STATE	PERCENT OF LOW-INCOME
TOTAL	22,760	Not available	Not available
Pregnant Women	366	N/A	N/A
< 3-Year-Olds	4,048	Not available	Not available
3-Year-Olds	8,612	Not available	Not available
4-Year-Olds	9,734	Not available	Not available

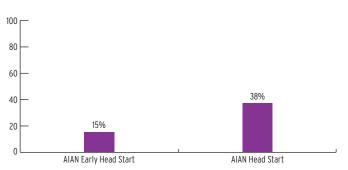
ENROLLMENT

PERCENT OF LOW-INCOME CHILDREN SERVED BY HEAD START



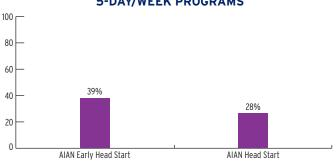
TEACHER DEGREE

PERCENT OF TEACHERS WITH BA OR HIGHER



PROGRAM DURATION

PERCENT OF CHILDREN IN SCHOOL-DAY, 5-DAY/WEEK PROGRAMS

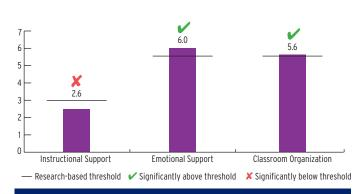


FEDERAL FUNDING

	FUNDING
Total Federal Funding	\$237,308,066
Early Head Start Funding	\$60,935,000
Head Start Funding	\$176,373,066

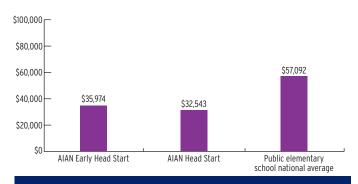
QUALITY

CLASSROOM QUALITY SCORES



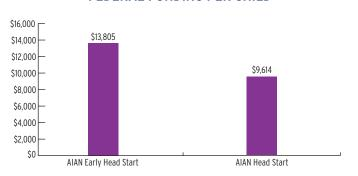
TEACHER SALARY

AVERAGE SALARY OF TEACHERS WITH A BA DEGREE



FUNDING

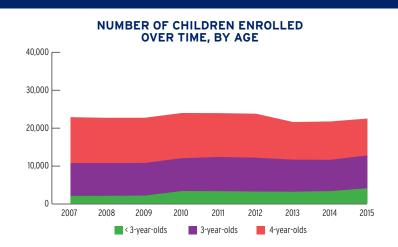
FEDERAL FUNDING PER CHILD



AMERICAN INDIAN AND ALASKA NATIVE Head Start & Early Head Start

ENROLLMENT

	TOTAL	EARLY HEAD START	HEAD Start
Total Funded Enrollment	22,760	4,414	18,346
Federally Funded	22,760	4,414	18,346
State Supplemental	0	0	0
MIECHV Funded	0	0	0
Cumulative Enrollment	23,344	4,670	19,674
In Center-Based Child Care Partner	191	55	136

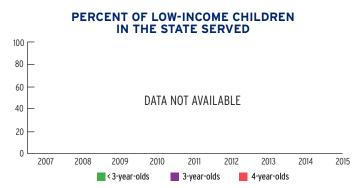


PERCENT OF CHILDREN IN THE STATE SERVED DATA NOT AVAILABLE

3-year-olds

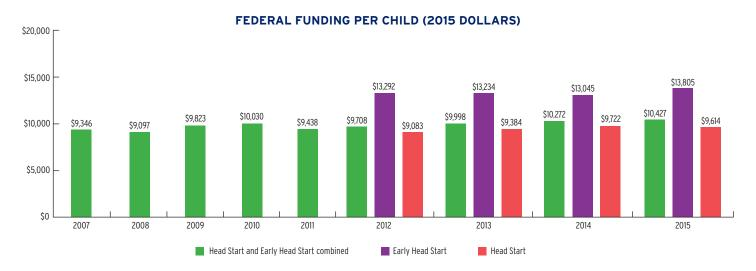
4-year-olds

< 3-year-olds</p>



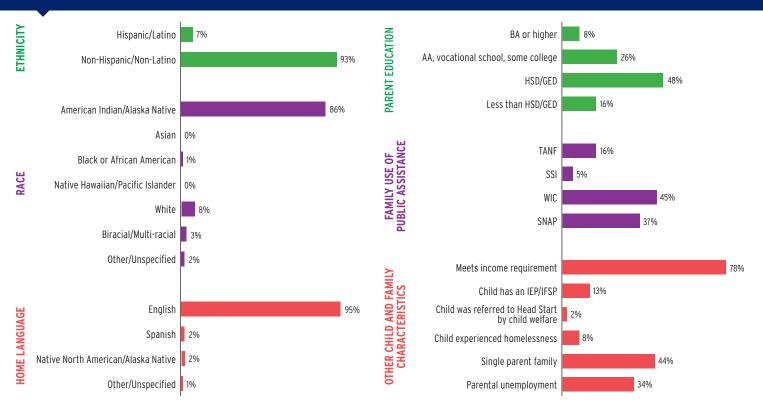
FUNDING

	TOTAL	EARLY HEAD START	HEAD START
Total Funding	\$237,308,066	\$60,935,000	\$176,373,066
American Indian/Alaska Native Head Start Funding	\$237,308,066	\$60,935,000	\$176,373,066
Head Start State Supplemental Funding	\$0	\$0	\$0

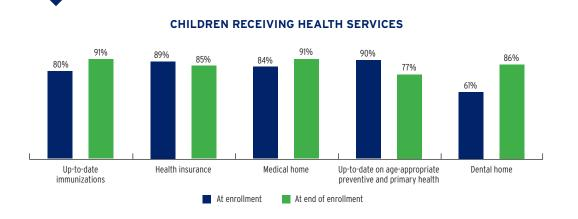


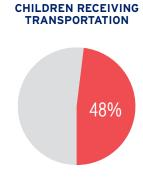
AMERICAN INDIAN AND ALASKA NATIVE Head Start & Early Head Start

CHILD AND FAMILY CHARACTERISTICS

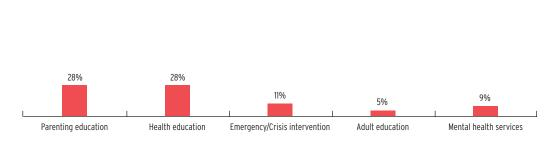


SUPPORT SERVICES

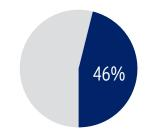








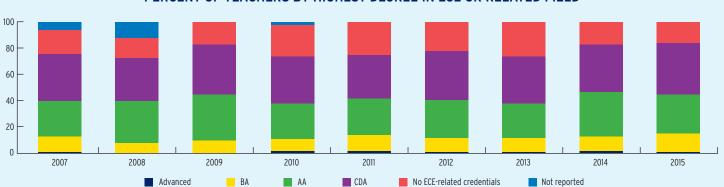
FAMILIES RECEIVING AT LEAST ONE SUPPORT SERVICE



AMERICAN INDIAN AND ALASKA NATIVE Early Head Start

EARLY HEAD START STAFF

PERCENT OF TEACHERS BY HIGHEST DEGREE IN ECE OR RELATED FIELD



AVERAGE TEACHER SALARY

All assistant teachers \$22,681 All teachers \$27,607 Teachers with a CDA \$24,370 or no ECE credentials Teachers with an AA \$28,524 Teachers with a

BA or higher

Public elementary

school teacher

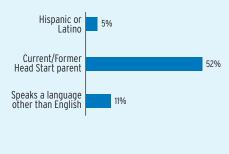
\$35,974

Difference

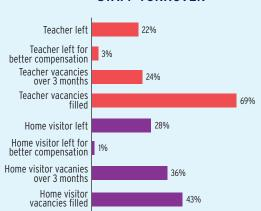
\$21,118

\$57,092

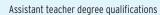
STAFF CHARACTERISTICS



STAFF TURNOVER



ADDITIONAL STAFF QUALIFICATIONS





Home visitor degree qualifications



ECD management degree qualifications



STAFF DEMOGRAPHIC CHARACTERISTICS





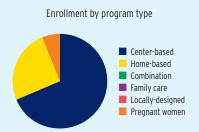
Other/Unspecified

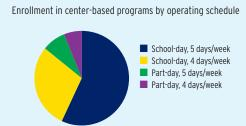
Staff race

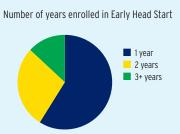
AMERICAN INDIAN AND ALASKA NATIVE Early Head Start

TYPE AND DURATION OF EARLY HEAD START SERVICES

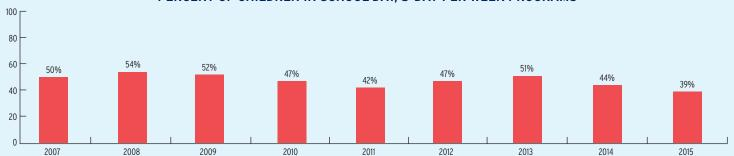
PROGRAM TYPE AND DURATION



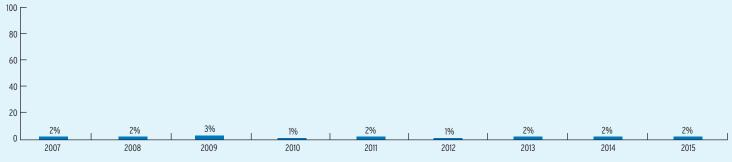




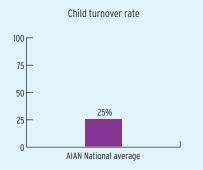
PERCENT OF CHILDREN IN SCHOOL-DAY, 5-DAY PER WEEK PROGRAMS

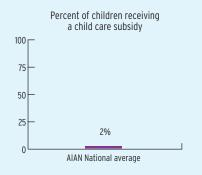


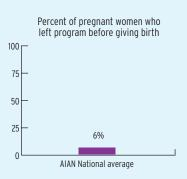
PERCENT OF CHILDREN IN CHILD CARE PARTNERSHIPS



ADDITIONAL TYPE AND DURATION INFORMATION

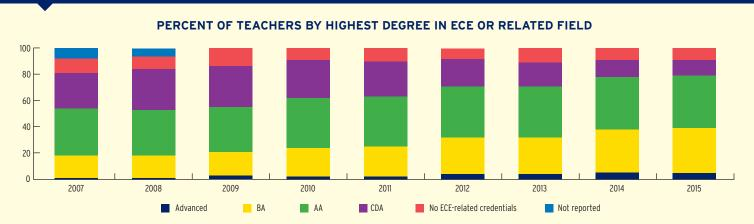


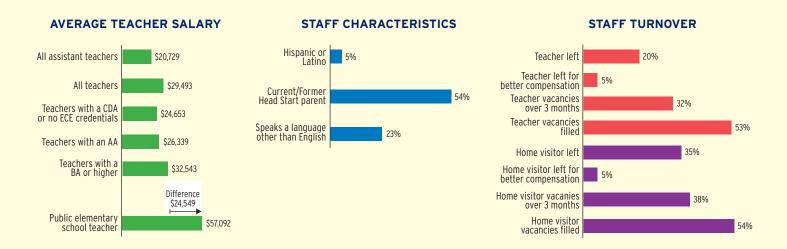




AMERICAN INDIAN AND ALASKA NATIVE Head Start

HEAD START STAFF

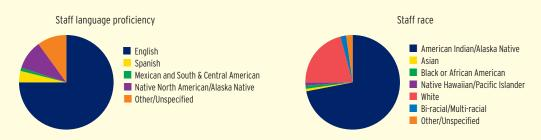




ADDITIONAL STAFF QUALIFICATIONS



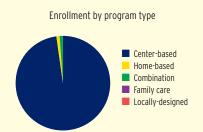
STAFF DEMOGRAPHIC CHARACTERISTICS

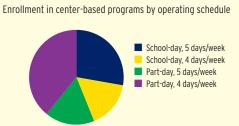


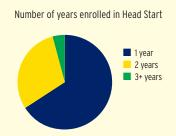
AMERICAN INDIAN AND ALASKA NATIVE Head Start

TYPE AND DURATION OF HEAD START SERVICES

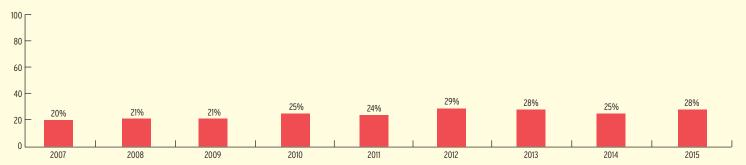
PROGRAM TYPE AND DURATION







PERCENT OF CHILDREN IN SCHOOL-DAY, 5-DAY PER WEEK PROGRAMS



ADDITIONAL TYPE AND DURATION INFORMATION

