

# The State of Preschool 2019

#### STATE PRESCHOOL YEARBOOK

The National Institute for Early Education Research





#### THE STATE OF PRESCHOOL 2019

STATE PRESCHOOL YEARBOOK

© 2020 National Institute for Early Education Research

By Allison H. Friedman-Krauss, Ph.D. W. Steven Barnett, Ph.D. Karin A. Garver, M.A. Katherine S. Hodges, M.A. G.G. Weisenfeld, Ed.D. Beth Ann Gardiner, M.S.Ed ACKNOWLEDGEMENTS—The opinions expressed in this report are solely those of the authors. We wish to thank the Heising-Simons Foundation for supporting data collection and the development, production, and dissemination of this publication. Established in 2007 by husband and wife Mark Heising and Elizabeth (Liz) Simons, The Heising-Simons Foundation is dedicated to advancing sustainable solutions in the environment, supporting groundbreaking research in science, and enhancing the education of the nation's youngest learners. Finally, the authors would like to extend our thanks to Sandy Ogilvie and Ernest Landante Jr. for their assistance on this report.

This publication is a product of the National Institute for Early Education Research (NIEER), a unit of the Graduate School of Education at Rutgers, The State University of New Jersey. NIEER supports early childhood education policy by providing objective, nonpartisan information based on research.



NATIONAL INSTITUTE FOR EARLY EDUCATION RESEARCH



## Table of Contents

Executive Summary	5
National Overview	
Enrollment	
Policies Related to Program Quality	
Resources	
Special Report: State Preschool Administration	
What Qualifies as a State Preschool Program?	
Roadmap to the State Profile Pages	
Guide to State Profiles	
Glossary of Abbreviations	
State Profiles	
Alabama	
Alaska	
Arizona	
Arkansas	
California	
Colorado	
Connecticut	
Delaware	
District of Columbia	
Florida	
Georgia	
Hawaii	
ldaho	
Illinois	
Indiana	
lowa	
Kansas	
Kentucky	
Louisiana	
Maine	
Maryland	
Massachusetts	
Michigan	
Minnesota	
Mississippi	

Missouri	
Montana	
Nebraska	
Nevada	
New Hampshire	
New Jersey	
New Mexico	
New York	
North Carolina	
North Dakota	
Ohio	
Oklahoma	
Oregon	
Pennsylvania	
Rhode Island	
South Carolina	
South Dakota	
Tennessee	
Texas	
Utah	
Vermont	
Virginia	
Washington	
West Virginia	
Wisconsin	
Wyoming	
American Samoa	
Commonwealth of the Northern Mariana Islands	
Guam	
Palau	
Puerto Rico	
Virgin Islands	
thodology	
pendices Table of Contents	

#### VISIT OUR WEBSITE FOR ACCESS TO ALL DATA WWW.NIEER.ORG/YEARBOOK

### Executive Summary



#### ALL TOGETHER NOW: BIPARTISAN PROGRESS AMID THE COVID-19 CRISIS

As we write, America is focused on the nation's responses to COVID-19. This virus has created considerable uncertainty about the remainder of this school year, the next school year, and beyond. Federal, state, and local government responses should be informed by understanding current policies and their history, including the effects of the last major economic crisis, the Great Recession, on America's state-funded preschool programs.

The 17th edition of *The State of Preschool*, the National Institute for Early Education Research's (NIEER) report on our annual survey of state preschool policies, provides government policymakers valuable information for planning short- and long-term responses to the crisis. The report includes information for every state on child enrollment, resources (including staffing and funding), and quality standards. It also provides information on where children are served, operating schedules, and other program features relevant to planning the education of children in a post-COVID-19 world.

#### **OVERVIEW**

State-funded pre-K is an increasingly important part of public education. These programs support early learning and development to better prepare children to succeed in the primary grades and to reduce achievement gaps that emerge well before kindergarten. They also serve the child care needs of some children and families. Many state-funded preschool programs rely on mixed delivery systems of public and private programs, including Head Start, to facilitate integration with child care.

Since NIEER's first survey in 2002, state-funded pre-K has changed markedly, though year-to-year change has been slow and uneven. States have added more than 930,000 seats, the vast majority of these at age 4. Enrollment of 4-year-olds has expanded by 20 percentage points to 34%. Enrollment of 3-year-olds increased only three percentage points to six percent. More states fund preschool than in 2002. State financial investments in preschool have more than doubled since 2002 when adjusted for inflation. Quality standards have generally improved.

#### CHALLENGES, IMMEDIATE AND LONG TERM

Progress in recent years has been slow, and states face remarkable challenges to reach even modest goals. Whether a state seeks to ensure all children in poverty are served or to serve all children, most must dramatically increase expansion rates to reach these goals.

Nationally, about 40% of children in families with annual incomes below \$10,000 still do not attend any center-based program prior to kindergarten, which is stunning because these children are eligible for the federal Head Start program as well as pre-K programs in states where offered. Participation rates are not much higher for children in low and moderate income families.

Unless states greatly accelerate their efforts, it will be centuries before the United States reaches levels of preschool attendance now common in other high income nations. Although some states serve most or all 4-year-old children, most do not. There is far more to be done to reach 3-year-olds, who are largely unserved except by a very few states.

The challenge for states is not limited to increasing enrollment. They must also provide quality pre-K education at a level that produces meaningful impacts on learning and development. This level of quality is not present in many state pre-K programs (nor in many Head Start programs).

The long-term challenge is made more daunting by the economic stress and uncertainty from COVID-19. We do not yet know if the economic downturn will be as bad as the Great Recession, but it is quite possible. We must learn from that experience. Despite federal intervention, the Great Recession hurt state budgets and seriously damaged pre-K. This damage, possibly delayed by the federal stimulus, was protracted.

#### LESSONS FROM THE PAST

Clear lessons on how we should respond to the current crisis can be drawn from the historical data on pre-K:

- The Great Recession officially ended in June 2009, but it was not until the 2010-2011 school year that inflation-adjusted pre-K funding per child nationally began to fall. Real spending declined more the following year.
- In 2012-2013, states cut pre-K enrollment as real spending continued to fall. As spending declined, so did program quality standards.
- The impact of these cuts remains today. Despite a brief upturn, pre-K's long-term growth rate remains lower than before the Great Recession. Some states had not fully reversed their quality standards reductions by 2018-2019.
- Decreases in pre-K enrollment, quality standards, and funding are not rapidly reversed and can permanently hinder progress.



Even if the current economic crisis is short, its impact on state funding for pre-K—a discretionary program with a small constituency in most states—will be persistent. Unlike K–12 education programs, which reach the entire eligible population, state pre-K programs must receive extra support to ensure they can continue to expand even in difficult times. The danger is not just that children will miss out now, but that long-term progress will be permanently stunted.

This leads us to five policy recommendations.

#### POLICY RECOMMENDATIONS

- 1. <u>The federal government should provide states with dedicated funding to stabilize and expand preschool programs while</u> <u>maintaining or enhancing enrollment and quality</u>. The goal is to support states' continued progress despite anticipated lower state revenues and unexpected costs associated with COVID-19.
- 2. Improve coordination of Head Start and state pre-K policy to better serve preschoolers living in poverty. As Head Start programs shift funding to serve more infants and toddlers, its enrollment of 3- and 4-year-olds has fallen to the lowest level in decades. This shift may explain why so many preschoolers living in poverty remain unserved despite the expansion of state-funded pre-K. Federal approval of shifts in Head Start funding and enrollment should not empty seats for 3- and 4-year-olds as fast or faster than states can make seats available. Federal and state policymakers should coordinate their policies to serve all preschoolers in poverty while expanding services for children under age three. Our proposed new federal funding would support expanded pre-K programs for all children under age five.
- 3. <u>Make funds available to state pre-K programs for developing rapid response plans to the current crisis and long-term</u> <u>plans for its lasting consequences</u>. The federal government should permit the 26 states awarded the recent Preschool Development Grant Birth through Five award (PDG B–5) to redirect those funds for immediate and long-term planning projects. Other states will need to reallocate resources or draw on partners in other sectors to plan. The federal Administration for Children and Families should offer technical and financial support to states to coordinate planning between state-funded pre-K programs, child care, and Head Start.
- 4. State pre-K programs must rapidly develop new policies to provide emergency services and educate young children remotely for the remainder of this school year and for the coming summer and fall. Any proposed changes to pre-K standards in response to the current crisis should either (a) apply strictly to services for children at home due to building closures or (b) be time-limited waivers with a specific expiration date. Time-limited waivers will help avoid the mistake made during the Great Recession when policymakers loosened standards on pre-K programs. Eventually and without justification, the lower standards became permanent in some cases. Looking to the summer and fall, states must anticipate the increased numbers of children who will be eligible for income-tested programs due to the economic downturn.
- 5. Each state should develop long-term plans that incorporate a definitive timeline and realistic funding estimates for a high-quality pre-K program that provides access to all children. More important than the timeline's length is setting the timeline. States may debate whether access should be free for all children, like K–12, or subject to an income-eligibility limit. However, no state has accomplished universal enrollment using an income-tested approach. Providing a high-quality program will require a combination of (a) high standards for learning and teaching and (b) support for continuous improvement of practice to meet those standards.





#### **A BIPARTISAN HOPE**

We are hopeful future progress will be greater than past—despite the current challenges—because our survey finds state funded preschool is highly bipartisan. In today's political climate bipartisan issues are few and far between, but support for preschool comes from both sides of the aisle. States that have emerged as preschool leaders are as likely to be "Red" as they are to be "Blue." Take Alabama and New Jersey as examples. These states have very different political leanings, yet both are leaders in providing high-quality preschool. In Alabama, a "Red" state, support for preschool is strong among state leaders, their preschool program meets all 10 of NIEER's quality standards benchmarks, and enrollment has expanded by 28 percentage points since 2002. In New Jersey, a "Blue" state, high-quality preschool is mandated by a court decision. Per child spending for preschool in New Jersey tops all other states, and there is bipartisan support for preschool expansion.

Taking a closer look at leaders in preschool access, spending, and quality standards, "Red" states and "Blue" states come out on top, though leaders vary by indicator. As shown in Figure 1, the leading states in preschool access for 4-year-olds vary across the political spectrum. The top 10 include "liberal" District of Columbia, Vermont, and New York and "conservative" Oklahoma, Georgia, West Virginia, and Texas. Seven of the top states for 4-year-old access currently have Republican governors. States in the top 10 for serving 3-year-olds are more likely to be "Blue" but four currently have Republican governors.

#### FIGURE 1: TOP STATES FOR STATE PRESCHOOL ACCESS ARE BOTH "RED" AND "BLUE"

TOP 10 STATES FOR 4-YEAR-OLD ACCESS State Percent served				
1. District of Columbia	87%			
2. Vermont	78%			
3. Oklahoma	76%			
4. Florida	75%			
5. Wisconsin	72%			
6. Iowa	66%			
7. Georgia	60%			
8. West Virginia	59%			
9. New York	54%			
10. Texas	49%			

TOP 10 STATES FOR 3-YEAR-OLD ACCESS

State	Fercent served
1. District of Columbia	71%
2. Vermont	65%
3. Illinois	22%
4. New Jersey	20%
5. Arkansas	18%
6. Massachusetts	16%
7. Nebraska	15%
8. California	12%
9. Pennsylvania	10%
10. Connecticut	9%

Note: States are color coded based on political ideology from a 2018 Gallop Poll. Red = Conservative, Blue = Liberal, Purple = Average. Data retrieved from: <u>https://news.gallup.com/poll/247016/conservatives-greatly-outnumber-liberals-states.aspx</u>

As shown in Figure 2, funding per child is similarly bi-partisan and non-ideological, though there are political differences regarding state versus local share. Eight of the top 10 for state government spending per child are "Blue" states. However, when we examine "all-reported" spending, which includes local, state, and federal dollars for pre-K, six of the top 10 states are "Red."

#### FIGURE 2: TOP STATES FOR STATE PRESCHOOL SPENDING PER CHILD ARE BOTH "RED" AND "BLUE"

TOP 10 STATES SPENDING PER CH State			ES FOR "ALL REPORTED" PER CHILD ENROLLED Percent served
1. District of Columbia	\$18,669	1. District of Columb	via \$19,710
2. New Jersey	\$13,172	2. New Jersey	\$13,502
3. Oregon	\$9,820	3. Rhode Island	\$11,784
4. Washington	\$8,969	4. West Virginia	\$11,052
5. Connecticut	\$8,786	5. Oregon	\$9,820
6. Montana	\$8,492	6. Montana	\$9,633
7. California	\$8,253	7. Mississippi	\$9,468
8. West Virginia	\$7,316	8. Arkansas	\$9,332
9. Delaware	\$7,277	9. North Carolina	\$9,162
10. Hawaii	\$7,208	10. Oklahoma	\$9,096

Note: States are color coded based on political ideology from a 2018 Gallop Poll. Red = Conservative, Blue = Liberal. Data retrieved from: https://news.gallup.com/poll/247016/ conservatives-greatly-outnumber-liberals-states.aspx

Both conservative and liberal states are leaders in setting policies that meet NIEER's minimum benchmarks for quality standards (See Figure 3). The four states, Alabama, Michigan, Mississippi, and Rhode Island, that meet all 10 quality standards benchmarks are evenly split between Republican and Democratic governors and include two "Red" states. The states that meet 9 benchmarks are a mix of conservative and liberal, with Democrats and Republicans both represented in their governor's offices.

#### FIGURE 3: STATES LEADING IN PRESCHOOL QUALITY STANDARDS ARE BOTH "RED" AND "BLUE"

#### LEADERS IN POLICIES TO SUPPORT HIGH QUALITY PRESCHOOL

States meeting all 10 quality standards benchmarks

States meeting 9 of 10 quality standards benchmarks

Alabama
Michigan
Mississippi
Rhode Island

Delaware
Maine
New Mexico
Oklahoma
West Virginia

Note: States are color coded based on political ideology from a 2018 Gallop Poll. Red = Conservative, Blue = Liberal, Purple = Average. Data retrieved from: https://news.gallup.com/ poll/247016/conservatives-greatly-outnumber-liberals-states.aspx

#### WHAT'S NEW?

#### RESOURCES

- Total state funding for preschool programs surpassed \$8.75 billion across the 44 states and D.C.\* that offered preschool during the 2018-2019 school year, an increase of \$301 million (or 3.6%) from 2017-2018, adjusted for inflation. Though state investments in preschool continued to climb this year, the increase was small compared to high growth years.
- Average state funding per child was \$5,374 in 2018-2019. Like last year, there was a small increase (\$183) in nominal state spending per child, however, spending per child was essentially flat after adjusting for inflation.
- Ten states reported an inflation-adjusted increase in total state spending of more than \$10 million. Two states increased their inflation-adjusted preschool spending by more than 50%.
- Seventeen states increased spending per child (inflation-adjusted). However, unlike prior years, no state increased per child spending by more than \$1,000.
- All-reported spending, which includes local and state dollars to the extent states can report it, topped \$10 billion for the first time. All-reported spending per child was \$6,188.
- Sixteen of the 18 states awarded 2014 competitive federal Preschool Development Grants (PDG) used almost \$218 million of those funds to support preschool enrollment in 2018-2019. Approximately 53% of federal PDG funds supported increased enrollment or quality enhancements in state preschool. The remaining funds supported children in other preschool programs.

#### **ENROLLMENT**

- States enrolled almost 1.63 million children in state-funded preschool, including almost 1.38 million 4-year-olds, which is just over one-third of all 4-year-olds in the country. Enrollment of 3-year-olds was just 239,000, which is not even six percent of 3-year-olds.
- More than 23,000 four-year-olds enrolled in state-funded preschool were supported either entirely or partially by federal PDG funds.
- Enrollment in state-funded preschool nationwide increased by only 43,286 four-year-olds and only 12,064 three-year-olds from 2017-2018. The increase in 4-year-olds was slightly higher than last year's but only represents a three percent increase in enrollment of 4-year-olds. The increase in 3-year-olds was smaller than last year's increase.
- Thirteen states increased enrollment of 3- and 4-year-olds by more than 1,000 while 12 states decreased enrollment of 3- and 4-year-olds.
- Once again, just 10 states served nearly 50% or more of 4-year-olds. Five states served more than 70% of 4-year-olds. Only D.C. and Vermont served more than 50% (and even 25%) of 3-year-olds.
- Across all public programs—preschool general and special education plus federal- and state-funded Head Start— 44% of 4-year-olds and 17% of 3-year-olds were served. This shows virtually no progress in several years.

#### QUALITY

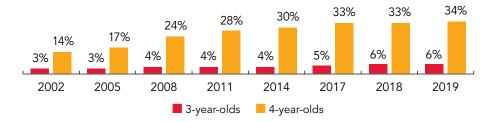
- For the fourth year, NIEER assessed state preschool policies using an updated set of minimum quality standards benchmarks that focus on process quality and reflect research on effective early childhood education. Like last year, we report on only these new quality standards benchmarks.
- Mississippi joined Alabama, Michigan, and Rhode Island as the only states to meet all 10 of NIEER's benchmarks for minimum state preschool quality standards.
- Seven state-funded preschool programs gained one quality standards benchmark as a result of policy changes: Delaware, Hawaii, Mississippi, and the Missouri Preschool Program all met the Staff Professional Development benchmark for the first time in 2018-2019. Kentucky, Tennessee, and Virginia all newly met the Continuous Quality Improvement System benchmark.
- Twelve programs met fewer than half of the quality standards benchmarks, including programs in the three largest states, which also serve the most children in their preschool programs—32% of all children enrolled in state-funded preschool.

<sup>\*</sup>Consistent with U.S. government statistical reporting practices, the District of Columbia will be referred to as a "state" throughout this report. Hence, we report 45 "states" providing state-funded preschool.

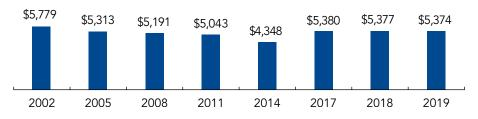
#### **IMPORTANT DEVELOPMENTS**

- In 2018-2019, Missouri began supporting a second state-funded preschool program. For the first time school districts could use Foundation Formula funding to support preschool. This program served 3,680 4-year-olds (five percent) and 713 3-year-olds (one percent) and met five quality standards benchmarks. State funding for the program was just over \$14 million.
- This year, NIEER included a supplemental survey about state preschool administration.
- The vast majority of state preschool programs (51 of 63) are administered at least partially by the State Education Agency (SEA), and over 96% of state agencies with oversight of public preschool reported having staff with expertise in child development.
- The state agencies administering publicly funded preschool programs often share oversight with local education agencies (LEAs), especially in the management of programmatic and fiscal matters. Oversight of child assessments is left almost entirely up to LEAs.
- Sixteen of the 18 states that were awarded a 2014 PDG used PDG funds to support preschool enrollment during the 2018-2019 school year. Alabama used state funding to support previous PDG slots, and also expanded enrollment. Rhode Island used carryover PDG for professional development. A total of almost \$218 million was used to support 37,153 income-eligible 4-year-olds and to raise preschool quality. About 53% of that funding was used to support more than 23,000 4-year-olds enrolled in state-funded preschool. PDG has substantially increased preschool enrollment in many states. As PDG funding will not be available to support preschool enrollment in 2019-2020, it remains to be seen if and how states will maintain access and quality. At the time of data collection, 14 states reported having a plan to sustain PDG funding and enrollment through other means once their 2014 PDG award ran out.
- In December 2019, 20 states were awarded a three-year renewal PDG Birth through Five award (PGD B–5). The single year amounts ranged from \$3.7 million to \$13.4 million. An additional three states and three territories were awarded initial planning grants ranging from \$1 million to almost \$10 million to complete a needs assessment and strategic plan. Unlike the 2014 initial PDG awards, PDG B–5 awards are not intended to fund increased enrollment in preschool.

#### PERCENT OF U.S. POPULATION ENROLLED IN STATE-FUNDED PRESCHOOL



#### AVERAGE STATE SPENDING PER CHILD ENROLLED (2019 DOLLARS)



#### TABLE 1: STATE RANKINGS AND QUALITY CHECKLIST SUMS

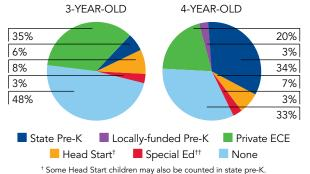
STATE	Access for 4-Year-Olds Rank	Access for 3-Year-Olds Rank	Resources Rank Based on State Spending	Resources Rank Based on All Reported Spending	Quality Standards Checklist Sum (Maximum of 10)	
Alabama	19	None Served	21	28	10	
Alaska	37	21	19	32	1	
Arizona	43	24	29	36	3	
Arkansas	17	5	18	8	8	
California	15	8	7	16	4.7	
Colorado	28	12	39	35	4	
Connecticut *	21	10	5	12	5	
Delaware	41	22	9	19	9	
District of Columbia	1	1	1	1	4	
Florida	4	None Served	42	43	2	
Georgia	7	None Served	26	34	8	
Hawaii	44	None Served	10	20	8	
Illinois	20	3	24	31	8	
lowa	6	19	36	39	7.9	
Kansas	26	23	43	44	4	
Kentucky	25	11	22	14	8	
Louisiana	22	None Served	25	33	7.9	
Maine	12	None Served	33	17	9	
Maryland	14	17	28	15	7	
Massachusetts	24	6	40	40	5.2	
Michigan	18	None Served	14	23	10	
Minnesota*	34	28	15	24	5.4	
Mississippi	42	None Served	41	7	10	
Missouri	39	26	37	41	5.9	
Montana	45	32	6	6	6	
Nebraska	16	7	44	13	8	
Nevada	40	None Served	32	22	7	
New Jersey	23	4	2	2	8	
New Mexico	13	18	17	30	9	
New York	9	25	13	21	7	
North Carolina	27	None Served	20	9	8	
North Dakota	36	None Served	45	45	2	
Ohio	33	27	30	37	5	
Oklahoma	3	20	27	10	9	
Oregon	32	14	3	5	7.5	
Pennsylvania *	30	9	16	25	6.6	
Rhode Island	35	None Served	12	3	10	
		30	38		7	
South Carolina	11			42		
Tennessee	29	31	23	27	8	
Texas	10	13	34	38	3	
Vermont	2	2	11	18	7	
Virginia	31	None Served	31	26	6	
Washington	38	16	4	11	8	
West Virginia	8	15	8	4	9	
Wisconsin *	5	29	35	29	3	
Idaho	No program	No program	No program	No program	No program	
Indiana	No program	No program	No program	No program	No program	
New Hampshire	No program	No program	No program	No program	No program	
South Dakota	No program	No program	No program	No program	No program	
Utah	No program	No program	No program	No program	No program	

\* At least one program in these states did not break down total enrollment figures into specific numbers of 3- and 4-year-olds served. As a result, enrollment by single year of age was estimated.

#### NATIONAL ACCESS

Total state pre-K enrollment, all ages1,629,804 <sup>1</sup>
State-funded preschool programs
Income requirement
Minimum hours of operation
Operating schedule1 full calendar year; 44 school/ academic year; 17 determined locally
Special education enrollment, ages 3 and 4477,714
Federally funded Head Start enrollment, ages 3 and 4668,059 $^{\scriptscriptstyle 3}$
State-funded Head Start enrollment, ages 3 and 417,083 $^{\scriptscriptstyle 4}$

#### PERCENT OF POPULATION ENROLLED IN ECE



<sup>17</sup> Estimates children in special education not also enrolled in state pre-K or Head Start.

OF THE 62 STATE-FUNDED

#### NATIONAL QUALITY STANDARDS CHECKLIST SUMMARY

POLICY	BENCHMARK	PRE-K INITIATIVES, NUMBER MEETING BENCHMARK
Early learning & development standards	Comprehensive, aligned, supported, culturally sensitive	58
Curriculum supports	Approval process & supports	57
Teacher degree	ВА	37
Teacher specialized training	Specializing in pre-K	51
Assistant teacher degree	CDA or equivalent	17
Staff professional development	For teachers & assistants: At least 15 hours/ year; Individual PD plans; Coaching	13
Maximum class size	20 or lower	46
Staff-child ratio	1:10 or better	50
Screening & referral	Vision, hearing & health screenings; & referral	39
Continuous quality improvement system	Structured classroom observations; Data used for program improvement	39

For more information about the benchmarks, see the Executive Summary and Roadmap to State Profile Pages.

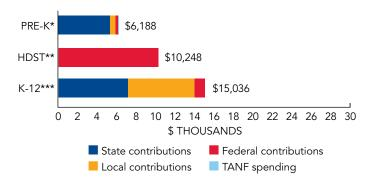
#### NATIONAL RESOURCES

Total state pre-K spending	\$8,750,666,956⁵
Local match required?14 state progra	ms require a local match
State Head Start spending	\$171,787,8916
State spending per child enrolled	\$5,374 <sup>5</sup>
All reported spending per child enrolled*	\$6,188

 Pre-K programs may receive additional funds from federal or local sources that are not included in this figure.

\*\* Head Start per-child spending includes funding only for 3- and 4-year-olds.

\*\*\* K-12 expenditures include capital spending as well as current operating expenditures.



#### SPENDING PER CHILD ENROLLED

<sup>1</sup> Throughout this report, the District of Columbia is included like a state, resulting in a list of 45 states for rankings. In 2015-2016, Guam began offering a "state"-funded pre-K program but is not included in totals or rankings in this report.

<sup>2</sup> NIEER's definitions of hours of operation are as follows: part-day programs serve children for fewer than 4 hours per day; school-day programs serve children at least 4 hours per day but fewer than 6.5 hours per day; and extended-day programs serve children for 6.5 or more hours per day. Some programs offer multiple hours of operation but only the minimum one is listed here.
<sup>3</sup> The enrollment figures for federal Head Start include children enrolled in the program in all 50 states, D.C., and the U.S. territories, as well as enrollment in the Migrant & Seasonal and American

Indiana/Native Alaskan programs. These numbers do not include children funded by state match.

<sup>4</sup> This figure is based on the Head Start enrollment supported by state match as reported by ACF and additional information from surveys of state supplemental Head Start programs. This figure includes 16,191 children who attended programs that were considered to be state-funded preschool programs and are also included in the state-funded preschool enrollment total.
 <sup>5</sup> This figure included federal TANF funds directed toward preschool at states' discretion.

<sup>6</sup> This figure includes \$150,990,615 also included in the total state pre-K spending.

## National Overview

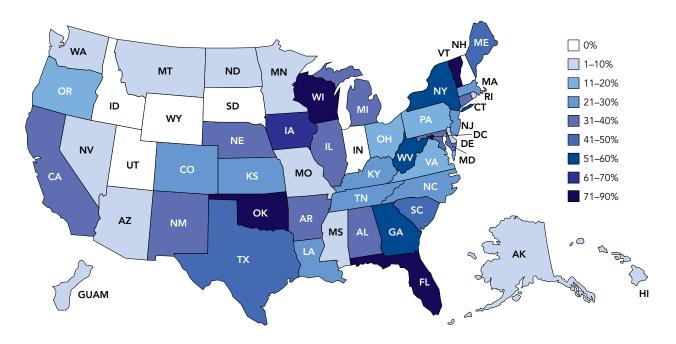
#### ENROLLMENT: SLOW AND STEADY ISN'T WINNING ANY RACE

State-funded preschool served 1,629,804 children during the 2018-2019 school year. The vast majority—85% or 1,375,961 were 4-year-olds as state-funded preschool continues to be a program predominantly for 4-year-old children. Table 2 reports the number and percentage of the population of 3- and 4-year-olds enrolled by state, and nationally. Nationwide, 34% of 4-year-olds and 5.9% of 3-year-olds were enrolled in state-funded preschool in 2018-2019.

Total enrollment in state-funded preschool continued to grow at a snail's pace. States added only 43,286 four-year-olds, a 0.9 percentage point increase, since 2017-2018. Progress was slower for 3-year-olds as states added only 12,064 three-year-olds, a 0.3 percentage point increase over the previous year. Compared to changes seen the prior year, slightly more 4-year-olds but fewer 3-year-olds were added. As 16 states used PDG funding to support enrollment of 4-year-olds, it remains to be seen how support for enrollment will change in the 2019-2020 when this funding is no longer available.

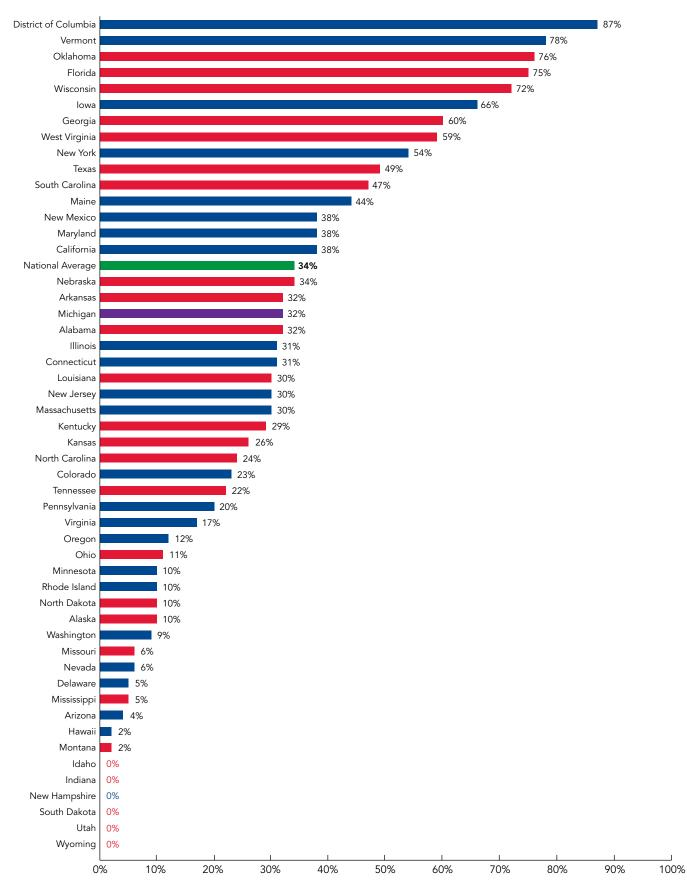
However, some states stood out. Thirteen states added more than 1,000 three- and four-year-olds, including Missouri where an additional 3,345 children were enrolled statewide as districts were able to use Foundation Formula funding for preschool. Three states added more than 5,000 children to state-funded preschool in 2018-2019: Pennsylvania added more than 13,000 children, Texas added more than 7,000, and Illinois added more than 6,000. Two states decreased enrollment by more than 1,000 children. Table 3 reports the changes in the number and percent of children served from the first year NIEER started tracking state preschool enrollment (2001-2002) and from last year (2017-2018).

State-funded preschool enrollment varies widely across states. D.C. continues to rank first in access for both 3- and 4-yearolds, serving 87% of 4-year-olds and 71% of 3-year-olds. Four other states (Vermont, Oklahoma, Florida, and Wisconsin) served more than 70% of 4-year-olds. And another five states served about half or more of 4-year-olds (Iowa, Georgia, West Virginia, New York, and Texas). Conversely, 11 states served less than ten percent of 4-year-olds in state-funded preschool (Rhode Island, North Dakota, Alaska, Washington, Missouri, Nevada, Delaware, Mississippi, Arizona, Hawaii, and Montana). Six states did not operate a preschool program in 2018-2019 that met NIEER's definition of a state-funded preschool program used in this report. After only two years, Montana's preschool program ended after the 2018-2019 school year. Figure 4 displays a map of the percent of 4-year-olds enrolled in state-funded preschool in each state. And Figure 5 shows the percent of 4-year-olds served by each state in descending order, color coded based on the state's majority party in the U.S. House of Representatives.



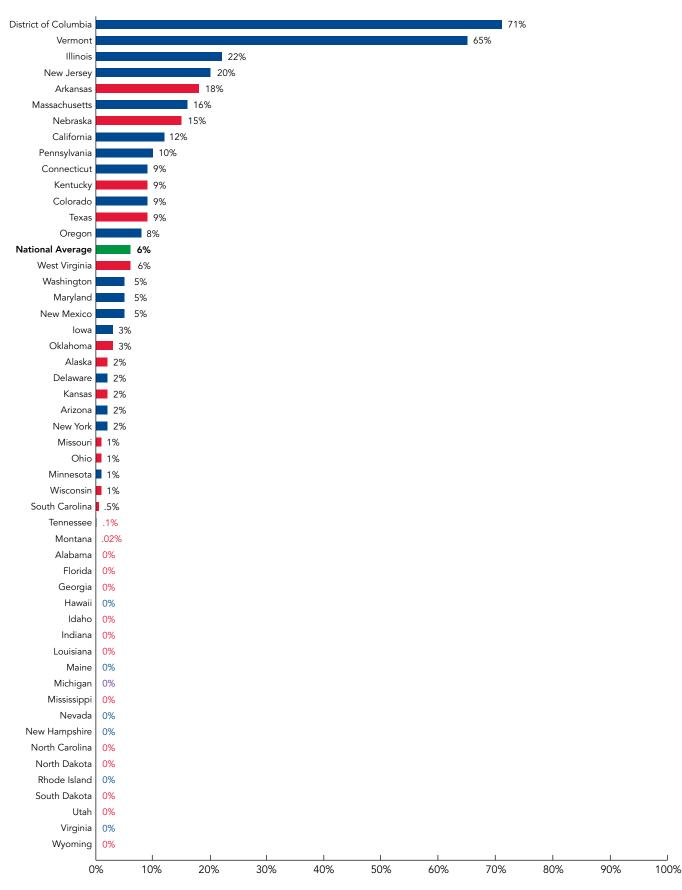
#### FIGURE 4: PERCENT OF 4-YEAR-OLDS SERVED IN STATE PRESCHOOL VARIES WIDELY

#### FIGURE 5: VARIATION IN PERCENT OF 4-YEAR-OLDS ENROLLED IN EACH STATE



Note: Colors reflect the state's majority party in the U.S. House of Representatives. Michigan's house delegation is evenly split between Republican and Democrats.

#### FIGURE 6: VARIATION IN PERCENT OF 3-YEAR-OLDS ENROLLED IN EACH STATE

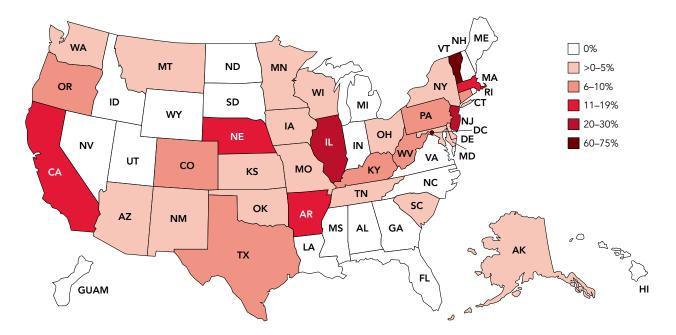


Note: Colors reflect the state's majority party in the U.S. House of Representatives. Michigan's house delegation is evenly split between Republican and Democrats.

Enrollment of 3-year-olds in state-funded preschool continues to disappoint. In 2018-2019, only 5.9% of 3-year-olds nationwide were enrolled in state-funded preschool. This is an increase of only 3.2 percentage points since 2001-2002 (compared to 4-year-old enrollment which increased by 20 percentage points over the same time period). Only 32 states fund enrollment of 3-year-olds in state-funded preschool but some other states allow 3-year-olds to be served in state-funded preschool classrooms supported by other funding sources. D.C. and Vermont continue to be leaders in serving 3-year-olds, both serving more than 60% of 3-year-olds. Illinois and New Jersey are the only two other states to serve more than 20% of 3-year-olds. Figure 6 shows the percent of 3-year-olds served by each state in descending order, color coded based on the state's majority party in the U.S. House of Representatives. And Figure 7 displays a map of the percent of 3-year-olds enrolled in state-funded preschool in each state.

State funded-preschool is not the only early childhood education program serving 3- and 4-year-olds. Table 4 reports the number and percentage of 3- and 4-year-old children in each state served across state-funded preschool, preschool special education, and Head Start. To the extent possible, unduplicated counts are presented with children who are served by multiple programs counted only once. Across these three programs we estimate that, at most (because some duplication may still exist), 44% of children at age 4 and 17% of children at age 3 are served, showing almost no progress over the past few years. Twelve states serve more than half of 4-year-olds across these three programs, and four states serve more than 80% (D.C., Florida, Oklahoma, and Vermont). Only D.C. and Vermont serve more than 50% of 3-year-olds, both enrolling more than 70%.

Beyond state-funded preschool, preschool special education, and Head Start, 3- and 4-year-olds also attend city- or districtfunded preschool programs as well as private early childhood education programs. Although the *State of Preschool* report does not collect information on these programs, this year we used other data sources to estimate the percent of children nationally enrolled in these programs.<sup>1</sup> We estimate that overall approximately 50% of 3-year-olds were enrolled in centerbased preschool programs including 17% in state-funded preschool, special education, and Head Start and 35% in private programs. We also estimate that nearly 70% of 4-year-olds were enrolled in center-based preschool programs, including 44% in state-funded preschool, special education, and Head Start, 3% in city- or district-funded preschool, and 20% in private programs (See the pie charts on the National Profile Page).



#### FIGURE 7: PERCENT OF 3-YEAR-OLDS SERVED IN STATE PRESCHOOL LOW IN MOST STATES

#### STATE PRESCHOOL POLICIES RELATED TO PROGRAM QUALITY: BIGGER IS NOT ALWAYS BETTER

A primary goal of state-funded preschool education is to support the learning and development of young children as a means of improving the quality of their lives now and in the future. Research finds that preschool programs can accomplish this goal, but that doing so at scale has proven difficult.<sup>2</sup> Only high-quality preschool programs can be expected to produce large and lasting gains in outcomes such as achievement, educational attainment, personal and social behavior (e.g., reductions in crime), and adult health and economic productivity.<sup>3</sup>

NIEER has developed a set of 10 research-based preschool policy standards related to quality to help guide policymakers seeking to enhance and support high quality. To do this, we employed a process that business and government commonly use to design for success: "benchmarking" against acknowledged leaders. Benchmarking identifies common features of highly successful organizations as well as what differentiates them from the rest.

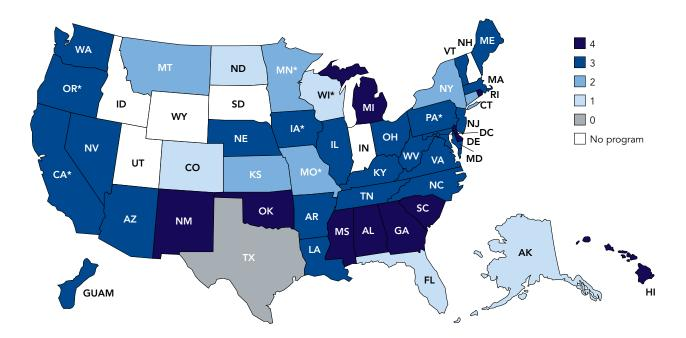
We began by identifying preschool programs that research has found to produce large, broad, and lasting improvements in children's learning and development.<sup>4</sup> Not surprisingly, the quality of a child's experiences in the classroom is a key to success. Public policies cannot directly control quality, but they can specify program features and state operations that support classroom quality. We identified 10 key features common to highly effective programs that can be determined by policy, and set "benchmarks" for policies related to those features.

Since NIEER first developed the benchmarks, both policies and research on program effectiveness have advanced. As the *Yearbook* has documented, most states have strengthened their preschool policies. All or nearly all states now meet several of the original benchmarks. In addition, the field has learned more about how program features contribute to quality and effectiveness at scale.<sup>5</sup> Based on progress and a review of the new evidence, we revised our benchmarks for state policy. The revised benchmarks place less emphasis on structural quality and monitoring, and more emphasis on a coherent system of continuous improvement for process quality. We believe these revisions are a shift in favor of policies better able to shape classroom experiences in ways that can strongly enhance learning and development.

The benchmarks provide a coherent set of minimum policies to support meaningful, persistent gains in learning and development that can enhance later educational and adult life achievement. Programs supported by these policies will be more likely to achieve their goals. However, the benchmarks cannot guarantee success, which depends on other factors including adequate funding and strong implementation of both policy and practice. Even the best policies can be undermined by lack of funding or inattention to full implementation. The benchmarks are described in detail in the Roadmap section on page 42, including an explanation of each benchmark, the evidence and reasoning behind it, and the criteria to meet it.

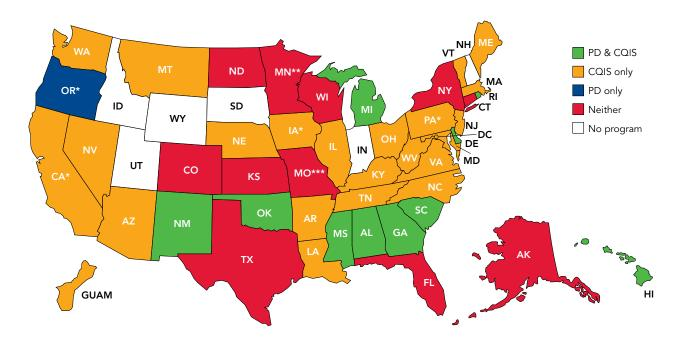


#### FIGURE 8: TEN STATES MEET ALL FOUR PROCESS-QUALITY FOCUSED QUALITY STANDARDS BENCHMARKS



\* These multi-program states have programs with different quality standards. Data displayed on the map reflect quality standards benchmarks in the largest program in the state.

#### FIGURE 9: TEN STATES MEET BOTH THE PROFESSIONAL DEVELOPMENT (PD) AND CONTINUOUS QUALITY IMPROVEMENT SYSTEM (CQIS) QUALITY STANDARDS BENCHMARKS



<sup>\*</sup> These multi-program states have programs with different quality standards regarding PD and CQIS. Data displayed on the map reflect quality standards benchmarks in the largest program in the state.

\*\* Minnesota's smaller program meets the PD benchmark, but not CQIS.

\*\*\* Missouri's smaller program meets both the PD and CQIS benchmarks.



The State of Preschool 2019 reports on 10 quality standards benchmarks that are viewed as the minimum for effective preschool education. Table 5 summarizes the quality standards benchmarks met by each program.

Four states met all ten of NIEER's quality standards benchmarks: Alabama, Michigan, Rhode Island, and Mississippi, who joined the list for the first time this year after newly meeting the Professional Development benchmark. Seven other programs met nine benchmarks (Delaware, Louisiana NSECD, Maine, Missouri Preschool Program, New Mexico, Oklahoma, and West Virginia). Only eight percent of children enrolled in state-funded preschool attend a program that meets 9 or 10 quality standards benchmarks.

Twelve programs met less than half of the quality standards benchmarks: Colorado, D.C., Kansas' two programs, and Pennsylvania K4 & SBPK met four; Arizona, California TK, Texas, and Wisconsin 4K met three; Florida and North Dakota met two; and Alaska only met one. Almost 40% of all children in state-funded preschool are served in these programs, raising concerns about quality of the programs attended by a large portion of young children. Children are much more likely to be served in state preschool programs meeting less than half of NIEER's quality standards benchmarks than programs meeting nearly all of them. The District of Columbia falls short because charter schools serving a substantial part of the population (more than 50%) are not required to follow the District's preschool standards.

Some progress was made towards improving policies to support quality preschool practices. Seven states enacted new policies that led to meeting additional NIEER quality standards benchmarks in 2018-2019. Four state-funded preschool programs (Delaware, Hawaii, Mississippi, and Missouri Preschool Program) met the Professional Development benchmark for the first time. Three state-funded preschool programs (Kentucky, Tennessee, and Virginia) improved their policies to meet the Continuous Quality Improvement System (CQIS) benchmark in 2018-2019.

Looking at the four benchmarks that focus on process quality (Early Learning and Development Standards-ELDS, Curriculum Supports, Professional Development, and CQIS), only eleven state-funded preschool programs met all four (Alabama, Delaware, Georgia, Hawaii, Michigan, Mississippi, Missouri Preschool Program, New Mexico, Oklahoma, Rhode Island, and South Carolina). Texas did not meet any of these four benchmarks and six programs met only one. Figure 8 displays the number of these four benchmarks met by each state.

The Professional Development benchmark continued to be met by the fewest programs—only 13 (Alabama, Delaware, Georgia, Hawaii, Michigan, Minnesota Head Start, Mississippi, Missouri Preschool Program, New Mexico, Oklahoma, Oregon Pre-K, Rhode Island, and South Carolina)—though four additional programs did meet it this year. Thirty-nine state programs met the CQIS benchmark this year, showing progress from last year. Figure 9 shows which states met the Professional Development and CQIS benchmarks in 2018-2019.

#### **RESOURCES: TOTAL SPENDING INCHED UP, BUT SPENDING PER CHILD WAS STAGNANT**

In 2018-2019, 44 states and the District of Columbia spent more than \$8.7 billion on preschool. California alone spent over \$2 billion on its two state-funded preschool programs, much more than twice what the next largest spenders, Texas and New York, each invested in pre-K. California's investment in state-funded preschool amounts to almost one-quarter of all state funding for preschool in the country. The four states that invested the most in preschool—California, Texas, New York, and New Jersey—account for more than half of all state preschool spending.

Total state spending for preschool rose by \$301 million, adjusted for inflation, a 3.6% increase in spending from 2017-2018. This is similar to last year's increase. Four states increased spending on preschool by more than \$25 million, adjusted for inflation, since 2017-2018 (California, Illinois, Oklahoma, and Pennsylvania). However, 16 states and Guam decreased spending (adjusted for inflation).

Spending per child averaged \$5,374 in 2018-2019. Though this is a nominal increase of \$183 over last year, spending per child was essentially flat (down by \$3), adjusted for inflation, continuing a trend of no progress in real spending per child in recent years.

State spending varied widely across the states, with the gap between the highest and lowest continuing to grow. The District of Columbia continued to spend the most per child enrolled in preschool: \$18,669. New Jersey was the only other state to spend more than \$10,000 per child this year: \$13,172. At the low end, two states, North Dakota and Nebraska spent less than \$2,000 per child using state funding. Six other states spent less than \$3,000 per child (South Carolina, Colorado, Massachusetts, Mississippi, Florida, and Kansas). In comparison, no state's share of K–12 spending was less than \$4,000 per child. And federal Head Start spending was, on average, more than \$10,000 per child.

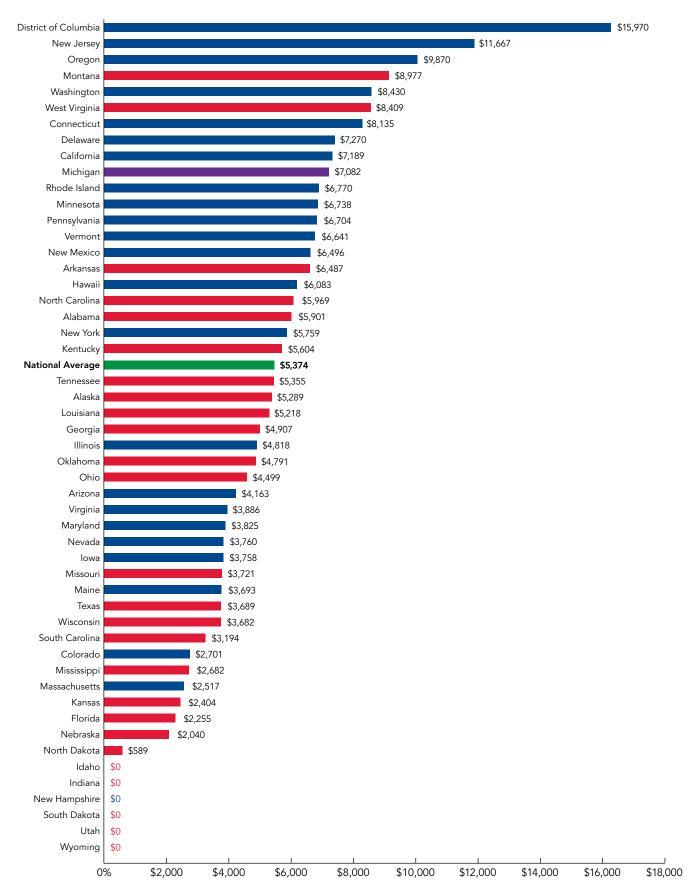
The cost of providing the same quality of pre-K varies among the states. To provide an alternate ranking of states that takes this into account we re-calculated state spending per child adjusting for cost of living differences among the states.<sup>6</sup> These spending per child figures are presented in Figure 10. The impacts of cost of living adjustments are modest, and the overall pattern of large disparities across the states remains evident.

Four states increased spending per child by more than \$500 (Connecticut, Kansas, Rhode Island, and West Virginia). Both Alabama and Rhode Island invested additional state funds for preschool to compensate for the end of their federal PDG funding. Four states decreased spending per child by more than \$500.

Many states (including some of those with the lowest state spending per child), rely on federal and local sources to provide additional funds for their preschool programs. Fourteen state-funded preschool programs require a local match. In 2018-2019 sixteen states used funds from their 2014 federal PDG grants to support preschool—a total of almost \$218 million, including nearly \$116 million that supports either new or enhanced seats in state-funded preschool. This federal source of preschool support will not be available in the 2019-2020 school year, and the new PDG Birth to Five awards are not intended to support enrollment. Several states have plans to replace federal dollars with state funds to sustain and even expand enrollment but other states reported still developing plans at the time of data collection.

Local and federal funds added more than \$1.3 billion to state preschool during the 2018-2019 school year including approximately \$116 million from the 2014 federal PDG. Spending from all reported sources surpassed \$10 billion for the first time in 2018-2019. All-reported spending increased by \$374 million from the prior year, adjusted for inflation. Non-state funds reported include \$586 million in required local funds, \$277 million in non-required local funds, and almost \$464 million in non-TANF federal funds (including 2014 PDG). All reported spending added more than \$5,000 per child in Mississippi, Nebraska, and Rhode Island. These additional funding sources more than doubled the state per child funding in Maine, Maryland, Mississippi, Nebraska, and Oklahoma.

#### FIGURE 10: VARIATION IN STATE SPENDING PER CHILD, ADJUSTED FOR STATE COST OF LIVING



Note: Colors reflect the state's majority party in the U.S. House of Representatives. Michigan's house delegation is evenly split between Republican and Democrats.

#### FEDERAL PRESCHOOL DEVELOPMENT GRANTS (PDG)

Preschool Development Grants were competitive federal grants awarded to 18 states in December 2014 to (1) build the state's capacity to provide high-quality preschool or (2) to expand access to high-quality preschool for high-need communities. The PDG program was part of the Preschool for All initiative jointly administered by the Department of Education (ED) and the Department of Health and Human Services (HHS). The 2015 Every Student Succeeds Act moved PDG administration solely to HHS.

The federal PDG awards were intended to be used over four years (ending in December 2018), but 16 of 18 states received no-cost extensions of their grants to utilize PDG carryover funds for the remainder of the 2018-2019 school year. In total these states spent almost \$218 million in federal PDG for the 2018-2019 school year. Alabama did not use PDG funding in 2018-2019, but funded all slots previously created by their PDG award with state funds. Rhode Island used PDG funds to support professional development, technical assistance, and Early Childhood Mental Health (ECMH) contracts, while enrollment was supported using state funds.

In some states, all PDG funding was used to create new seats in state-funded preschool and/or enhance the quality of (including extending the length of the day) existing state-funded preschool seats. In other states, PDG funding supported enrollment of children in preschool programs outside of state-funded preschool, or in a combination of state preschool and other programs. PDG-funded seats were required to meet 12 program quality standards including the provision of a full school day. Many of the required PDG standards align with NIEER's quality standards benchmarks (e.g., high staff qualifications, small class sizes, and low child-staff ratios).

We estimate that federal PDG funding supported a total of more than 37,000 income-eligible (200% FPL) 4-year-olds in 2018-2019 through either new seats or quality enhancements. About 53% of PDG funding (\$116 million) was used to serve more than 23,000 four-year-olds in state-funded preschool (either through the creation of new seats or enhancing the quality of existing seats). Figure 11 describes PDG funding and the enrollment during the 2018-2019 school year in each state.

The PDG is an example of an effective federal-state partnership that has helped states provide high-quality preschool to more children. For example, in 2018-2019, Maryland provided new seats in high quality pre-K programs to 1,509 children and provided 2,976 enhanced slots, with a plan to sustain funding for the 2019-2020 school year. All children in Nevada's state-funded preschool program were supported in part by federal PDG funding and the state plans to shift to use state funds in the future. Most states have plans to sustain PDG funding, though three states, Arizona, Arkansas, and Louisiana, had not solidified a plan at the time of NIEER's data collection. It remains to be seen how the loss of this federal PDG funding will affect access to high-quality preschool for children in low-income families. Given the slow growth in state preschool enrollment in recent years and the current downturn in the economy, the loss of PDG funding may have negative consequences for enrollment in high-quality preschool. It is time for the federal government to step-up and for policy makers to work with their colleagues across the aisle to renew support for high-quality preschool.



#### FIGURE 11: FEDERAL PRESCHOOL DEVELOPMENT GRANT (PDG) ENROLLMENT AND SPENDING

PDG-SUPPORTED ENROLLMENT				PDG SPENDING				
STATE	Total	Total new seats	Total enhanced seats	New seats in state pre-K	Enhanced seats in state pre-K	Total	Included in state preschool spending*	Plans to sustain funding?
Alabama**	0	0	0	0	0	\$0	\$0	Yes
Arizona	3,074	2,540	534	0	0	\$20,000,000	\$0	In progress
Arkansas	2,832	1,368	1,464	0	1,464	\$18,706,410	\$4,586,953	In progress
Connecticut	740	0	740	0	740	\$9,793,455	\$9,793,455	Yes
Hawaii	231	231	0	0	0	\$5,158,332 <sup>1</sup>	\$0	Yes
Illinois	4,217	2,348	1,869	2,348	1,869	\$17,919,957	\$17,919,957	Yes
Louisiana	4,060	1,720	2,340	0	0	\$7,908,238 <sup>1</sup>	\$0	In progress
Maine	434	0	434	0	434	\$3,380,342	\$3,380,342	Yes
Maryland	4,485	1,509	2,976	1,509	2,976	\$10,699,813	\$10,699,813	Yes
Massachusetts	787	787	0	0	0	\$15,253,340	\$0	Yes
Montana	1,323	0	1,323	0	0	\$13,175,414 <sup>1</sup>	\$0	No
Nevada	3,519	1,380	2,139	0	2,139	\$15,039,563	\$6,765,180	Yes
New Jersey	1,987	1,295	692	1,295	692	\$17,352,852	\$17,352,852	Yes
New York	2,465	2,465	0	2,465	0	\$25,000,000	\$25,000,000	Yes
Rhode Island***	0	0	0	0	0	\$5,516,739	\$5,516,739	Yes
Tennessee	2,733	0	2,733	0	2,733	\$8,826,865 <sup>1</sup>	\$8,826,865 <sup>1</sup>	Yes
Vermont	496	0	496	0	496	\$4,926,495 <sup>1</sup>	\$4,926,495 <sup>1</sup>	Yes
Virginia	3,770	1,485	2,285	0	2,285	\$18,875,218	\$1,219,836	Yes
Total	37,153	17,128	20,025	7,617	15,828	\$217,533,033	\$115,988,488	

Note: Data come from the survey of state preschool administrators and states' PDG Annual Performance Reports unless otherwise noted. Where possible, PDG funding is reported for the 2018-2019 school year, but some states can only report information for the calendar year.

In some PDG states, NIEER's calculation of state spending per child can be distorted compared to other years by PDG funding. State spending is divided by total enrollment, which includes children supported entirely and/or partially by federal PDG funds. For PDG states, the all-reported spending per child may better represent the level of support in comparison to prior years (before PDG).

\* Federal PDG funding is included in the total, or all-reported, spending numbers.

\*\*Alabama had a PDG but did not use federal funds during the 2018-2019 school year. State funds were used to support enrollment previously funded by PDG.

\*\*\* Rhode Island used PDG funds to support PD/TA and ECMH contracts. Enrollment was supported by state funds.

<sup>1</sup> The PDG funding amount was not reported; instead it was estimated based on information reported in 2017-2018.

In 2018, HHS funded another round of grants with a name similar to the PDG, the Preschool Development Grant Birth through Five (PDG B–5) award. This new funding was provided for state administrative work to support systems building, rather than for direct services to preschool children. In December 2018, 46 states and territories received one-year planning awards to develop a comprehensive needs assessment and strategic plan to align birth through five systems in the state. These grants ranged from \$538,000 to \$10.6 million, with a total federal investment of almost \$250 million.

In December 2019, twenty states received PDG B–5 renewal grants to implement the strategic plans created with the planning grant, which represented an additional federal investment of \$216 million annually for three years. Additionally, six states and territories were awarded initial planning grants in the 2019 round to conduct a needs assessment and formulate a strategic plan, adding another \$24 million to federal investments. Unlike the initial PDG awards from 2014, these grants are not designed to increase access to high-quality preschool. And as a comparison, the amount of these 2019 grants is just 3% of what states spent on state-funded preschool in 2018-2019.

Figure 12 lists the states and territories that received each of the three different PDG awards. Over the last six years, 48 states, the District of Columbia, and four territories have received and used at least one of the federal PDG awards. Nine states (Alabama, Connecticut, Illinois, Louisiana, Maryland, New Jersey, New York, Rhode Island, and Virginia) received all three types of PDG funding.

#### FIGURE 12: SUMMARY OF FEDERAL PRESCHOOL DEVELOPMENT GRANT AWARDS BY STATE

CTATE	Preschool Development Grant (total 4 year award) <sup>1</sup>	PDG-B–5 Planning Grant (total 1 year award) <sup>2</sup>	(per year) <sup>3</sup>	PDG-B–5 Planning Gran (total 1 year award) <sup>3</sup>
STATE	Awarded in 2014	Awarded in 2018		d in 2019
Alabama	\$71,375,218	\$10,620,000	\$11,178,750	
Alaska		\$2,617,353		
Arizona	\$81,375,127	\$1,396,806		
Arkansas	\$61,347,218	\$3,506,749		
California		\$10,620,000	\$13,414,500	
Colorado		\$5,801,793	\$11,171,969	
Connecticut	\$48,941,545	\$8,591,087	\$8,943,000	
Delaware		\$4,236,837		
District of Columbia		\$10,620,000		
Florida		\$8,520,000	\$13,414,500	
Georgia		\$2,961,044	\$3,721,584	
Hawaii	\$16,256,586	\$965,530		
daho				\$3,343,592
llinois	\$81,096,560	\$3,702,937	\$13,414,500	
ndiana		\$6,895,336		
owa		\$2,190,119		
Kansas		\$4,482,305		
Kentucky		\$10,620,000		
ouisiana	\$33,281,953	\$7,100,000	\$11,178,750	
Vaine	\$15,800,020	\$1,011,080	, ,	
Maryland	\$61,375,120	\$10,618,584	\$8,942,996	
Massachusetts	\$58,230,218	\$1,801,346	¢0,, 12,, 70	
Michigan		\$5,058,813	\$13,413,552	
Vinnesota		\$4,705,603	\$8,941,881	
Mississippi		\$10,620,000	\$0,741,001	
Missouri		\$6,539,934	\$11,176,961	
Montana	\$41,375,218	\$4,208,250	\$11,170,701	
Vebraska	\$41,373,210	\$4,208,250		
Vevada	¢42,772,20/			
	\$43,773,206	\$606,515	¢0.040.10/	
New Hampshire	¢71.2/2.20/	\$3,843,557	\$8,942,186	
New Jersey	\$71,363,396	\$10,620,000	\$11,178,750	
New Mexico		\$5,374,596		
New York	\$100,453,326	\$8,732,006	\$13,414,500	
North Carolina		\$4,486,842	\$13,414,500	
North Dakota		\$2,275,771		
Dhio	-	\$10,486,896		
Oklahoma		\$3,116,729		
Dregon		\$4,257,418	\$8,866,711	
Pennsylvania		\$10,553,711		
Rhode Island	\$19,761,049	\$4,194,057	\$8,943,000	
South Carolina		\$3,453,679		
South Dakota				
Tennessee	\$71,019,744			
lexas 🛛		\$1,789,455		
Jtah		\$538,000		
/ermont	\$25,363,067	\$3,363,695		
/irginia	\$71,375,218	\$9,900,948	\$11,178,750	
Vashington		\$5,270,656	\$11,175,769	
Vest Virginia				
Visconsin				\$9,999,809
Nyoming				\$2,098,776
American Samoa				
Northern Mariana Islands				\$2,125,989
Guam				\$1,000,000
Palau				. ,
Puerto Rico				\$5,647,875
Virgin Islands		\$725,112	· · · · · · · · · · · · · · · · · · ·	+=,3,0.0
TOTAL FEDERAL INVESTMENT	\$973,563,789	\$247,742,709	\$216,027,109	\$24,216,041

<sup>1</sup> These PDG awards were used to provide direct preschool services to 4-year-olds from low-income families. Data were retrieved from: https://www2.ed.gov/programs/ preschooldevelopmentgrants/pdg-summary-rpt-final-12202019.pdf.
<sup>2</sup> Data were retrieved from: https://www.acf.hhs.gov/occ/resource/pdg-b-5-initiative.

 $^3$  Data were retrieved from: https://www.ffyf.org/preschool-development-grant-funding-awarded-to-26-states-for-2020/.

#### TABLE 2: STATE PRESCHOOL ACCESS BY STATE

ACCESS FOR

#### PERCENT OF CHILDREN ENROLLED IN STATE PREKINDERGARTEN (2018-2019)

#### NUMBER OF CHILDREN ENROLLED IN STATE PREKINDERGARTEN (2018-2019)

4-YEAR-OLDS		JIAIEFKE	STATE FRENINDERGARTEN (2016-2019)				
RANK	STATE	4-year-olds	3-year-olds	Total (3s and 4s)	4-year-olds	3-year-olds	Total (3s and 4s)
1	District of Columbia	87%	71%	79%	7,237	6,360	13,597
2	Vermont	78%	65%	72%	4,818	3,830	8,648
3	Oklahoma	76%	3%	40%	40,625	1,567	42,192
4	Florida	75%	0%	37%	173,633	0	173,633
5	Wisconsin	72%	1%	36%	48,943	504	49,446
6	lowa	66%	3%	34%	26,528	1,244	27,772
7	Georgia	60%	0%	30%	80,493	0	80,493
8	West Virginia	59%	6%	33%	11,913	1,150	13,063
9	New York	54%	2%	28%	121,610	4,692	126,302
10	Texas	49%	9%	29%	203,650	35,271	238,921
11	South Carolina	47%	0.5%	24%	28,137	284	28,421
12	Maine	44%	0%	22%	5,805	0	5,805
13	New Mexico	38%	5%	22%	9,987	1,264	11,251
14	Maryland	38%	5%	22%	27,780	4,000	31,780
15	California	38%	12%	25%	187,565	57,447	245,012
16	Nebraska	34%	15%	24%	9,057	4,021	13,258
17	Arkansas	32%	18%	25%	12,256	7,071	19,327
18	Michigan	32%	0%	16%	37,140	0	37,140
19	Alabama	32%	0%	16%	18,756	0	18,756
20	Illinois	31%	22%	26%	47,360	33,598	80,958
21	Connecticut	31%	9%	20%	11,528	3,330	14,858
22	Louisiana	30%	0%	15%	18,841	0	18,841
23	New Jersey	30%	20%	25%	31,221	21,332	52,553
24	Massachusetts	30%	16%	23%	21,642	11,791	33,433
25		29%	9%	19%	16,497	4,854	
26	Kentucky	29%	2%	19%		913	21,351
27	Kansas North Carolina	28%	0%	12%	29,509	0	29,509
28	Colorado	23%	9%	12 %			
29		23%	0.1%	11%	15,616	5,877 67	21,493
	Tennessee						
30	Pennsylvania	20%	10%	15%	29,141	13,726	42,867
31	Virginia	17%	0%	9%	17,657	0	17,657
32	Oregon	12%	8%	10%	5,767	3,593	9,360
33	Ohio	11%	1%	6%	16,091	1,779	17,870
34	Minnesota	10%	1%	6%	7,613	624	8,237
35	Rhode Island	10%	0%	5%	1,080	0	1,080
36	North Dakota	10%	0%	5%	1,062	0	1,062
37	Alaska	10%	2%	6%	1,043	261	1,304
38	Washington	9%	5%	7%	8,432	5,059	13,491
39	Missouri	6%	1%	4%	4,626	1,097	5,723
40	Nevada	6%	0%	3%	2,139	0	2,139
41	Delaware	5%	2%	4%	581	264	845
42	Mississippi	5%	0%	3%	1,954	0	1,954
43	Arizona	4%	2%	3%	3,424	1,986	5,410
44	Hawaii	2%	0%	1%	415	0	415
45	Montana	2%	0.02%	1%	269	2	271
No program	Idaho	0%	0%	0%	0	0	0
No program	Indiana	0%	0%	0%	0	0	0
No program	New Hampshire	0%	0%	0%	0	0	0
No program	South Dakota	0%	0%	0%	0	0	0
No program	Utah	0%	0%	0%	0	0	0
No program	Wyoming	0%	0%	0%	0	0	0
	50 states + DC	34%	6%	20%	1,377,484	239,104	1,616,589
	Guam	2%	0%	1%	72	0	72

For details about how these figures were calculated, see the Methodology section and Roadmap to the State Profile Pages.

\*Nationwide, an additional 13,215 children of other ages were enrolled in state prekindergarten, for a total of 1,629,804 children.

#### TABLE 3: CHANGE IN PRESCHOOL ENROLLMENT OVER TIME

	ENROLLMEI	NT CHANGES FR	OM 2001-2002 T	FO 2018-2019	ENROLLMENT CHANGES FROM 2017-2018 TO 2018-2019				
	Change in	3-year-olds	Change in	4-year-olds	Change in 3-year-olds Char			ge in 4-year-olds	
STATE	Number	% served	Number	% served	Number	% served	Number	% served	
Alabama	0	0.0%	18,000	30.4%	0	0.0%	2,705	4.1%	
Alaska	261	2.5%	1,043	9.8%	261	2.5%	728	6.9%	
Arizona	1,986	2.2%	-853	-1.8%	53	0.0%	101	0.0%	
Arkansas	6,129	15.6%	10,032	25.8%	-166	-0.7%	-5	-0.5%	
California	46,523	9.4%	143,031	29.3%	404	0.1%	2,749	0.7%	
Colorado	5,147	7.4%	7,296	8.9%	164	0.1%	292	0.0%	
Connecticut*	1,795	5.5%	7,111	21.1%	107	0.2%	302	0.7%	
Delaware	264	2.4%	-262	-2.7%	5	0.0%	-5	-0.1%	
District of Columbia	5,235	51.4%	4,226	43.3%	297	-1.8%	-32	2.3%	
Florida	0	0.0%	173,633	74.9%	0	0.0%	3,917	-0.1%	
Georgia	0	0.0%	16,880	6.7%	0	0.0%	-43	-0.7%	
Hawaii	0	0.0%	415	2.3%	0	0.0%	42	0.3%	
Idaho	0	0.0%	0	0.0%	0	0.0%	0	0.0%	
Illinois	19,500	13.5%	8,458	9.4%	280	0.0%	5,738	3.8%	
Indiana	0	0.0%	0	0.0%	0	0.0%	0	0.0%	
lowa	733	1.7%	24,972	61.6%	-49	-0.1%	626	0.9%	
Kansas	913	2.4%	7,917	20.3%	913	2.4%	-3,875	-9.8%	
Kentucky	-18	-0.6%	3,680	5.6%	-506	-0.9%	587	0.8%	
Louisiana	0	0.0%	11,322	18.5%	0	0.0%	-70	-0.6%	
Maine	0	0.0%	4,365	34.3%	0	0.0%	254	2.0%	
Maryland	2,592	3.4%	9,406	12.8%	426	0.5%	192	0.3%	
Massachusetts	2,359	4.4%	12,210	18.1%	-617	-0.9%	-80	-0.2%	
Michigan	0	0.0%	10,663	12.6%	0	0.0%	-185	-0.6%	
Minnesota*	-191	-0.4%	6,343	8.6%	-84	-0.1%	649	0.7%	
Mississippi	0	0.0%	1,954	5.2%	0	0.0%	114	0.3%	
Missouri	-1,449	-2.0%	940	1.2%	385	0.5%	2,960	3.9%	
Montana	2	0.0%	269	2.1%	-12	-0.1%	4	0.0%	
Nebraska	4,077	14.8%	8,701	32.2%	-38	-0.4%	346	0.7%	
Nevada	-111	-0.4%	1,818	4.6%	-232	-0.6%	269	0.7%	
New Hampshire	0	0.0%	0	0.0%	0	0.0%	0	0.0%	
New Jersey	8,547	9.0%	7,340	9.2%	381	0.4%	1,488	1.6%	
New Mexico	794	3.1%	9,617	36.9%	373	1.5%	1,759	7.0%	
New York	-1,143	-0.3%	58,111	29.3%	971	0.4%	3,759	2.9%	
North Carolina	0	0.0%	28,269	22.7%	0	0.0%	1,124	0.6%	
North Dakota	0	0.0%	1,062	9.9%	0	0.0%	97	0.6%	
Ohio	-7,935	-5.2%	2,206	2.4%	42	0.0%	-85	-0.1%	
Oklahoma	1,576	3.0%	14,746	20.7%	1,576	3.0%	818	1.8%	
Oregon	2,484	5.1%	3,178	6.3%	-23	-0.1%	-81	-0.3%	
Pennsylvania*	13,726	9.6%	26,591	18.5%	3,742	2.6%	9,415	6.5%	
Rhode Island	0	0.0%	1,080	9.9%	0	0.0%	0	-0.1%	
South Carolina	-66	-0.2%	12,487	17.7%	94	0.1%	884	0.8%	
South Dakota	0	0.0%	0	0.0%	0	0.0%	0	0.0%	
Tennessee	-775	-1.1%	16,054	19.4%	-263	-0.3%	-212	-0.4%	
Texas	15,530	2.4%	76,067	10.2%	2,703	0.5%	4,733	0.0%	
Utah	0	0.0%	0	0.0%	0	0.0%	0	0.0%	
Vermont	3,528	59.3%	4,283	69.7%	57	3.0%	294	2.4%	
Virginia	0	0.0%	11,779	10.8%	0	0.0%	-302	-0.4%	
Washington	3,910	3.9%	3,647	3.1%	587	0.5%	413	0.3%	
			( 000	35.2%	237	1.3%	-1,803	-7.7%	
West Virginia	-618	-2.8%	6,828	33.270	207		1,000	-7.770	
	-618 -184	-2.8% -0.3%	35,439	52.7%	5	0.0%	2,705	3.8%	
West Virginia Wisconsin* Wyoming									
Wisconsin*	-184	-0.3%	35,439	52.7%	5	0.0%	2,705	3.8%	

\* At least one program in these states did not break down total enrollment figures into specific numbers of 3- and 4-year-olds served. As a result, the figures in the table are estimates.

#### TABLE 4: 2018-2019 ENROLLMENT OF 3- AND 4-YEAR-OLDS IN STATE PRESCHOOL, PRESCHOOL SPECIAL EDUCATION, AND FEDERAL AND STATE HEAD START

	PRE-K + PRE-K SPECIAL EDUCATION				PRE-K + PRE-K SPECIAL EDUCATION + HEAD START <sup>++</sup>				
	3-уеа	ar-olds	4-yea	ar-olds	3-уеа	ar-olds	4-yea	ar-olds	
STATE	Number enrolled	% of state population	Number enrolled	% of state population	Number enrolled	% of state population	Number enrolled	% of state population	
Alabama <sup>†</sup>	1,006	1.7%	19,238	32.5%	6,654	11.1%	23,629	39.9%	
Alaska*	643	6.1%	1,669	15.8%	1,846	17.4%	3,011	28.4%	
Arizona	5,032	5.6%	8,443	9.4%	10,868	12.1%	16,499	18.3%	
Arkansas	8,876	22.8%	16,006	41.7%	12,583	32.4%	18,861	49.1%	
California	73,526	14.8%	200,600	40.4%	109,949	22.1%	234,809	47.3%	
Colorado	8,820	12.9%	19,420	28.5%	12,414	18.2%	23,979	35.2%	
Connecticut*†	5,431	14.4%	13,454	35.7%	7,378	19.6%	14,870	39.5%	
Delaware	867	7.8%	1,399	12.7%	1,579	14.2%	2,346	21.2%	
District of Columbia <sup>†</sup>	6,360	71.4%	7,237	87.3%	6,360	71.4%	7,237	87.3%	
Florida*	7,185	3.1%	173,633	74.9%	22,078	9.5%	191,290	82.5%	
Georgia <sup>†</sup>	2,515	1.9%	82,623	61.7%	13,998	10.4%	86,643	64.7%	
Hawaii	641	3.7%	1,117	6.2%	1,634	9.3%	2,408	13.5%	
Idaho	765	3.2%	1,102	4.7%	1,956	8.1%	2,982	12.6%	
Illinois <sup>†</sup>	34,033	21.9%	51,912	33.9%	44,783	28.8%	63,296	41.3%	
Indiana	3,954	4.6%	5,356	6.3%	9,133	10.6%	11,670	13.7%	
lowa <sup>†</sup>	2,101	5.2%	27,373	67.8%	4,380	10.8%	28,588	70.8%	
Kansas*	3,491	9.1%	13,583	34.9%	5,655	14.7%	16,559	42.6%	
Kentucky <sup>†</sup>	4,854	8.7%	16,497	29.5%	10,566	18.9%	22,309	39.9%	
Louisiana*	692	1.1%	19,880	32.1%	11,334	18.3%	26,945	43.4%	
Maine <sup>†</sup>	555	4.2% 9.3%	5,977	45.3%	1,532	11.7% 14.9%	6,476	49.1%	
Maryland*†	6,920		29,828	40.7%	11,046		32,894		
Massachusetts <sup>†</sup>	11,791	16.2%	21,766	29.8%	15,837	21.8%	24,466	33.5% 37.6%	
Michigan <sup>†</sup> Minnesota**	3,888	3.3%	38,468	32.9%	15,986 8,491	13.7%	43,962	24.1%	
Mississippi <sup>†</sup>	531	1.4%	3,776	10.0%	10,070	26.7%	12,967	34.4%	
Missouri	4,146	5.5%	10,141	13.4%	10,009	13.2%	15,174	20.0%	
Montana*	127	1.0%	534	4.2%	1,875	14.6%	2,649	20.8%	
Nebraska†	4,201	15.4%	9,057	33.7%	4,996	14.0%	9,835	36.6%	
Nevada	1,738	4.5%	4,624	12.3%	2,998	7.8%	5,810	15.4%	
New Hampshire	934	7.1%	1,157	8.9%	1,506	11.4%	1,763	13.5%	
New Jersey <sup>†</sup>	26,773	25.5%	38,330	36.4%	30,698	29.2%	41,724	39.6%	
New Mexico	2,449	9.6%	10,901	41.8%	6,149	24.0%	14,628	56.2%	
New York <sup>†</sup>	20,632	9.0%	131,173	58.1%	37,923	16.5%	139,609	61.9%	
North Carolina <sup>†</sup>	3,546	2.9%	33,560	27.1%	10,778	8.7%	38,294	31.0%	
North Dakota*	384	3.5%	1,576	14.7%	1,389	12.5%	2,873	26.8%	
Ohio	6,483	4.6%	22,699	16.0%	19,770	13.9%	37,363	26.3%	
Oklahoma	2,290	4.3%	40,625	76.3%	10,562	20.0%	46,060	86.5%	
Oregon	5,502	11.5%	8,305	17.2%	8,839	18.5%	11,904	24.7%	
Pennsylvania*	20,965	14.6%	39,024	27.0%	31,609	22.0%	52,154	36.1%	
Rhode Island	730	6.6%	1,916	17.6%	1,666	15.0%	2,987	27.5%	
South Carolina	1,589	2.6%	28,137	47.1%	7,608	12.6%	31,828	53.3%	
South Dakota	405	3.2%	695	5.5%	2,046	16.3%	2,667	21.2%	
Tennessee <sup>†</sup>	2,394	2.9%	19,664	23.9%	9,100	11.0%	23,984	29.2%	
Texas*	37,023	8.9%	203,650	49.4%	68,572	16.5%	234,036	56.8%	
Utah	2,473	4.8%	3,342	6.5%	4,658	9.1%	6,066	11.9%	
Vermont	3,897	64.6%	4,903	78.3%	4,326	71.7%	5,439	86.8%	
Virginia	3,593	3.5%	21,654	21.0%	9,457	9.1%	27,369	26.6%	
Washington	7,839	8.4%	12,751	13.7%	12,899	13.8%	18,548	19.9%	
West Virginia <sup>†</sup>	1,150	5.8%	11,913	59.4%	3,221	16.3%	12,265	61.2%	
Wisconsin**	2,850	4.2%	48,943	71.9%	9,336	13.7%	53,471	78.6%	
Wyoming	727	9.8%	1,035	14.0%	1,349	18.3%	1,825	24.8%	
United States	362,931	9.0%	1,503,723	37.4%	671,452	16.6%	1,776,543	44.2%	
Guam	33	1.0%	85	2.7%	187	5.8%	466	14.8%	

\* These states serve special education children in their state pre-K programs but were not able to provide the number of children for at least one of their programs. Estimates were used based on the average percent of special education students in state pre-K across all programs and enrollment numbers for each program.

\*\* These states serve special education children in their state-funded Head Start pre-K programs but were not able to provide the number of children. Estimates were used based on the percent of children with IEPs in Head Start in the state as reported by the PIR.

<sup>1</sup>At least one program in these states was able to report the number of children enrolled in state pre-K and Head Start. This information was used to estimate an unduplicated count of Head Start enrollment. <sup>11</sup> Totals can overestimate public enrollment in state pre-K, pre-K special education, and Head Start as some or all of Head Start children may be served in a state's pre-K program and many states could not report this information.

For details about how these figures were calculatedm see the Methodology section and the Roadmap to the State Profile Pages.

#### TABLE 5: 2018-2019 STATE PRESCHOOL QUALITY STANDARDS

TABLE 5: 2018-2	019 51AI	E PRESC	HOOL	JUALITY	IANDA	RDS			Vision,		New Quality
	Early				Assistant		Class		hearing,	Continuous	Standards
	learning &			Specialized		Staff	size	Staff-child	& health	quality	Checklist
	levelopment		Teacher	training	has CDA	professional	20 or	ratio 1:10		improvement	
PROGRAM	standards	supports	has BA	in pre-K		development	lower	or better	& referral	system	2018-2019
Alabama	<b>v</b>	<b>v</b>	~	~	~	V	~	V	<ul> <li>✓</li> </ul>	~	10
Alaska		V									1
Arizona	<b>v</b>	<b>v</b>		. <u>.</u>						<b>v</b>	3
Arkansas	<b>/</b>	<b>/</b>		V	~		~	V	V	~	8
California CSPP	<u> </u>	<b>v</b>		<ul> <li>✓</li> </ul>				<ul> <li>✓</li> </ul>	<b>v</b>	<ul> <li>✓</li> </ul>	6
California TK	~ ~	<b>v</b>	~				,				3
Colorado	-	.1		V			V				5
Connecticut CDCC Connecticut SR	~ ~	<u> </u>		 			<u> </u>				5
Connecticut Smart Start		 	~				~				6
Delaware			v		~	<b>v</b>			~	<b>v</b>	9
District of Columbia		· ·							~	~	4
Florida	~	•					~				2
Georgia	~	~	~	~	~	~			~	~	8
Hawaii	~	~		*	-	~	~	<ul> <li>✓</li> </ul>	~	~	8
Illinois		· ·	~	<ul> <li>✓</li> </ul>		•	~		~	~	8
Iowa Shared Visions	v	~	•	· ·			~	V	~		6
Iowa SWVPP	· ·	· ·	~	· ·			~	· · ·	~	~	8
Kansas Preschool Pilot	v	· ·	~					· · ·			4
Kansas PA AR	v	· ·	~					· · ·			4
Kentucky	<i>v</i>	<i>v</i>	V	<b>v</b>			~	V	~	<ul> <li></li> </ul>	8
Louisiana 8(g)	~	~	~	~			~	~		~	7
Louisiana LA 4	~	~	~	~			~	~	~	~	8
Louisiana NSECD	~	~	~	~	~		~	~	~	~	9
Maine	~	<b>v</b>	~	~	~		~	~	~	~	9
Maryland	~	~	~	~				~	~	~	7
Massachusetts UPK	~	~		~			~	~		~	6
Massachusetts Chapter	70 🖌	~	~	~						~	5
Michigan	~	~	~	~	~	~	~	~	~	~	10
Minnesota HdSt	<ul> <li>✓</li> </ul>	~		~	~	<i>✓</i>	~	~	<ul> <li>✓</li> </ul>		8
Minnesota VPK/SRP	~	<b>v</b>					~	~	<ul> <li>✓</li> </ul>		5
Mississippi	<ul> <li>✓</li> </ul>	~	~	~	~	<ul> <li>✓</li> </ul>	~	~	~	~	10
Missouri PP	<b>/</b>	<b>v</b>	<b>v</b>	V		<ul> <li>✓</li> </ul>	~	<b>/</b>	<ul> <li>✓</li> </ul>	~	9
Missouri Pre-K FF		<i>v</i>	<i>v</i>	<u> </u>				<u> </u>			5
Montana		<i>v</i>	<b>v</b>	<u> </u>			<b>v</b>	<u> </u>			6
Nebraska	<u> </u>	<u> </u>	<u> </u>	<i>·</i>	~		<u>~</u> ~	 		~ ~	8
Nevada New Jersey Abbott		-	-				 		~	 	
	<u> </u>	<i>v</i>	V	<i>·</i>			<i>v</i>				8
New Jersey ECPA New Jersey ELLI			 					~~~~~~~~~~~~~~~~~~~~~~~~~~~~~~~~~~~~~~~	~		8
New Mexico	~	· ·	•	· ·	~	<ul> <li>✓</li> </ul>	~		~		9
New York		~	~	· · ·	•		~		~		7
North Carolina	· ·	~	~	· ·			~			~	8
North Dakota		•	· ·				•	•		·	2
Ohio	<u> </u>	<b>v</b>	-	<b>v</b>					<ul> <li>✓</li> </ul>	~	5
Oklahoma	~	· ·	~	~		~	~	~	~	~	9
Oregon Pre-K	V	v		V	~	v	<i>v</i>	V	V		8
Oregon Preschool Prom		v		V			~	<ul> <li>✓</li> </ul>			5
Pennsylvania RTL	<b>v</b>	✓		<b>v</b>			~	<b>v</b>			5
Pennsylvania HSSAP	<b>v</b>			V	~		~	V	~		6
Pennsylvania K4 & SBPK	< <b>/</b>	~	~						~		4
Pennsylvania PKC	~	~	~	~			~	~	~	~	8
Rhode Island	~	✓	~	<b>v</b>	~	<ul> <li>✓</li> </ul>	~	✓	~	~	10
South Carolina	~	~		~		~	~	~		~	7
Tennessee	~	~	~	~			~	<b>v</b>	~	<ul> <li>✓</li> </ul>	8
Texas			~	~					~		3
Vermont	~	~		~			~	~	~	~	7
Virginia	~	~		~			~	~		<ul> <li>✓</li> </ul>	6
Washington	<ul> <li>✓</li> </ul>	~		<ul> <li>✓</li> </ul>	~		~	<ul> <li>✓</li> </ul>	~	~	8
West Virginia	<ul> <li>✓</li> </ul>	~	~	~	~		~	<ul> <li>✓</li> </ul>	~	<ul> <li>✓</li> </ul>	9
Wisconsin 4K		~	~	~							3
Wisconsin HdSt	<u> </u>	<u> </u>		<u> </u>	<i>v</i>		<u> </u>	<u> </u>	V		7
TOTAL	58	57	37	51	17	13	46	50	39	39	
Guam	~	~		~			~	~		<ul> <li>Image: A start of the start of</li></ul>	6

#### TABLE 6: PRE-K RESOURCES PER CHILD ENROLLED BY STATE

STATE	Resource rank based on state	State \$ per child enrolled in preschool	Change in state per child spending from 2017-2018 to 2018-2019 Adjusted dollars	Total state preschool spending in 2018-2019	Change in total state spending from 2017-2018 to 2018-2019 Adjusted dollars	State reported non-state funds	All reported \$ per child enrolled in
-	spending		,		,		preschool
District of Columbia	1	\$18,669	\$497	\$256,938,561	\$11,760,137	Yes	\$19,710
New Jersey	2	\$13,172	-\$311	\$692,241,537	\$8,856,569	Yes	\$13,502
Oregon	3	\$9,820	-\$183	\$91,917,617	-\$2,880,539	No	\$9,820
Washington	4	\$8,969	-\$201	\$121,004,051	\$6,454,018	No	\$8,969
Connecticut	5	\$8,786	\$902	\$131,864,893	\$16,866,664	No	\$8,786
Montana	6	\$8,492	-\$220	\$2,887,242	\$221,278	Yes	\$9,633
California	7	\$8,253	\$324	\$2,027,027,473	\$105,860,705	Yes	\$8,427
West Virginia	8	\$7,316	\$575	\$99,009,024	-\$2,784,511	Yes	\$11,052
Delaware	9	\$7,277	-\$260	\$6,149,300	-\$219,917	No	\$7,277
Hawaii	10	\$7,208	-\$5	\$2,991,420	\$300,784	No	\$7,208
Vermont*	11*	\$6,807*	-\$51*	\$61,006,297*	\$547,827*	Yes*	\$8,164*
Rhode Island	12	\$6,675	\$691	\$7,209,482	\$746,322	Yes	\$11,784
New York	13	\$6,668	-\$119	\$842,225,288	\$17,033,873	Yes	\$6,912
Michigan	14	\$6,586	-\$182	\$244,600,000	-\$8,022,571	No	\$6,586
Minnesota	15	\$6,570	\$51	\$54,114,602	\$4,105,137	No	\$6,570
Pennsylvania	16	\$6,563	-\$1,583	\$293,749,908	\$45,078,547	No	\$6,563
New Mexico	17	\$6,060	\$6	\$68,184,800	\$12,976,400	No	\$6,060
Arkansas	18	\$5,612	-\$115	\$113,276,553	-\$4,800,418	Yes	\$9,332
Alaska	19	\$5,521	-\$5,001	\$7,200,000	\$3,885,559	No	\$5,521
North Carolina	20	\$5,450	-\$172	\$160,828,280	\$1,245,989	Yes	\$9,162
Alabama	21	\$5,116	\$118	\$95,962,050	\$15,729,732	Yes	\$6,257
Kentucky	22	\$4,925	\$250	\$105,163,876	\$5,718,259	Yes	\$8,453
Tennessee	23	\$4,841	\$41	\$86,552,900	-\$1,551,601	Yes	\$6,266
Illinois	24	\$4,746	-\$25	\$385,174,818	\$26,699,373	Yes	\$5,811
Louisiana	25	\$4,701	-\$207	\$88,579,785	-\$4,238,469	Yes	\$4,793
Georgia	26	\$4,539	-\$31	\$365,326,541	-\$2,660,448	No	\$4,539
Oklahoma	27	\$4,264	\$490	\$181,685,479	\$31,460,481	Yes	\$9,096
Maryland	28	\$4,184	\$80	\$134,159,629	\$4,972,504	Yes	\$8,432
Arizona	29	\$4,013	-\$185	\$21,712,929	-\$356,383	No	\$4,013
Ohio	30	\$4,000	-\$144	\$71,480,000	-\$2,755,199	No	\$4,000
Virginia	31	\$3,967	-\$18	\$70,049,572	-\$1,519,203	Yes	\$6,299
Nevada	32	\$3,669	-\$500	\$7,848,995	-\$1,202,408	Yes	\$6,832
Maine	33	\$3,634	\$91	\$22,220,882	\$2,213,552	Yes	\$8,414
Texas	33		-\$108			Yes	\$3,640
	35	\$3,579	-\$108	\$854,984,186	\$1,609,841		\$3,640
Wisconsin**		\$3,402		\$175,620,801	-\$22,488,770	Yes	
lowa***	36	\$3,375	-\$99	\$89,752,273	-\$356,665	Yes	\$3,516
Missouri	37	\$3,330	-\$1,388	\$19,274,567	\$8,054,483	No	\$3,330
South Carolina	38	\$2,888	-\$32	\$82,651,532	\$2,304,654	Yes	\$3,138
Colorado	39	\$2,787	\$161	\$61,161,584	\$4,842,826	Yes	\$4,525
Massachusetts	40	\$2,716	\$443	\$101,170,969	\$15,273,807	Yes	\$3,430
Mississippi	41	\$2,298	\$60	\$4,490,818	\$372,178	Yes	\$9,457
Florida	42	\$2,253	-\$66	\$391,215,901	-\$2,342,412	No	\$2,253
Kansas	43	\$2,164	\$784	\$23,930,010	\$4,579,775	No	\$2,164
Nebraska	44	\$1,828	-\$15	\$25,506,522	-\$177,195	Yes	\$8,585
North Dakota	45	\$531	-\$40	\$564,009	\$13,172	No	\$531
Idaho	No Program	\$0	\$0	\$0	\$0	NA	\$0
Indiana	No Program	\$0	\$0	\$0	\$0	NA	\$0
New Hampshire	No Program	\$0	\$0	\$0	\$0	NA	\$0
South Dakota	No Program	\$0	\$0	\$0	\$0	NA	\$0
Utah	No Program	\$0	\$0	\$0	\$0	NA	\$0
Wyoming	No Program	\$0	\$0	\$0	\$0	NA	\$0
50 states + DC		\$5,374	-\$3	\$8,750,666,956	\$301,427,739		\$6,188
Guam		\$4,901	-\$394	\$352,876	-\$23,078	No	\$4,901

For details about how these figures were calculated, see the Methodology section and Roadmap to the State Profile Pages.

\* Vermont did not report spending information for 2018-2019 so their 2017-2018 spending is used here. They could not break out the state, local, and federal spending (other PDG) from the total

amount reported. Therefore, the portions of total spending attributable to state, local, and federal sources were estimated based on K–12 spending. \*\* Wisconsin 4K could not break out the state and local spending from the total amount reported. Therefore, the portions of total spending attributable to state and local sources were estimated based on information from 2017-2018.

\*\*\* 1,413 children with instructional IEPs were served in Iowa's SWVPP program but were funded by sources not reported by the state. Similar to prior years, these children were removed from the perchild spending calculations.

#### REFERENCES

<sup>1</sup> Data come from: U.S. Census Bureau, American Community Survey, Table S1401. State data are 1-year estimates. Retrieved from: https://data.census.gov/cedsci/ table?q=S1401&tid=ACSST1Y2018.S1401 and U.S. Census Bureau, School Enrollment in the United States: October 2018, Tables 2 and 3. Retrieved from: https://www.census.gov/data/ tables/2018/demo/school-enrollment/2018-cps.html

<sup>2</sup> Barnett, W. S. (2011). Effectiveness of early educational intervention. Science, 333, 975–78. Yoshikawa, H., Weiland, C., & Brooks-Gunn, J. (2016). When does preschool matter? The Future of Children, 26(2), 21-35.

- <sup>3</sup> Phillips, D.A., Lipsey, M.W., Dodge, K.A., Haskins, R., Bassok, D., Burchinal, M.R.,...Weiland, C. (2017). Puzzling it out: The current state of scientific knowledge on pre-kindergarten effects, a consensus statement. Washington, DC: Brookings Institution. Downloaded July 24, 2017 from https://www.brookings.edu/wp-content/uploads/2017/04/consensu-statement\_final.pdf. Yoshikawa, H., Weiland, C., Brooks-Gunn, J., Burchinal, M., Espinosa, L. M., Gormley, W. T.,...Zaslow, M. (2013). *Investing in our future: The evidence base on preschool education*. Ann Arbor, MI: Society for Research in Child Development
- <sup>4</sup> Barnett, W. S. (1998). Long-term cognitive and academic effects of early childhood education on children in poverty. Preventive Medicine, 27(2), 204-207. Frede, E.C. (1998). Preschool program quality in programs for children in poverty. In Barnett, W.S., Boocock, S.S. (Eds.), Early care and education for children in poverty (pp. 77-98). Albany, NY: SUNY Press. More recently: Camilli, G., Vargas, S., Ryan, S., & Barnett, W. S. (2010). Meta-analysis of the effects of early education interventions on cognitive and social development. Teachers College Record, 112(3), 579-620.
- <sup>5</sup> Minervino, J. (2014). Lessons from research and the classroom. Seattle, WA: Bill & Melinda Gates Foundation. Phillips et al. (2017). Pianta, R. C., Barnett, W. S., Burchinal, M., & Thornburg, K. R. (2009). The effects of preschool education: What we know, how public policy is or is not aligned with the evidence base, and what we need to know. *Psychological Science in the Public Interest*, 10(2), 49-88. Weiland, C. (2016). Launching Preschool 2.0: A road map to high-quality public programs at scale. *Behavioral Science & Policy*, 2(1), 37-46
- <sup>6</sup> Per child spending was adjusted for state cost of living using the Bureau of Economic Analysis Regional Price Parities from 2017. Retrieved from: https://apps.bea.gov/iTable/iTable. cfm?acrdn=8&isuri=1&reqid=70&step=1#acrdn=8&isuri=1&reqid=70&step=1

### **Special Report:** State Preschool Administration



#### INTRODUCTION

The 2018-2019 *State of Preschool* survey included supplemental questions designed to collect information about statelevel administration of the preschool programs included in this report. Our goal here is to describe how states administer preschool across the country rather than judge the effectiveness of their governance structures.<sup>1</sup>

Just as state preschool programs look different in each state, the oversight of those programs looks different as well. Some states have a small staff responsible for representing a wide-range of early childhood education expertise, while other states have a larger staff where individuals hold more specialized areas of expertise. Either way, state staffing levels are rarely just a matter of the size of the program, but also depend on other program design and policy issues including the division of responsibility between state and local levels.

The supplemental survey began with questions about the number of state staff dedicated wholly or in part to the administration of the state preschool program, followed by questions addressing years of experience, areas of expertise, and required background. States provided information about unfilled positions, as well as what functions, if any, are performed by contracted (non-permanent) staff. Survey questions also asked about the extent to which state staff have access to professional learning experiences on a regular basis.

Data were then collected about the state agency with primary oversight of the state preschool program, determining whether preschool is administered through the state's education agency, child welfare agency, or elsewhere. We were interested in understanding the level of authority granted to the highest ranking state employee with oversight of the program and how that varies across states. Finally, the survey addresses the types of functions carried out by the state agency, as well as those carried out at the local level or by other state agencies.<sup>2</sup>

#### **FINDINGS**

Responses to the 2019 Yearbook survey help answer important questions about how state preschool programs are administered across the country. These questions and their answers are laid out below and include information from 63 programs in 44 states, D.C., and Guam.

#### Which State Agencies Have Primary Oversight of State Pre-K?

The vast majority of state preschool programs (51 of 63) are administered at least partially by the State Education Agency (SEA) (See Table S1). Twelve programs report oversight through the State's Office of School Readiness or Early Childhood, and six state programs report oversight by the State Human Services Agency.

#### How Many States Share Pre-K Oversight Across Agencies?

Fifty-three of 63 state programs (84%) are administered by just one state agency, while ten are administered by more than one (16%). In all ten programs reporting shared oversight, the SEA is one of the agencies providing support.

#### Which States Provide Oversight Through "Other" State Agencies?

Programs in North Dakota, New Mexico, Louisiana, and Arizona are at least partially overseen by other state agencies. In North Dakota, the Department of Commerce oversees the fiscal portion of the programs and the Department of Public Instruction sets programmatic standards. Oversight of Arizona's Quality First Scholarships program is provided through First Things First, which is an organization established by public vote to fund early childhood programs. In Louisiana, the Board of Elementary and Secondary Education operates separately from the SEA to provide oversight for the Louisiana 8(g) program. New Mexico's preschool program has traditionally been jointly administered by the SEA (overseeing services in public settings) and the New Mexico Children, Youth, and Families Department (overseeing services in nonpublic settings). However, recent legislation created a new Early Childhood Education and Care Department, merging state pre-K oversight into one agency. This transition to one agency is still in process.

#### Are Other Parts of the B-5 Continuum Housed Within the Agency that Oversees Pre-K?

Nearly one in three state agencies with oversight of state pre-K are housed in the same agency as the state's child care administrator, and more than half of programs are administered in the agency that also houses the State Head Start Collaboration Director.

#### Who Leads the Administration of Pre-K in State Agencies?

Starting with the highest level of authority, a state agency head (i.e., a state superintendent, commissioner, secretary, or other state agency head) is the highest ranking officer with oversight of state preschool for 24% of state programs (See Figure S1). In some states these individuals are elected (e.g., California and Oklahoma), but in most states they are appointed. The highest ranking official for 21% of state programs is a direct report to the head of a state agency. For 40% of state programs, the highest ranking officer is a direct report to a senior staff member at the state agency (i.e., an individual who reports directly to the agency head) and just two state programs (3%) report oversight by an individual below this level of authority. In 9% of state programs, authority levels were somewhat more complex and did not fit into any of these categories.

#### How Many Staff do State Agencies Dedicate to Pre-K Oversight?

#### What Makes this Information so Illusive?

Across programs, there is tremendous variation in the number of state staff providing oversight for publicly funded pre-K. Some variation is due to the different ways in which states approach oversight of public preschool programs. Some variation is due to reporting differences. Some states provided a thorough count of every staff member even marginally associated with program oversight. Other states reported only staff with significant program responsibilities. Three states with multiple programs were not able to report the number of full-time equivalents (FTEs) for all of their programs (Louisiana, Massachusetts, and Pennsylvania). In three other states with multiple programs (New Jersey, Kansas, and Connecticut), the same staff have oversight over one or more programs, requiring data to be combined across those programs.

#### How Many FTE's Do States Report?

Six programs report fewer than one full-time equivalent assigned to provide program administration, while two report well over 30 FTEs (See Figure S2). Many state programs (29) report somewhere between one and 5.5 FTEs dedicated to the state preschool program. Wisconsin Head Start has one of the smallest state staffs, with just 0.2 FTEs providing program oversight (although it is a small program and has additional oversight provided through federal Head Start). Georgia and Alabama report the largest staff, with 83 and 115 FTEs providing program oversight, respectively.

And yet this still does not provide the full picture of capacity in terms of state staff numbers. When we examine the size of state programs versus the number of state FTEs dedicated to the program, we see ratios that range from one state staff member for every 43 children in Montana, to one state staff member for nearly 100,000 children in California's TK program (See Table S2). These two extremes illustrate some of the determinants of state level staffing. Montana has a very new, and very small, pilot program with much to learn. California's TK program is huge and built on existing public kindergarten with much of the decision making, monitoring and support for increasing quality at the local (county and school district) level. Another insight is suggested by three of the four states meeting all ten of NIEER's quality standards benchmarks being among the ten states with the lowest ratios of state staff to children enrolled.

#### Delving into the Details

To investigate the potential determinants of the number of state FTEs we conducted a simple multivariate statistical analysis to examine the relationships between the number of FTEs and the number of children enrolled, number of quality standards benchmarks met (or whether all four new process quality benchmarks are met), level of funding per child, and whether the program is funded through the school funding formula. All but spending per child predict the number of state FTEs, and together they predict a substantial percentage of the variation across states in the number of FTEs administering preschool. FTEs increase with the number of children enrolled but not linearly, indicating economies of scale with the rate of increase in state FTEs declining as the number of children served becomes large. It appears that states with higher standards for quality have more staff at the state level, not surprising as the state staff play an important role in supporting continuous quality improvement. Finally, the connection with the funding formula suggests that states in which the program is more integrated into the K–12 system rely more on the substantial infrastructure that public education has at local (and sometimes regional) levels for program support and administration.

#### How Many States are Operating with Unfilled Positions?

Thirteen programs reported having at least one vacant position during the entirety of the 2018-2019 school year, and in at least four of these instances the unfilled FTEs were included in the total FTE reported for the program. This suggests that, for the majority of state preschool programs, reported state staffing levels are as large as they are currently intended to get.

#### Which Aspects of Pre-K Programs do State Agencies Oversee?

Twenty-six programs reported sharing programmatic oversight between state and local education agencies, 29 reported sharing fiscal oversight and 20 reported sharing responsibility for the assessment of program quality (See Table S3). As may be expected, local education agencies are at least partially responsible for oversight of pre-K child assessments in the vast majority of programs (87%), whereas only 21% of programs have child assessments conducted via the state. States are most likely to contract out for program quality assessments and least likely to contract out for fiscal oversight and child assessments.

#### What Kinds of Expertise do State Agency Staff Hold?

Despite the relatively small number of staff administering most publicly-funded preschool programs, programs report a wide variety of areas of expertise covered by state agency staff. Research suggests that effective early learning leaders have expertise and a strong understanding of child development and learning, pedagogy that includes pre-K content, supports for dual language learners, professional development strategies and early educator competencies, leadership and management of pre-K programs, and early childhood policy.<sup>3</sup> Over 96% of state agencies with oversight of public preschool report having staff with expertise in child development. The two programs that do not (Missouri Pre-K Foundation Formula and Pennsylvania RTL), each have less than half an FTE dedicated to the preschool program, and reported expertise only in data/ policy analysis and finance; both of these programs are quite small.

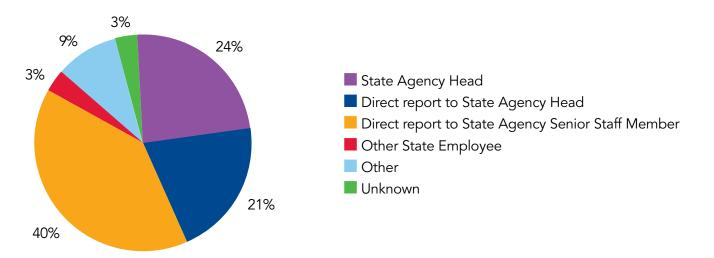
More than 90% of programs also indicated having expertise in curriculum and professional development. In 80% to 90% of preschool programs, state staff have expertise in child assessment, social-emotional development, approaches to learning, English language arts, and data analysis. Between 68% and 77% of programs report having expertise in preschool inclusion/ special education, social studies, math, science, policy analysis, and finance. Finally, just half of state programs have state staff with expertise in bilingual education. This is particularly concerning considering that many of our state programs directly or indirectly target children who are English language learners. Focusing on the nine states with the largest populations of dual language learners, five reported having staff with bilingual expertise (California, Florida, Illinois, New Mexico, and New York) and four did not (Arizona, Nevada, New Jersey, and Texas).

#### What Kind of Background or Training are State Agency Staff Required to Hold?


Of the individuals represented by the state FTEs reported previously, almost 79% have a formal background in early childhood education, which may include a bachelor's degree or higher in early childhood education or experience as an early childhood education teacher. All but two programs (Missouri Pre-K Foundation Formula and Pennsylvania RTL) reported that state staff overseeing the public preschool program are either required to have a background or training in early childhood education prior to employment or are provided with training through formal or in-formal on-the-job training. Again, the two outlying programs are small, with small state staff.

#### How Many Years of Experience do State Staff Have?

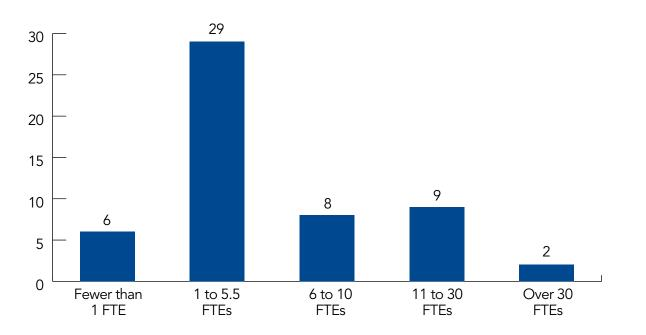
Not surprisingly, the average number of years individuals with oversight of public preschool have worked in their state agency is relatively low at just 5.3 years, although averages ranged from one year (in Alaska and the Missouri Pre-K Foundation Formula Program) to 14 years (across New Jersey's three programs). We also asked states about the greatest number of years an individual overseeing the state pre-K program has worked in the state agency. Across all programs, the average was 10.5 years, with eight states reporting an employee working 20 or more years in the state agency. Guam took the record, reporting an employee with 35 years of state administrative experience (though it should be noted that Guam's preschool program has only been around since 2015).



#### FIGURE S1: HIGHEST RANKING INDIVIDUAL WITH OVERSIGHT OF STATE PRE-K PROGRAM



# FIGURE S2: NUMBER OF STATE PROGRAMS, BY NUMBER OF FULL-TIME EQUIVALENTS (FTEs)



# TABLE S1: STATE AGENCY WITH PRIMARY OVERSIGHT OF STATE PRE-K

### AGENCY WITH DIRECT OVERSIGHT OF STATE PRESCHOOL

WHERE AGENCY IS HOUSED

	AGENCY WITH DIRECT OVERSIGHT OF STATE PRESCHOOL				WHERE AGENCY IS HOUSED		
		Office of school	Head Start	Human		Samo agonov as	Same agency as state's Head Start
De	epartment of	readiness or early	collaboration	services		state's child care	collaboration
STATE	education	childhood	office	agency	Other	administrator	director
Alabama		V					V
Alaska	~		· · · · · · · · · · · · · · · · · · ·				~
Arizona	•				~		•
Arkansas	~			~	•		
California CSPP	~			•		<ul> <li>✓</li> </ul>	<b>v</b>
California CSI I	v v					V	~
Colorado	v v						
Connecticut CDCC	v	~					~
Connecticut SR		V				V	v v
Connecticut Smart Start		V				V	~
Delaware	<ul> <li>✓</li> </ul>						v v
District of Columbia	v v						v v
Florida	v v	V					V V
	V	V					v v
Georgia Hawaii		V V				V	V V
		· ·					<i>v</i>
Illinois	V						.1
lowa Shared Visions Iowa SWVPP	V						V
Kansas Preschool Pilot	<i>v</i>						
Kansas State Pre-K	V						
Kentucky	<b>v</b>						
Louisiana 8(g)					~		
Louisiana LA 4	<i>v</i>						
Louisiana NSECD	<b>v</b>						
Maine	~						V
Maryland	~					<ul> <li>✓</li> </ul>	<b>v</b>
Massachusetts UPK	~					<ul> <li>✓</li> </ul>	V
Massachusetts Ch 70	~						
Michigan	~					<ul> <li>✓</li> </ul>	<ul> <li>✓</li> </ul>
Minnesota HdSt*	~	<ul> <li>✓</li> </ul>	~				V
Minnesota VPK/SRP	~	<ul> <li>✓</li> </ul>					V
Mississippi	~						
Missouri Preschool Program	~						
Missouri Pre-K FF	~						
Montana				<i>v</i>		<ul> <li>✓</li> </ul>	V
Nebraska	~						V
Nevada	<b>v</b>	<ul> <li>✓</li> </ul>					V
	<b>v</b>						~
New Jersey Abbott	-						-
New Jersey ECPA	~						v
New Jersey ECPA New Jersey ELLI	<b>v</b>						<mark> 、 、 、 、 、 、 、 、 、 、 、 、 、 、 、 、 、 、 、</mark>
New Jersey ECPA New Jersey ELLI New Mexico	V V				~	<i>v</i>	-
New Jersey ECPA New Jersey ELLI New Mexico New York	<b>v</b>				<b>v</b>	<i>v</i>	<mark> 、 、 、 、 、 、 、 、 、 、 、 、 、 、 、 、 、 、 、</mark>
New Jersey ECPA New Jersey ELLI New Mexico New York North Carolina	V V			V		V	<mark> 、 、 、 、 、 、 、 、 、 、 、 、 、 、 、 、 、 、 、</mark>
New Jersey ECPA         New Jersey ELLI         New Mexico         New York         North Carolina         North Dakota	V V V			V	V	V	V V V
New Jersey ECPA         New Jersey ELLI         New Mexico         New York         North Carolina         North Dakota         Ohio	✓ ✓ ✓ ✓			V		<i>v</i>	<mark> 、 、 、 、 、 、 、 、 、 、 、 、 、 、 、 、 、 、 、</mark>
New Jersey ECPA         New Jersey ELLI         New Mexico         New York         North Carolina         North Dakota         Ohio         Oklahoma	V V V V			V			V V V
New Jersey ECPA         New Jersey ELLI         New Mexico         New York         North Carolina         North Dakota         Ohio         Oklahoma         Oregon Pre-K	> > > > > > > >			V		~	V V V
New Jersey ECPA         New Jersey ELLI         New Mexico         New York         North Carolina         North Dakota         Ohio         Oklahoma         Oregon Pre-K         Oregon Preschool Promise	V           V           V           V           V           V           V           V           V           V           V           V           V           V			¥			V V V
New Jersey ECPA         New Jersey ELLI         New Mexico         New York         North Carolina         North Dakota         Ohio         Oklahoma         Oregon Pre-K         Oregon Preschool Promise         Pennsylvania RTL	V       V			<b>v</b>		v v	V V V
New Jersey ECPANew Jersey ELLINew MexicoNew YorkNorth CarolinaNorth DakotaOhioOklahomaOregon Pre-KOregon Preschool PromisePennsylvania RTLPennsylvania HSSAP	V       V			<b>v</b>		v v v	V V V
New Jersey ECPA         New Jersey ELLI         New Mexico         New York         North Carolina         North Dakota         Ohio         Oklahoma         Oregon Pre-K         Oregon Preschool Promise         Pennsylvania RTL         Pennsylvania HSSAP         Pennsylvania K4 & SBPK	V       V			•		レ レ レ レ レ	V V V
New Jersey ECPA         New Jersey ELLI         New Mexico         New York         North Carolina         North Dakota         Ohio         Oklahoma         Oregon Pre-K         Oregon Preschool Promise         Pennsylvania RTL         Pennsylvania HSSAP         Pennsylvania K4 & SBPK         Pennsylvania PKC	V       V			•		v v v	V V V
New Jersey ECPA         New Jersey ELLI         New Mexico         New York         North Carolina         North Dakota         Ohio         Oklahoma         Oregon Pre-K         Oregon Preschool Promise         Pennsylvania RTL         Pennsylvania HSSAP         Pennsylvania K4 & SBPK         Pennsylvania PKC         Rhode Island				•		レ レ レ レ レ	V V V
New Jersey ECPA         New Jersey ELLI         New Mexico         New York         North Carolina         North Dakota         Ohio         Oklahoma         Oregon Pre-K         Oregon Preschool Promise         Pennsylvania RTL         Pennsylvania HSSAP         Pennsylvania K4 & SBPK         Pennsylvania PKC         Rhode Island         South Carolina	✓ ✓ ✓ ✓ ✓ ✓ ✓ ✓ ✓ ✓ ✓ ✓ ✓ ✓ ✓ ✓ ✓ ✓ ✓	✓ (First Steps)		V		レ レ レ レ レ	
New Jersey ECPA         New Jersey ELLI         New Mexico         New York         North Carolina         North Dakota         Ohio         Oklahoma         Oregon Pre-K         Oregon Preschool Promise         Pennsylvania RTL         Pennsylvania K4 & SBPK         Pennsylvania FKC         Rhode Island         South Carolina         Tennessee	✓ ✓ ✓ ✓ ✓ ✓ ✓ ✓ ✓ ✓ ✓ ✓ ✓ ✓ ✓ ✓ ✓ ✓ ✓			•		レ レ レ レ レ	V V V
New Jersey ECPA         New Jersey ELLI         New Mexico         New York         North Carolina         North Dakota         Ohio         Oklahoma         Oregon Pre-K         Oregon Preschool Promise         Pennsylvania RTL         Pennsylvania K4 & SBPK         Pennsylvania PKC         Rhode Island         South Carolina         Tennessee         Texas	✓ ✓ ✓ ✓ ✓ ✓ ✓ ✓ ✓ ✓ ✓ ✓ ✓ ✓ ✓ ✓ ✓ ✓ ✓	✓ (First Steps)				レ レ レ レ レ	
New Jersey ECPANew Jersey ELLINew MexicoNew YorkNorth CarolinaNorth DakotaOhioOklahomaOregon Pre-KOregon Preschool PromisePennsylvania RTLPennsylvania HSSAPPennsylvania K4 & SBPKPennsylvania PKCRhode IslandSouth CarolinaTennesseeTexasVermont	✓ ✓ ✓ ✓ ✓ ✓ ✓ ✓ ✓ ✓ ✓ ✓ ✓ ✓ ✓ ✓ ✓ ✓ ✓			✓		レ レ レ レ レ	
New Jersey ECPANew Jersey ELLINew MexicoNew YorkNorth CarolinaNorth DakotaOhioOklahomaOregon Pre-KOregon Preschool PromisePennsylvania RTLPennsylvania HSSAPPennsylvania K4 & SBPKPennsylvania PKCRhode IslandSouth CarolinaTennesseeTexasVermontVirginia	✓ ✓ ✓ ✓ ✓ ✓ ✓ ✓ ✓ ✓ ✓ ✓ ✓ ✓ ✓ ✓ ✓ ✓ ✓			✓			V V V V V
New Jersey ECPA         New Jersey ELLI         New Mexico         New York         North Carolina         North Dakota         Ohio         Oklahoma         Oregon Pre-K         Oregon Preschool Promise         Pennsylvania RTL         Pennsylvania K4 & SBPK         Pennsylvania PKC         Rhode Island         South Carolina         Texas         Vermont         Virginia         Washington	レ レ レ レ レ レ レ レ レ レ し し し し し し し し し し し し し			V V		V V V V V	V       V       V       V       V       V       V       V       V       V       V       V       V       V       V
New Jersey ECPA         New Jersey ELLI         New Mexico         New York         North Carolina         North Dakota         Ohio         Oklahoma         Oregon Pre-K         Oregon Preschool Promise         Pennsylvania RTL         Pennsylvania K4 & SBPK         Pennsylvania FKC         Rhode Island         South Carolina         Tennessee         Texas         Vermont         Virginia         Washington         West Virginia	<ul> <li>✓</li> <li>✓<td></td><td></td><td>×</td><td></td><td></td><td></td></li></ul>			×			
New Jersey ECPA         New Jersey ELLI         New Mexico         New York         North Carolina         North Dakota         Ohio         Oklahoma         Oregon Pre-K         Oregon Preschool Promise         Pennsylvania RTL         Pennsylvania K4 & SBPK         Pennsylvania PKC         Rhode Island         South Carolina         Tennessee         Texas         Vermont         Virginia         Washington         Wisconsin 4K	✓ ✓ ✓ ✓ ✓ ✓ ✓ ✓ ✓ ✓ ✓ ✓ ✓ ✓			V V		V V V V V	V       V       V       V       V       V       V       V       V       V       V       V       V       V       V       V       V       V       V
New Jersey ECPA         New Jersey ELLI         New Mexico         New York         North Carolina         North Dakota         Ohio         Oklahoma         Oregon Pre-K         Oregon Preschool Promise         Pennsylvania RTL         Pennsylvania K4 & SBPK         Pennsylvania PKC         Rhode Island         South Carolina         Tennessee         Texas         Vermont         Virginia         Washington         West Virginia         Wisconsin HdSt*	✓ ✓ ✓ ✓ ✓ ✓ ✓ ✓ ✓ ✓ ✓ ✓ ✓ ✓			V V		V V V V V	
New Jersey ECPA         New Jersey ELLI         New Mexico         New York         North Carolina         North Dakota         Ohio         Oklahoma         Oregon Pre-K         Oregon Preschool Promise         Pennsylvania RTL         Pennsylvania K4 & SBPK         Pennsylvania PKC         Rhode Island         South Carolina         Tennessee         Texas         Vermont         Virginia         Washington         Wisconsin 4K	✓ ✓ ✓ ✓ ✓ ✓ ✓ ✓ ✓ ✓ ✓ ✓ ✓ ✓			V V		V V V V V	V       V       V       V       V       V       V       V       V       V       V       V       V       V       V       V       V       V       V

\* These state programs provide supplemental funding to Head Start programs, and primary oversight for these programs is at the federal level.

# TABLE S2: STATE PRE-K ENROLLMENT IN RELATION TO SIZE OF STATE AGENCY ADMINISTRATION (2018-2019)

STATE/PROGRAM	Children per state staff FTE	2019 pre-K enrollment	State agency FTEs	2019 Yearbook benchmarks
Montana	43	340	8	6
Guam	72	72	1	6
Hawaii	83	415	5	8
Alabama	163	18,756	115	10
Delaware	423	845	2	9
Nevada	428	2,139	5	7
Louisiana 8(g)	560	2,296	4.1	7
Washington	562	13,491	24	8
Rhode Island	720	1,080	1.5	10
Mississippi	850	1,954	2.3	10
Iowa Shared Visions	866	1,299	1.5	6
Oregon Preschool Promise	875	1,531	1.75	5
Missouri Preschool Program	887	1,330	1.5	9
Georgia	970	80,493	83	8
South Carolina	1,180	28,622	24.25	7
Minnesota HdSt	1,202	1202	1	8
New Mexico	1,250	11,251	9	9
Alaska	1,304	1,304	1	1
Connecticut CDCC	1,341	2,481	1.85	5
Pennsylvania HSSAP + PKC	1,540	32,332	21	7.6
Arkansas	1,682	20,186	12	8
North Carolina	1,762	29,509	16.75	8
Arizona	1,803	5,410	3	3
Connecticut Smart Start	1,860	651	0.35	6
	2,461	13,534	5.5	9
West Virginia North Dakota			0.4	
Oregon Pre-K	2,655 2,900	1,062 7,829	2.7	2 8
			3	7
Vermont	2,987	8,962		
Maine Wisconsin HdSt	3,058 3,075	6,115 615	0.2	<mark>9</mark> 7
			6	8
Kentucky	3,559	21,351		
Colorado	3,657	21,944	6	4
Michigan	4,111	37,140	9.04	10
Maryland	4,580	32,062	/	5
Minnesota VPK/SRP California CSPP	4,690	7,035	1.50	
	4,793	140,920	29.4	6
Virginia	5,045	17,657	3.5	6
District of Columbia	5,505	13,763	2.5	4
Nebraska	5,939	13,957	2.35	<u> </u>
Ohio	5,957	17,870		
Connecticut SR	6,090	11,876	1.95	5
Illinois	6,211	81,161	13.07	8
Pennsylvania RTL	7,066	3,533	0.5	5
New Jersey (all programs)	8,085	52,553	6.5	8
New York	9,716	126,302	13	7
Iowa SWVPP	11,613	26,710	2.3	8
Florida	14,469	173,633	12	2
Tennessee	17,879	17,879	1	8
Kansas (all programs)	18,433	11,060	0.6	4
Wisconsin 4K	20,401	51,003	2.5	3
Oklahoma	21,303	42,606	2	9
Texas	23,892	238,921	10	3
Missouri Pre-K FF	44,580	4,458	0.1	5
California TK	95,176	104,694	1.1	3

## TABLE \$3: ENTITIES RESPONSIBILITIES FOR SPECIFIC OVERSIGHT OF PUBLICLY-FUNDED PRE-K PROGRAMS

FUNCTION	State agency with oversight of pre-K	Another state agency	State contractors	Local education agencies	Other	Not required
Child Assessments	20.9%	0.0%	7.5%	89.3%	11.8%	15.6%
Programmatic Oversight	87.3%	5.0%	15.4%	66.7%	6.1%	6.5%
Fiscal Oversight	94.5%	7.7%	7.7%	70.2%	6.3%	3.2%
Program Quality Assessments	67.3%	12.2%	40.0%	70.8%	23.5%	14.7%
Development of Learning Standards	90.9%	22.5%	13.2%	29.3%	3.1%	6.5%

Note: Many programs report multiple entities responsible for specific functions. Therefore, percentages add up to more than 100%.



## REFERENCES

- <sup>1</sup> To date, research has not determined which structure is more effective, however the importance of coordinating services within the state has been documented. For more information, see: Wechsler, M., Kirp, D., Tinubu Ali, T., Gardner, M., Maier, A., Melnick, H., & Shields, P. (2016). The road to high-quality early learning: Lessons from the states. Palo Alto: Learning Policy Institute. https://learningpolicyinstitute.org/sites/default/files/product-files/Road\_to\_High\_Quality\_Early\_Learning\_REPORT.pdf; and Kagan, S. L., & Kauerz, K. (2012). Looking forward: Four steps for early childhood system building. In S. L. Kagan & K. Kauerz (Eds.), *Early childhood systems: Transforming early learning* (pp. 283-302). Teachers College Press.
- <sup>2</sup> Key functions have been identified in terms of what a state office responsible for the oversite of preschool should ideally do to coordinate and support implementation. These functions include the development of preschool standards, allocation of funds and accountability mechanisms, using data for decision making, and supporting programs to achieve the highest level of quality. For more information, see: Ponder, K. (2012). A state vision for an early childhood system: Meaningful governance. In S. L. Kagan & K. Kauerz (Eds.), *Early childhood systems: Transforming early learning* (pp. 41-46). Teachers College Press; and Bruner, C., Stover Wright, M., Gebhard, B., Hibbard, S. (2004). *Building an early learning system: The ABCs of planning and governance structures.* State Early Childhood Policy Technical Assistance Network.
- <sup>3</sup> Most research on the characteristics of effective preschool leaders has focused on school principals, preschool center directors, and other site-based administrators who oversee pre-K programs. For more information, see: Institute of Medicine (IOM) & National Research Council (INRC) (2015). Transforming the workforce for children birth through age 8: A unifying foundation. The National Academies Press. https://www.nap.edu/catalog/19401/transforming-the-workforce-for-children-birth-through-age-8-a; Sakai, L., Copeman Petig, A., & Austin, L.J.E. (2017). Early Childhood Preparation for School Leaders: Lessons from New Jersey Principal Certification Programs. Center for the Study of Child Care Employment, University of California, Berkeley; and Szekely, A. (2013). Leading for early success: Building school principals' capacity to lead high-quality early education. National Governors Association. https://files.eric.ed.gov/fulltext/ED583163.pdf

## WHAT QUALIFIES AS A STATE PRESCHOOL PROGRAM?

NIEER's State Preschool Yearbook series focuses on state-funded preschool education programs meeting the following criteria:

- The program is funded, controlled, and directed by the state.
- The program serves children of preschool age, usually 3 and/or 4 years old. Although programs in some states serve broader age ranges, programs that serve only infants and toddlers are excluded. The program must reach at least one percent of the 3- or 4-year-old population in the state to be included.
- Early childhood education is the primary focus of the program. This does not exclude programs that offer parent education but does exclude programs that mainly focus on parent education. Programs that focus on parent work status or programs where child eligibility is tied to work status are also excluded.
- The program offers a group learning experience to children at least two days per week.
- State-funded preschool education programs must be distinct from the state's system for subsidized child care. However, preschool programs may be *coordinated* and *integrated* with the subsidy system for child care.
- The program is *not* primarily designed to serve children with disabilities, but services may be offered to children with disabilities.
- State supplements to the federal Head Start program are considered to constitute de facto state preschool programs if they substantially expand the number of children served, and if the state assumes some administrative responsibility for the program. State supplements to fund quality improvements, extended days, or other program enhancements, or to fund expanded enrollment only minimally, are not considered equivalent to a state preschool program.

While ideally this report would identify all preschool education funding streams at the federal, state, and local levels, there are a number of limitations of the data that make this extremely difficult to do. For example, preschool is only one of several types of education programs toward which local districts can target their Title I funds. Many states do not track how Title I funds are used at the local level, and therefore do not know the extent to which they are spent on preschool education. Another challenge involves tracking total state spending for child care, using a variety of available sources, such as Child Care and Development Fund (CCDF) dollars, Temporary Assistance for Needy Families (TANF) funds, and any state funding above and beyond the required matches for federal funds. Although some of these child care funds may be used for high quality, educational, center-based programs for 3- and 4-year-olds that closely resemble programs supported by state-funded preschool education initiatives, it is nearly impossible to determine what proportion of child care funds are spent this way.

## AGE GROUPINGS USED IN THIS REPORT

Children considered to be 3 years old during the 2018-2019 school year are those who will be eligible to enter kindergarten two years later, during the 2020-2021 school year. Children considered to be 4 years old during the 2018-2019 school year were eligible to enter kindergarten one year later, during the 2019-2020 school year. Children considered to be 5 years old during the 2018-2019 school year were already eligible for kindergarten at the beginning of the 2018-2019 school year.

# Roadmap to the State Profile Pages



## How to interpret data on the individual state profiles

For each state with a preschool education program, we include one page with a description of the state's program, followed by a page with data on the program's key features, focusing on access, quality, and resources.

The first page for each state begins with two sets of bar graphs. The first set shows percentages of the state's 3-year-olds and 4-year-olds enrolled in the state preschool program. The second set shows the state's spending per child enrolled in the state preschool program. Both sets of bar graphs depict changes in state preschool over time, from fiscal year 2002 (which corresponds to the 2001-2002 school year) through fiscal year 2019 (which corresponds to the 2018-2019 school year). Due to space constraints, not all years can be included. Instead, data is included for the years ending in 2002, 2005, 2008, 2011, 2014, 2017, 2018, and 2019. Most of the data used for comparison purposes come from NIEER's previous Yearbooks, although spending figures are adjusted for inflation and represent 2019 dollars. In addition, there are some exceptions in cases where states revised data or reported data differently. The percent of children enrolled is calculated using Census estimates of 3- and 4-year-old children in each state.

Following the bar graphs is a brief narrative providing information on the main features of the state's program(s). This includes an overview of preschool enrollment, spending and quality; any new developments; details such as the program's history, the types of settings in which state-funded preschool can be offered, and eligibility criteria. In many cases, the narrative also describes unique or particularly interesting aspects of the state's program(s) that may not be highlighted elsewhere in the report, as well as expected changes for the 2019-2020 school year. Some descriptive information in the narratives was originally based on information found in the reports Seeds of Success from the Children's Defense Fund and Quality Counts 2002 from Education Week.

For the 44 states with preschool programs and the District of Columbia, the bottom of the first page of each state profile presents four numbers showing the state's ranking on the following measures:

- The percentage of the state's 4-year-old population enrolled in the state's preschool program (Access Rankings 4-Year-Olds)
- The percentage of the state's 3-year-old population enrolled in the state's preschool program (Access Rankings 3-Year-Olds)
- State expenditures per child enrolled in the program (Resources Rankings State Spending)
- All reported expenditures per child enrolled in the program, including local and federal spending as well as state spending (Resources Rankings All Reported Spending).

The All Reported Spending ranking often provides a more complete picture of preschool spending in states using local and federal funding sources than the State Spending ranking alone. Because states vary in their ability to report spending from these other sources, however, this ranking is imperfect and sometimes underestimates total spending.

The bottom of the first page of each state profile (including Guam) also presents a box indicating the total number of quality standards benchmarks met.

California, Connecticut, Iowa, Kansas, Louisiana, Massachusetts, Minnesota, Missouri, New Jersey, Oregon, Pennsylvania, and Wisconsin each have more than one distinct preschool education initiative. Therefore, information is presented slightly differently for these states and is explained on their individual profiles.

State profile pages are also given for the six states that did not fund preschool education programs in the 2018-2019 school year. For these states, the table of quality standards is omitted. These profiles do report enrollment data for special education and federally funded Head Start, however. In addition, data on per-child spending for K–12 education and federal Head Start are included. State-funded Head Start spending and enrollment are also provided for no-program states. Profile pages are also included for five U.S. territories that do not offer "state-funded" preschool (American Samoa, Commonwealth of the Northern Mariana Islands, Palau, Puerto Rico, and the Virgin Islands). For these five territories, a narrative is provided, as is information about Head Start and special education.

The following sections provide an overview of information contained in the data tables on the state profile pages and explain why these elements are important. Data in the tables are for the 2018-2019 school year except where noted.

# ACCESS

The Access data table begins with the total state preschool enrollment, which is the number of children of all ages enrolled at a specific point in time. Following that is the percentage of school districts (or other local education authorities, such as counties or parishes) providing state-funded preschool programs. This information shows the extent of the initiative's geographic coverage. Next, the table shows what, if any, income requirement is used in determining eligibility for the program.

Data on the minimum hours of operation (hours per day and days per week) and operating schedule (academic or full calendar year) are shown as additional measures of access because working parents may find it difficult to get their children to and from programs that operate only a few hours a day or week. The amount of time children participate in a preschool program also matters for other reasons, such as influencing the program's effects on children's development and learning.

The Access data table also shows enrollment of 3- and 4-year-old children in two federally funded programs: preschool special education and Head Start. The Head Start enrollment total includes children in the American Indian/Alaskan Native and Migrant & Seasonal Head Start programs where applicable. The final item in the table reports how many children ages 3 and 4 years old are participating in Head Start through state supplemental funds.

Two Access pie charts illustrate the percentages of the state's 3- and 4-year-olds enrolled in the state-funded preschool program(s), special education, and Head Start. The remaining children are categorized as enrolled in "Other/None." These children may be enrolled in another type of private or publicly funded program (e.g., state-subsidized child care) or may not be attending a center-based program at all. This year we estimated at the national level the percent of children in other locally funded programs and private child care. We calculated an unduplicated count for special education percentage in order to more accurately represent the percentage of children served in the state. The special education percentage in the pie chart represents children who are in special education but not enrolled in Head Start or state preschool programs. We also calculated an unduplicated count for Head Start enrollment in order to avoid double counting Head Start children enrolled in state-funded preschool. For the states that were able to report this information, the Head Start percentage does not include children also enrolled in state-funded preschool.

## QUALITY

State policies in critical areas related to quality are shown in the Quality Standards Checklist table. For the second year, we present only the updated set of policies and benchmarks. For each policy area, states receive a checkmark when their policy meets or exceeds the related benchmark standard. The first column in the Quality Standards Checklist table lists the policy that is being evaluated. The second column presents information about each state program's requirements regarding each policy. The third column lists the benchmark for each policy—that is, the rigor of the state requirement needed to meet the benchmark. The fourth column depicts whether the state preschool program's requirements met the benchmark. A box at the bottom of the fourth column displays the total number of benchmarks met by the state program.

The Quality Standards Checklist represents a set of minimum criteria, established by state policy, needed to ensure the effectiveness of preschool education programs, especially when serving children who are at-risk for school failure. Although the checklist is not intended to be an exhaustive inventory of all the features of a high-quality program, each of these research-based standards is essential for setting the groundwork for high-quality experiences for children. Meeting all 10 standards does not necessarily guarantee that a program is of high quality, but no state's prekindergarten policies should be considered fully satisfactory unless all 10 benchmarks are met. Although programs may routinely engage in practices meeting criteria for quality standards, credit is given only when the practices are explicitly required in state policy.

Judgment inevitably plays a role in setting specific benchmarks based on evidence, as research rarely is completely definitive. We have given more weight to the risk of losing substantial benefits by setting benchmarks too low than to the risk of unnecessarily raising costs by setting benchmarks too high, because research has found the benefits of high-quality programs to be substantially greater than the costs. In other words, there is more to lose when programs are weak or ineffective. Nevertheless, the original benchmarks were still conceived as minimum standards. The current benchmarks raise the bar somewhat.

Based on advances in research during more than a decade and a half since establishing the original quality standards benchmarks, we have created the current set, which debuted in the 2016 *Yearbook*. These shift the focus somewhat from policies regarding classroom structure toward policies that shape classroom processes associated with positive child developmental outcomes.<sup>1</sup> Specifically, the current benchmarks introduce one new quality standards benchmark and make substantial changes or enhancements to three others. Below, we explain each benchmark, along with the evidence and reasoning behind it.



We also describe the criteria used to assess whether state policies meet each benchmark:

Benchmark 1. Early Learning and Development Standards (ELDS). A state's ELDS specify a program's goals. Clear and appropriate expectations for learning and development across multiple domains are an essential starting place for quality.<sup>2</sup> States should have comprehensive ELDS covering all areas identified as fundamental by the National Education Goals Panel<sup>3</sup>—children's physical well-being and motor development, social/emotional development, approaches toward learning, language development, and cognition and general knowledge. Neglecting any of these development domains could weaken both short- and long-term effectiveness.<sup>4</sup>

To meet the benchmark, ELDS should be comprehensive and specific to preschool-aged children and vertically aligned with state standards for younger and older children so that children's experiences at each stage build on what has gone before.<sup>5</sup> ELDS also should be aligned with any required child assessments, and sensitive to children's diverse cultural and language backgrounds.<sup>6</sup> Finally, the state must provide some support for those charged with implementing the ELDS so they understand them, such as professional development and additional resources.

Benchmark 2. Curriculum supports. A strong curriculum that is well-implemented increases support for learning and development broadly, and includes specificity regarding key domains of language, literacy, mathematics, and socialemotional development.<sup>7</sup> To meet the benchmark for curriculum support, states must provide guidance or an approval process for selecting curricula, and support for curriculum implementation, such as training or ongoing technical assistance to facilitate adequate implementation of the curriculum.

Benchmark 3. Teacher degree. To meet the benchmark, state policy must require lead teachers in every classroom to have at least a bachelor's degree. This follows recommendations from multiple studies by the Institute of Medicine (IOM) and National Research Council (NRC) of the National Academy of Science recommending that preschool teachers have a BA with specialized knowledge and training in early childhood education.<sup>8</sup> Their conclusions are supported by an analysis of what teachers are expected to know and do in order to be highly effective. Also, a comprehensive review finds that teachers with higher educational levels generally provide higher quality educational environments for young children.<sup>9</sup>

Much of the research has approached the question of teacher degree requirements incorrectly by assuming that teacher qualifications and other program features act independently, are unconstrained by regulation, and are independent of unmeasured contexts that affect outcomes.<sup>10</sup> When multiple program features are interdependent, benchmarking is a more appropriate approach for identifying the features associated with success.<sup>13</sup> We found no examples of programs that have produced large persistent gains in achievement without well-qualified teachers.

It also follows that teacher qualifications should not be expected to have an effect in isolation. Compensation must be adequate to attract and retain strong teachers, regardless of qualifications requirements.<sup>14</sup> We have not made this part of the benchmark due to the difficulty of ascertaining exactly what "adequate compensation" is for each state—but that does not lessen its importance.

Benchmark 4. Teacher specialized training. Institute of Medicine/National Research Council reports have also emphasized that preschool lead teachers should have specialized preparation that includes knowledge of learning, development, and pedagogy specific to preschool-age children.<sup>15</sup> To meet the benchmark, policy must require specialized training in early childhood education and/or child development. We recognize that early childhood teacher preparation programs are variable. States may wish to consider supports to improve programs offered by their state institutions of higher education and alignment with the state ELDS.<sup>16</sup>

Benchmark 5. Assistant teacher degree. All members of a teaching team benefit from preservice preparation. The Child Development Associate (CDA) credential was developed as the entry-level qualification for the field.<sup>17</sup> Other certifications or coursework can provide similar preparation. There has been limited research specific to the qualifications of assistant teachers, but evidence indicates that assistant teacher qualifications are associated with teaching quality. To meet the benchmark, policy must require that assistant teachers hold a CDA or have equivalent preparation based on coursework.<sup>12</sup>

Benchmark 6. Staff professional development. To meet this benchmark both teachers and assistant teachers must be required to have at least 15 hours of annual in-service training. In addition, some professional development must be provided through coaching or similar ongoing classroom-embedded support. Lead and assistant teachers are also required to have annual written individualized professional development plans. Research indicates regular professional learning, including coaching, supports teaching practices related to high-quality experiences for children.<sup>16</sup> Individualized professional development focused on helping teachers improve in their own classrooms has been found more effective than traditional workshops and general professional development.<sup>17</sup> Good teachers actively engage in learning and regular professional development, and there is some evidence for a 15-hour threshold.<sup>18</sup>

Benchmarks 7 and 8. Maximum class size (20) and staff-child ratio (1:10). These two benchmarks are addressed together as they are highly linked in policy and practice. To meet benchmark 7, class size should be limited to at most 20 children. To meet benchmark 8, classes should be permitted to have no more than 10 children per classroom teaching staff member. Small class size and corresponding teacher-child ratios characterize the most effective programs, even though many studies find weak or no association between these features and effectiveness.<sup>19</sup> Yet, it seems clear that smaller classes and fewer children per teacher enable teachers to interact with each child more frequently, to work with smaller groups, and offer each child more individualized attention, which results in better outcomes. The smaller the class, the easier it is for a teacher to develop a good understanding of each child's interests, needs, and capabilities.

What may be the best designed large-scale randomized trial of class size for young children to date found substantive and lasting impacts on achievement and educational success for smaller class sizes in kindergarten.<sup>20</sup> Subsequent efforts to reproduce these results through policy changes elsewhere have been far less successful. Again, we note that key policies regarding program features are not independent of other policies, context, and implementation.

A staff-child ratio of 1:10 is lower than in programs found to have the largest persistent effects, but it is generally accepted by professional opinion. A recent meta-analysis suggests an even lower threshold, below 1 to 7.5 (class size of 15), would be better, and that finding is consistent with experimental evidence for kindergarten.<sup>21</sup> On the other hand, at least one program has produced large short-term gains with a maximum class size of 22 and 1:11 staff to child ratio, just outside the benchmarks.<sup>22</sup>

Benchmark 9. Screenings and referrals. To meet the benchmark, policies should require that preschool programs ensure children receive vision and hearing screenings and at least one additional health screening; as well as referrals when needed.<sup>23</sup> This benchmark recognizes that children's overall well-being and educational success involve not only cognitive development but also physical and mental health.<sup>24</sup> This quality standards benchmark no longer assesses provision of support services. Nearly all state-funded pre-K programs have some requirement for parent engagement and support, and we could not set an evidence-based benchmark that differentiated among them based on effectiveness.

Benchmark 10. This benchmark focuses on state requirements regarding Continuous Quality Improvement System (CQIS). This reflects a shift in focus from compliance to state support for continuous improvement. An effective CQIS operates at local and state levels to ensure that information is gathered regularly on processes and outcomes, and that this information is used to guide program improvement. To meet this benchmark, policy must at a minimum require that (1) data on classroom quality is systematically collected at least annually, and (2) local programs and the state both use information from the CQIS to help improve policy or practice. The use of a cycle of planning, observation, and feedback has characterized highly effective programs.<sup>25</sup>

The original Quality Standards Checklist required that programs should provide at least one meal per day. While nutritious meals are important, this requirement has been removed from the Checklist because whether a program met the requirement was largely determined by whether the program operated for a half day or full school day.



## RESOURCES

The table in the Resources section provides the following information: total state spending for the state preschool program; whether a local match, monetary or in-kind, is required; amount of state Head Start spending; state spending per child enrolled in the program; and all reported (local, state, and federal) spending per child enrolled in the program. These measures show various views of the resources dedicated to state preschool programs, which allows for a more complete picture of a state's commitment to preschool education. For example, a state's total spending may appear low, but may prove to be high relative to the number of children enrolled. On the other hand, a state with a high total funding level may have a low per-pupil spending level if it enrolls a large number of children. In some states, local communities contribute substantial additional funds to state preschool education by using local funding sources or by leveraging federal funding sources. In such cases, the figure that includes all reported spending is the best gauge of the level of available resources, to the extent that information about local and locally allocated federal spending is available. In 2018-2019, several states also utilized carryover from their federal Preschool Development Grant (PDG), which is reflected in the all reported spending number.

The bar chart in the Resources section compares per-child spending in state-funded preschool programs to federal Head Start and K–12 per-child spending. Head Start per-child spending for the 2018-2019 year includes funding only for 3- and 4-year-olds served. Past years' figures have unintentionally included funds for Early Head Start, which made per-child amounts seem artificially higher (although this has been corrected for the past several years). Different colors indicate the different funding sources (local, state, and federal). Separate colors are used to indicate any TANF funds that a state directs toward its preschool initiative. While TANF funds are federal dollars, it is the state's decision to devote these funds to preschool education, as opposed to other purposes. Data on the amounts of local and federal preschool funds are included in the bar chart when available.

#### REFERENCES

- <sup>1</sup> Minervino, J. (2014) Lessons from research and the classroom: Implementing high-quality pre-k that makes a difference for young children. Seattle, WA: Bill and Melinda Gates Foundation. Weiland, C. (2016). Launching preschool 2.0: A roadmap to high-quality public programs at scale. Behavioral Sciences & Policy, 2(1). 37-46. Yoshikawa, H., Weiland, C., Brooks-Gunn, J., Burchinal, M., Espinosa, L. M., Gormley, Jr., W. T., Ludwig, J., & et al. (2013). Investing in our future: The evidence base on preschool education. Ann Arbor, MI: Society for Research in Child Development.
- <sup>2</sup> Bornfreund, L. A., McCann, C., Williams, C., & Guernsey, L. (2014). Beyond subprime learning: Accelerating progress in early education. Washington, DC: New America Foundation. Bowman, B. T., Donovan, M. S., & Burns, M. S. (Eds.). (2001). Eager to learn: Educating our preschoolers. Washington, DC: National Academy Press.
- <sup>3</sup> National Education Goals Panel (1991). The Goal 1 Technical Planning Subgroup report on school readiness. Washington, DC: Author. National Association for the Education of Young Children (2009).
- <sup>4</sup> Shonkoff, J. P., & Phillips, D. A. (Eds.). (2000). From neurons to neighborhoods: The science of early childhood development. Washington, DC: National Academy Press.
- <sup>5</sup> Kauerz, K., & Coffman, J. (2013). Framework for planning, implementing, and evaluating preK-3rd grade approaches. Seattle: University of Washington, College of Education. Minervino (2014). Tout, K., Halle, T., Daily, S., Albertson-Junkans, L., & Moodie, S. (2013). The research base for a birth through age eight state policy framework. Washington, DC: Alliance for Early Success and Child Trends.
- <sup>6</sup> Espinosa, L. M. (2010). Getting it right for young children from diverse backgrounds: Applying research to improve practice. Upper Saddle River, NJ: Pearson Education, Inc.
- <sup>7</sup> Burchinal, M. (2018). Measuring Early Care and Education Quality. *Child Development Perspectives*, *12*(1), 3-9. Clements, D. H., & Sarama, J. (2008). Experimental evaluation of the effects of a research-based preschool mathematics curriculum. *American Educational Research Journal*, *45*, 443-494. Frede, E.C. (1998). Preschool program quality in programs for children in poverty. In Barnett, W.S., Boocock, S.S. (Eds.), Early care and education for children in poverty (pp. 77–98). Albany, NY: SUNY Press. Minervino (2014). Phillips, D.A., Lipsey, M.W., Dodge, K.A., Haskins, R., Bassok, D., Burchinal, M.R.,...Weiland, C. (2017). Puzzling it out: The current state of scientific knowledge on pre-kindergarten effects, a consensus statement. Washington, DC: Brookings Institution. Downloaded July *24*, 2017 from https://www.brookings.edu/wp-content/uploads/2017/04/consensus-statement\_final.pdf. Weiland (2016). Yoshikawa et al. (2013).
- <sup>8</sup> Bowman et al. (2001). Institute of Medicine and National Research Council (2015). *Transforming the workforce for children, youth through age 8*. Washington, D.C.: The National Academies Press.
- <sup>9</sup> Manning, M., Garvis, S., Fleming, C., & Wong, G. T. (2017). The Relationship between Teacher Qualification and the Quality of the Early Childhood Care and Learning Environment: A Systematic Review. Campbell collaboration. Downloaded August 15, 2017 from https://www.campbellcollaboration.org/library/teacher-qualification-and-quality-of-early-childhood-careand-learning.html
- <sup>10</sup> Bogard, K., Traylor, F., & Takanishi, R. (2008). Teacher education and PK outcomes: Are we asking the right questions?. Early Childhood Research Quarterly, 23(1), 1-6. Falenchuk, O., Perlman, M., McMullen, E., Fletcher, B., & Shah, P. S. (2017). Education of staff in preschool aged classrooms in child care centers and child outcomes: A meta-analysis and systematic review. PloS one, 12(8), e0183673. Lin, Y. C., & Magnuson, K. A. (2018). Classroom quality and children's academic skills in child care centers: Understanding the role of teacher qualifications. Early Childhood Research Quarterly, 42, 215-227.
- 11 Bassok, D., Fitzpatrick, M., Greenberg, E., & Loeb, S. (2016). Within- and between-sector quality differences in early childhood education and care. Child Development, 87(5), 1627-1645.
- <sup>12</sup> King, E. K., Johnson, A. V., Cassidy, D. J., Wang, Y. C., Lower, J. K., & Kintner-Duffy, V. L. (2016). Preschool teachers' financial well-being and work time supports: Associations with children's emotional expressions and behaviors in classrooms. *Early Childhood Education Journal*, 44(6), 545-553. Whitebook, M., Phillips, D., & Howes, C. (2014). Worthy work, STILL unlivable wages: The early childhood workforce 25 years after the National Child Care Staffing Study. *Berkeley, CA: Center for the Study of Child Care Employment*.
- <sup>13</sup> Institute of Medicine and National Research Council (2015). Also: Bowman et al. (2001). Fukkink, R. G., & Lont, A. (2007). Does training matter? A meta-analysis and review of caregiver training studies. Early childhood research quarterly, 22(3), 294-311.
- <sup>14</sup> Early, D. M., & Winton, P. J. (2001). Preparing the workforce: Early childhood teacher preparation at 2-and 4-year institutions of higher education. *Early Childhood Research Quarterly*, 16(3), 285-306. Whitebook, M., & Ryan, S. (2011). Degrees in Context: Asking the Right Questions about Preparing Skilled and Effective Teachers of Young Children. Preschool Policy Brief. Issue 22. New Brunswick, NJ: National Institute for Early Education Research.
- <sup>15</sup> Bowman et al. (2001). Institute of Medicine and National Research Council (2015). Han, J., & Neuharth-Pritchett, S. (2010). Beliefs about classroom practices and teachers' education level: An examination of developmentally appropriate and inappropriate beliefs in early childhood classrooms. *Journal of Early Childhood Teacher Education*, 31(4), 307-321. Heisner, M. J., & Lederberg, A. R. (2011). The impact of Child Development Associate training on the beliefs and practices of preschool teachers. *Early Childhood Research Quarterly*, 26(2), 227-236. Kagan, S. L., & Cohen, N. E. (1997). Not by chance: Creating an early care and education system for America's children [Abridged report]. New Haven, CT: Bush Center in Child Development and Social Policy, Yale University.
- <sup>16</sup> Biancarosa, G., Bryk, A. S., & Dexter, E. R. (2010). Assessing the value-added effects of literacy collaborative professional development on student learning. The Elementary School Journal, 111(1), 7-34. Clements, D. H., & Sarama, J. (2008). Experimental evaluation of the effects of a research-based preschool mathematics curriculum. American Educational Research Journal, 45, 443-494. Hawley, W. & Valli, L. (1999). The essentials of effective professional development: A new consensus in L. Darling-Hammond & G. Sykes (Eds.). Teaching as the Learning Profession. Handbook of Policy and Practice, Jossey-Bass Publishers, San Francisco. Institute of Medicine and National Research Council (2015). Minervino (2014). Phillips et al. (2017). Pianta et al. (2009). Weber, R. & Trauten, M. (2008). A review of the research literature: Effective investments in child care and early education profession. Oregon State University, Family Policy Program, Oregon Childcare Research Partnership. Whitebook, M., & Bellm, D. (2013). Supporting teachers as learners: A guide for mentors and coaches in early care and education. Washington, DC: American Federation of Teachers. Weiland (2016). Yoshikawa et al. (2013).
- <sup>17</sup> Pianta, R., Downer, J., & Hamre, B. (2016). Quality in early education classrooms: Definitions, gaps, and systems. Future of Children, 26, 119-137. Weiland (2016). Yoshikawa et al. (2013).
- <sup>18</sup> Bowman et al. (2001). Frede (1998). Egert, F., Fukkink, R. G., & Eckhardt, A. G. (2018). Impact of In-Service Professional Development Programs for Early Childhood Teachers on Quality Ratings and Child Outcomes: A Meta-Analysis. *Review of Educational Research*, 0034654317751918. Frede (1998). Kraft, M. A., Blazar, D., & Hogan, D. (2016). The effect of teacher coaching on instruction and achievement: A meta-analysis of the causal evidence. *Review of Educational Research*, Landry, S. H., Anthony, J. L., Swank, P. R., & Monseque-Bailey, P. (2009). Effectiveness of comprehensive professional development for teachers of at-risk preschoolers. *Journal of Educational Psychology*, 101(2), 448. Rudd, L. C., Lambert, M. C., Satterwhite, M., & Smith, C. H. (2009). Professional development + coaching = enhanced teaching: Increasing usage of math mediated language in preschool classrooms. *Early Childhood Education Journal*, *37*(1), 63-69. Whitebook, Howes, & Phillips (1989) found that teachers receiving more than 15 hours of training were more appropriate, positive, and engaged with children in their teaching practices.
- <sup>19</sup> Bowman et al. (2001). National Association for the Education of Young Children (2005). NAEYC early childhood program standards and accreditation criteria. Washington, DC: Author. NICHD Early Child Care Research Network (1999). Child outcomes when child care center classes meet recommended standards for quality. American Journal of Public Health, 89, 1072-1077. Perlman, M., Falenchuk, O., Fletcher, B., McMullen, E., Beyene, J., & Shah, P. S. (2016). A systematic review and meta-analysis of a measure of staff/child interaction quality (the classroom assessment scoring system) in early childhood education and care settings and child outcomes. PloS One, 11(12), e0167660. Reynolds, A. J., Hayakawa, M., Ou, S. R., Mondi, C. F., Englund, M. M., Candee, A. J., & Smerillo, N. E. (2017). Scaling and sustaining effective early childhood programs through school–family–university collaboration. Child Development, 88(5), 1453-1465.
- <sup>20</sup> Nye, B., Hedges, L. V., & Konstantopoulos, S. (1999). The long-term effects of small classes: A five-year follow-up of the Tennessee class size experiment. Educational Evaluation and Policy Analysis, 21(2), 127-142.
- <sup>21</sup> Evidence suggesting value to lower thresholds comes from Bowne, J., Magnuson, K. A., Schindler, H. S, Duncan, G. J., & Yoshikawa, H. (2017). A meta-analysis of class sizes and ratios in early childhood education programs: Are thresholds of quality associated with greater impacts on cognitive, achievement, and socioemotional outcomes? *Education Evaluation and Policy Analysis.* 39(3), 407-428.
- <sup>22</sup> Weiland, C., & Yoshikawa, H. (2013). Impacts of a prekindergarten program on children's mathematics, language, literacy, executive function, and emotional skills. *Child Development*, 84(6), 2112-2130.
- <sup>23</sup> For some children, preschool provides the first opportunity to detect vision, hearing, and health problems that may impair a child's learning and development. This opportunity should not be missed. Meisels, S. J., & Atkins-Burnett, S. (2000). The elements of early childhood assessment. In J. P. Shonkoff & S. J. Meisels (Eds.). Handbook of early childhood intervention (pp. 231-257). New York: Cambridge University Press. Tout et al. (2013).
- <sup>24</sup> Blair (2002). School readiness: Integrating cognition and emotion in a neurobiological conceptualization of children's functioning at school entry. American Psychologist, 57, 111-127. Janus, M., & Duku, E. (2010). The school entry gap: Socioeconomic, family, and health factors associated with children's school readiness to learn. Early Education and Development, 18, 375-403.
- <sup>25</sup> Barnett, W. S., Frede, E. C. (2017). Long-term effects of a system of high-quality universal preschool education in the United States. In Blossfeld, H.-P., Kulic, N., Skopek, J., Triventi, M. (Eds.), Childcare, early education and social inequality: An international perspective (pp. 152–172). Cheltenham, UK: Edward Elgar. Bowman et al. (2001). Derrick-Mills, T., Sandstrom, H., Pettijohn, S., Fyffe, S., & Koulish, J. (2014). Data use for continuous quality improvement: What the Head Start field can learn from other disciplines, a literature review and conceptual framework (OPRE Report 2014-77). Washington, DC: Office of Planning, Research and Evaluation, Administration for Children and Families. U.S. Department of Health and Human Services. Egert et al. (2018). Institute of Medicine and National Research Council (2015). Minervino (2014). Weiland (2016).

# Guide to State Profiles

# ACCESS

Total state pre-K enrollment	Number of children of all ages in state pre-K program
School districts that offer state program	Percentage of school districts in state where program is offered
Income requirement	
Minimum hours of operation	Minimum hours per day and days per week program operates
Operating schedule	Annual schedule of operation (school/academic year or full calendar year)
Special education enrollment, ages 3 and 4	
Federally funded Head Start enrollment, ages 3 and	nd 4Number of slots for 3- and 4-year-olds in Head Start funded with federal money
State-funded Head Start enrollment, ages 3 and 4	Number of slots for 3- and 4-year-olds in Head Start funded with state money

# QUALITY STANDARDS CHECKLIST

POLICY	STATE PRE-K REQUIREMENT
Early learning & development standards	Comprehensive, aligned with state infant & toddler and K–3 or college & career ready standards, aligned with child assessments, supported, and culturally sensitive
Curriculum supports	Approval process for selecting curricula and supports in place for curriculum implementation
Teacher degree	Lead teacher must have a BA, at minimum
Teacher specialized training	Lead teacher must have specialized training in a pre-K area
Assistant teacher degree	Assistant teacher must have a CDA or equivalent, at minimum
	cher and assistant teacher must receive at least 15 hours/year of in-service levelopment and training, individualized annual professional development plans, and coaching
Maximum class size	Maximum number of children per classroom must be 20 or fewer
Staff-child ratio	Lowest acceptable ratio of staff to children in classroom (e.g., maximum number of students per teacher) must be 1:10 or better
Screening & referral	Screenings and referrals for vision, hearing, and health must be required
Continuous qualitySystema improvement system	atic structured observations of classroom quality and information collected is used for classroom/program improvement at the state and local levels

# RESOURCES

Total state pre-K spending	
Local match required?	Whether state requires local providers to match state monetary contributions to program
State Head Start spending	Total state funds spent to supplement Head Start program
State spending per child enrolled	Amount of state funds spent per child participating in pre-K program
All reported spending per child enrolled	Amount of all reported funds (local, state, and federal) spent per child participating in pre-K program

# **GLOSSARY OF ABBREVIATIONS**

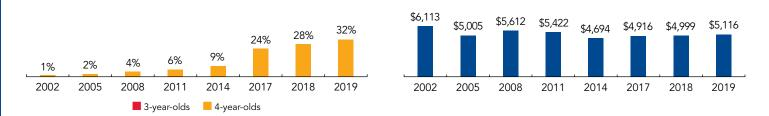
AA	Associate of Arts	FTE	Full-time Equivalent
ACF	Administration for Children and Families	FY	Fiscal Year
AEPS	Assessment, Evaluation, and Programming System	GED	General Equivalency Diploma
	for Infants and Children	HdSt	Head Start
ASQ-3/	Ages & Stages Questionnaires, Third Edition/Ages	HSD	High School Diploma
ASQ-SE	& Stages Questionnaires - Social Emotional	IDEA	Individuals with Disabilities Education Act
В–	Denotes that the age range covered by a teaching license begins at birth (e.g., B–3 = birth–grade 3)	IEP	Individualized Education Plan
BA	Bachelor of Arts	IFSP	Individualized Family Service Plan
BMI	Body Mass Index	IOM	Institute of Medicine
BS	Bachelor of Science	ITERS	Infant/Toddler Environment Rating Scale
CACFP	Child and Adult Care Food Program	К	Kindergarten
CBO	Community-Based Organization	KEA/KRA	Kindergarten Entry Assessment/Kindergarten Readiness
CCDF	Child Care and Development Fund		Assessment
CD	Child Development	KIDS	Kindergarten Individual Development Survey
CDA	Child Development Associate credential	LEA	Local Education Agency
CLASS	Classroom Assessment Scoring System	MA	Master of Arts
COR	HighScope Child Observation Record	myIGDis	My Individual Growth and Development Indicators
CQIS	Continuous Quality Improvement System	N–	Denotes that the age range covered by a teaching license begins at nursery (e.g., $N-3$ = nursery–grade 3)
DIAL	Developmental Indicators for the Assessment	NA	Not Applicable
DIVE	of Learning	NAEYC	National Association for the Education of
DIBELS	Dynamic Indicators of Basic Early Literacy Skills	NALIC	Young Children
DLL	Dual Language Learner	NCLB	No Child Left Behind
DOE	Department of Education	PALS	Phonological Awareness Literacy Screening
DRA	Developmental Reading Assessment	P–	Denotes that the age range covered by a teaching
DRDP	Desired Results Developmental Profile		license begins at preschool (e.g., P-4 = preschool-
DSC	Developing Skills Checklist	DEC	grade 4)
EC	Early Childhood	PEG	Preschool Expansion Grant
ECE	Early Childhood Education	PD	Professional Development
ECERS-3	Early Childhood Environment Rating Scale-Third Edition	PDG	Preschool Development Grant
ECERS-R	Early Childhood Environment Rating Scale-Revised	PDG B-5	Preschool Development Grant Birth through Five
ECSE/	Early Childhood Special Education		Program Information Report (Head Start)
ECE Sp Ec	ł	PPVT	Peabody Picture Vocabulary Test
Ed.D	Doctor of Education Degree	Pre-K	Prekindergarten
Ed.S	Educational Specialist Degree	QRIS	Quality Rating and Improvement System
EE	Elementary Education	RTT RTT-ELC	Race to the Top
ELDS	Early Learning and Development Standards		Race to the Top - Early Learning Challenge State Education Agency
ELL	English Language Learner	SEA SMI	State Education Agency State Median Income
ELLCO	Early Language and Literacy Classroom Observation		Special Education
ELS	Early Learning Standards	SpEd TANF	Temporary Assistance to Needy Families
EPSDT	Early Periodic Screening, Diagnosis, and Treatment	T.E.A.C.H.	
ERS	Environmental Rating Scale	п.е. <b>д.с</b> .п.	(T.E.A.C.H. Early Childhood Project)
ESL	English as a Second Language	TS GOLD	Teaching Strategies GOLD
FCCERS	Family Child Care Environment Rating Scale	USDA	United States Department of Agriculture
FPL	Federal Poverty Level	WSS	Work Sampling System
FRPL	Free or reduced-price lunch		

State Profiles

# Alabama

PERCENT OF STATE POPULATION ENROLLED

## STATE SPENDING PER CHILD ENROLLED (2019 DOLLARS)



## OVERVIEW

Alabama First Class Pre-K enrolled 18,756 children in 2018-2019, an increase of 2,705 children from the prior year. State funding totaled \$95,962,050, up \$15,729,732 (20%), adjusted for inflation, since last year. State spending per child equaled \$5,116 in 2018-2019, up \$118 from 2017-2018, adjusted for inflation. Alabama met 10 of 10 quality standards benchmarks.

## WHAT'S NEW

The Alabama Department of Early Childhood Education (DECE) was awarded a renewal Preschool Development Grant for Birth through Five in 2019 for almost \$11.2 million annually through 2022 to continue the work that began in 2018. Additionally, in May 2019, the Alabama State House of Representatives and the Alabama State Senate agreed to the largest-ever expansion of the state's high-quality, First Class Voluntary Pre-K (FCVPK) program. The pre-K expansion funds were part of a \$26.8 million increase in the Fiscal Year 2020 Education Trust Fund budget legislation for the Alabama Department of Early Childhood Education's Office of School Readiness. This increase will fund an additional 164 new classrooms to 38 counties for the 2019-2020 school year.

## BACKGROUND

FCVPK is a grant program administered by the Office of School Readiness within the Alabama DECE under the Governor's Office. The program funds full-day preschool education for all 4-year-olds in every county in a variety of settings, including public schools, private centers, Head Start programs, community organizations, faith-based centers, colleges and universities, and military agencies. Using a multi-pronged approach, the DECE Office of School Readiness has implemented evidence-based strategies and methods grounded in research literature to assure that all Alabama 4-year-olds have access to excellent early learning classrooms in their communities.

Funding for FCVPK is distributed by the Alabama Education Trust Fund Budget through competitive grants at three levels for pre-K programs: (1) Pre-K Excellence Grants (up to \$45,000) are awarded on a 3-year cycle to help programs meet quality standards and are not intended as the primary source of funding; (2) Pre-K Tiered Grants (\$80,100 to \$92,700 per grant) are awarded on a 3-year cycle to classrooms serving a certain share of the free and reduced-price lunch eligible child population and are primary sources of pre-K funding; (3) New Classroom or Plus Grants (\$120,000 to \$150,000 per grant) cover costs of materials, equipment, furnishings, and general operating expenses in new classrooms for one year. Grantees must provide at least a 25% match to the awards locally, which can include sliding-scale fee revenue.

All teachers in First Class Pre-K classrooms must center their instructional strategies, classroom environment and activities according to the Alabama First Class Framework, first implemented beginning in the 2013-2014 academic year. FCVPK requires use of a curriculum incorporating early learning standards aligned to kindergarten content standards and Teaching Strategies GOLD objectives, the required formative assessment tool. All FCVPK classrooms are supported by a coach and monitor to support continuous improvement. Alabama requires each classroom to have a lead teacher with a BA plus an early learning credential. Assistant teachers, which are also required for every classroom, must have a CDA or equivalent. In 2015, DECE introduced policies to support salary parity for all pre-K teachers.

ACCESS	RANKINGS	RESOURCE RANKINGS		TOTAL
4-YEAR-OLDS	3-YEAR-OLDS	STATE SPENDING	ALL REPORTED SPENDING	BENCHMARKS MET
19	None Served	21	28	10

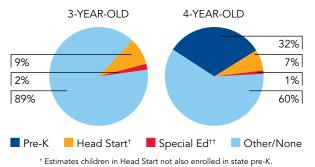
# FIRST CLASS PRE-K: ALABAMA'S VOLUNTARY PRE-KINDERGARTEN PROGRAM

## ACCESS

Total state pre-K enrollment 18,756
School districts that offer state program 100% counties/parishes
Income requirement No income requirement
Minimum hours of operation 6.5 hours/day; 5 days/week
Operating scheduleSchool or academic year
Special education enrollment, ages 3 and 4 4,052
Federally funded Head Start enrollment, ages 3 and 4 11,785
State-funded Head Start enrollment, ages 3 and 40

**QUALITY STANDARDS CHECKLIST** 

## PERCENT OF POPULATION ENROLLED IN PUBLIC ECE



<sup>++</sup> Estimates children in special education not also enrolled in state pre-K or Head Start.

POLICY	AL PRE-K REQUIREMENT	BENCHMARK	REQUIREMENT MEETS BENCHMARK?
Early learning & development standards	Comprehensive, aligned, supported, culturally sensitive	Comprehensive, aligned, supported, culturally sensitive	
Curriculum supports	Approval process & supports	Approval process & supports	$\checkmark$
Teacher degree	ВА	ВА	
Teacher specialized training	ECE, CD, ECE SpEd	Specializing in pre-K	$\checkmark$
Assistant teacher degree	CDA or 9 ECE/CD credits	CDA or equivalent	
Staff professional development	30 hours/year (teachers); 20 hours/year (assistants); PD plans; Coaching	For teachers & assistants: At least 15 hours/year; individual PD plans; coaching	
Maximum class size	20 (4-year-olds)	20 or lower	
Staff-child ratio	1:10 (4-year-olds)	1:10 or better	$\checkmark$
Screening & referral	Vision, hearing, health & more	Vision, hearing & health screenings; & referral	
Continuous quality improvement system	Structured classroom observations; Data used for program improvement	Structured classroom observations; data used for program improvement	

For more information about the benchmarks, see the Executive Summary and Roadmap to State Profile Pages.

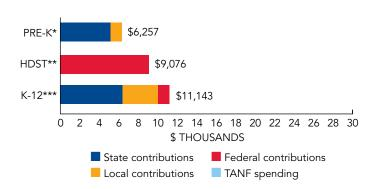
# **RESOURCES**

Total state pre-K spending\$9	5,962,050
Local match required?	Yes
State Head Start spending	\$0
State spending per child enrolled	\$5,116
All reported spending per child enrolled*	\$6,257

Pre-K programs may receive additional funds from federal or local sources that are not included in this figure.

\*\* Head Start per-child spending includes funding only for 3- and 4-year-olds.

\*\*\* K-12 expenditures include capital spending as well as current operating expenditures.

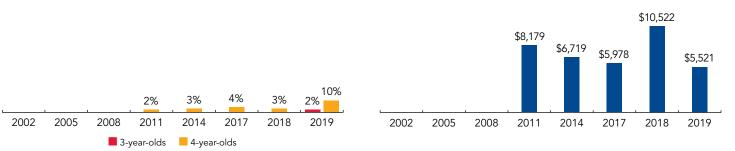


SPENDING PER CHILD ENROLLED

# Alaska

## PERCENT OF STATE POPULATION ENROLLED

#### STATE SPENDING PER CHILD ENROLLED (2019 DOLLARS)



## **OVERVIEW**

Alaska preschool enrolled 1,304 children in 2018-2019, an increase of 989 children from the prior year. State funding totaled approximately \$7,200,000 up approximately \$3,885,559 (117%), adjusted for inflation, since last year. State spending per child equaled \$5,521 in 2018-2019, down \$5,001 from 2017-2018, adjusted for inflation. Alaska met 1 of 10 quality standards benchmarks.

## WHAT'S NEW

During the 2017-2018 school year, state legislature approved an additional \$6 million for Alaska Pre-Elementary programs for the next two years (2018-2020). Additionally, the Alaska Department of Education and Early Development was awarded a Preschool Development Grant Birth through Five award in 2018 for \$2.6 million to conduct a statewide needs assessment and a strategic plan that maximizes parental choice. The state also plans to share best practice by revising the 2009 Early Learning Guidelines; expanding provider trainings and coaching activities; developing a trauma-informed module; creating an Alaska version of Strengthening Families training; and offering rural author mini-grants.

#### BACKGROUND

Since the 1980s, Alaska has supplemented federal funding for Head Start programs in an effort to enhance school readiness and professional development, and expand opportunities for children and families. During the 2017-2018 program year, the state provided \$6.8 million to support Head Start programs in Alaska. In 2009-2010, the state launched the Alaska Pre-Kindergarten pilot program for school districts, now known as the Alaska Pre-Elementary program. During the 2018-2019 school year, the program was open to preschool-age children in 25 of the 54 school districts statewide though funding was available to all districts on a competitive basis. The financial support is part of an effort to develop program quality through school readiness activities and professional improvement. The funds also offer admission to additional children and families whenever possible.

In 2015, the state changed the way competitive grants are offered to include two types of grantees. Districts new to the program may apply for a 3-year pre-elementary development grant geared toward strategic planning to begin implementing or supporting existing Pre-Elementary goals. Previously funded grantees may apply for three-year renewal grants to support the program while the districts worked towards sustainability of the program once the state grant funding ends. Development grants are geared toward strategic planning to begin implementing or support existing Pre-Elementary goals until they can be switched to renewal grants.

Budget reductions have continued to be a challenge, as inconsistent funding has affected program implementation and quality. Alaska receives no federal funding for the Pre-Elementary program, though some districts utilize Title IA or Title IC funding for preschool. Funding for the Alaska Pre-Elementary program goes directly to school districts or Head Start agencies. Participating programs may subcontract with public schools, Head Start programs, or private agencies.

The Teaching Strategies assessment was piloted by the state during the 2011-2012 school year. State policy requires all Pre-Elementary grantee programs to use this tool multiple times throughout the year. In addition to classroom quality observations, Education Northwest is in the process of conducting a formal assessment of the programs using the 3-year Developmental grants.

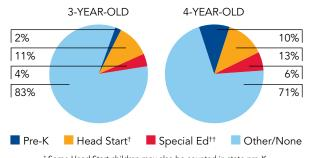
ACCESS I	RANKINGS	RESOUR	RESOURCE RANKINGS	
4-YEAR-OLDS	3-YEAR-OLDS	STATE SPENDING	ALL REPORTED SPENDING	BENCHMARKS MET
37	21	19	32	1

# ALASKA PRE-ELEMENTARY PROGRAMS

## ACCESS

Total state pre-K enrollment 1,304
School districts that offer state program
Income requirement No income requirement
Minimum hours of operation Determined locally
Operating schedule Determined locally
Special education enrollment, ages 3 and 4 1,435
Federally funded Head Start enrollment, ages 3 and 4 2,409
State-funded Head Start enrollment, ages 3 and 4 136

## PERCENT OF POPULATION ENROLLED IN PUBLIC ECE



<sup>†</sup> Some Head Start children may also be counted in state pre-K. <sup>††</sup> Estimates children in special education not also enrolled in state pre-K or Head Start.

# QUALITY STANDARDS CHECKLIST

POLICY	AK PRE-K REQUIREMENT	BENCHMARK	REQUIREMENT MEETS BENCHMARK?
Early learning & development standards	Comprehensive, aligned, culturally sensitive	Comprehensive, aligned, supported, culturally sensitive	
Curriculum supports	Approval process & supports	Approval process & supports	$\checkmark$
Teacher degree	BA (public); AA (Head Start)	ВА	
Teacher specialized training	None (public); ECE (Head Start)	Specializing in pre-K	
Assistant teacher degree	HSD (public); CDA (Head Start)	CDA or equivalent	
Staff professional development	6 credit hours/5 years (public teachers only); Per Head Start Standards (Head Start); PD plans; Coaching (Head Start)	For teachers & assistants: At least 15 hours/year; individual PD plans; coaching	
Maximum class size	Determined locally	20 or lower	
Staff-child ratio	Determined locally	1:10 or better	
Screening & referral	None	Vision, hearing & health screenings; & referral	
Continuous quality improvement system	Structured classroom observations determined locally; Data used for program improvement at local level only	Structured classroom observations; data used for program improvement	

For more information about the benchmarks, see the Executive Summary and Roadmap to State Profile Pages.

# RESOURCES

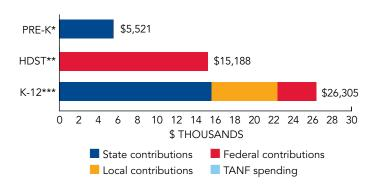
Total state pre-K spending	\$7,200,0001
Local match required?	No
State Head Start spending	Not reported
State spending per child enrolled	\$5,521
All reported spending per child enrolled*	\$5,521

<sup>1</sup> Alaska's 2018-2019 preschool spending was estimated.

 Pre-K programs may receive additional funds from federal or local sources that are not included in this figure.

\*\* Head Start per-child spending includes funding only for 3- and 4-year-olds.

\*\*\* K-12 expenditures include capital spending as well as current operating expenditures.

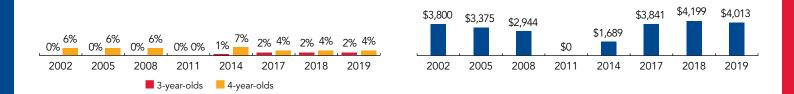


SPENDING PER CHILD ENROLLED

# Arizona

## PERCENT OF STATE POPULATION ENROLLED

## STATE SPENDING PER CHILD ENROLLED (2019 DOLLARS)



## **OVERVIEW**

Arizona preschool enrolled 5,410 children in 2018-2019, an increase of 154 children from the prior year. State funding totaled \$21,712,929, down \$356,383 (2%), adjusted for inflation, since last year. State spending per child equaled \$4,013 in 2018-2019, down \$185 from 2017-2018, adjusted for inflation. Arizona met 3 of 10 quality standards benchmarks.

## WHAT'S NEW

Arizona has updated the minimum annual instructional hours required by all programs participating in Quality First Scholarships to 400 hours annually for part-day and 1,120 hours annually for full-day. In addition, the state also requires a monthly minimum number of hours to be 34 hours for part-day programs and 93 hours for full-day ones.

## BACKGROUND

Arizona began funding preschool programs in 1991 with supplemental services for preschool, full-day kindergarten, and first through third grade education supported by the federal Early Childhood Block Grant (ECBG) from 1996 until 2010 when that funding ended.

In 2006, Arizona voters earmarked tobacco tax revenues for early childhood development and health programs and created the Early Childhood Development and Health Board, known as First Things First (FTF), to oversee those funds. FTF allocates those funds to communities based on the birth to five population and percentage of young children in poverty. Volunteer regional councils recommend early childhood programs to fund. These public funds can be used for various early childhood programs, including increasing access to early learning. This is accomplished through Quality First (QF) Scholarships serving children birth to five years old living at or below 200% FPL. Private child care, public schools, Head Start settings, tribally regulated programs, family child care homes, and faith-based programs are eligible to receive QF Scholarships as long as they participate in Quality First, the state's Quality Improvement and Rating System (QIRS) and have met at least a three-star rating on the QIRS quality standards. QF Scholarship reimbursement rates vary by program type.

Due to dramatic decreases in tobacco tax revenues (a 30%, \$49 million drop since 2008), the FTF Board in 2015 determined that a budget reset was necessary to ensure consistent funding levels over the next nine to 15 years. This resulted in a sharp drop in program funding for SFY16, including QF scholarships. Despite ongoing decreases in tobacco revenue (8% in the past two years alone), FTF's commitment to QF Scholarships has grown, increasing from \$35 million in FY16 to \$44 million in FY19 in all settings (center-based and home based) and for all ages birth through 5.

Arizona also received federal funding to support 74 pre-K programs through the Preschool Development Grant (PDG) during 2018-2019 and to enhance quality through the state QRIS. As a result of PDG funding, 3,074 children received their early education from providers committed to continuous quality improvement in 2018-2019. Participation in the state QRIS provides programs with on-site coaching, mental health consultation, child care health consultation, professional development and college scholarships for early educators, along with financial incentives. In addition, FTF collaborates with the state to meet federal match requirements and preserve \$37 million per year in federal Child Care and Development Fund (CCDF) funds. In the 10 years this partnership has been in place, Arizona has been able to leverage \$378 million in federal subsidy dollars that otherwise would have been lost.

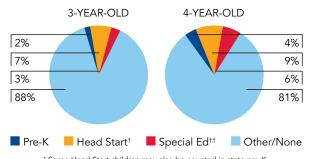
ACCESS RANKINGS		RESOURC	CE RANKINGS	TOTAL
4-YEAR-OLDS	3-YEAR-OLDS	STATE SPENDING	ALL REPORTED SPENDING	BENCHMARKS MET
43	24	29	36	3

# **QUALITY FIRST SCHOLARSHIPS**

# ACCESS

Total state pre-K enrollment 5,410
School districts that offer state program
Income requirement
Minimum hours of operation
Operating schedule Determined locally
Special education enrollment, ages 3 and 4 9,730
Federally funded Head Start enrollment, ages 3 and 4 13,891
State-funded Head Start enrollment, ages 3 and 40

## PERCENT OF POPULATION ENROLLED IN PUBLIC ECE



<sup>†</sup> Some Head Start children may also be counted in state pre-K. <sup>††</sup> Estimates children in special education not also enrolled in state pre-K or Head Start.

# **QUALITY STANDARDS CHECKLIST**

POLICY	AZ PRE-K REQUIREMENT	BENCHMARK	REQUIREMENT MEETS BENCHMARK?
Early learning & development standards	Comprehensive, aligned, supported, culturally sensitive	Comprehensive, aligned, supported, culturally sensitive	
Curriculum supports	Approval process & supports	Approval process & supports	$\checkmark$
Teacher degree	12 credit hours in ECE, CDA (25% of teachers)	ВА	
Teacher specialized training	12 credit hours in ECE, CDA (25% of teachers)	Specializing in pre-K	
Assistant teacher degree	HSD	CDA or equivalent	
Staff professional development	18 hours/year	For teachers & assistants: At least 15 hours/year; individual PD plans; coaching	
Maximum class size	26 (3-year-olds); 30 (4-year-olds)	20 or lower	
Staff-child ratio	1:13 (3-year-olds); 1:15 (4-year-olds)	1:10 or better	
Screening & referral	Immunizations	Vision, hearing & health screenings; & referral	
Continuous quality improvement system	Structured classroom observations; Data used for program improvement	Structured classroom observations; data used for program improvement	

For more information about the benchmarks, see the Executive Summary and Roadmap to State Profile Pages.

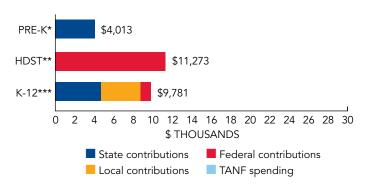
# **RESOURCES**

Total state pre-K spending\$2	1,712,929
Local match required?	No
State Head Start spending	\$0
State spending per child enrolled	\$4,013
All reported spending per child enrolled*	\$4,013

Pre-K programs may receive additional funds from federal or local sources that are not included in this figure.

child e dina include Ца d St

itures.



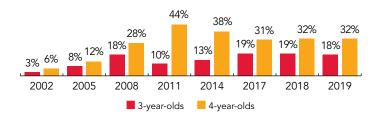
SPENDING PER CHILD ENROLLED

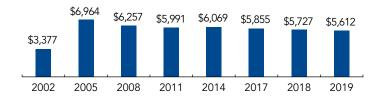
** Head Start per-child spending includes funding only for 3- and 4-year-olds.
*** K–12 expenditures include capital spending as well as current operating expendit

# Arkansas

PERCENT OF STATE POPULATION ENROLLED

## STATE SPENDING PER CHILD ENROLLED (2019 DOLLARS)





## **OVERVIEW**

Arkansas preschool enrolled 20,186 children in 2018-2019, a decrease of 432 children from the prior year. State funding totaled \$105,776,553 with an additional \$7,500,000 in TANF funds to support the programs, down \$4,800,418 (4%), adjusted for inflation, since last year. State spending per child (including TANF funds) equaled \$5,612 in 2018-2019, down \$115 from 2017-2018, adjusted for inflation. Arkansas met 8 of 10 quality standards benchmarks.

#### WHAT'S NEW

As a result of the State Transformation Act 910, during the 2019-2020 school year the Arkansas Better Chance (ABC) program officially transitioned from the Arkansas Department of Human Services (DHS): Division of Childcare and Early Childhood Education (DCCECE) to the Arkansas Department of Education: Division of Elementary and Secondary Education (DESE) with a team of nine staff members. DESE has administrative oversight of the ABC Program and works collaboratively with the DCCECE to ensure the continuation of high-quality services for preschool age children in the state.

## BACKGROUND

The Arkansas Better Chance (ABC) program began in 1991 as part of a statewide education reform initiative, with funding (\$10 million) earmarked to serve children birth to 5 years old based on family income, developmental, and/or economic risk factors. In 2003, legislation known as Arkansas Better Chance for School Success (ABCSS) set priorities for funding, supporting 3- and 4-year olds in households with incomes up to 200% of the federal poverty level. School districts with 75% or more of their students scoring below proficient in literacy and math on the State Benchmark exams (statewide assessment), and children in schools designated as "school improvement status" received funding priority.

In 2014, Arkansas was awarded a \$14.9 million federal Preschool Development Grant (PDG) enabling the state to expand quality services to 1,368 additional children and enhance preschool services for 1,464 children already enrolled during the 2018-2019 school year. After the grant ended in June 2019, the Division of Child Care and Early Childhood Education (DCCECE) provided resources through federal Child Care and Development Funds to continue funding these services. The funding and requirements align with the ABC program requirements.

ABC/ABCSS components intended to ensure quality include: teachers with at least a bachelor's degree and an associate's degree beyond the first classroom at a site; teacher assistants/paraprofessionals with a minimum of a CDA or equivalent; low child-to-teacher ratios (1:10); health and development screenings; parent involvement and community engagement; statewide evaluation (Work Sampling); an approved list of curriculum aligned with the 2016 Arkansas Child Development and Early Learning Standards; and classroom quality observations to inform technical assistance; and an evaluation of child outcomes through a longitudinal study.

Arkansas provides additional pathways for those working with young children to gain advanced knowledge and skill, such as Birth through Kindergarten Licensure and a Birth through Prekindergarten Teaching Credential. These pathways prepare teachers to work with all children, birth through age five, including children with special needs.



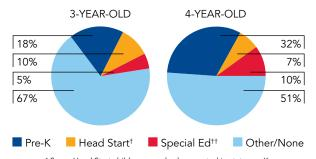
# ARKANSAS BETTER CHANCE/ARKANSAS BETTER CHANCE FOR SCHOOL SUCCESS

# ACCESS

Total state pre-K enrollment
School districts that offer state program 100% (counties)
Income requirement
Minimum hours of operation7 hours/day; 5 days/week
Operating schedule School or academic year
Special education enrollment, ages 3 and 4 8,385
Federally funded Head Start enrollment, ages 3 and 4 6,561
State-funded Head Start enrollment, ages 3 and 40

**QUALITY STANDARDS CHECKLIST** 

## PERCENT OF POPULATION ENROLLED IN PUBLIC ECE



<sup>†</sup> Some Head Start children may also be counted in state pre-K. <sup>††</sup> Estimates children in special education not also enrolled in state pre-K or Head Start.

POLICY	AR PRE-K REQUIREMENT	BENCHMARK	REQUIREMENT MEETS BENCHMARK?
Early learning & development standards	Comprehensive, aligned, supported, culturally sensitive	Comprehensive, aligned, supported, culturally sensitive	
Curriculum supports	Approval process & supports	Approval process & supports	$\checkmark$
Teacher degree	BA; AA beyond first classroom at a site	ВА	
Teacher specialized training	ECE, CD, ECE SpEd	Specializing in pre-K	$\checkmark$
Assistant teacher degree	CDA	CDA or equivalent	
Staff professional development	30 hours/year; PD plans	For teachers & assistants: At least 15 hours/year; individual PD plans; coaching	
Maximum class size	20 (3- & 4-year-olds)	20 or lower	
Staff-child ratio	1:10 (3- & 4-year-olds)	1:10 or better	$\checkmark$
Screening & referral	Vision, hearing, health & more	Vision, hearing & health screenings; & referral	
Continuous quality improvement system	Structured classroom observations; Data used for program improvement	Structured classroom observations; data used for program improvement	

For more information about the benchmarks, see the Executive Summary and Roadmap to State Profile Pages.

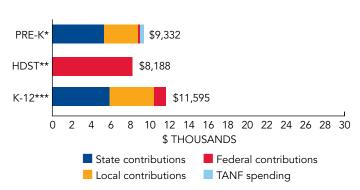
# RESOURCES

Total state pre-K spending\$113	3,276,553
Local match required?	Yes
State Head Start spending	\$0
State spending per child enrolled	\$5,612
All reported spending per child enrolled*	\$9,332

\* Pre-K programs may receive additional funds from federal or local sources that are not included in this figure.

\*\* Head Start per-child spending includes funding only for 3- and 4-year-olds.

\*\*\* K-12 expenditures include capital spending as well as current operating expenditures.

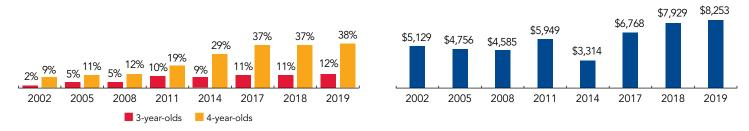


## SPENDING PER CHILD ENROLLED

# California

PERCENT OF STATE POPULATION ENROLLED

## STATE SPENDING PER CHILD ENROLLED (2019 DOLLARS)



## OVERVIEW

California's two preschool programs together enrolled 245,614 children in 2018-2019, an increase of 3,317 children from the prior year. State funding for the two programs totaled \$2,027,027,473, up \$105,860,705 (6%), adjusted for inflation, since last year. State spending per child averaged \$8,253 in 2018-2019, up \$324 from 2017-2018, adjusted for inflation. In 2018-2019, state spending per child was \$7,122 for the California State Preschool Program (CSPP) and \$9,775 for the Transitional Kindergarten (TK) Program. California CSPP met 6 of 10 quality standards benchmarks and TK met 3 of 10.

## WHAT'S NEW

The U.S. Department of Health and Human Services awarded California a renewal Preschool Development Grant (PDG) Birth through Five (B–5) for \$13.4 million each year for three years for a total of \$40.2 million through December 30, 2022 to build state and local cross-system capacity and streamline governance to improve system efficiency. Beginning in the 2018-2019 school year, children funded by CSPP and TK funding can be served in the same TK classroom. Classrooms consisting of commingled CSPP and TK children are intended to support student transition, allow school districts and charter schools to braid funding streams, and support the overall quality of the programs by requiring that standards from both programs are met.

As a step toward providing universal preschool to children from low-income families, as of January 1, 2020, CSPP providers in the attendance boundary of public schools with at least 80% of enrolled pupils eligible for FRPL, may enroll 4-year-olds from families living in the catchment area who exceed the income criteria after all eligible and interested children are enrolled. Additional changes to the CSPP as of July 1, 2019 included changing the age cutoff for 3-year-old and 4-year-old children from September 1<sup>st</sup> to December 1<sup>st</sup>, enabling slightly younger children to enroll, and increasing the ongoing income eligibility threshold from 70 to 85% of SMI, adjusted for family size.

## BACKGROUND

In 2008, the California State Preschool Program Act created the California State Preschool Program (CSPP) by consolidating several early childhood initiatives into one funding stream. CSPP encompasses (1) the CSPP that began in 1965 for children at risk for neglect, abuse, or family violence, or receiving protective services; (2) the 2007 Prekindergarten and Family Literacy Program (PKFLP) which added a literacy component to CSPP; and (3) General Child Care programs.

CSPP provided part- and full-day preschool to 3- and 4-year-olds. During the 2018-2019 school year, families must have met one of the following eligibility criteria to enroll in CSPP: 1) income eligible, 2) receiving cash aid, 3) homeless, or 4) have a child who is receiving child protective services or is at risk of abuse, neglect, or exploitation. For full-day CSPP, families must have also established at least one of the following: employment/seeking employment, education or vocational training, homelessness, or parental incapacity.

CSPP awards funding through a competitive application process to school districts, private and faith-based agencies, Head Start programs, higher education institutions, counties, cities, and tribal organizations. Children must remain eligible throughout the year to receive full-day services but can remain in part-day programs regardless of changes to eligibility. Teachers are required to have California Child Development Associate Teacher Permits, and can receive grants for professional learning. CSPP classrooms receive structured quality observations using the Early Childhood Environment Rating Scale, Revised Edition (ECERS-R) at least once a year.

California Transitional Kindergarten (TK) began during the 2012-2013 school year as a result of the kindergarten age eligibility moving from December 2 to September 1, as part of the state's Kindergarten Readiness Act of 2010. TK is the first year of a twoyear kindergarten program for children born between September 2 and December 2. In June 2015 an amendment to state law allowed children turning 5 years old after December 2 to attend TK at the beginning of the school year, at the discretion of the local educational agency. TK follows kindergarten law for class size, teacher qualifications, program standards, funding, and serving English language learners. TK is profiled as a separate preschool program in this report.

California's overall support for state-funded preschool, including enrollment and funding for both CSPP and TK, is depicted in the first two pages of this state profile. The third page focuses solely on CSPP and the fourth page provides information on TK.

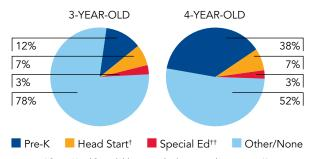
THE STATE OF PRESCHOOL 2019 - STATE PRESCHOOL YEARBOOK - NATIONAL INSTITUTE FOR EARLY EDUCATION RESEARCH - WWW.NIEER.ORG

# CALIFORNIA STATE OVERVIEW

# ACCESS

Total state pre-K enrollment	245,614
Special education enrollment, ages 3 and 4	52,307
Federally funded Head Start enrollment, ages 3 and 4	70,631
State-funded Head Start enrollment, ages 3 and 4	0

## PERCENT OF POPULATION ENROLLED IN PUBLIC ECE

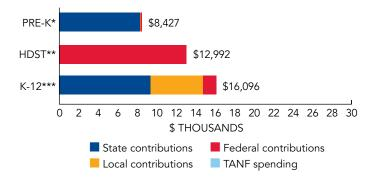


<sup>†</sup> Some Head Start children may also be counted in state pre-K. <sup>††</sup> Estimates children in special education not also enrolled in state pre-K or Head Start.

# RESOURCES

Total state pre-K spending	\$2,027,027,473
State Head Start spending	\$0
State spending per child enrolled	\$8,253
All reported spending per child enrolled*	\$8,427

## SPENDING PER CHILD ENROLLED



 Pre-K programs may receive additional funds from federal or local sources that are not included in this figure.

\*\* Head Start per-child spending includes funding only for 3- and 4-year-olds.

\*\*\* K-12 expenditures include capital spending as well as current operating expenditures.

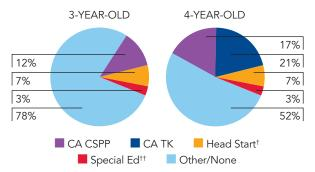
ACCESS RANKINGS		RESOURCE RANKINGS		TOTAL
4-YEAR-OLDS	3-YEAR-OLDS	STATE SPENDING	ALL REPORTED SPENDING	BENCHMARKS MET
15	8	7	16	4.7

# CALIFORNIA STATE PRESCHOOL PROGRAM (CSPP)

# ACCESS

Total state pre-K enrollment 140,920
School districts that offer state program97% (counties/parishes)
Income requirement
Minimum hours of operation 3 hours/day; 5 days/week
Operating schedule Determined locally

## PERCENT OF POPULATION ENROLLED IN PUBLIC ECE



<sup>†</sup> Some Head Start children may also be counted in state pre-K. <sup>††</sup> Estimates children in special education not also enrolled in state pre-K or Head Start.

POLICY	CA CSPP REQUIREMENT	BENCHMARK	REQUIREMENT MEETS BENCHMARK?
Early learning & development standards	Comprehensive, aligned, supported, culturally sensitive	Comprehensive, aligned, supported, culturally sensitive	
Curriculum supports	Approval process & supports	Approval process & supports	
Teacher degree	California Child Development Associate Teacher Permit	ВА	
Teacher specialized training	ECE, CD	Specializing in pre-K	
Assistant teacher degree	HSD	CDA or equivalent	
Staff professional development	105 hours/5 years	For teachers & assistants: At least 15 hours/year; individual PD plans; coaching	
Maximum class size	No limit (3- & 4-year-olds)	20 or lower	
Staff-child ratio	1:8 (3- & 4-year-olds)	1:10 or better	
Screening & referral	Vision, hearing, health & more	Vision, hearing & health screenings; & referral	
Continuous quality improvement system	Structured classroom observations Data used for program improvement	Structured classroom observations; data used for program improvement	

For more information about the benchmarks, see the Executive Summary and Roadmap to State Profile Pages.

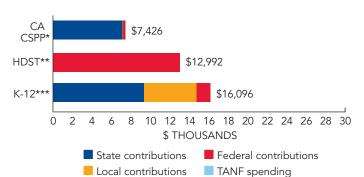
# RESOURCES

Total state pre-K spending	\$1,003,621,637
Local match required?	No
State spending per child enrolled	\$7,122
All reported spending per child enrolled*	\$7,426

 Pre-K programs may receive additional funds from federal or local sources that are not included in this figure.

\*\* Head Start per-child spending includes funding only for 3- and 4-year-olds.

\*\*\* K–12 expenditures include capital spending as well as current operating expenditures.



SPENDING PER CHILD ENROLLED

6

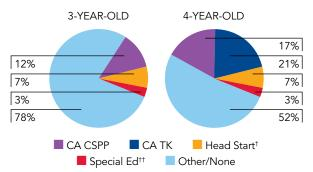
# CALIFORNIA TRANSITIONAL KINDERGARTEN (TK)

# ACCESS

Total state pre-K enrollment	104,694
School districts that offer state program	100% (counties/parishes)
Income requirement	No income requirement
Minimum hours of operation	3 hours/day; 5 days/week
Operating schedule	School or academic year

**QUALITY STANDARDS CHECKLIST** 

# PERCENT OF POPULATION ENROLLED IN PUBLIC ECE



<sup>†</sup> Some Head Start children may also be counted in state pre-K. <sup>++</sup> Estimates children in special education not also enrolled in state pre-K or Head Start.

POLICY	CA TK REQUIREMENT	BENCHMARK	REQUIREMENT MEETS BENCHMARK?
Early learning & development standards	Comprehensive, aligned, supported, culturally sensitive	Comprehensive, aligned, supported, culturally sensitive	
Curriculum supports	Approval process & supports	Approval process & supports	$\checkmark$
Teacher degree	ВА	ВА	
Teacher specialized training	ECE, CD, Elem. Ed.	Specializing in pre-K	
Assistant teacher degree	HSD	CDA or equivalent	
Staff professional development	Determined locally	For teachers & assistants: At least 15 hours/year; individual PD plans; coaching	
Maximum class size	33 (4-year-olds)	20 or lower	
Staff-child ratio	1:33 (4-year-olds)	1:10 or better	
Screening & referral	Vision, hearing & health screenings (by 1st grade)	Vision, hearing & health screenings; & referral	
Continuous quality improvement system	None	Structured classroom observations; data used for program improvement	
For more information about the benchmarks, see the Executive Summary and Roadmap to State Profile Pages.			

# **RESOURCES**

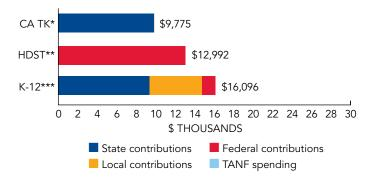
Total state pre-K spending	.\$1,023,405,836
Local match required?	No
State spending per child enrolled	\$9,775
All reported spending per child enrolled*	\$9,775

Pre-K programs may receive additional funds from federal or local sources that are not included in this figure.

\*\* Head Start per-child spending includes funding only for 3- and 4-year-olds.

\*\*\* K-12 expenditures include capital spending as well as current operating expenditures.

## SPENDING PER CHILD ENROLLED



# Colorado

# PERCENT OF STATE POPULATION ENROLLED

## STATE SPENDING PER CHILD ENROLLED (2019 DOLLARS)



#### **OVERVIEW**

Colorado preschool enrolled 21,944 children in 2018-2019, an increase of 498 children from the prior year. State funding totaled \$61,161,584 up \$4,842,826 (9%), adjusted for inflation, since last year. State spending per child equaled \$2,787 in 2018-2019, up \$161 from 2017-2018, adjusted for inflation. Colorado met 4 of 10 quality standards benchmarks.

#### WHAT'S NEW

During the 2018-2019 school year the legislature authorized 1,000 additional Colorado Preschool Program slots that could be used by districts to provide half-day preschool, full-day preschool, or full-day kindergarten services. Many of the 1,000 slots went toward full-day kindergarten in 2018-2019. However, recent legislation (House Bill 19-1262) provided separate funding for voluntary full-day kindergarten for all children starting in the 2019-2020 school year, which will divert an estimated 5,241 slots previously used for fullday kindergarten to the pre-K program.

Additionally, the Colorado Department of Human Services was awarded a renewal Preschool Development Grant Birth through Five award in 2019 for almost \$11.2 million annually through 2022 to continue the work that began in 2018. The initial grant required the completion of a comprehensive, statewide birth through five Needs Assessment of the current landscape of the early care and education mixed-delivery system, which resulted in *Colorado Shines Brighter: Opportunities for Colorado's Early Childhood System*. To address the 12 key findings from the needs assessment, the *Colorado Shines Brighter Strategic Plan* includes opportunities to maximize the availability of high-quality early care and education options for low-income and underserved families across providers and partners; improve the quality of care; streamline administrative infrastructure; and improve state-level early care and education funding efficiencies.

## BACKGROUND

The Colorado Preschool Program (CPP) launched in 1988 for 3- and 4-year-olds who needed language development support in hopes of lowering school dropout rates and reducing dependence on public assistance. In 1992, CPP became a permanent program and expanded eligibility to young children lacking overall school readiness due to family risk factors, as defined by statute, including eligibility for free or reduced-price meals, being a dual language learner, being in foster care, a family history of abuse or neglect, homelessness, parental substance abuse, or having a teen parent, as well as locally determined risk factors. 4-year-olds must meet at least one risk factor to enroll in CPP, while 3-year-olds are required to meet a minimum of three risk factors.

In the 2018-2019 school year, 98% of the state's 179 school districts offered CPP. CPP slots can serve eligible pre-K students, and Early Childhood At-Risk Enhancement (ECARE) slots can serve either pre-K students or provide full-day services for eligible kindergartners. Two half-day slots can be combined to create full-day opportunities for pre-K children with very high needs. Schools may provide pre-K service by subcontracting with private child care centers, Head Start, or other community-based or public agencies. Funding is awarded competitively with priority given to districts with exemplary implementation plans and/or not currently participating in CPP.

CPP funding is determined by the Colorado school finance formula, with preschoolers receiving half the amount for students in grades 1 through 12. Funds are distributed directly to school districts, which are given a predetermined number of half-day slots to serve eligible children. CPP providers may use additional funding sources, such as federal Head Start money, to extend the program day, supplement services, or provide wraparound care.

ACCESS RANKINGS		RESOURCE RANKINGS		TOTAL
4-YEAR-OLDS	3-YEAR-OLDS	STATE SPENDING	ALL REPORTED SPENDING	BENCHMARKS MET
28	12	39	35	4

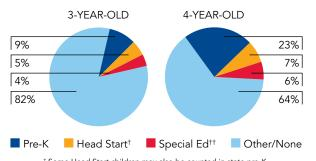
## COLORADO PRESCHOOL PROGRAM

**QUALITY STANDARDS CHECKLIST** 

## ACCESS

Total state pre-K enrollment
School districts that offer state program
Income requirement
Minimum hours of operation 2.5 hours/day
Operating schedule School or academic year
Special education enrollment, ages 3 and 4 8,624
Federally funded Head Start enrollment, ages 3 and 4
State-funded Head Start enrollment, ages 3 and 40

## PERCENT OF POPULATION ENROLLED IN PUBLIC ECE



<sup>†</sup> Some Head Start children may also be counted in state pre-K. <sup>††</sup> Estimates children in special education not also enrolled in state pre-K or Head Start.

POLICY	CO PRE-K REQUIREMENT	BENCHMARK	REQUIREMENT MEETS BENCHMARK?
Early learning & development standards	Comprehensive, aligned, supported, culturally sensitive	Comprehensive, aligned, supported, culturally sensitive	
Curriculum supports	Approval process	Approval process & supports	
Teacher degree	Early Childhood Teacher	ВА	
Teacher specialized training	Early Childhood Teacher	Specializing in pre-K	$\checkmark$
Assistant teacher degree	None	CDA or equivalent	
Staff professional development	15 hours/year	For teachers & assistants: At least 15 hours/year; individual PD plans; coaching	
Maximum class size	16 (3- & 4-year-olds)	20 or lower	
Staff-child ratio	1:8 (3- & 4-year-olds)	1:10 or better	$\checkmark$
Screening & referral	None	Vision, hearing & health screenings; & referral	
Continuous quality improvement system	Structured classroom observations (above QRIS Level 2); Data used for program improvement	Structured classroom observations; data used for program improvement	

For more information about the benchmarks, see the Executive Summary and Roadmap to State Profile Pages.

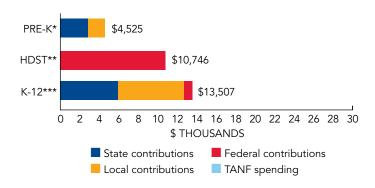
# **RESOURCES**

Total state pre-K spending\$6	1,161,584
Local match required?	Yes
State Head Start spending	\$0
State spending per child enrolled	\$2,787
All reported spending per child enrolled*	\$4,525

Pre-K programs may receive additional funds from federal or local sources that are not included in this figure.

\*\* Head Start per-child spending includes funding only for 3- and 4-year-olds.

\*\*\* K-12 expenditures include capital spending as well as current operating expenditures.

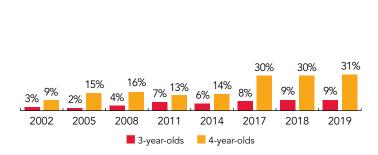


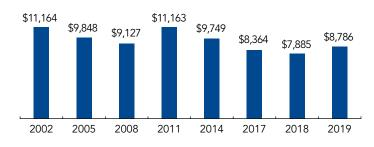
SPENDING PER CHILD ENROLLED

# Connecticut

PERCENT OF STATE POPULATION ENROLLED

#### STATE SPENDING PER CHILD ENROLLED (2019 DOLLARS)





## OVERVIEW

Connecticut preschool programs enrolled 15,008 children in 2018-2019, an increase of 423 children from the prior year. State funding totaled \$131,864,893, up \$16,866,664 (15%), adjusted for inflation, since last year. State spending per child equaled \$8,786 in 2018-2019, up \$902 from 2017-2018, adjusted for inflation. Connecticut met an average of 5 of 10 quality standards benchmarks.

## WHAT'S NEW

The Connecticut Office of Early Childhood (OEC) was awarded a renewal Preschool Development Grant Birth through Five award in 2019 for \$8.9 million to build on the work that began in 2018. The 2018 grant was intended to increase the state's ability to link families to needed services through aligning and improving coordination among existing agencies and programs; advance an infrastructure for data sharing across the silos of government to better support families; and design and implement a performance management approach focused on measurable child and family outcomes.

## BACKGROUND

Connecticut serves prekindergarten children in three state-funded programs: School Readiness Program (SR), Child Day Care Contracts (CDCC), and Smart Start, all supervised by the OEC. Non-Head Start SR, CDCC, and Smart Start programs have three years to become NAEYC accredited. Programs not NAEYC accredited or Head Start approved are required to have annual ECERS ratings by state-approved raters to help prepare them for accreditation.

Connecticut has provided funding for CDCC for 40 years through a purchase-of-service contracting system. The services provided through the Child Day Care contracts are supported through state funds and must operate for at least 10 hours per day. CDCC has been included in this report since 2014-2015, when the program's finance structure was revised in ways that meet the NIEER definition for a state-funded pre-K program. In 2018-2019, CDCC served 2,709 children, including 2,481 preschool-aged children. Eligibility requirements target children with household incomes below 75% SMI for state funding and/or children with household incomes below 200% of the federal poverty level for SSBG funds. CDCC programs, which must be licensed as a child care facility by the state, may operate under the contract held by an elementary or secondary school, nursery school, preschool, day care center, group child care home, family child care home, family resource center, Head Start program, or local or regional board of education.

SR was founded in 1997 to expand access to early childhood programs for 3- and 4-year-olds. Financial support is available to 21 Priority School Readiness districts, as defined by legislation, and 46 Competitive School Readiness municipalities that have at least one school in which 40% or more of children are eligible for free or reduced-price lunch, or fall within the 50 lowest wealth-ranked towns in the state. Any family can apply for School Readiness spaces in designated Priority or Competitive municipalities; however, 60% of children enrolled in each municipality must meet the income guideline of at-or-below 75% of the SMI.

Smart Start was created during the 2014 legislative session to expand publicly funded pre-K for 3- and 4-year-olds in public school settings. Funding is distributed to local or regional boards of education through a competitive grant process. In 2018-2019, 24 school districts received funding to offer, at minimum, a six-hour, five-day-a-week program that operated for at least 1,080 hours per year.

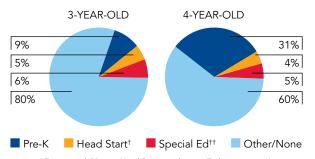
Connecticut's overall support for state-funded preschool, including enrollment and funding for CDCC, SR, and Smart Start is depicted in the first two pages of this state profile. The third page focuses solely on CDCC, the fourth on SR, and the fifth on Smart Start.

# CONNECTICUT STATE OVERVIEW

# ACCESS

Total state pre-K enrollment
Special education enrollment, ages 3 and 4 6,046
Federally funded Head Start enrollment, ages 3 and 4 4,206
State-funded Head Start enrollment, ages 3 and 4 267

## PERCENT OF POPULATION ENROLLED IN PUBLIC ECE

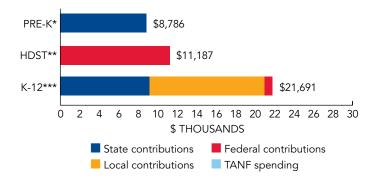


<sup>†</sup> Estimates children in Head Start not also enrolled in state pre-K.
<sup>††</sup> Estimates children in special education not also enrolled in state pre-K or Head Start.

# RESOURCES

Total state pre-K spending	\$131,864,893
State Head Start spending	\$5,083,238
State spending per child enrolled	\$8,786
All reported spending per child enrolled*	\$8,786

## SPENDING PER CHILD ENROLLED



 Pre-K programs may receive additional funds from federal or local sources that are not included in this figure.

\*\* Head Start per-child spending includes funding only for 3- and 4-year-olds.

\*\*\* K-12 expenditures include capital spending as well as current operating expenditures.

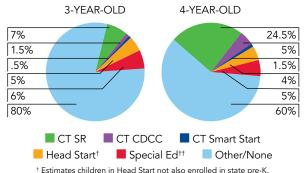
	ANKINGS	RESOURCI	E RANKINGS	TOTAL
4-YEAR-OLDS	3-YEAR-OLDS	STATE SPENDING	ALL REPORTED SPENDING	BENCHMARKS MET
21	10	5	12	5

# CONNECTICUT CHILD DAY CARE CONTRACTS (CDCC)

# ACCESS

Total state pre-K enrollment 2,481
School districts that offer state program 28% (towns/communities)
Income requirement
Minimum hours of operation 10 hours/day; 5 days/week
Operating schedule Full calendar year

## PERCENT OF POPULATION ENROLLED IN PUBLIC ECE



<sup>†</sup> Estimates children in Head Start not also enrolled in state pre-K.
<sup>††</sup> Estimates children in special education not also enrolled in state pre-K or Head Start.

POLICY	CT CDCC REQUIREMENT	BENCHMARK	REQUIREMENT MEETS BENCHMARK?
Early learning & development standards	Comprehensive, aligned, supported, culturally sensitive	Comprehensive, aligned, supported, culturally sensitive	
Curriculum supports	Approval process & supports	Approval process & supports	$\checkmark$
Teacher degree	CDA + 12 EC credits	ВА	
Teacher specialized training	CDA + 12 EC credits	Specializing in pre-K	$\checkmark$
Assistant teacher degree	HSD	CDA or equivalent	
Staff professional development	PD 1% of total work hours; PD plans (some teachers and assistant teachers)	For teachers & assistants: At least 15 hours/year; individual PD plans; coaching	
Maximum class size	20 (3- & 4-year-olds)	20 or lower	
Staff-child ratio	1:10 (3- & 4-year-olds)	1:10 or better	$\checkmark$
Screening & referral	Immunizations, full physical exam (no vision or hearing); Referrals not required	Vision, hearing & health screenings; & referral	
Continuous quality improvement system	Structured classroom observations (non- NAEYC Accredited and non-Head Start prorgrams only); Data used for program improvement	Structured classroom observations; data used for program improvement	

For more information about the benchmarks, see the Executive Summary and Roadmap to State Profile Pages.

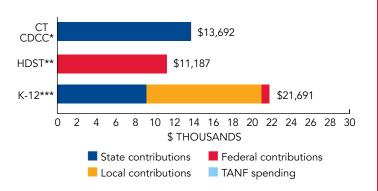
# RESOURCES

Total state pre-K spending	\$33,969,209
Local match required?	No
State spending per child enrolled	\$13,692
All reported spending per child enrolled*	\$13,692

 Pre-K programs may receive additional funds from federal or local sources that are not included in this figure.

\*\* Head Start per-child spending includes funding only for 3- and 4-year-olds.

\*\*\* K-12 expenditures include capital spending as well as current operating expenditures.



SPENDING PER CHILD ENROLLED

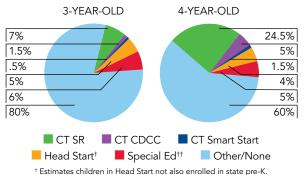
5

# CONNECTICUT SCHOOL READINESS (SR)

# ACCESS

Total state pre-K enrollment	11,876
School districts that offer state program	n 40% (towns/communities)
Income requirement	No income requirement
Minimum hours of operation	2.5 hours/day; 5 days/week
Operating schedule	Determined locally

## PERCENT OF POPULATION ENROLLED IN PUBLIC ECE



<sup>+</sup> Estimates children in Head Start not also enrolled in state pre-K. <sup>++</sup> Estimates children in special education not also enrolled in state pre-K or Head Start.

POLICY	CT SR REQUIREMENT	BENCHMARK	REQUIREMENT MEETS BENCHMARK?
Early learning & development standards	Comprehensive, aligned, supported, culturally sensitive	Comprehensive, aligned, supported, culturally sensitive	
Curriculum supports	Approval process & supports	Approval process & supports	$\checkmark$
Teacher degree	CDA + 12 EC credits	ВА	
Teacher specialized training	CDA + 12 EC credits	Specializing in pre-K	$\checkmark$
Assistant teacher degree	HSD	CDA or equivalent	
Staff professional development	PD 1% of total work hours; PD plans (some teachers and assistant teachers)	For teachers & assistants: At least 15 hours/year; individual PD plans; coaching	
Maximum class size	20 (3- & 4-year-olds)	20 or lower	
Staff-child ratio	1:10 (3- & 4-year-olds)	1:10 or better	$\checkmark$
Screening & referral	Vision, hearing, health & more; Referrals not required	Vision, hearing & health screenings; & referral	
Continuous quality improvement system	Structured classroom observations (non- NAEYC Accredited and non-Head Start programs only); Data used for program improvement	Structured classroom observations; data used for program improvement	

For more information about the benchmarks, see the Executive Summary and Roadmap to State Profile Pages.

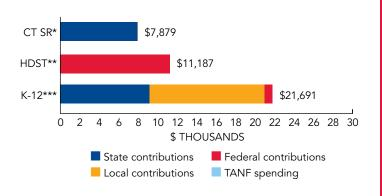
# RESOURCES

Total state pre-K spending	\$93,567,435
Local match required?	No
State spending per child enrolled	\$7,879
All reported spending per child enrolled*	\$7,879

 Pre-K programs may receive additional funds from federal or local sources that are not included in this figure.

\*\* Head Start per-child spending includes funding only for 3- and 4-year-olds.

\*\*\* K-12 expenditures include capital spending as well as current operating expenditures.



SPENDING PER CHILD ENROLLED

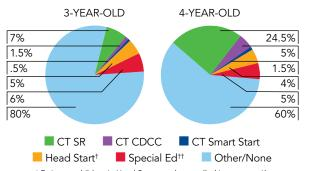
5

## CONNECTICUT SMART START

# ACCESS

Total state pre-K enrollment	
School districts that offer state program.	14% (towns/communities)
Income requirement	No income requirement
Minimum hours of operation	. 6 hours/day; 5 days/week
Operating schedule	School or academic year

## PERCENT OF POPULATION ENROLLED IN PUBLIC ECE



<sup>†</sup> Estimates children in Head Start not also enrolled in state pre-K. <sup>††</sup> Estimates children in special education not also enrolled in state pre-K or Head Start.

POLICY	CT SMART START REQUIREMENT	BENCHMARK	REQUIREMENT MEETS BENCHMARK?
Early learning & development standards	Comprehensive, aligned, supported, culturally sensitive	Comprehensive, aligned, supported, culturally sensitive	
Curriculum supports	Approval process & supports	Approval process & supports	$\checkmark$
Teacher degree	ВА	ВА	
Teacher specialized training	Pre-K, EC, ECE SpEd	Specializing in pre-K	$\checkmark$
Assistant teacher degree	HSD	CDA or equivalent	
Staff professional development	PD plans (teachers only)	For teachers & assistants: At least 15 hours/year; individual PD plans; coaching	
Maximum class size	18 (3- & 4-year-olds)	20 or lower	
Staff-child ratio	1:9 (3- & 4-year-olds)	1:10 or better	$\checkmark$
Screening & referral	None	Vision, hearing & health screenings; & referral	
Continuous quality improvement system	Structured classroom observations (non-NAEYC Accredited programs); Data used for program improvement	Structured classroom observations; data used for program improvement	

For more information about the benchmarks, see the Executive Summary and Roadmap to State Profile Pages.

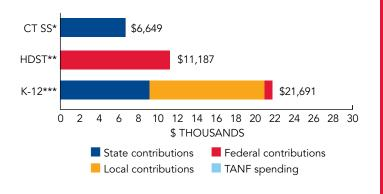
# RESOURCES

\$4,328,249
No
\$6,649
\$6,649

 Pre-K programs may receive additional funds from federal or local sources that are not included in this figure.

\*\* Head Start per-child spending includes funding only for 3- and 4-year-olds.

\*\*\* K-12 expenditures include capital spending as well as current operating expenditures.



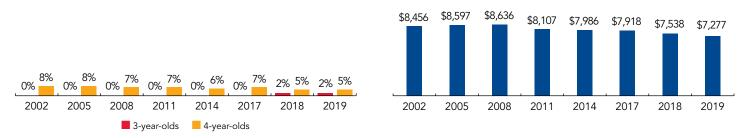
SPENDING PER CHILD ENROLLED

6

# Delaware

## PERCENT OF STATE POPULATION ENROLLED

## STATE SPENDING PER CHILD ENROLLED (2019 DOLLARS)



#### **OVERVIEW**

Delaware preschool enrolled 845 children in 2018-2019, the same as in the prior year. State funding totaled \$6,149,300, down \$219,917 (3%), adjusted for inflation, since last year. State spending per child equaled \$7,277 in 2018-2019, down \$260 from 2017-2018, adjusted for inflation. Delaware met 9 of 10 quality standards benchmarks.

#### WHAT'S NEW

New in 2018, Delaware hired an Education Specialist to serve as a technical assistant to programs; this has significantly increased the direct support given to program administrators and their staff.

The Delaware Department of Education was awarded a Preschool Development Grant Birth through Five award in 2018 for \$4.2 million. Through this opportunity, Delaware sought to understand the experiences of families and early childhood professionals navigating the existing birth to five system through its comprehensive needs assessment. As a result, subsequent policy and identified solutions will be found through an analysis of the true needs of Delaware's children and families. The subsequent strategic plan will renew the state's current five-year early childhood strategic plan that ended in 2018.

## BACKGROUND

The Delaware Early Childhood Assistance Program (ECAP) began in 1994, providing comprehensive early learning services for 4-yearolds eligible for the federal Head Start program. Eligibility expanded to 3-year-olds in 2017-2018.

Modeled after the federal Head Start program, ECAP requires participating programs to follow the federal Head Start Program Performance Standards. Ten percent of enrollment slots are reserved for children with disabilities; the majority of participating children must live in families with incomes at or below 100% FPL, but since 2007 up to 35% of enrolled children may live in households up to 130% of FPL. ECAP grants are available to for-profit child care, Head Start agencies, public schools, community-based organizations, and private and faith-based centers, based on Community Needs Assessment Data determinations.

Additional changes are expected as programs adjust policies, procedures, and practices to meet the new requirements in the 2016 update to the Head Start Program Performance Standards. Delaware is providing professional development and technical assistance to help programs meet these new standards. For example, each ECAP program is awarded a Training/Technical Assistance award to utilize towards individualized program professional development. In addition, every ECAP program is allotted funds for covering onsite training(s) provided by the Delaware Institute for Excellence in Early Childhood (DIEEC).

In 2012, Delaware began requiring all ECAP programs to participate in Delaware Stars, the state quality rating and improvement system (QRIS) for early childhood programs, which is aligned with the Head Start Program Performance Standards. All ECAP programs are required to maintain at least a Star 4 rating.

ACCESS RANKINGS		RESOURCE RANKINGS		TOTAL
4-YEAR-OLDS	3-YEAR-OLDS	STATE SPENDING	ALL REPORTED SPENDING	BENCHMARKS MET
41	22	9	19	9

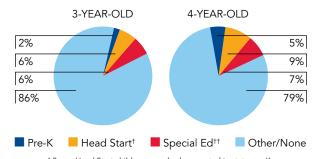
## DELAWARE EARLY CHILDHOOD ASSISTANCE PROGRAM (ECAP)

# ACCESS

Total state pre-K enrollment
School districts that offer state program 100% (counties)
Income requirement
Minimum hours of operation
Operating schedule Determined locally
Special education enrollment, ages 3 and 4 1,662
Federally funded Head Start enrollment, ages 3 and 4 1,484
State-funded Head Start enrollment, ages 3 and 4 174

**QUALITY STANDARDS CHECKLIST** 

## PERCENT OF POPULATION ENROLLED IN PUBLIC ECE



<sup>†</sup> Some Head Start children may also be counted in state pre-K. <sup>††</sup> Estimates children in special education not also enrolled in state pre-K or Head Start.

POLICY	DE PRE-K REQUIREMENT	BENCHMARK	REQUIREMENT MEETS BENCHMARK?
Early learning & development standards	Comprehensive, aligned, supported, culturally sensitive	Comprehensive, aligned, supported, culturally sensitive	
Curriculum supports	Approval process & supports	Approval process & supports	$\checkmark$
Teacher degree	BA (public); At least AA with 50% BA (nonpublic)	ВА	
Teacher specialized training	15 ECE credits	Specializing in pre-K	$\checkmark$
Assistant teacher degree	Working towards CDA or equivalent	CDA or equivalent	
Staff professional development	90 hours/5 years (public teachers); 18 hours/year (nonpublic teachers & assistants); 15 hours/year (public assistants); PD plans; Coaching	For teachers & assistants: At least 15 hours/year; individual PD plans; coaching	
Maximum class size	17 (3-year-olds); 20 (4-year-olds)	20 or lower	
Staff-child ratio	2:17 (3-year-olds); 1:10 (4-year-olds)	1:10 or better	$\checkmark$
Screening & referral	Vision, hearing, health & more	Vision, hearing & health screenings; & referral	
Continuous quality improvement system	Structured classroom observations; Data used for program improvement	Structured classroom observations; data used for program improvement	

For more information about the benchmarks, see the Executive Summary and Roadmap to State Profile Pages.

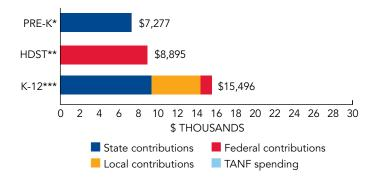
# RESOURCES

Total state pre-K spending	\$6,149,300
Local match required?	No
State Head Start spending	Not reported
State spending per child enrolled	\$7,277
All reported spending per child enrolled*	<sup>4</sup> \$7,277

 Pre-K programs may receive additional funds from federal or local sources that are not included in this figure.

\*\*\* K-12 expenditures include capital spending as well as current operating expenditures.





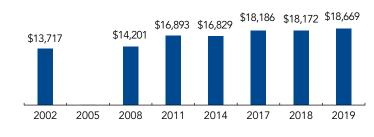
<sup>\*\*</sup> Head Start per-child spending includes funding only for 3- and 4-year-olds.

# District of Columbia

100% 85% 73% 88% 87% 68% 65% 71% 69% 64% 66% 44% 33% 23% 20% 2005 2008 2014 2018 2019 2002 2011 2017 3-vear-olds 4-vear-olds

PERCENT OF STATE POPULATION ENROLLED

STATE SPENDING PER CHILD ENROLLED (2019 DOLLARS)



## **OVERVIEW**

District of Columbia preschool enrolled 13,763 children in 2018-2019, an increase of 271 children from the prior year. State funding totaled \$256,938,561, up \$11,760,137 (5%), adjusted for inflation, since last year. State spending per child equaled \$18,669 in 2018-2019, up \$497 from 2017-2018, adjusted for inflation. The District of Columbia met 4 of 10 quality standards benchmarks.

## WHAT'S NEW

In 2018 the District of Columbia was awarded a \$10.6 million Preschool Development Grant Birth through Five award to strengthen DC's existing infrastructure of B–5 programs with a targeted focus on children experiencing homelessness, children with special needs, children in foster care and/or children in families with very low incomes. Through the PDG B–5, the District conducted a needs assessment to better understand parents' awareness, access and utilization of ECE services throughout the mixed delivery system and to create a strategic plan that outlines systematic goals, objectives and actions for the District's early childhood system. The PDG B–5 supported activities to improve program quality and maximizing parents' knowledge of, access to, and choice of high-quality ECE including: providing grants to purchase equipment and make quality improvements; strengthening families' access to trauma-informed practices; ongoing professional development, technical assistance and coaching for educators as well as opportunities for professionals to share best practices; improving messaging to and communication with parents; and creating resources for an Early Childhood Integrated Data System (ECIDS) to house and integrate data from educational programs across the District.

## BACKGROUND

Among the first in the nation to invest in early education, DC has offered pre-K since the 1960s. DC began to bolster its investment in pre-K significantly in 2008 through the Pre-K Enhancement and Expansion Amendment Act of 2008 (Pre-K Act). The Pre-K Act expanded the DC public pre-K program to provide quality, universally accessible pre-K via a mixed-delivery system in DC Public Schools (DCPS), public charter schools (PCS), and publicly-funded community-based organizations (CBOs) that participate in the Office of the State Superintendent of Education's (OSSE) Pre-K Enhancement and Expansion Program and the child care subsidy program. OSSE oversees DC's Universal Pre-K Program, including programs in DCPS and CBOs. PCSs are authorized and monitored by the DC Public Charter School Board (PCSB). Additionally, the District of Columbia's Birth to Five Head Start initiative helps thousands of children and their families through early learning and comprehensive services.

Pre-K programs operate five days a week for a minimum of 6.5 hours per day and a minimum of 180 instructional days per year. Given the high availability and participation, this program can be considered universal, as the District of Columbia has a higher percentage of 3- and 4-year-olds enrolled than any U.S. state or territory. Funding for public pre-K programs is based on the Uniform Per Student Funding Formula, with spending per pupil adjusted through a series of weights for higher-cost grade levels and supplemental funding weights for students with particular needs.

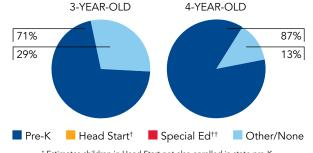
The common measure of quality for pre-K classrooms in DC is the Classroom Assessment Scoring System (CLASS). CLASS data is used by OSSE, in partnership with DC Public Schools and the PCSB, as part of the STAR Framework, which results in a school rating and is included on each school's DC School Report Card. The PCSB also uses CLASS in its Performance Management Framework, which provides all public charter local education agencies with an annual score. For CBOs, CLASS assessments are used for Capital Quality, DC's Quality Rating and Improvement System (QRIS). For fiscal year 2018, pre-K classroom quality improved across all sections— DCPS, public charter schools and CBOs.



#### **D.C. UNIVERSAL PRE-K**

#### ACCESS

Total state pre-K enrollment 13,763
School districts that offer state program 100% (wards)
Income requirement No income requirement
Minimum hours of operation 6.5 hours/day; 5 days/week
Operating schedule School or academic year
Special education enrollment, ages 3 and 4 1,112
Federally funded Head Start enrollment, ages 3 and 4 2,150
State-funded Head Start enrollment, ages 3 and 40



PERCENT OF POPULATION ENROLLED IN PUBLIC ECE

 $^{\scriptscriptstyle \dagger}$  Estimates children in Head Start not also enrolled in state pre-K. <sup>++</sup> Estimates children in special education not also enrolled in state pre-K or Head Start.

QUALITY STANDARDS CHECKLIST			REQUIREMENT MEETS
POLICY	D.C. PRE-K REQUIREMENT	BENCHMARK	BENCHMARK?
Early learning & development standards	Comprehensive, aligned, supported, culturally sensitive	Comprehensive, aligned, supported, culturally sensitive	
Curriculum supports	Approval process & supports	Approval process & supports	
Teacher degree	BA (DCPS & CBO); Determined locally (PCS)	ВА	
Teacher specialized training	Elem. Ed. (DCPS); ECE, CD (CBO); Determined locally (PCS)	Specializing in pre-K	
Assistant teacher degree	Paraprofessional Certification (DCPS); AA (CBO); Determined locally (PCS)	CDA or equivalent	
Staff professional development	6 days/year (DCPS teachers); 15 hours/ year (DCPS assistant teachers); 30 hours/ year (CBO); PD plans (DCPS teachers & CBO); Coaching (DCPS & CBO)	For teachers & assistants: At least 15 hours/year; individual PD plans; coaching	
Maximum class size	DCPS & CBO only: 16 (3-year-olds); 20 (4-year-olds)	20 or lower	
Staff-child ratio	DCPS & CBO only: 1:8 (3-year-olds); 1:10 (4-year-olds)	1:10 or better	
Screening & referral	Vision, hearing, health & more	Vision, hearing & health screenings; & referral	
Continuous quality improvement system	Structured classroom observations; Data used for program improvement	Structured classroom observations; data used for program improvement	

For more information about the benchmarks, see the Executive Summary and Roadmap to State Profile Pages.

#### **RESOURCES**

Total state pre-K spending	\$256,938,561
Local match required?	No
State Head Start spending	\$0
State spending per child enrolled	\$18,669
All reported spending per child enrolled*	\$19,710

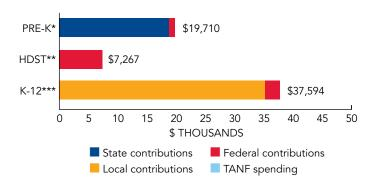
Pre-K programs may receive additional funds from federal or local sources that are not included in this figure.

\*\* Head Start per-child spending includes funding only for 3- and 4-year-olds.

\*\*\* K-12 expenditures include capital spending as well as current operating expenditures.



4

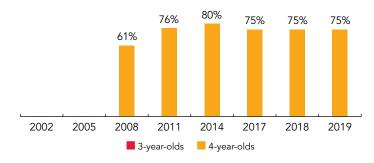


#### Data are for the 2018-2019 school year, unless otherwise noted.

## Florida

#### PERCENT OF STATE POPULATION ENROLLED

#### STATE SPENDING PER CHILD ENROLLED (2019 DOLLARS)



### \$3,178 \$2,890 \$2,450 \$2,515 \$2,319 \$2,253 2002 2005 2008 2011 2014 2017 2018 2019

#### OVERVIEW

Florida preschool enrolled 173,633 children in 2018-2019, an increase of 3,917 children from the prior year. State funding totaled \$391,215,901, down \$2,342,412 (1%), adjusted for inflation, since last year. State spending per child equaled \$2,253 in 2018-2019, down \$66 from 2017-2018, adjusted for inflation. Florida met 2 of 10 quality standards benchmarks.

#### WHAT'S NEW

The Florida Department of Education Office of Early Learning (OEL) was awarded a Preschool Development Grant Birth through Five renewal award in 2019 for \$13.4 million annually. These funds will be used to strengthen Florida's overall early childhood system, with a focus on early learning, through December 2022.

#### BACKGROUND

Florida's Voluntary Prekindergarten (VPK) Education Program was launched in 2005 after voters in 2002 approved a constitutional amendment providing prekindergarten access for all 4-year-olds. Recently, state policy was changed so that, beginning in 2016-2017, parents may postpone enrollment of young 4-year-olds in the VPK program for a year, consequently making 5-year-olds eligible. The program is managed by OEL, which was established as an independent agency affiliated with the state Department of Education.

Age-eligible children are enrolled in either a 300-hour summer program, which every school district is mandated to offer, or a schoolyear program totaling 540 instructional hours. Teachers in the school-year program are required to have at least a Child Development Associate (CDA) degree or equivalent credential. Teachers in the summer program are required to have a bachelor's degree.

VPK is provided in a variety of settings such as public schools, accredited nonpublic schools, licensed child care centers, accredited faith-based centers, and licensed family child care homes. Most children attend VPK in nonpublic school settings. Regional early learning coalitions monitor programs for compliance and administer VPK, distributing funding based on a fixed hourly rate. Programs are required to meet the Florida Early Learning and Developmental Standards: 4 Years Old to Kindergarten, which were revised in 2017.

Funding is determined by state legislators after review during the annual state appropriations process. The State Board of Education is required to establish a minimum kindergarten readiness rate to assess delivery of the VPK Education Program by providers and schools. All providers are required to administer the Florida VPK assessment at the beginning and end of the school year, with results used as a pre- and post-assessment to demonstrate learning gains.

Florida's School Readiness Program is a separate initiative, funded by the federal Child Care and Development Fund (CCDF). The program offers financial assistance for child care to qualified parents. This report focuses solely on the VPK program.

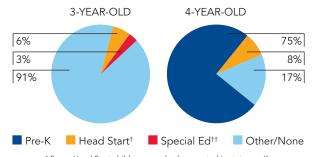


#### FLORIDA VOLUNTARY PREKINDERGARTEN PROGRAM

#### ACCESS

Total state pre-K enrollment 173,633
School districts that offer state program 100% (counties)
Income requirement No income requirement
Minimum hours of operation Determined locally
Operating schedule Determined locally
Special education enrollment, ages 3 and 4 23,101
Federally funded Head Start enrollment, ages 3 and 4 32,550
State-funded Head Start enrollment, ages 3 and 40

#### PERCENT OF POPULATION ENROLLED IN PUBLIC ECE



<sup>+</sup> Some Head Start children may also be counted in state pre-K. <sup>++</sup> Estimates children in special education not also enrolled in state pre-K or Head Start.

REQUIREMENT

2

#### QUALITY STANDARDS CHECKLIST

POLICY	FL PRE-K REQUIREMENT	BENCHMARK	MEETS BENCHMARK?
Early learning & development standards	Comprehensive, aligned, supported, culturally sensitive	Comprehensive, aligned, supported, culturally sensitive	
Curriculum supports	Approval process	Approval process & supports	
Teacher degree	BA (summer); CDA or equivalent + training (school year)	ВА	
Teacher specialized training	ECE, Elem. Ed. (summer); CDA (school year)	Specializing in pre-K	
Assistant teacher degree	None	CDA or equivalent	
Staff professional development	120 hours/5 years (public teachers); 10 hours/year (teachers in licensed child care); PD plans (teachers & assistants on probation)	For teachers & assistants: At least 15 hours/year; individual PD plans; coaching	
Maximum class size	12 (summer); 20 (school year)	20 or lower	
Staff-child ratio	1:12 (summer); 1:11 or 2:12-20 (school year)	1:10 or better	
Screening & referral	Vision, hearing, health (public schools & licensed child care only)	Vision, hearing & health screenings; & referral	
Continuous quality improvement system	None	Structured classroom observations; data used for program improvement	

For more information about the benchmarks, see the Executive Summary and Roadmap to State Profile Pages.

#### RESOURCES

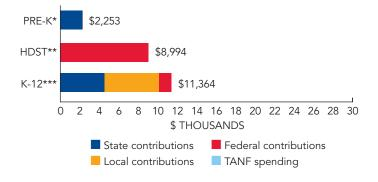
Total state pre-K spending	\$391,215,901
Local match required?	No
State Head Start spending	\$0
State spending per child enrolled	\$2,253
All reported spending per child enrolled*	\$2,253

 Pre-K programs may receive additional funds from federal or local sources that are not included in this figure.

\*\* Head Start per-child spending includes funding only for 3- and 4-year-olds.

\*\*\* K–12 expenditures include capital spending as well as current operating expenditures.

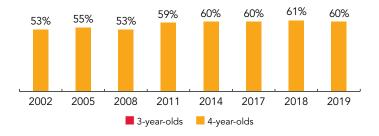


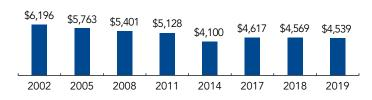


### Georgia

PERCENT OF STATE POPULATION ENROLLED

#### STATE SPENDING PER CHILD ENROLLED (2019 DOLLARS)





#### OVERVIEW

Georgia preschool enrolled 80,493 children in 2018-2019, a decrease of 43 children from the prior year. State funding totaled \$365,326,541, down \$2,660,448 (1%), adjusted for inflation, since last year. State spending per child equaled \$4,539 in 2018-2019, down \$31 from 2017-2018, adjusted for inflation. Georgia met 8 of 10 quality standards benchmarks.

#### WHAT'S NEW

Georgia's Department of Early Care and Learning (DECAL) was awarded a renewal Preschool Development Grant Birth through Five award in 2019 for \$3.7 million to continue the work that began in 2018. In addition, Georgia's Early Learning and Development Standards were updated in 2018-2019. Looking ahead, Governor Kemp budgeted a \$3,000 salary increase for teachers in the FY 2020 state budget. This included Pre-K Lead teachers in both public and private settings. Additionally, Pre-K assistant teachers received a 2% salary increase.

#### BACKGROUND

Georgia's Pre-K Program launched in 1992 as a small pilot program and expanded in 1995 to become the nation's first state-funded universal preschool program for 4-year-olds. State lottery revenues generate funding for the program, which is provided in a variety of settings including public schools, private child-care centers, faith-based organizations, Head Start agencies, state colleges and universities, and military facilities. The program also received funding to serve 3,388 children in Summer Transition programs during the 2018-2019 school year.

An evaluation of the program, launched in 2011 by the Georgia General Assembly, is underway. Researchers from the Frank Porter Graham Child Development Institute at the University of North Carolina at Chapel Hill have released data on the first two phases of the study following children who attended Georgia's Preschool Program through kindergarten and first grade, finding demonstrated significant gains for children participating in the program across all domains of learning. Researchers are continuing to follow the representative sample of children through fifth grade. In addition, the DECAL has commissioned studies related to professional development for teachers and the summer transition program.

Budgetary constraints during the 2011-2012 school year prompted the state to adopt a higher student-teacher ratio of 11:1, with maximum class size growing to 22 students, still in effect.

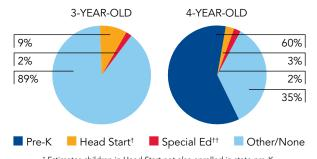


#### **GEORGIA'S PRE-K PROGRAM**

#### ACCESS

Total state pre-K enrollment
School districts that offer state program 100% (counties)
Income requirement No income requirement
Minimum hours of operation 6.5 hours/day; 5 days/week
Operating scheduleSchool or academic year
Special education enrollment, ages 3 and 4 9,670
Federally funded Head Start enrollment, ages 3 and 4 19,842
State-funded Head Start enrollment, ages 3 and 40

#### PERCENT OF POPULATION ENROLLED IN PUBLIC ECE



<sup>†</sup> Estimates children in Head Start not also enrolled in state pre-K. <sup>††</sup> Estimates children in special education not also enrolled in state pre-K or Head Start.

POLICY	GA PRE-K REQUIREMENT	BENCHMARK	REQUIREMENT MEETS BENCHMARK?
Early learning & development standards	Comprehensive, aligned, supported, culturally sensitive	Comprehensive, aligned, supported, culturally sensitive	
Curriculum supports	Approval process & supports	Approval process & supports	$\checkmark$
Teacher degree	ВА	ВА	
Teacher specialized training	ECE, CD, ECE SpEd	Specializing in pre-K	$\checkmark$
Assistant teacher degree	CDA	CDA or equivalent	
Staff professional development	15 hours/school year; PD plans; Coaching	For teachers & assistants: At least 15 hours/year; individual PD plans; coaching	
Maximum class size	22 (4-year-olds)	20 or lower	
Staff-child ratio	1:11 (4-year-olds)	1:10 or better	
Screening & referral	Vision, hearing, health & more	Vision, hearing & health screenings; & referral	
Continuous quality improvement system	Structured classroom observations; Data used for program improvement	Structured classroom observations; data used for program improvement	

For more information about the benchmarks, see the Executive Summary and Roadmap to State Profile Pages.

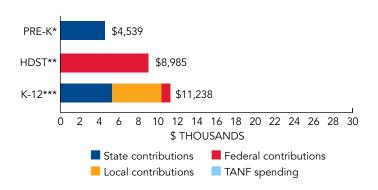
#### RESOURCES

Total state pre-K spending	\$365,326,541
Local match required?	No
State Head Start spending	\$0
State spending per child enrolled	\$4,539
All reported spending per child enrolled*	\$4,539

\* Pre-K programs may receive additional funds from federal or local sources that are not included in this figure.

\*\* Head Start per-child spending includes funding only for 3- and 4-year-olds.

\*\*\* K-12 expenditures include capital spending as well as current operating expenditures.



SPENDING PER CHILD ENROLLED

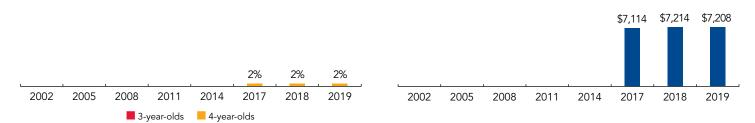
8

### QUALITY STANDARDS CHECKLIST

### Hawaii

#### PERCENT OF STATE POPULATION ENROLLED

#### STATE SPENDING PER CHILD ENROLLED (2019 DOLLARS)



#### **OVERVIEW**

Hawaii preschool enrolled 415 children in 2018-2019, an increase of 42 children from the prior year. State funding totaled \$2,991,420, up \$300,784 (11%), adjusted for inflation, since last year. State spending per child equaled \$7,208 in 2018-2019 down \$5 from 2017-2018, adjusted for inflation. Hawaii met 8 of 10 quality standards benchmarks.

#### WHAT'S NEW

With the passage of Act 276 in 2019, the oversight of the Hawaii Executive Office on Early Learning (EOEL) for public prekindergarten education was extended to include classrooms in public charter schools and public-private partnerships (privately funded classrooms in public schools). The change increases the reach of the Office's professional learning efforts and coordination between EOEL and other agencies serving young children. Moreover, 18 public charter school pre-k classrooms funded through the Preschool Development Grant, which expired at the end of SY18-19, will now be state-funded through their incorporation into the EOEL Public Pre-K Program.

#### BACKGROUND

EOEL launched Hawaii's first publicly funded pre-K program in 2014-2015 with an initial \$3 million investment. Shortly after, EOEL became attached to Hawaii's Department of Education (DOE) for administrative purposes, though EOEL is not considered a part of the DOE. All of Hawaii's publicly funded pre-K classrooms are in public schools, as mandated by a provision in the Hawaii state constitution barring distribution of public funds to privately run education programs.

In Hawaii, public pre-K programs serve 4-year-old children, with priority given to students considered to be "at-risk," including those from low-income families, now defined as 300% FPL. The EOEL Public Prekindergarten Program is required to operate on the same schedule as public elementary schools, providing services for 1,080 hours a year.

Teachers in the EOEL Public Prekindergarten Program are part of the Hawaii State Teachers Association and, as such, receive salary and benefit parity with teachers in K–12 classrooms. Lead teachers in the Public Prekindergarten Program are required to have a bachelor's degree with licensure, while assistant teachers are required to have an associate's degree. The union contract requires all lead teachers to participate in 21 hours of in-service training each year. At least 60 additional hours per year of EOEL-led professional development in Early Childhood Education are also required for teachers in the EOEL Public Prekindergarten Program.

EOEL Public Prekindergarten Program classrooms receive CLASS observations twice a year, and formative child assessments using Teaching Strategies GOLD are conducted throughout the year with three checkpoints. In addition, all programs undergo fiscal monitoring annually and a review of program records more than once per year.

In 2014, Hawaii was awarded a federal Preschool Development Grant (PDG), administered by the Hawaii State Public Charter School Commission. Under the grant, 231 preschool children were served in charter schools across four islands during the 2018-2019 school year. In some PDG classrooms, there was a specific focus on Hawaiian culture instruction including infusion of cultural elements into instruction, Hawaiian immersion programs, classrooms with culture and language embedded throughout instruction, and family engagement activities.

ACCESS	RANKINGS	RESOURC	E RANKINGS	TOTAL
4-YEAR-OLDS	3-YEAR-OLDS	STATE SPENDING	ALL REPORTED SPENDING	BENCHMARKS MET
44	None Served	10	20	8

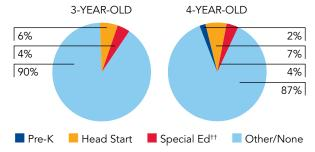
#### HAWAII'S EXECUTIVE OFFICE ON EARLY LEARNING PUBLIC PREKINDERGARTEN PROGRAM

#### ACCESS

Total state pre-K enrollment
School districts that offer state program100%
Income requirement
Minimum hours of operation
Operating scheduleSchool or academic year
Special education enrollment, ages 3 and 4 1,593
Federally funded Head Start enrollment, ages 3 and 4 2,284
State-funded Head Start enrollment, ages 3 and 40

**QUALITY STANDARDS CHECKLIST** 

#### PERCENT OF POPULATION ENROLLED IN PUBLIC ECE



<sup>++</sup> Estimates children in special education not also enrolled in state pre-K or Head Start.

			REQUIREMENT MEETS
POLICY	HI PRE-K REQUIREMENT	BENCHMARK	BENCHMARK?
Early learning & development standards	Comprehensive, aligned, supported, culturally sensitive	Comprehensive, aligned, supported, culturally sensitive	
Curriculum supports	Approval process & supports	Approval process & supports	
Teacher degree	ВА	ВА	
Teacher specialized training	EE	Specializing in pre-K	
Assistant teacher degree	AA (ECE not required)	CDA or equivalent	
Staff professional development	10 PD sessions/year; PD plans; Coaching	For teachers & assistants: At least 15 hours/year; individual PD plans; coaching	
Maximum class size	20 (4-year-olds)	20 or lower	
Staff-child ratio	1:10 (4-year-olds)	1:10 or better	$\checkmark$
Screening & referral	Full physical exam (includes vision & hearing)	Vision, hearing & health screenings; & referral	
Continuous quality improvement system	Structured classroom observations; Data used for program improvement	Structured classroom observations; data used for program improvement	

For more information about the benchmarks, see the Executive Summary and Roadmap to State Profile Pages.

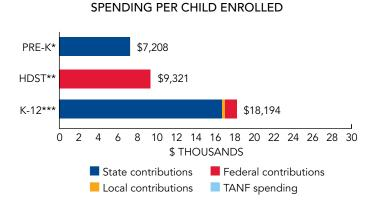
#### RESOURCES

Total state pre-K spending	\$2,991,420
Local match required?	No
State Head Start spending	\$0
State spending per child enrolled	\$7,208
All reported spending per child enrolled*	\$7,208

 Pre-K programs may receive additional funds from federal or local sources that are not included in this figure.

\*\* Head Start per-child spending includes funding only for 3- and 4-year-olds.

\*\*\* K-12 expenditures include capital spending as well as current operating expenditures.





# NO PROGRAM

Idaho does not have a state funded preschool program, but some TANF money goes to early education. Additionally, in December 2019, Idaho received a \$3.3 million federal Preschool Development Grant Birth–Five award to support development, planning, and coordination of the state's early learning system.

Idaho's Early Learning eGuidelines cover a broad range of early learning domains, including: motor development, physical wellbeing, and health; approaches to learning and cognitive development; general knowledge; social-emotional development; and communication, language, and literacy. Approaches to learning, social and emotional development, and cognition domains include guidance through third grade while the other domains cover birth through kindergarten. The eGuidelines are aligned with the Idaho Core Standards, the Head Start Child Outcome Framework, and the National Association for the Education of Young Children (NAEYC) standards. The Idaho State Head Start Collaboration Office, with the Idaho Department of Education, revised the Early Learning eGuidelines in 2019.

The Idaho STARS project is a multi-agency collaboration and operates in all 7 regions of the state. Idaho STARS encompasses four core function areas: Continuous Quality Improvement, Professional Development System (PDS), Operations and Policy, and Outreach. These core function areas include Idaho's QRIS—Steps to Quality (STQ), Professional Development System Registry, Training Development, Program Assessment, Child Care Health Consultants, Child Care Resource and Referral Agencies, State Licensing and Subsidy support, and Training and Academic Scholarships. Participation in Idaho STARS is voluntary.

A coalition of early childhood advocates continues to advance efforts for state investments in high-quality preschool options, and several polls have shown that close to 80% of respondents are supportive of state investments in early learning options for Idaho families. Idaho's early learning supporters continue outreach and education for early learning and have formed Preschool the Idaho Way as an effort to galvanize and organize support. Optimistically, program work is currently underway to offer planning and implementation grants in key Idaho areas that will allow local communities to create and sustain preschools that are centered by a collaborative community effort to increase high-quality preschool seats in their area.

While early learning supporters take meaningful steps to ensure that Idaho meets the demand for early education, the Statehouse has failed to move with the same urgency. The Idaho School Readiness Act is one policy solution that has been proposed to address needed state investments in quality programs for 4-year-old children. During the 2019 session, the bill failed an initial vote to be printed and considered in the House Education Committee, despite having the support of the Chair and Vice-Chair. Although Idaho residents appear to be in favor of early learning investments, the Idaho legislature has failed to pass meaningful legislation to address state-funded preschool.

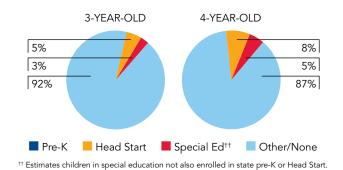


#### **IDAHO**

#### ACCESS

Total state pre-K enrollment0
School districts that offer state program NA
Income requirementNA
Minimum hours of operationNA
Operating scheduleNA
Special education enrollment, ages 3 and 4 2,248
Federally funded Head Start enrollment, ages 3 and 4 3,071
State-funded Head Start enrollment, ages 3 and 40

#### PERCENT OF POPULATION ENROLLED IN PUBLIC ECE



**QUALITY STANDARDS CHECKLIST** 

# NO PROGRAM

#### RESOURCES

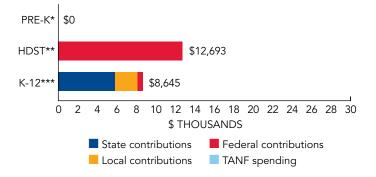
\$0
NA
\$0
\$0
\$0

 Pre-K programs may receive additional funds from federal or local sources that are not included in this figure.

\*\* Head Start per-child spending includes funding only for 3- and 4-year-olds.

\*\*\* K-12 expenditures include capital spending as well as current operating expenditures.

#### SPENDING PER CHILD ENROLLED



## **F**/linois

#### PERCENT OF STATE POPULATION ENROLLED

#### STATE SPENDING PER CHILD ENROLLED (2019 DOLLARS)



#### **OVERVIEW**

Illinois preschool enrolled 81,161 children in 2018-2019, an increase of 6,022 children from the prior year. State funding totaled \$385,174,818, up \$26,699,373 (7%), adjusted for inflation, since last year. State spending per child equaled \$4,746 in 2018-2019, down \$25 from 2017-2018, adjusted for inflation. Illinois met 8 of 10 quality standards benchmarks.

#### WHAT'S NEW

The Illinois General Assembly appropriated an additional \$50 million dollars to the Early Childhood Block Grant (ECGB) for the 2018-2019 school year, resulting in an enrollment increase of over 6,000 children. In addition, the state is working across multiple agencies to finalize the rules prohibiting suspension and expulsion in state-funded preschool. Also, the Illinois Office of the Governor was awarded a Preschool Development Grant Birth through Five renewal award in 2019 for \$13,414,500 annually through 2022.

#### BACKGROUND

The Illinois Prekindergarten Program for At-Risk Children was founded in 1985. The Illinois Preschool for All initiative began in 2006 with the goal of providing pre-K to all 3- and 4-year-olds by 2012. The program operates now in all counties, however, enrollment priority continues to be for children who are considered at-risk. This is due to budget constraints preventing the ability to serve all children who might wish to attend. The program is funded through the state Early Childhood Block Grant (ECBG), which also supports the Prevention Initiative for children birth to age three. ECBG funding must be used to serve children age three or younger, in addition to 4-year-olds.

Funding for Preschool for All is awarded on a competitive basis to public schools, private child care, Head Start, faith-based centers, higher education institutions, and regional offices of education. To be eligible, children must have at least two risk factors, such as low income, history of family neglect, violence, or abuse, exposure to drug or alcohol abuse in the family, developmental delays, low parent education, and homelessness or unstable housing. A second level of priority for Preschool for All enrollment includes families with incomes at 400% of FPL, but currently there is no funding available for programs to serve children at this second priority level.

Preschool for All programs are required to provide instruction in children's home language if there are 20 or more English Language Learners (ELLs) with the same home language enrolled in a program. All pre-K teachers are required to meet bilingual education certification requirements. Language of instruction is determined locally if there are fewer than 20 ELLs with the same home language, however English as a Second Language and other home language supports may be provided.

Federal grant funding has supported enhancement in both preschool program implementation and access in Illinois. The Preschool Development Grant, awarded to Illinois in 2014, supported 2,348 new preschool slots and 1,869 enhanced preschool slots during the 2018-2019 school year, using carryover funds. In addition, Race to the Top grants allowed Illinois to implement a Quality Recognition and Improvement System (QRIS) called ExceleRate Illinois, revise and align the Illinois Early Learning and Development Standards with Common Core State Standards and the Head Start Framework, and, in the 2017-2018 school year, implement the Kindergarten Individual Development Survey (KIDS) assessment.

ACCESS RANKINGS RI		RESOURC	E RANKINGS	TOTAL	
4-YEAR-OLDS	3-YEAR-OLDS		STATE SPENDING	ALL REPORTED SPENDING	BENCHMARKS MET
20	3		24	31	8

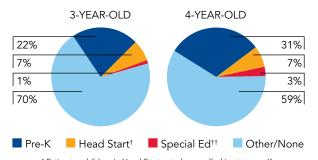
#### ILLINOIS PRESCHOOL FOR ALL

**QUALITY STANDARDS CHECKLIST** 

#### ACCESS

Total state pre-K enrollment
School districts that offer state program100% (counties/parishes)
Income requirement No income requirement
Minimum hours of operation 2.5 hours/day; 5 days/week
Operating schedule School or academic year
Special education enrollment, ages 3 and 4 22,626
Federally funded Head Start enrollment, ages 3 and 4 26,175
State-funded Head Start enrollment, ages 3 and 40

#### PERCENT OF POPULATION ENROLLED IN PUBLIC ECE



<sup>†</sup> Estimates children in Head Start not also enrolled in state pre-K. <sup>††</sup> Estimates children in special education not also enrolled in state pre-K or Head Start.

POLICY	IL PRE-K REQUIREMENT	BENCHMARK	REQUIREMENT MEETS BENCHMARK?
Early learning & development standards	Comprehensive, aligned, supported, culturally sensitive	Comprehensive, aligned, supported, culturally sensitive	
Curriculum supports	Approval process & supports	Approval process & supports	$\checkmark$
Teacher degree	ВА	ВА	
Teacher specialized training	ECE, ECE SpEd	Specializing in pre-K	$\checkmark$
Assistant teacher degree	Educator License	CDA or equivalent	
Staff professional development	120 hours/5 years (teachers only); PD plans; Coaching (provided based on monitoring report, not required)	For teachers & assistants: At least 15 hours/year; individual PD plans; coaching	
Maximum class size	20 (3- & 4-year-olds)	20 or lower	
Staff-child ratio	1:10 (3- & 4-year-olds)	1:10 or better	$\checkmark$
Screening & referral	Vision, hearing, health & more	Vision, hearing & health screenings; & referral	
Continuous quality improvement system	Structured classroom observations; Data used for program improvement	Structured classroom observations; data used for program improvement	

For more information about the benchmarks, see the Executive Summary and Roadmap to State Profile Pages.

#### RESOURCES

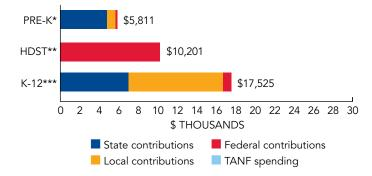
Total state pre-K spending\$38	85,174,818
Local match required?	No
State Head Start spending	\$0
State spending per child enrolled	\$4,746
All reported spending per child enrolled*	\$5,811

 Pre-K programs may receive additional funds from federal or local sources that are not included in this figure.

\*\* Head Start per-child spending includes funding only for 3- and 4-year-olds.

\*\*\* K-12 expenditures include capital spending as well as current operating expenditures.





### Indiana

# NO PROGRAM

The state of Indiana does not offer a state-funded preschool program according to definitions used in this report. However, Indiana operates a preschool program with the goal of expanding enrollment of low-income 4-year-old children in high-quality early childhood education. The On My Way Pre-K program was signed into law in 2014 to provide grants to eligible, low-income 4-year-old children for qualified early education services. The 2018-2019 school year marks the program's fourth full year, in which 2,915 children were enrolled, supported by \$8.3 million in state funding, over \$400,000 in local county match funds, as well as \$14.5 million in federal funding. Beginning with the 2017-2018 school year, eligibility for On My Way Pre-K was targeted towards low income families who were working and/or attending an accredited or certified education or training program, allowing these grants to be co-funded, and give families full year experiences through the summer prior to kindergarten. Purdue University is currently working on a longitudinal study of the preschool children supported by these grants in years 1 and 2, as well as a control group, following children through third grade.

During the 2013 legislative session, the Indiana General Assembly enacted the Early Education Matching Grant (EEMG) through 2018. EEMG was eventually consolidated with On My Way Pre-K, adding additional sites and counties to the On My Way Pre-K program. Under current legislation, all pre-K providers must be eligible to accept CCDF funding, providing families with a guaranteed 53-week subsidy period and continuity of care for their child if needed before and after kindergarten, if the family remains eligible at reauthorization.

On My Way Pre-K and EEMG both require services to be delivered via public schools, licensed or registered child care providers who have achieved Level 3 or Level 4 in Paths to QUALITY<sup>TM</sup>, and, for On My Way Pre-K, accredited private schools. The programs have encouraged expansion of the number of Level 3 and Level 4 high-quality programs in Indiana, affecting not only the 4-year-old children enrolled with state funding, but also other children enrolled in these programs. Together, On My Way Pre-K and EEMG have not only increased the number of high-quality slots in Indiana for low-income children who now have an opportunity to attend pre-K and to be better prepared for kindergarten, but there has also been a 92% increase in high quality early care and education programs for all children statewide since the inception of these programs.

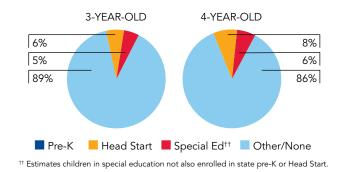
ACCESS RANKINGS	RESOURCE RANKINGS	TOTAL
4-YEAR-OLDS 3-YEAR-OLDS	STATE SPENDING ALL REPORTED SPENDING	BENCHMARKS MET
No Program	No Program	No Program

#### **INDIANA**

#### ACCESS

Total state pre-K enrollment0
School districts that offer state programNA
Income requirementNA
Minimum hours of operationNA
Operating scheduleNA
Special education enrollment, ages 3 and 4 10,985
Federally funded Head Start enrollment, ages 3 and 4 11,493
State-funded Head Start enrollment, ages 3 and 40

PERCENT OF POPULATION ENROLLED IN PUBLIC ECE



#### **QUALITY STANDARDS CHECKLIST**

# NO PROGRAM

#### RESOURCES

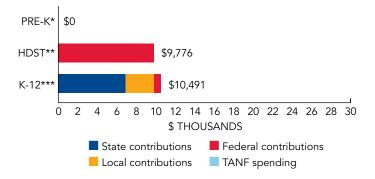
Total state pre-K spending	\$0
Local match required?N	A
State Head Start spending	\$0
State spending per child enrolled	\$0
All reported spending per child enrolled*	\$0

 Pre-K programs may receive additional funds from federal or local sources that are not included in this figure.

\*\* Head Start per-child spending includes funding only for 3- and 4-year-olds.

\*\*\* K-12 expenditures include capital spending as well as current operating expenditures.

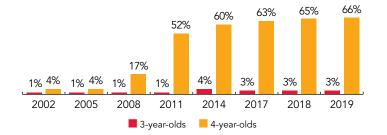
#### SPENDING PER CHILD ENROLLED





#### PERCENT OF STATE POPULATION ENROLLED

#### STATE SPENDING PER CHILD ENROLLED (2019 DOLLARS)



\$5,480 \$4,698 \$3,863 \$3,916 \$3,122 \$3,568 \$3,474 \$3,375 2002 2005 2008 2011 2014 2017 2018 2019

#### **OVERVIEW**

Iowa preschool programs enrolled 28,009 children in 2018-2019, an increase of 558 children from the prior year. State funding totaled \$89,752,273, down \$356,665, adjusted for inflation, since last year. State spending per child equaled \$3,375 in 2018-2019, down \$99 from 2017-2018, adjusted for inflation. Iowa met an average of 7.9 of 10 quality standards benchmarks.

#### WHAT'S NEW

Funding for Shared Visions was reduced in fiscal years 2018 and 2019, resulting in a reduction in comprehensive services being offered to families. New legislation also passed, allowing Statewide Voluntary Preschool Program providers more flexibility in using unspent funds for general (non-preschool) purposes.

#### BACKGROUND

Iowa has two state-funded preschool programs: Shared Visions and the Statewide Voluntary Preschool Program (SWVPP). The Shared Visions program has provided services to 3-, 4-, and 5-year-olds since 1989 through competitive grants to public schools, licensed non-profit child care centers, other public non-profit agencies, and Head Start. Shared Visions serves children in part-, school-, or extended-day programs, and all programs are required to meet NAEYC standards.

In 2007, Iowa began the SWVPP to increase 4-year-olds' access to preschool. All 4-year-olds in the state are eligible to attend SWVPP. Funding for SWVPP is based on a school funding formula in which 4-year-olds are funded at 50% of the K–12 student aid amount. SWVPP operates at least 10 hours per week and programs may collaborate with Head Start, other preschool programs, or child care programs to provide the SWVPP and/or offer full-day services.

Both SWVPP and Shared Visions have undergone formal evaluations and an additional evaluation is currently underway for the SWVPP. Internal evaluations are completed annually for the SWVPP. Additionally, as part of the state longitudinal data system, all children enrolled in both programs receive a unique state identification number. Beginning in the 2016-2017 school year, the Differentiated Accountability Model was scaled statewide to offer universal, supplemental, or intensive supports. Supports for preschool were available to those interested, but not required.

An important difference between the two state-funded preschool programs concerns child eligibility. Shared Visions is a targeted program where at least 80% of children are required to meet income eligibility guidelines (family income at or below 130% FPL). Children can also qualify for the program based on other risk factors but may be required to pay a fee based on a sliding scale. Services within this program are provided in 31 locations (through 32 grants), representing less than 7% of school districts. In addition, services are provided in 34 other community-based locations, representing 16 organizations (through 35 grants). In contrast, SWVPP is available in 98% of school districts and all children in the state who turn 4 by September 15 are eligible to attend.

Shared Visions lead teachers are required to have at least a BA degree if they are employed by public schools. Lead teachers employed by nonpublic settings follow NAEYC standards which require at least 75% to have a BA in ECE or a related field. The other teachers are required to have at least an AA degree in ECE or CD. All SWVPP lead teachers must have at least a BA and an Iowa teaching license with an early childhood endorsement.

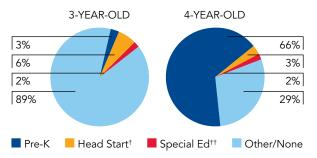
Iowa's overall support for state-funded preschool, including enrollment and funding for both Shared Visions and SWVPP, is depicted in the first two pages of this state profile. The third page focuses solely on Shared Visions and the fourth page provides information on SWVPP.

#### IOWA STATE OVERVIEW

#### ACCESS

Total state pre-K enrollment
Special education enrollment, ages 3 and 4 4,048
Federally funded Head Start enrollment, ages 3 and 4 5,571
State-funded Head Start enrollment, ages 3 and 40

#### PERCENT OF POPULATION ENROLLED IN PUBLIC ECE

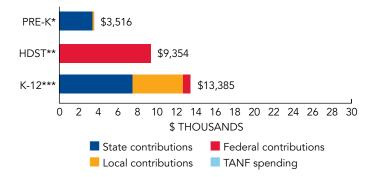


<sup>†</sup> Estimates children in Head Start not also enrolled in state pre-K. <sup>††</sup> Estimates children in special education not also enrolled in state pre-K or Head Start.

#### **RESOURCES**

Total state pre-K spending	\$89,752,273
State Head Start spending	\$0
State spending per child enrolled	\$3,375
All reported spending per child enrolled*	\$3,516

#### SPENDING PER CHILD ENROLLED



 Pre-K programs may receive additional funds from federal or local sources that are not included in this figure.

\*\* Head Start per-child spending includes funding only for 3- and 4-year-olds.

\*\*\* K-12 expenditures include capital spending as well as current operating expenditures.

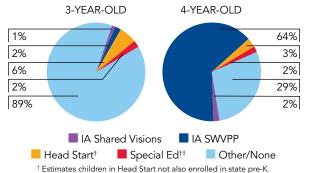
ACCESS RANKINGS		RESOURCE RANKINGS		TOTAL
4-YEAR-OLDS	3-YEAR-OLDS	STATE SPENDING	ALL REPORTED SPENDING	BENCHMARKS MET
6	19	36	39	79

#### **IOWA SHARED VISIONS**

#### ACCESS

Total state pre-K enrollment	1,299
School districts that offer state program	
Income requirement	130% FPL
Minimum hours of operation	Determined locally
Operating schedule	Determined locally

#### PERCENT OF POPULATION ENROLLED IN PUBLIC ECE



<sup>++</sup> Estimates children in special education not also enrolled in state pre-K.

POLICY	IA SHARED VISIONS REQUIREMENT	BENCHMARK	REQUIREMENT MEETS BENCHMARK?
Early learning & development standards	Comprehensive, aligned, supported, culturally sensitive	Comprehensive, aligned, supported, culturally sensitive	
Curriculum supports	Approval process & supports	Approval process & supports	
Teacher degree	BA (public); AA (nonpublic)	ВА	
Teacher specialized training	ECE, CD, ECE SpEd	Specializing in pre-K	$\checkmark$
Assistant teacher degree	CDA, or 12 college hours (ECE, CD, Elem. Ed., ECE SpEd)	CDA or equivalent	
Staff professional development	6 credit hours/5 years (public teachers); 6 clock hours/year (nonpublic teachers & assistants); PD plans; Coaching (public)	For teachers & assistants: At least 15 hours/year; individual PD plans; coaching	
Maximum class size	20 (3- & 4-year-olds)	20 or lower	
Staff-child ratio	1:8 (3- & 4-year-olds)	1:10 or better	$\checkmark$
Screening & referral	Vision, hearing, health & more	Vision, hearing & health screenings; & referral	
Continuous quality improvement system	Structured classroom observations (every 5 years and determined locally); Data used for program improvement	Structured classroom observations; data used for program improvement	

For more information about the benchmarks, see the Executive Summary and Roadmap to State Profile Pages.

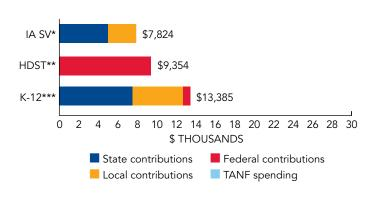
#### RESOURCES

Total state pre-K spending	\$6,399,240
Local match required?	Yes
State spending per child enrolled	\$4,926
All reported spending per child enrolled*	\$7,824

 Pre-K programs may receive additional funds from federal or local sources that are not included in this figure.

\*\* Head Start per-child spending includes funding only for 3- and 4-year-olds.

\*\*\* K-12 expenditures include capital spending as well as current operating expenditures.



SPENDING PER CHILD ENROLLED

6

#### QUALITY STANDARDS CHECKLIST

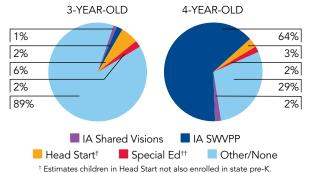
#### IOWA STATEWIDE VOLUNTARY PRESCHOOL PROGRAM

#### ACCESS

Total state pre-K enrollment	
School districts that offer state program	
Income requirement	No income requirement
Minimum hours of operation	10 hours/week
Operating schedule	School or academic year

**QUALITY STANDARDS CHECKLIST** 

#### PERCENT OF POPULATION ENROLLED IN PUBLIC ECE



<sup>th</sup> Estimates children in special education not also enrolled in state pre-K.

POLICY	IA SWVPP REQUIREMENT	BENCHMARK	REQUIREMENT MEETS BENCHMARK?
Early learning & development standards	Comprehensive, aligned, supported, culturally sensitive	Comprehensive, aligned, supported, culturally sensitive	
Curriculum supports	Approval process & supports	Approval process & supports	$\checkmark$
Teacher degree	ВА	ВА	
Teacher specialized training	ECE	Specializing in pre-K	$\checkmark$
Assistant teacher degree	Depends on overseeing agency	CDA or equivalent	
Staff professional development	15 hours/year recommended (teachers only); PD plans; Coaching (public)	For teachers & assistants: At least 15 hours/year; individual PD plans; coaching	
Maximum class size	18 (3-year-olds); 20 (4-year-olds)	20 or lower	
Staff-child ratio	1:9 (3-year-olds); 1:10 (4-year-olds)	1:10 or better	$\checkmark$
Screening & referral	Vision, hearing, health & more	Vision, hearing & health screenings; & referral	
Continuous quality improvement system	Structured classroom observations; Data used for program improvement	Structured classroom observations; data used for program improvement	

For more information about the benchmarks, see the Executive Summary and Roadmap to State Profile Pages.

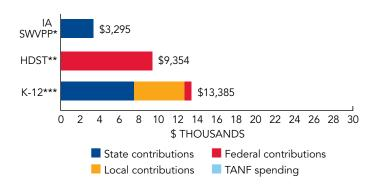
#### RESOURCES

Total state pre-K spending	\$83,353,033
Local match required?	No
State spending per child enrolled	\$3,295
All reported spending per child enrolled*	\$3,295

 Pre-K programs may receive additional funds from federal or local sources that are not included in this figure.

\*\* Head Start per-child spending includes funding only for 3- and 4-year-olds.

\*\*\* K-12 expenditures include capital spending as well as current operating expenditures.



#### SPENDING PER CHILD ENROLLED

### Kansas

### PERCENT OF STATE POPULATION ENROLLED STATE

#### STATE SPENDING PER CHILD ENROLLED (2019 DOLLARS)



#### OVERVIEW

Kansas preschool programs enrolled 11,060 children in 2018-2019, a decrease of 2,962 children from the prior year. State funding totaled \$20,871,863 and \$3,058,147 in TANF funds were also used to support the program, up \$4,579,775 (24%), adjusted for inflation, since last year. State spending per child (including TANF funds) equaled \$2,164 in 2018-2019, up \$784 from 2017-2018, adjusted for inflation. Kansas met an average of 4 of 10 quality standards benchmarks.

#### WHAT'S NEW

In June 2019, the Kansas Supreme Court deemed constitutional a new school finance formula recently passed by the Legislature and signed by the Governor. The new formula provides for an increase in both the number of available preschool slots and the base per pupil aid provided for enrolled preschool children.

In late 2018, Kansas received a Preschool Development Grant Birth through Five. This coincided with the election of Governor Laura Kelly, who has identified early childhood as a key priority of her administration, and the appointment of new leadership at the Kansas Children's Cabinet and Trust Fund.

#### BACKGROUND

Kansas supports two state-funded prekindergarten programs. The first, established in 1998, is the State Pre-K 4 Year Old At-Risk Program (recently renamed the Kansas Preschool-Aged At-Risk Program). The second is the Kansas Preschool Pilot, first offered in the 2006-2007 school year.

The Kansas Preschool-Aged At-Risk Program, operated by the Kansas Department of Education (KSDE), was available in 215 out of 286 school districts during the 2018-2019 school year. Each preschool-aged at-risk student who is enrolled in a school district that is operating an approved program is counted as a ½ student (0.5 FTE) in calculating a district's enrollment and accompanying weightings in the state school finance formula. Starting in 2018-19, the governing statute was modified to allow enrollment of 3-year-olds who meet at least one of eight risk factors. However, sufficient funds were not available to fund slots for 3-year-olds in 2018-2019. Looking ahead, the state intends to invest an additional \$2 million per year through the 2021-2022 school year, and anticipates that this funding will be sufficient to support all eligible 4-year-olds who meet at-risk criteria in the 2020-2021 school year.

The Kansas Preschool Pilot (KPP), also operated by the KSDE, was available in 70 out of 286 school districts during the 2018-19 school year. The 2018 Legislature added an additional \$4.2 million in Children's Initiatives Fund funding to the Kansas Preschool Pilot, more than doubling annual funding for that program in 2018-19. This granted districts additional flexibility to serve 3-year-old children and children who do not meet at-risk criteria.

Both programs use the Kansas Early Learning Standards, aligned with Kansas Curricular Standards, and Pre-K providers may participate in both programs.

In 2015, the Kansas State Board of Education announced a new vision for education in the state: Kansas leads the world in the success of each student. Kindergarten Readiness is one identified metric to track progress toward this goal. In 2018, the KSDE internally restructured to increase emphasis and capacity around early childhood. Beginning in 2020, the Kansans Can Star Recognition Program will give districts the opportunity to apply for recognition in the qualitative Board Outcome areas, including Kindergarten Readiness. This will provide an opportunity to measure and drive quality improvements at the community level.

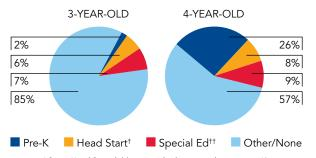
Kansas' overall support for state-funded preschool, including enrollment and funding for both the Kansas Preschool Pilot and the Kansas Preschool-Aged At-Risk Program, is depicted in the first two pages of this state profile. The third page focuses solely on the Kansas Preschool Pilot and the fourth page provides information on the Kansas Preschool-Aged At-Risk Program.

#### KANSAS STATE OVERVIEW

#### ACCESS

Total state pre-K enrollment	11,060
Special education enrollment, ages 3 and 4	7,351
Federally funded Head Start enrollment, ages 3 and 4	5,139
State-funded Head Start enrollment, ages 3 and 4	0

#### PERCENT OF POPULATION ENROLLED IN PUBLIC ECE

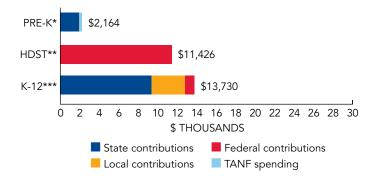


<sup>†</sup> Some Head Start children may also be counted in state pre-K. <sup>††</sup> Estimates children in special education not also enrolled in state pre-K or Head Start.

#### RESOURCES

Total state pre-K spending	\$23,930,010
State Head Start spending	\$0
State spending per child enrolled	\$2,164
All reported spending per child enrolled*	\$2,164

#### SPENDING PER CHILD ENROLLED



 Pre-K programs may receive additional funds from federal or local sources that are not included in this figure.

\*\* Head Start per-child spending includes funding only for 3- and 4-year-olds.

\*\*\* K-12 expenditures include capital spending as well as current operating expenditures.

ACCESS RANKINGS		RESOURCE RANKINGS		TOTAL
4-YEAR-OLDS	3-YEAR-OLDS	STATE SPENDING	ALL REPORTED SPENDING	BENCHMARKS MET
2.6	23	43	44	4

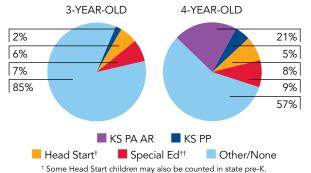
#### **KANSAS PRESCHOOL PILOT**

**QUALITY STANDARDS CHECKLIST** 

#### ACCESS

Total state pre-K enrollment	2,996
School districts that offer state program	24%
Income requirement	185% FPL
Minimum hours of operation 465	hours/year
Operating scheduleSchool or aca	ademic year

#### PERCENT OF POPULATION ENROLLED IN PUBLIC ECE



<sup>++</sup> Estimates children in special education not also enrolled in state pre-K or Head Start.

POLICY	KS PP REQUIREMENT	BENCHMARK	REQUIREMENT MEETS BENCHMARK?
Early learning & development standards	Comprehensive, aligned, supported, culturally sensitive	Comprehensive, aligned, supported, culturally sensitive	
Curriculum supports	Approval process & supports	Approval process & supports	$\checkmark$
Teacher degree	ВА	ВА	
Teacher specialized training	ECE, CD, Elem. Ed.	Specializing in pre-K	
Assistant teacher degree	Other	CDA or equivalent	
Staff professional development	15 hours/year; PD plans (teachers only); Coaching (some teachers)	For teachers & assistants: At least 15 hours/year; individual PD plans; coaching	
Maximum class size	25 (3- & 4-year-olds)	20 or lower	
Staff-child ratio	1:10 (3- & 4-year-olds)	1:10 or better	$\checkmark$
Screening & referral	Vision, hearing, health & more; Referrals not required	Vision, hearing & health screenings; & referral	
Continuous quality improvement system	None	Structured classroom observations; data used for program improvement	

For more information about the benchmarks, see the Executive Summary and Roadmap to State Profile Pages.

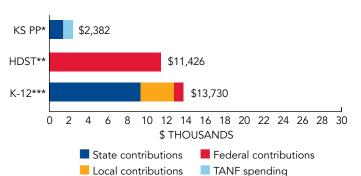
#### RESOURCES

Total state pre-K spending	\$7,136,730
Local match required?	No
State spending per child enrolled	\$2,382
All reported spending per child enrolled*	\$2,382

 Pre-K programs may receive additional funds from federal or local sources that are not included in this figure.

\*\* Head Start per-child spending includes funding only for 3- and 4-year-olds.

\*\*\* K-12 expenditures include capital spending as well as current operating expenditures.



#### SPENDING PER CHILD ENROLLED

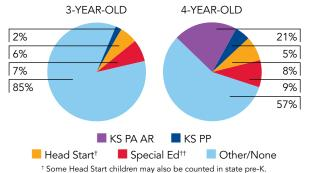
#### KANSAS PRESCHOOL-AGED AT-RISK

**QUALITY STANDARDS CHECKLIST** 

#### ACCESS

Total state pre-K enrollment	8,064
School districts that offer state program	75%
Income requirement	130% FPL
Minimum hours of operation 465	5 hours/year
Operating scheduleSchool or ac	ademic year

#### PERCENT OF POPULATION ENROLLED IN PUBLIC ECE



<sup>++</sup> Estimates children in special education not also enrolled in state pre-K.

POLICY	KS PA AR REQUIREMENT	BENCHMARK	REQUIREMENT MEETS BENCHMARK?
Early learning & development standards	Comprehensive, aligned, supported, culturally sensitive	Comprehensive, aligned, supported, culturally sensitive	
Curriculum supports	Approval process & supports	Approval process & supports	$\checkmark$
Teacher degree	ВА	ВА	
Teacher specialized training	ECE, CD, Elem. Ed.	Specializing in pre-K	
Assistant teacher degree	Other	CDA or equivalent	
Staff professional development	15 hours/year; PD plans (teachers only); Coaching (some teachers)	For teachers & assistants: At least 15 hours/year; individual PD plans; coaching	
Maximum class size	25 (3- & 4-year-olds)	20 or lower	
Staff-child ratio	1:10 (3- & 4-year-olds)	1:10 or better	$\checkmark$
Screening & referral	Vision, hearing, health & more; Referrals not required	Vision, hearing & health screenings; & referral	
Continuous quality improvement system	None	Structured classroom observations; data used for program improvement	

For more information about the benchmarks, see the Executive Summary and Roadmap to State Profile Pages.

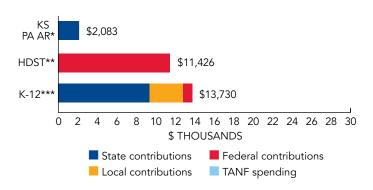
#### RESOURCES

Total state pre-K spending	\$16,793,280
Local match required?	No
State spending per child enrolled	\$2,083
All reported spending per child enrolled*	\$2,083

 Pre-K programs may receive additional funds from federal or local sources that are not included in this figure.

\*\* Head Start per-child spending includes funding only for 3- and 4-year-olds.

\*\*\* K-12 expenditures include capital spending as well as current operating expenditures.

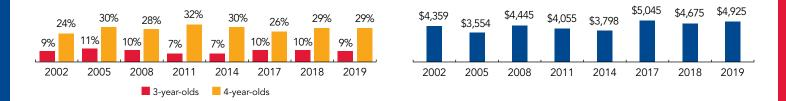


#### SPENDING PER CHILD ENROLLED



#### PERCENT OF STATE POPULATION ENROLLED

#### STATE SPENDING PER CHILD ENROLLED (2019 DOLLARS)



#### **OVERVIEW**

Kentucky preschool enrolled 21,351 children in 2018-2019, an increase of 81 children from the prior year. State funding totaled \$105,163,876, up \$5,718,259 (6%), adjusted for inflation, since last year. State spending per child equaled \$4,925 in 2018-2019, up \$250 from 2017-2018, adjusted for inflation. Kentucky met 8 of 10 quality standards benchmarks.

#### WHAT'S NEW

In 2018-2019, Kentucky began a new monitoring system, the Kentucky Preschool Evaluation System, which is aligned with the Kentucky All STARS quality rating system and requires all programs to be evaluated once every three years during a six-year cycle.

#### BACKGROUND

The Kentucky Preschool Program (KPP), launched in 1990, is available to 4-year-olds from low-income families, as well as 3- and 4-year olds with disabilities. KPP programs operate either half- or full-day, for at least 2.5 hours per day, four or five days per week. Income eligibility increased from 150% to 160% of FPL beginning with the 2015-2016 school year. Children who do not meet state eligibility requirements may still participate, depending on space availability, although they are funded either by the school district or tuition rather than state dollars.

KPP is administered by the Kentucky Department of Education (KDE), Office of Special Education and Early Learning, Division of IDEA Implementation and Preschool, School Readiness Branch. Funds are distributed to school districts through a funding formula. Each of Kentucky's 173 school districts offered KPP services in 2017-2018. School districts may subcontract with private child care centers, Head Start programs, and special education providers to offer preschool services.

The KDE launched a grant program in 2016-2017 to encourage cooperative public/private partnerships between public school districts and child care providers to increase the number of Child Care Assistance Program (CCAP) eligible preschool children served in high-quality, full-day programs. High-quality is defined as achievement of three or more STARS in the state's QRIS.

All early childhood programs that receive public funds, including KPP, participate in the Kentucky All STARS quality rating system. In 2017-2018, the ECERS-3 was used to evaluate preschool classrooms. In addition, between 10 and 14 school districts are selected for monitoring based upon a newly developed risk analysis of program data. Monitoring occurs in collaboration with KDE's Title I office.

ACCESS F	ACCESS RANKINGS		RESOURCE RANKINGS	
4-YEAR-OLDS	3-YEAR-OLDS	STATE SPENDING	ALL REPORTED SPENDING	BENCHMARKS MET
25		22	14	8

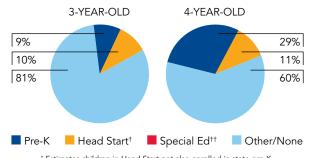
#### KENTUCKY PRESCHOOL PROGRAM

QUALITY STANDARDS CHECKLIST

#### ACCESS

Total state pre-K enrollment
School districts that offer state program100%
Income requirement
Minimum hours of operation 2.5 hours/day
Operating scheduleSchool or academic year
Special education enrollment, ages 3 and 4 10,194
Federally funded Head Start enrollment, ages 3 and 4 12,307
State-funded Head Start enrollment, ages 3 and 40

#### PERCENT OF POPULATION ENROLLED IN PUBLIC ECE



<sup>†</sup> Estimates children in Head Start not also enrolled in state pre-K. <sup>††</sup> Estimates children in special education not also enrolled in state pre-K or Head Start.

#### REQUIREMENT MEETS POLICY **KY PRE-K REQUIREMENT** BENCHMARK **BENCHMARK?** Early learning & Comprehensive, aligned, supported, Comprehensive, aligned, supported, $\checkmark$ development standards culturally sensitive culturally sensitive $\checkmark$ Curriculum supports Approval process & supports Approval process & supports Teacher degree ΒA BA Teacher specialized training ECE, CD, ECE SpEd Specializing in pre-K HSD Assistant teacher degree CDA or equivalent 24 hours/year (teachers); 18 hours/year For teachers & assistants: At least Staff professional (assistants); PD plans (public teachers 15 hours/year; individual PD plans; development only); Coaching (certified teachers) coaching $\checkmark$ Maximum class size 20 (3- & 4-year-olds) 20 or lower Staff-child ratio 1:10 (3- & 4-year-olds) 1:10 or better $\checkmark$ Vision, hearing & health screenings; Vision, hearing, health & more $\checkmark$ Screening & referral & referral Structured classroom observations; Structured classroom observations; Continuous quality $\checkmark$ improvement system Data used for program improvement data used for program improvement

For more information about the benchmarks, see the Executive Summary and Roadmap to State Profile Pages.

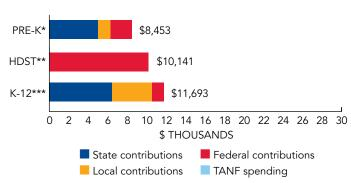
#### RESOURCES

Total state pre-K spending	\$105,163,876
Local match required?	No
State Head Start spending	\$0
State spending per child enrolled	\$4,925
All reported spending per child enrolled*	\$8,453

\* Pre-K programs may receive additional funds from federal or local sources that are not included in this figure.

\*\* Head Start per-child spending includes funding only for 3- and 4-year-olds.

\*\*\* K-12 expenditures include capital spending as well as current operating expenditures.

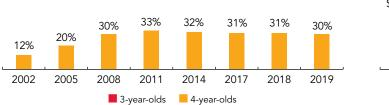


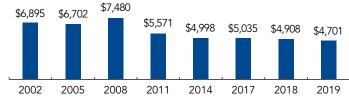
#### SPENDING PER CHILD ENROLLED

## Louisiana

PERCENT OF STATE POPULATION ENROLLED

#### STATE SPENDING PER CHILD ENROLLED (2019 DOLLARS)





#### **OVERVIEW**

Louisiana preschool programs enrolled 18,841 children in 2018-2019, a decrease of 70 children from the prior year. State funding totaled \$48,089,515 and \$40,490,270 in TANF funds were also used to support program, down \$4,238,469 (5%), adjusted for inflation, since last year. State spending per child (including TANF funds) equaled \$4,701 in 2018-2019, down \$207 from 2017-2018, adjusted for inflation. Louisiana met an average of 7.9 of 10 quality standards benchmarks.

#### WHAT'S NEW

On August 20, 2018, the eligibility requirement for 8(g), LA 4, and NSECD changed from 185% FPL to 200% FPL in an effort to align pre-K program eligibility with Louisiana's K–12 definition of Economically Disadvantaged. Additionally, the Louisiana Department of Education (DOE) was awarded a renewal Preschool Development Grant Birth through Five award in 2019 for \$11,178,750 annually through 2022 to continue the work that began in 2018.

#### BACKGROUND

Louisiana has three distinct state funded preschool programs: the 8(g) Student Enhancement Block Grant Program (8(g)), the Cecil J. Picard LA 4 Early Childhood Program (LA 4), and the Nonpublic Schools Early Childhood Development Program (NSECD). The state also provides early childhood education through the federally funded Preschool Expansion Grant. Many school districts also use federal Title I funding to provide high-quality pre-K to 4-year-olds in public schools, typically adopting the same standards as LA 4.

The first of Louisiana's state-funded pre-k programs, initially established in 1988, is the 8(g) Student Enhancement Block Grant Program. It was created to compensate for the loss of the Model Early Childhood Program when matching annual appropriations for that program ended. The 8(g) program serves 4-year-old children and priority is given to students living at or below 200% FPL. However, if all income-eligible children are served, additional students may be served if they are deemed "developmentally unprepared."

The largest of the three state-funded pre-K programs, The Cecil J. Picard LA 4 Early Childhood Program (LA 4) (formerly LA 4 and Starting Points), was established in 2001 and serves 4-year-old children in public schools, independent LEA charter schools, and tribal schools. Additionally, programs can subcontract with Head Start programs, private agencies, and non-independent LEA charter schools to deliver the LA 4 program. Teachers in LA 4 are required to have a minimum of a bachelor's degree and meet all the qualifications required for public school teachers, regardless of where the program is located. Eligibility for this program is based on income: all children must be at or below 200% FPL to enroll.

Also established in 2001, the Nonpublic Schools Early Childhood Development program (NSECD) supports high-quality pre-K for 4-year-olds in nonpublic settings. Teachers in the NSECD program are required to have a bachelor's degree and assistant teachers are required to have at least a CDA. NSECD has the same eligibility requirements as the LA 4 program and funding is available for this program on a competitive basis.

During the 2012 session, the Louisiana Legislature passed Act 3, unifying multiple early childhood initiatives under the DOE and in collaboration with other state agencies. This system contains aligned program standards, a quality rating and improvement accountability system in which all programs receiving state and/or federal funds are required to participate, a unified professional development system, birth-through-five early learning and development standards, and a cross-agency integrated data system.

During the 2016-2017 school year, Louisiana completed its first full year of the unified rating and improvement system for all publicly funded child care, Head Start and pre-K sites. The state shared information for all programs serving children birth to age 5 via a family friendly website, www.louisianaschools.com, which provides comparable information about program quality.

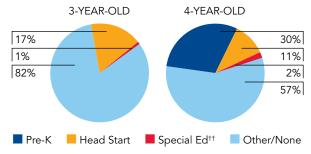
Louisiana's overall support for state-funded preschool, including enrollment and funding for 8(g), LA 4, and NSECD is depicted in the first two pages of this state profile. The third page focuses solely on 8(g), the fourth page provides information on LA 4, and the fifth page on NSECD.

#### LOUISIANA STATE OVERVIEW

#### ACCESS

Total state pre-K enrollment
Special education enrollment, ages 3 and 4 5,208
Federally funded Head Start enrollment, ages 3 and 4 17,707
State-funded Head Start enrollment, ages 3 and 40

#### PERCENT OF POPULATION ENROLLED IN PUBLIC ECE

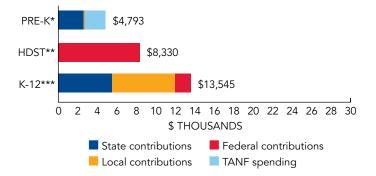


<sup>++</sup> Estimates children in special education not also enrolled in state pre-K or Head Start.

#### **RESOURCES**

Total state pre-K spending	\$88,579,785
State Head Start spending	\$0
State spending per child enrolled	\$4,701
All reported spending per child enrolled*	\$4,793

#### SPENDING PER CHILD ENROLLED



 Pre-K programs may receive additional funds from federal or local sources that are not included in this figure.

\*\* Head Start per-child spending includes funding only for 3- and 4-year-olds.

\*\*\* K-12 expenditures include capital spending as well as current operating expenditures.

ACCESS RANKINGS		RESOURCE RANKINGS	
4-YEAR-OLDS 3-YEAI	-OLDS STATE SPI	ENDING ALL REPORTED SPI	ENDING BENCHMARKS MET
22 None	Served 2	5 33	7.9

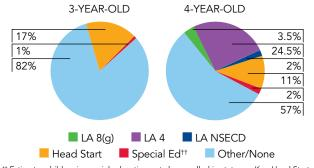
#### LOUISIANA 8(G) STUDENT ENHANCEMENT BLOCK GRANT PROGRAM

#### ACCESS

Total state pre-K enrollment	
School districts that offer state program.	
Income requirement	200% FPL
Minimum hours of operation	6 hours/day; 5 days/week
Operating schedule	School or academic year

**OUALITY STANDARDS CHECKLIST** 

#### PERCENT OF POPULATION ENROLLED IN PUBLIC ECE



<sup>++</sup> Estimates children in special education not also enrolled in state pre-K or Head Start.

COALITI STANDARDS	CHECKLIST		REQUIREMENT MEETS
POLICY	LA 8(G) REQUIREMENT	BENCHMARK	BENCHMARK?
Early learning & development standards	Comprehensive, aligned, supported, culturally sensitive	Comprehensive, aligned, supported, culturally sensitive	
Curriculum supports	Approval process & supports	Approval process & supports	$\checkmark$
Teacher degree	ВА	ВА	
Teacher specialized training	Pre-K–3	Specializing in pre-K	$\checkmark$
Assistant teacher degree	HSD	CDA or equivalent	
Staff professional development	18 hours/year	For teachers & assistants: At least 15 hours/year; individual PD plans; coaching	
Maximum class size	20 (4-year-olds)	20 or lower	
Staff-child ratio	1:10 (4-year-olds)	1:10 or better	$\checkmark$
Screening & referral	Referrals	Vision, hearing & health screenings; & referral	
Continuous quality improvement system	Structured classroom observations; Data used for program improvement	Structured classroom observations; data used for program improvement	

For more information about the benchmarks, see the Executive Summary and Roadmap to State Profile Pages.

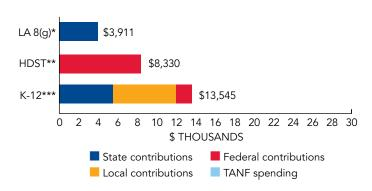
#### **RESOURCES**

Total state pre-K spending	\$8,979,844
Local match required?	No
State spending per child enrolled	\$3,911
All reported spending per child enrolled*	\$3,911

Pre-K programs may receive additional funds from federal or local sources that are not included in this figure.

\*\* Head Start per-child spending includes funding only for 3- and 4-year-olds.

\*\*\* K-12 expenditures include capital spending as well as current operating expenditures.



SPENDING PER CHILD ENROLLED

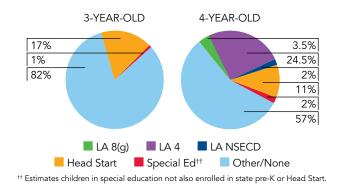
#### CECIL J. PICARD LA 4 EARLY CHILDHOOD PROGRAM

#### ACCESS

Total state pre-K enrollment	15,313
School districts that offer state program.	91%
Income requirement	200% FPL
Minimum hours of operation	6 hours/day; 5 days/week
Operating schedule	School or academic year

**QUALITY STANDARDS CHECKLIST** 

#### PERCENT OF POPULATION ENROLLED IN PUBLIC ECE



POLICY	LA 4 REQUIREMENT	BENCHMARK	REQUIREMENT MEETS BENCHMARK?
Early learning & development standards	Comprehensive, aligned, supported, culturally sensitive	Comprehensive, aligned, supported, culturally sensitive	
Curriculum supports	Approval process & supports	Approval process & supports	
Teacher degree	ВА	ВА	
Teacher specialized training	Pre-K–3, ECE SpEd	Specializing in pre-K	
Assistant teacher degree	Other	CDA or equivalent	
Staff professional development	18 hours/year	For teachers & assistants: At least 15 hours/year; individual PD plans; coaching	
Maximum class size	20 (4-year-olds)	20 or lower	
Staff-child ratio	1:10 (4-year-olds)	1:10 or better	
Screening & referral	Vision, hearing, immunizations	Vision, hearing & health screenings; & referral	
Continuous quality improvement system	Structured classroom observations; Data used for program improvement	Structured classroom observations; data used for program improvement	

For more information about the benchmarks, see the Executive Summary and Roadmap to State Profile Pages.

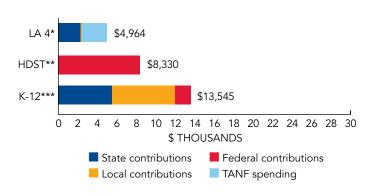
#### RESOURCES

Total state pre-K spending	\$74,292,179
Local match required?	No
State spending per child enrolled	\$4,852
All reported spending per child enrolled*	\$4,964

 Pre-K programs may receive additional funds from federal or local sources that are not included in this figure.

\*\* Head Start per-child spending includes funding only for 3- and 4-year-olds.

\*\*\* K-12 expenditures include capital spending as well as current operating expenditures.



SPENDING PER CHILD ENROLLED

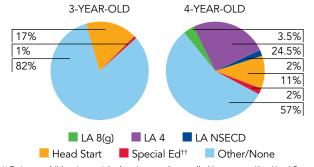
#### LOUISIANA NONPUBLIC SCHOOLS EARLY CHILDHOOD DEVELOPMENT PROGRAM (NSECD)

#### ACCESS

Total state pre-K enrollment 1,232
School districts that offer state program23% (counties/parishes)
Income requirement
Minimum hours of operation 6 hours/day; 5 days/week
Operating scheduleSchool or academic year

**QUALITY STANDARDS CHECKLIST** 

#### PERCENT OF POPULATION ENROLLED IN PUBLIC ECE



<sup>++</sup> Estimates children in special education not also enrolled in state pre-K or Head Start.

POLICY	LA NSECD REQUIREMENT	BENCHMARK	REQUIREMENT MEETS BENCHMARK?
Early learning & development standards	Comprehensive, aligned, supported, culturally sensitive	Comprehensive, aligned, supported, culturally sensitive	
Curriculum supports	Approval process & supports	Approval process & supports	
Teacher degree	ВА	ВА	
Teacher specialized training	Pre-K–3, ECE SpEd	Specializing in pre-K	
Assistant teacher degree	CDA	CDA or equivalent	
Staff professional development	18 hours/year	For teachers & assistants: At least 15 hours/year; individual PD plans; coaching	
Maximum class size	20 (4-year-olds)	20 or lower	
Staff-child ratio	1:10 (4-year-olds)	1:10 or better	
Screening & referral	Vision, hearing, immunizations	Vision, hearing & health screenings; & referral	
Continuous quality improvement system	Structured classroom observations; Data used for program improvement	Structured classroom observations; data used for program improvement	

For more information about the benchmarks, see the Executive Summary and Roadmap to State Profile Pages.

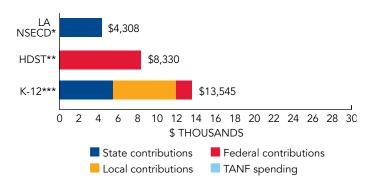
#### RESOURCES

Total state pre-K spending	\$5,307,762
Local match required?	No
State spending per child enrolled	\$4,308
All reported spending per child enrolled*	\$4,308

 Pre-K programs may receive additional funds from federal or local sources that are not included in this figure.

\*\* Head Start per-child spending includes funding only for 3- and 4-year-olds.

\*\*\* K-12 expenditures include capital spending as well as current operating expenditures.



#### Data are for the 2018-2019 school year, unless otherwise noted.

#### SPENDING PER CHILD ENROLLED

## Maine

#### PERCENT OF STATE POPULATION ENROLLED

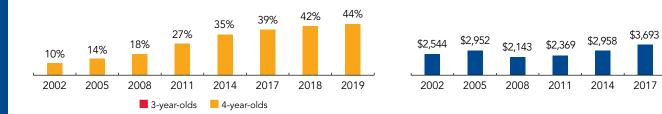
#### STATE SPENDING PER CHILD ENROLLED (2019 DOLLARS)

\$3,542

2018

\$3.634

2019



#### **OVERVIEW**

Maine preschool enrolled 6,115 children in 2018-2019, an increase of 467 children from the prior year. State funding totaled \$22,220,882, up \$2,213,552 (11%), adjusted for inflation, since last year. State spending per child equaled \$3,634 in 2018-2019, up \$91 from 2017-2018, adjusted for inflation. Maine met 9 of 10 quality standards benchmarks.

#### WHAT'S NEW

The Maine Department of Education (DOE) was awarded a Preschool Development Grant Birth through Five award in 2018 for over \$1 million to conduct a needs assessment of programs and services for children birth to age five and their families to determine overlaps and gaps. After the completion of the needs assessment, Maine DOE, Department of Health and Human Services, and multiple stakeholders created a strategic plan to guide their work in early childhood systems at both the state and local level.

#### BACKGROUND

Maine established its Two-Year Kindergarten initiative in 1983 by allocating resources to local districts through the school funding formula. Since 2007, state-funded programs for 4-year-olds have been separately defined as the Public Preschool Program (PPP), still funded through Maine's school funding formula, with distribution of funds to 150 of the 196 school administrative units (SAUs) that operated kindergarten.

PPP classrooms function as either stand-alone programs located in public schools or SAUs partner with community-based child care programs or Head Start agencies. Schools are required to provide a local match to draw down a per-pupil state subsidy. The required local match is part of the school funding formula based on property wealth.

Maine's Public Preschool Program Standards, promulgated as a regulation in December 2014, outlined programmatic changes including reduced child-staff ratio and group size, the use of evidence-based curricula, and child screening and assessments.

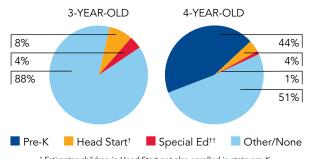
	RANKINGS			TOTAL BENCHMARKS MET
4-YEAR-OLDS	3-YEAR-OLDS	STATE SPENDING	ALL REPORTED SPENDING	DEINCHIMARKS MET
12	None Served	33	17	9

#### MAINE PUBLIC PRESCHOOL PROGRAM

#### ACCESS

Total state pre-K enrollment 6,115
School districts that offer state program
Income requirement No income requirement
Minimum hours of operation 2 hours/day
Operating schedule School or academic year
Special education enrollment, ages 3 and 4 2,014
Federally funded Head Start enrollment, ages 3 and 4 2,276
State-funded Head Start enrollment, ages 3 and 40

#### PERCENT OF POPULATION ENROLLED IN PUBLIC ECE



 $^\dagger$  Estimates children in Head Start not also enrolled in state pre-K.  $^\dagger$  Estimates children in special education not also enrolled in state pre-K or Head Start.

POLICY	ME PRE-K REQUIREMENT	BENCHMARK	REQUIREMENT MEETS BENCHMARK?
Early learning & development standards	Comprehensive, aligned, supported, culturally sensitive	Comprehensive, aligned, supported, culturally sensitive	
Curriculum supports	Approval process & supports	Approval process & supports	$\checkmark$
Teacher degree	ВА	ВА	
Teacher specialized training	ECE	Specializing in pre-K	$\checkmark$
Assistant teacher degree	Educator Technician II	CDA or equivalent	
Staff professional development	6 credit hours/5 years (teachers only); PD plans (teachers only)	For teachers & assistants: At least 15 hours/year; individual PD plans; coaching	
Maximum class size	16 (4-year-olds)	20 or lower	
Staff-child ratio	1:8 (4-year-olds)	1:10 or better	$\checkmark$
Screening & referral	Vision, hearing, health & more	Vision, hearing & health screenings; & referral	
Continuous quality improvement system	Structured classroom observations; Data used for program improvement	Structured classroom observations; data used for program improvement	

#### **QUALITY STANDARDS CHECKLIST**

For more information about the benchmarks, see the Executive Summary and Roadmap to State Profile Pages.

#### RESOURCES

Total state pre-K spending	\$22,220,882
Local match required?	Yes
State Head Start spending	\$3,124,038
State spending per child enrolled	\$3,634
All reported spending per child enrolled*	\$8,414

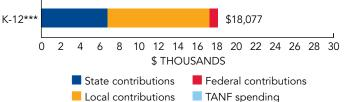
 Pre-K programs may receive additional funds from federal or local sources that are not included in this figure.

\*\* Head Start per-child spending includes funding only for 3- and 4-year-olds.

\*\*\* K-12 expenditures include capital spending as well as current operating expenditures.



SPENDING PER CHILD ENROLLED





#### STATE SPENDING PER CHILD ENROLLED (2019 DOLLARS)



#### OVERVIEW

Maryland preschool enrolled 32,062 children in 2018-2019, an increase of 588 children from the prior year. State funding totaled \$134,159,629, up \$4,972,504 (4%), adjusted for inflation, since last year. State spending per child equaled \$4,184 in 2018-2019, up \$80 from 2017-2018, adjusted for inflation. Maryland met 7 of 10 quality standards benchmarks.

#### WHAT'S NEW

In January 2020, the Maryland Commission on Innovation and Excellence in Education (Kirwan Commission) released final recommendations calling for free, full-day pre-K for 3- and 4-year olds from families with incomes up to 300% FPL through a mixed-delivery system. Recommendations also include full-day pre-K on a sliding scale for 4-year-olds between 300-600% FPL. In addition, the Maryland State Department of Education (MSDE) was awarded a renewal grant of \$8.9 million under the PDG Birth through Five. Also, starting in FY 2020, state funding was provided to support preschool slots previously funded through the federal Preschool Development Grant (PDG).

#### BACKGROUND

Maryland created the Extended Elementary Education Program (EEEP) in 1980 as a pilot preschool program in Baltimore City and Prince George's County. The Maryland Prekindergarten Program was started in 2002, giving local boards of education until 2007 to provide pre-K in public schools to all 4-year-olds from families with incomes at or below 185% FPL.

Maryland enacted the Prekindergarten Expansion Act in 2014, adding \$4.3 million per year to increase access to full-day public pre-K for 4-year-olds from families with household incomes up to 300% FPL. That same year, Maryland was awarded a federal PDG of \$15 million per year to support pre-K for children in families with incomes at or below 200% FPL. That funding supported 4,485 children in new and enhanced quality state pre-K slots in 2018-2019.

The Division of Early Childhood (DEC) in the MSDE is responsible for early care and education. Funding for the Maryland Prekindergarten Program is provided through a school funding formula and is based on the K–12 per pupil amount, to support eligible children attending half-day programs. DEC staff monitor pre-K programs annually using a self-developed checklist. State Pre-K programs are required to participate in Maryland EXCELS, the state's QRIS, and are able to access targeted technical assistance.

Maryland also has 53 "Judy Centers" located in Title 1 schools that work collaboratively with elementary schools and communitybased providers to offer comprehensive, year-round early learning services for children birth to age 6.

Through recommendations from the Kirwan Commission, prekindergarten supplemental grants were provided to local boards of education, in which all additional prekindergarten students are provided full-day prekindergarten for fiscal years 2018 through 2020. The supplemental prekindergarten grant for eligible local boards equals the State share of the per pupil foundation amount multiplied by the number of full-time equivalent eligible children enrolled in a public full-day pre-K program on September 30 of the previous school year. The grant program phases in between 2018 and 2020. In 2020, the program was extended to all local boards of education for any 4-year-old served in full-day prekindergarten.

Governor Hogan's FY2021 budget proposes to increase the \$26.6 million Prekindergarten Expansion Grants by an additional \$20 million.

ACCESS F	ANKINGS	RESOURCE RANKINGS		TOTAL
4-YEAR-OLDS	3-YEAR-OLDS	STATE SPENDING	ALL REPORTED SPENDING	BENCHMARKS MET
14	17	28	15	7

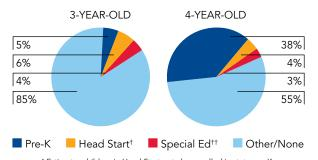
#### MARYLAND PREKINDERGARTEN PROGRAM

#### ACCESS

Total state pre-K enrollment 32,0	)62
School districts that offer state program100	0%
Income requirement185% F	PL
Minimum hours of operation 2.5 hours/day; 5 days/we	ek
Operating scheduleSchool or academic ye	ear
Special education enrollment, ages 3 and 49,0	)60
Federally funded Head Start enrollment, ages 3 and 47,6	528
State-funded Head Start enrollment, ages 3 and 4	2

**QUALITY STANDARDS CHECKLIST** 

#### PERCENT OF POPULATION ENROLLED IN PUBLIC ECE



<sup>†</sup> Estimates children in Head Start not also enrolled in state pre-K. <sup>††</sup> Estimates children in special education not also enrolled in state pre-K or Head Start.

POLICY	MD PRE-K REQUIREMENT	BENCHMARK	REQUIREMENT MEETS BENCHMARK?
Early learning & development standards	Comprehensive, aligned, supported, culturally sensitive	Comprehensive, aligned, supported, culturally sensitive	
Curriculum supports	Approval process & supports	Approval process & supports	$\checkmark$
Teacher degree	ВА	ВА	
Teacher specialized training	ECE	Specializing in pre-K	$\checkmark$
Assistant teacher degree	HSD	CDA or equivalent	
Staff professional development	6 credit hours/5 years (teachers); 24 hours/year (assistants); PD plans; Coaching (some teachers via pilot)	For teachers & assistants: At least 15 hours/year; individual PD plans; coaching	
Maximum class size	Average of 20 (3- & 4-year-olds)	20 or lower	
Staff-child ratio	1:10 (3- & 4-year-olds)	1:10 or better	$\checkmark$
Screening & referral	Vision, hearing, health & more	Vision, hearing & health screenings; & referral	
Continuous quality improvement system	Structured classroom observations; Data used for program improvement	Structured classroom observations; data used for program improvement	

For more information about the benchmarks, see the Executive Summary and Roadmap to State Profile Pages.

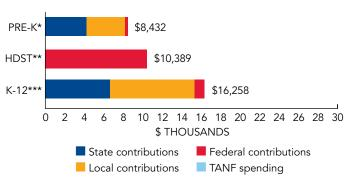
#### RESOURCES

Total state pre-K spending	\$134,159,629
Local match required?	No
State Head Start spending	\$1,800,000
State spending per child enrolled	\$4,184
All reported spending per child enrolled*	\$8,432

 Pre-K programs may receive additional funds from federal or local sources that are not included in this figure.

\*\* Head Start per-child spending includes funding only for 3- and 4-year-olds.

\*\*\* K-12 expenditures include capital spending as well as current operating expenditures.

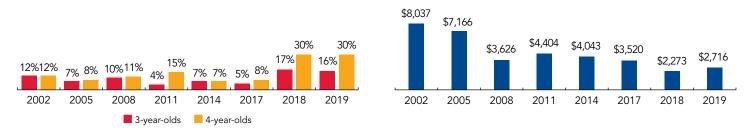


#### SPENDING PER CHILD ENROLLED

lassachusetts

PERCENT OF STATE POPULATION ENROLLED

#### STATE SPENDING PER CHILD ENROLLED (2019 DOLLARS)



#### **OVERVIEW**

Massachusetts preschool programs enrolled 37,246 children in 2018-2019, a decrease of 542 children from the prior year. State funding totaled \$101,170,969, up \$15,273,807 (18%), adjusted for inflation, since last year. State spending per child equaled \$2,716 in 2018-2019, up \$443 from 2017-2018, adjusted for inflation. Massachusetts met an average of 5.2 of 10 quality standards benchmarks.

#### WHAT'S NEW

The Massachusetts Chapter 70 preschool program is included in the State of Preschool report for the second time this year. The Massachusetts Executive Office of Education was awarded a Preschool Development Grant Birth through Five award in 2018 for \$1.8 million to conduct a comprehensive needs assessment and produce an action-oriented strategic plan to improve parent choice and knowledge through an online parent portal, expand and coordinate staff training, and develop an integrated data system to analyze and track child data longitudinally.

#### BACKGROUND

In 2005, Massachusetts established the Department of Early Education and Care (EEC) and launched its Universal Pre-Kindergarten (UPK) initiative, which serves children from age 2 years, 9 months, until they arrive at the locally determined kindergarten eligibility age. During the 2018-2019 program year, the state issued \$5.7 million in grants through an open competitive procurement, further supported by \$26,567,821 in federal CCDF grants. Individual child eligibility for enrollment in a UPK classroom is not based on income level, although programs must be willing to serve children from families with income levels at or below 85% of the state's median income (SMI).

Public schools, private child care centers, Head Start programs, family child care, and faith-based centers are eligible for UPK grants if they offer full-day, full-year services. UPK is usually a competitive grant program, though renewal grants have been used in recent years.

To have an income-eligible contract and/or voucher agreement in place, UPK programs are required reach at least a Level 3 in EEC's Quality Rating and Improvement System (QRIS) and be willing to accept EEC subsidized or low-income children. UPK programs are also required to be accredited by one of several eligible agencies (including NAEYC), and to collect observational formative assessment data on all children in a UPK classroom. As part of the grant requirements, UPK programs must provide the state with: (1) child-level data using either a State Assigned Student Identification or program-specific child ID number and (2) staff information from EEC's Professional Qualifications (PQ) Registry.

Massachusetts also supports preschool enrollment through the Chapter 70 funding stream which is the state's funding formula for K–12 public schools. During 2018-2019, \$95.5 million supported preschool-age children, and a local match is also required. All children in the state are eligible and are served in public school settings, but local districts can set their own eligibility priorities. The Chapter 70 funding stream previously only supported preschool-age children with an IEP/IFSP but in recent years was expanded to also support general education preschool students. Lead teachers are required to have at least a bachelor's degree and a Preschool through Grade 2 license.

During the 2018-2019 school year, the state used its federal Preschool Development Grant to create 787 new preschool slots for low-income children.

Previously, Massachusetts also supported preschool through the Inclusive Preschool Learning Environments (IPLE) Grant, or the Grant 391 program, which was designed to support inclusive learning environments serving preschool-age children with and without disabilities in high-quality early education and care settings. However, funding for IPLE is being phased out through fiscal year 2020.

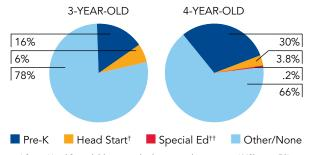
Massachusetts' overall support for state-funded preschool, including enrollment and funding for both Chapter 70 and UPK, is depicted in the first two pages of this state profile. The third page focuses solely on UPK and the fourth page provides information on Chapter 70.

#### MASSACHUSETTS STATE OVERVIEW

#### ACCESS

Total state pre-K enrollment
Special education enrollment, ages 3 and 4 10,880
Federally funded Head Start enrollment, ages 3 and 49,580
State-funded Head Start enrollment, ages 3 and 4 135

#### PERCENT OF POPULATION ENROLLED IN PUBLIC ECE

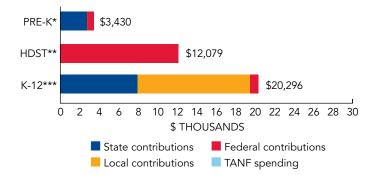


<sup>†</sup> Some Head Start children may also be counted in state pre-K (Chapter 70). <sup>††</sup> Estimates children in special education not also enrolled in state pre-K or Head Start.

#### RESOURCES

Total state pre-K spending	\$101,170,969
State Head Start spending	\$9,600,000
State spending per child enrolled	\$2,716
All reported spending per child enrolled*	\$3,430

#### SPENDING PER CHILD ENROLLED



 Pre-K programs may receive additional funds from federal or local sources that are not included in this figure.

\*\* Head Start per-child spending includes funding only for 3- and 4-year-olds.

\*\*\* K-12 expenditures include capital spending as well as current operating expenditures.

ACCESS R 4-YEAR-OLDS	ANKINGS 3-YEAR-OLDS		RANKINGS	TOTAL BENCHMARKS MET
24	6	40	40	5.2

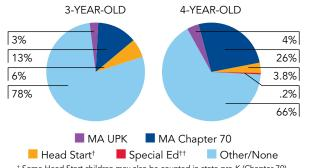
#### MASSACHUSETTS UNIVERSAL PRE-KINDERGARTEN (UPK)

#### ACCESS

Total state pre-K enrollment	6,983
School districts that offer state program	n 16% (towns/communities)
Income requirement	No income requirement
Minimum hours of operation	Determined locally
Operating schedule	Determined locally

**QUALITY STANDARDS CHECKLIST** 

#### PERCENT OF POPULATION ENROLLED IN PUBLIC ECE



<sup>†</sup> Some Head Start children may also be counted in state pre-K (Chapter 70). <sup>††</sup> Estimates children in special education not also enrolled in state pre-K or Head Start.

6

POLICY	MA UPK REQUIREMENT	BENCHMARK	REQUIREMENT MEETS BENCHMARK?
Early learning & development standards	Comprehensive, aligned, supported, culturally sensitive	Comprehensive, aligned, supported, culturally sensitive	
Curriculum supports	Approval process & supports	Approval process & supports	$\checkmark$
Teacher degree	BA (public); HSD (nonpublic)	ВА	
Teacher specialized training	Pre-K–3, EE with ECE endorsement, ECE SpEd (public); ECE, CD (nonpublic)	Specializing in pre-K	
Assistant teacher degree	HSD	CDA or equivalent	
Staff professional development	150 hours/5 years (public teachers); 20 hours/year (nonpublic teachers & assistants); PD plans; Coaching for some teachers	For teachers & assistants: At least 15 hours/year; individual PD plans; coaching	
Maximum class size	20 (3- & 4-year-olds)	20 or lower	
Staff-child ratio	1:6-10 (3- & 4-year-olds)	1:10 or better	$\checkmark$
Screening & referral	Required screenings vary by auspice	Vision, hearing & health screenings; & referral	
Continuous quality improvement system	Structured classroom observations; Data used for program improvement	Structured classroom observations; data used for program improvement	

For more information about the benchmarks, see the Executive Summary and Roadmap to State Profile Pages.

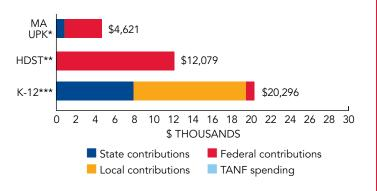
#### RESOURCES

Total state pre-K spending	\$5,700,000
Local match required?	No
State spending per child enrolled	\$816
All reported spending per child enrolled*	\$4,621

 Pre-K programs may receive additional funds from federal or local sources that are not included in this figure.

\*\* Head Start per-child spending includes funding only for 3- and 4-year-olds.

\*\*\* K-12 expenditures include capital spending as well as current operating expenditures.



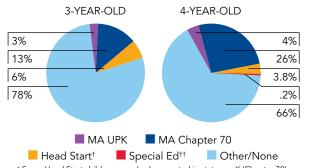
#### SPENDING PER CHILD ENROLLED

#### **MASSACHUSETTS CHAPTER 70**

#### ACCESS

Total state pre-K enrollment	
School districts that offer state program	69%
Income requirement	. No income requirement
Minimum hours of operation	Determined locally
Operating schedule	Determined locally

#### PERCENT OF POPULATION ENROLLED IN PUBLIC ECE



<sup>†</sup> Some Head Start children may also be counted in state pre-K (Chapter 70). <sup>††</sup> Estimates children in special education not also enrolled in state pre-K or Head Start.

POLICY	MA CHAPTER 70 REQUIREMENT	BENCHMARK	REQUIREMENT MEETS BENCHMARK?
Early learning & development standards	Comprehensive, aligned, supported, culturally sensitive	Comprehensive, aligned, supported, culturally sensitive	
Curriculum supports	Approval process & supports	Approval process & supports	$\checkmark$
Teacher degree	ВА	ВА	
Teacher specialized training	Pre-K–2 (public)	Specializing in pre-K	$\checkmark$
Assistant teacher degree	Determined locally	CDA or equivalent	
Staff professional development	150 Professional Development Points/ 5 years (teachers only); PD plans (teachers only)	For teachers & assistants: At least 15 hours/year; individual PD plans; coaching	
Maximum class size	No limit (3- & 4-year-olds)	20 or lower	
Staff-child ratio	No limit (3- & 4-year-olds)	1:10 or better	
Screening & referral	Vision, hearing, physical exam; Referrals not required	Vision, hearing & health screenings; & referral	
Continuous quality improvement system	Structured classroom observations; Data used for program improvement	Structured classroom observations; data used for program improvement	

For more information about the benchmarks, see the Executive Summary and Roadmap to State Profile Pages.

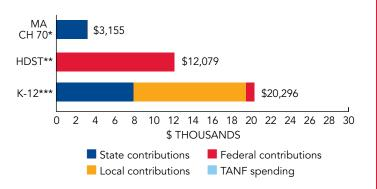
#### RESOURCES

Total state pre-K spending	\$95,470,969
Local match required?	Yes
State spending per child enrolled	\$3,155
All reported spending per child enrolled*	\$3,155

 Pre-K programs may receive additional funds from federal or local sources that are not included in this figure.

\*\* Head Start per-child spending includes funding only for 3- and 4-year-olds.

\*\*\* K-12 expenditures include capital spending as well as current operating expenditures.



SPENDING PER CHILD ENROLLED

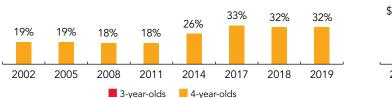
5

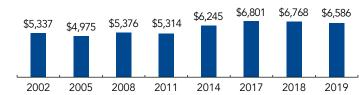
#### QUALITY STANDARDS CHECKLIST

## Michigan

PERCENT OF STATE POPULATION ENROLLED

#### STATE SPENDING PER CHILD ENROLLED (2019 DOLLARS)





#### **OVERVIEW**

Michigan preschool enrolled 37,140 children in 2018-2019, a decrease of 185 children from the prior year due to continued change at the local level from offering part-day to school-day classrooms. State funding totaled \$244,600,000, down \$8,022,571 (3%), when adjusted for inflation, since last year. State spending per child equaled \$6,586 in 2018-2019, down \$182 from 2017-2018, when adjusted for inflation. Michigan met 10 of 10 quality standards benchmarks.

#### WHAT'S NEW

The Michigan Department of Education was awarded a Preschool Development Grant Birth through Five renewal award in 2019 for \$13.41 million annually through 2022 to strengthen the statewide infrastructure and programming needed to facilitate healthy early childhood development across the continuum from birth through age five via a mixed-delivery system that works better for Michigan's children and their families. When implemented, the grant aims to increase school readiness by: improving healthy pregnancies and births; supporting the whole child and family wellbeing; increasing access to and improving the quality of early care and education services; improving transitions for young children; and creating a coordinate and sustainable early childhood system.

During 2018-2019, \$1 million was set aside from the total programming funding available in legislation to support programs wishing to change curricula, reducing the number of available slots by 138. A supplemental funding bill in December of 2018 added an additional \$1 million available for supporting programs wishing to change the comprehensive curriculum in use. Additionally, during 2018-2019, the Great Start Readiness Program (GSRP) sought submissions from curricula publishers to be included on their approved curriculum list. Additional funding was appropriated for the 2019-2020 school year to restore the 138 slots and increase access to GSRP by 551 school-day slots.

#### BACKGROUND

Established in 1985, the GSRP, formerly known as Michigan School Readiness Program, provides preschool education for at-risk 4-yearolds, and is associated with the state's early childhood initiative. Starting in 2013-2014, 90% of families had to be at or below 250% FPL with some exceptions for up to 300% FPL. Any family over-income for the remaining 10% must pay a fee on a locally determined sliding scale unless they are homeless, in foster care, or have an IEP recommending placement in an inclusive preschool setting. GSRP serves the majority of children in school-day programs to increase program dosage for children and better suit the needs of families.

Intermediate School Districts (ISDs) serve as program grantees, but they may distribute funds to local school districts and to providers in community-based settings to offer GSRP. GSRP providers must attain a three-star or higher rating in Michigan's Great Start to Quality tiered rating and improvement system.

Overall ISD funding is determined by the level of poverty in each ISD and a funding formula, with final grantee awards based on both a community needs assessment and a formula component. State funding includes a transportation fund, as well as funding specifically earmarked for recruiting families and increasing public awareness of GSRP, and \$300,000 is appropriated for ongoing statewide evaluation activities.

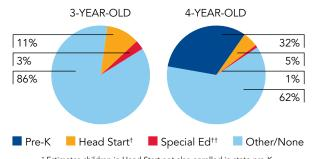
ACCESS RANKINGS		RESOURCE RANKINGS		TOTAL
4-YEAR-OLDS	3-YEAR-OLDS	STATE SPENDING	ALL REPORTED SPENDING	BENCHMARKS MET
18	None Served	14	23	10

#### MICHIGAN GREAT START READINESS PROGRAM

#### ACCESS

Total state pre-K enrollment
School districts that offer state program
Income requirement
Minimum hours of operation 3 hours/day; 4 days/week
Operating schedule Determined locally
Special education enrollment, ages 3 and 4 12,378
Federally funded Head Start enrollment, ages 3 and 4 23,432
State-funded Head Start enrollment, ages 3 and 4

#### PERCENT OF POPULATION ENROLLED IN PUBLIC ECE



<sup>†</sup> Estimates children in Head Start not also enrolled in state pre-K. <sup>††</sup> Estimates children in special education not also enrolled in state pre-K or Head Start.

POLICY	MI PRE-K REQUIREMENT	BENCHMARK	REQUIREMENT MEETS BENCHMARK?
Early learning & development standards	Comprehensive, aligned, supported, culturally sensitive	Comprehensive, aligned, supported, culturally sensitive	
Curriculum supports	Approval process & supports	Approval process & supports	$\checkmark$
Teacher degree	ВА	ВА	
Teacher specialized training	ECE, CD, ECE SpEd	Specializing in pre-K	$\checkmark$
Assistant teacher degree	CDA	CDA or equivalent	
Staff professional development	16 hours/year; PD plans; Coaching	For teachers & assistants: At least 15 hours/year; individual PD plans; coaching	
Maximum class size	18 (4-year-olds)	20 or lower	
Staff-child ratio	1:8 (4-year-olds)	1:10 or better	$\checkmark$
Screening & referral	Vision, hearing, health & more	Vision, hearing & health screenings; & referral	
Continuous quality improvement system	Structured classroom observations; Data used for program improvement	Structured classroom observations; data used for program improvement	

For more information about the benchmarks, see the Executive Summary and Roadmap to State Profile Pages.

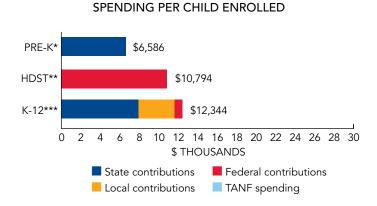
#### RESOURCES

Total state pre-K spending	\$244,600,000
Local match required?	No
State Head Start spending	Not reported
State spending per child enrolled	\$6,586
All reported spending per child enrolled*	<sup>4</sup> \$6,586

 Pre-K programs may receive additional funds from federal or local sources that are not included in this figure.

\*\* Head Start per-child spending includes funding only for 3- and 4-year-olds.

\*\*\* K-12 expenditures include capital spending as well as current operating expenditures.



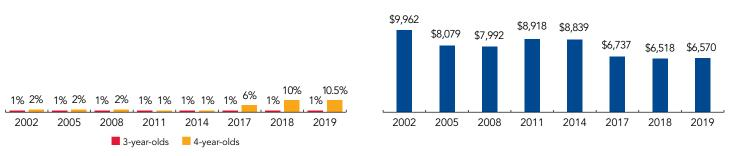
10

#### QUALITY STANDARDS CHECKLIST

### Minnesota

PERCENT OF STATE POPULATION ENROLLED

#### STATE SPENDING PER CHILD ENROLLED (2019 DOLLARS)



#### **OVERVIEW**

Minnesota preschool programs enrolled 8,237 children in 2018-2019, an increase of 565 children from the prior year. State funding totaled \$54,114,602, up \$4,105,137 (8%), adjusted for inflation, since last year. State spending per child equaled \$6,570 in 2018-2019, up \$51 from 2017-2018, adjusted for inflation. Minnesota met an average of 5.4 of 10 quality standards benchmarks.

#### WHAT'S NEW

The Minnesota Department of Education, in partnership with Health and Human Services, was awarded a Preschool Development Grant Birth through Five renewal award in 2019 for \$26.7 million over three years. The grant will be used to fund Help Me Connect, a centralized system to connect families and those working with families to resources and direct referral to programs and services; investing in community solutions to community-identified challenges through sub-grants; pilot 4-10 local, cross-agency hubs in the state to use as a prevention strategy; explore technology supports to increase information sharing to coordinate eligibility and services; and early childhood workforce supports.

#### BACKGROUND

Minnesota financially supplements Head Start and Early Head Start programs in order to increase access to early childhood education for children birth to age five. All state-supported Head Start programs are required to follow the Early Childhood Indicators of Progress (ECIPs), Minnesota's early learning standards birth to kindergarten entrance as well as the federal Head Start Performance Standards.

A second state-funded preschool program, Voluntary Prekindergarten (VPK), was established in 2016-2017 and funded through general education funds as a new grade level with children funded at 0.6 ADM. In 2017-2018, the state legislature created the School Readiness Plus (SRP) program, a variation of VPK. Districts could apply to be a VPK or SRP district; most chose to offer VPK. Funding for SRP will end after the 2020-2021 school year.

Across VPK and SRP, more than 7,000 seats were allocated to 124 school districts (including charter schools) at 193 public sites and 21 charter sites through an application and ranking process based on free and reduced-price lunch percentages of each elementary school in the state. The program operates a minimum of 350 hours per year and serves children who are 4-years-old by September 1.

Voluntary Prekindergarten standards build on existing School Readiness standards by requiring the use of a defined list of curriculum and assessment tools aligned with the early learning standards and Kindergarten Entrance Assessment, paying knowledgeable teaching staff wages comparable to local K–12 teachers, observing teacher-child interactions to guide professional development using an approved instrument, involving parents in transition planning, and measuring the impact of the program through either a self- or state-designed tool.

Minnesota has other state-funded early childhood initiatives that are not included in this report: The Early Learning Scholarships Programs provides scholarships to eligible families with children between the ages of 3 and 4 years old as of September 1 for early childhood programs earning a Three- or Four-Star Parent Aware Rating. The School Readiness Program, under local school district control, provides preschool education and home visits with a focus on health and development screening, parent engagement and community services.

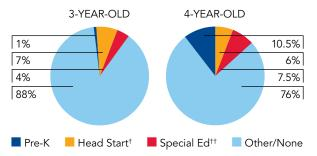
Minnesota's overall support for state-funded preschool, including enrollment and funding for both Minnesota Head Start and VPK/ SRP, is depicted in the first two pages of this state profile. The third page focuses solely on Minnesota Head Start and the fourth page provides information on VPK/SRP.

#### MINNESOTA STATE OVERVIEW

#### ACCESS

Total state pre-K enrollment
Special education enrollment, ages 3 and 4 10,276
Federally funded Head Start enrollment, ages 3 and 4 9,348
State-funded Head Start enrollment, ages 3 and 4 1,202

#### PERCENT OF POPULATION ENROLLED IN PUBLIC ECE

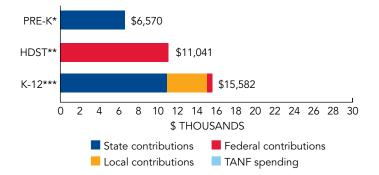


<sup>†</sup> Some Head Start children may also be counted in state pre-K (VPK/SRP). <sup>††</sup> Estimates children in special education not also enrolled in state pre-K or Head Start.

#### RESOURCES

Total state pre-K spending	\$54,114,602
State Head Start spending	\$11,112,490
State spending per child enrolled	\$6,570
All reported spending per child enrolled*	\$6,570

#### SPENDING PER CHILD ENROLLED



 Pre-K programs may receive additional funds from federal or local sources that are not included in this figure.

\*\* Head Start per-child spending includes funding only for 3- and 4-year-olds.

\*\*\* K-12 expenditures include capital spending as well as current operating expenditures.

ACCESS RANKINGS		RESOURCE RANKINGS		TOTAL
4-YEAR-OLDS	3-YEAR-OLDS	STATE SPENDING	ALL REPORTED SPENDING	BENCHMARKS MET
34	28	15	24	5.4

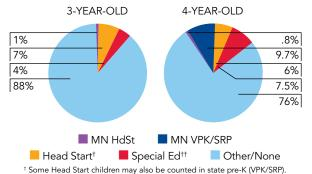
#### MINNESOTA HEAD START

**QUALITY STANDARDS CHECKLIST** 

#### ACCESS

Total state pre-K enrollment	
School districts that offer state program100	)% (counties/parishes)
Income requirement	100% FPL
Minimum hours of operation	Determined locally
Operating schedule	Determined locally

#### PERCENT OF POPULATION ENROLLED IN PUBLIC ECE



<sup>+</sup> Some Head Start children may also be counted in state pre-K (VPK/SKP). <sup>++</sup> Estimates children in special education not also enrolled in state pre-K or Head Start.

POLICY	MN HDST REQUIREMENT	BENCHMARK	REQUIREMENT MEETS BENCHMARK?
Early learning & development standards	Comprehensive, aligned, supported, culturally sensitive	Comprehensive, aligned, supported, culturally sensitive	
Curriculum supports	Approval process & supports	Approval process & supports	$\checkmark$
Teacher degree	BA (public); AA (nonpublic)	ВА	
Teacher specialized training	ECE, CD, ECE SpEd	Specializing in pre-K	$\checkmark$
Assistant teacher degree	CDA	CDA or equivalent	
Staff professional development	15 hours/year; PD plans; Coaching	For teachers & assistants: At least 15 hours/year; individual PD plans; coaching	
Maximum class size	15 (3-year-olds); 20 (4-year-olds)	20 or lower	
Staff-child ratio	2:15 (3-year-olds); 1:10 (4-year-olds)	1:10 or better	$\checkmark$
Screening & referral	Vision, hearing, health & more	Vision, hearing & health screenings; & referral	
Continuous quality improvement system	Structured classroom observations; Data used for program improvement at a local level only	Structured classroom observations; data used for program improvement	

For more information about the benchmarks, see the Executive Summary and Roadmap to State Profile Pages.

#### RESOURCES

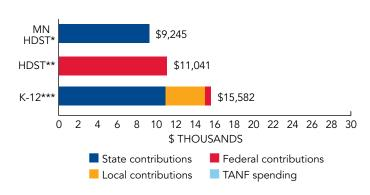
Total state pre-K spending	\$11,112,490 <sup>1</sup>
Local match required?	Yes
State spending per child enrolled	\$9,245
All reported spending per child enrolled*	\$9,245

 Pre-K programs may receive additional funds from federal or local sources that are not included in this figure.

 $^{\star\star}~$  Head Start per-child spending includes funding only for 3- and 4-year-olds.

\*\*\* K-12 expenditures include capital spending as well as current operating expenditures.

<sup>1</sup> The state appropriated \$25.1 million to local Head Start programs including \$13.99 million for Early Head Start.



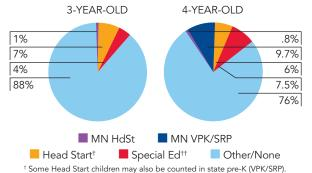
#### SPENDING PER CHILD ENROLLED

#### MINNESOTA VOLUNTARY PREKINDERGARTEN AND SCHOOL READINESS PLUS

#### ACCESS

Total state pre-K enrollment	
School districts that offer state program	n31%
Income requirement	No income requirement
Minimum hours of operation	350 instructional hours/year
Operating schedule	School or academic year

#### PERCENT OF POPULATION ENROLLED IN PUBLIC ECE



Some Head Start children may also be counted in state pre-K (VPK/SRP).
 Estimates children in special education not also enrolled in state pre-K or Head Start.

QUALITY STANDARDS			REQUIREMENT MEETS
POLICY	MN VPK/SRP REQUIREMENT	BENCHMARK	BENCHMARK?
Early learning & development standards	Comprehensive, aligned, supported, culturally sensitive	Comprehensive, aligned, supported, culturally sensitive	
Curriculum supports	Approval process & supports	Approval process & supports	
Teacher degree	Other	ВА	
Teacher specialized training	Other	Specializing in pre-K	
Assistant teacher degree	Determined locally	CDA or equivalent	
Staff professional development	125 hours/5 years (licensed teachers only); PD plans (teachers only); Coaching	For teachers & assistants: At least 15 hours/year; individual PD plans; coaching	
Maximum class size	20 (4-year-olds)	20 or lower	
Staff-child ratio	1:10 (4-year-olds)	1:10 or better	
Screening & referral	Vision, hearing, health & more	Vision, hearing & health screenings; & referral	
Continuous quality improvement system	Structured classroom observations; Data used for program improvement at the local level only	Structured classroom observations; data used for program improvement	

#### **QUALITY STANDARDS CHECKLIST**

For more information about the benchmarks, see the Executive Summary and Roadmap to State Profile Pages.

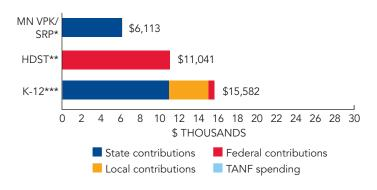
#### RESOURCES

Total state pre-K spending	\$43,002,112
Local match required?	No
State spending per child enrolled	\$6,113
All reported spending per child enrolled*	\$6,113

 Pre-K programs may receive additional funds from federal or local sources that are not included in this figure.

\*\* Head Start per-child spending includes funding only for 3- and 4-year-olds.

\*\*\* K-12 expenditures include capital spending as well as current operating expenditures.



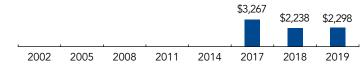
#### SPENDING PER CHILD ENROLLED

## Mississippi

PERCENT OF STATE POPULATION ENROLLED

#### STATE SPENDING PER CHILD ENROLLED (2019 DOLLARS)





#### OVERVIEW

Mississippi preschool enrolled 1,954 4-year-olds in 2018-2019, an increase of 114 4-year-olds from the prior year. State funding totaled \$4,490,818, up \$372,178 (9%), adjusted for inflation, since last year. State spending per child equaled \$2,298 in 2018-2019, up \$60 from 2017-2018, adjusted for inflation. Mississippi met 10 of 10 quality standards benchmarks.

#### WHAT'S NEW

In 2018, the state invested additional funds to increase the number of pre-K seats and added five new Early Learning Collaboratives (ELC) with classrooms operational in the 2019-2020 school year. The program began serving 1,076 additional children in Fall 2019. Additionally, in 2018, the Mississippi Community College Board was awarded a Preschool Development Grant Birth through Five award for over \$10.6 million to connect early care and learning programs and services across state agencies and private organizations. The Mississippi Department of Education (MDE) offered professional development opportunities on the newly developed MDE Family Engagement Framework and Toolkit for any education or community entity to use in the local level. The MDE will continue to offer this professional development opportunity.

#### BACKGROUND

The ELC Act of 2013 established Mississippi's first state-funded, voluntary pre-K program. The ELC Act provides funding to local communities to establish, expand, support, and facilitate the successful implementation of quality early childhood education and development services. Implementation began in January 2014, with capacity to serve 1,774 children.

Pre-K programs in Head Start centers, licensed child-care facilities, and public, parochial, or private schools formed and maintained stakeholder councils called ELCs, involving at least two program auspices. Each ELC designates a Lead Partner, either a public school or other nonprofit entity, with the instructional expertise and operational capacity to manage the ELC's Pre-Kindergarten program.

The program was initially funded at \$3 million per year and increased to \$4 million for the 2016-2017 school year. Additionally, in January 2017, four new ELCs were funded and launched full services for the 2018-2019 school year. As mentioned above, in 2018 five additional ELCs were added. As long as the ELC Act of 2013 is funded, current Collaboratives that meet program requirements will continue to be funded.

The voluntary pre-K program intends to improve quality, increase access to high-quality pre-K programs for 4-year-olds, and prepare more children to enter kindergarten ready to succeed in school. The state program also supports local programs to improve quality and provide families access to information about pre-K programs. Pre-K programs also implement an integrated, effective system of early childhood curriculum, instruction, assessment, and program evaluation, including curricula aligned with the Mississippi Department of Education's *Early Learning Guidelines for Classrooms Serving Three- and Four-Year-Old Children*.

ACCES	S RANKINGS	RESOURC	E RANKINGS	TOTAL
4-YEAR-OLDS	3-YEAR-OLDS	STATE SPENDING	ALL REPORTED SPENDING	BENCHMARKS MET
42	None Served	41	7	10

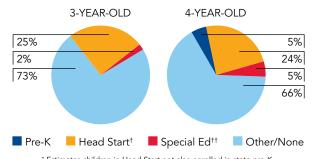
#### MISSISSIPPI EARLY LEARNING COLLABORATIVE

#### ACCESS

Total state pre-K enrollment 1,954
School districts that offer state program13%
Income requirement No income requirement
Minimum hours of operation 4 hours/day; 5 days/week
Operating scheduleSchool or academic year
Special education enrollment, ages 3 and 4 4,148
Federally funded Head Start enrollment, ages 3 and 4 19,661
State-funded Head Start enrollment, ages 3 and 40

**QUALITY STANDARDS CHECKLIST** 

#### PERCENT OF POPULATION ENROLLED IN PUBLIC ECE



<sup>†</sup> Estimates children in Head Start not also enrolled in state pre-K. <sup>††</sup> Estimates children in special education not also enrolled in state pre-K or Head Start.

POLICY	MS PRE-K REQUIREMENT	BENCHMARK	REQUIREMENT MEETS BENCHMARK?
Early learning & development standards	Comprehensive, aligned, supported, culturally sensitive	Comprehensive, aligned, supported, culturally sensitive	
Curriculum supports	Approval process & supports	Approval process & supports	$\checkmark$
Teacher degree	ВА	ВА	$\checkmark$
Teacher specialized training	ECE, CD	Specializing in pre-K	$\checkmark$
Assistant teacher degree	AA in ECE or CD	CDA or equivalent	
Staff professional development	15 hours/year; PD plans; Coaching	For teachers & assistants: At least 15 hours/year; individual PD plans; coaching	
Maximum class size	20 (4-year-olds)	20 or lower	
Staff-child ratio	1:10 (4-year-olds)	1:10 or better	$\checkmark$
Screening & referral	Vision, hearing, health & more	Vision, hearing & health screenings; & referral	
Continuous quality improvement system	Structured classroom observations; Data used for program improvement	Structured classroom observations; data used for program improvement	

For more information about the benchmarks, see the Executive Summary and Roadmap to State Profile Pages.

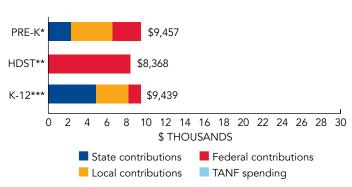
#### RESOURCES

Total state pre-K spending	\$4,490,818
Local match required?	Yes
State Head Start spending	\$0
State spending per child enrolled	\$2,298
All reported spending per child enrolled*	\$9,457

 Pre-K programs may receive additional funds from federal or local sources that are not included in this figure.

\*\* Head Start per-child spending includes funding only for 3- and 4-year-olds.

\*\*\* K-12 expenditures include capital spending as well as current operating expenditures.



#### SPENDING PER CHILD ENROLLED

### Missouri

#### PERCENT OF STATE POPULATION ENROLLED

#### STATE SPENDING PER CHILD ENROLLED (2019 DOLLARS)



#### **OVERVIEW**

Missouri's two preschool programs together enrolled 5,788 children in 2018-2019, an increase of 3,410 children from the prior year. State funding for the two programs totaled \$19,274,567, up \$8,054,483 (72%), adjusted for inflation, since last year. State spending per child averaged \$3,330 in 2018-2019, down \$1,388 from 2017-2018, adjusted for inflation. The Missouri Preschool Program met 9 of 10 quality standards benchmarks and the Missouri Pre-K Foundation Formula met 5 of 10.

#### WHAT'S NEW

Funding for the Missouri Preschool Program (MPP) was reduced in FY 2019, resulting in a reduction in programs' operating schedules as well as no new contracts were offered to operate new MPP classrooms. Missouri began operating a new state-funded pre-K program, Missouri Pre-K Foundation Formula.

The Missouri Department of Elementary and Secondary Education (DESE) was awarded a Preschool Development Grant Birth through Five award in 2019 for \$6,500,000. This funding will be used to fund the Stronger Together Missouri project, which aims to implement a comprehensive, statewide, birth-to-kindergarten-entry needs assessment and to update the state's Early Childhood Strategic Plan to enhance long-term sustainability in early childhood services.

#### BACKGROUND

MPP, launched in 1998, serves 3- and 4-year-olds in public schools, private child-care centers, and nonprofit agencies. Roughly 90% of children are served in programs operated by public schools. Programs are required to work with the local Parents as Teachers program to provide parent education, family visits, group connections, health and development screenings, and services referrals.

MPP is funded through the state's Tobacco Settlement Fund. In the 2018-2019 school year, MPP was offered in nine percent of school districts statewide. A competitive grant process determines which programs receive MPP funds, with priority given to those serving children with special needs or from low-income families. MPP contracts are for a maximum of five years. Programs require payment on a sliding scale based on criteria including eligibility for free or reduced-priced school lunch.

Program quality is monitored through site visits and classroom assessments using ECERS-3 to support goal setting and professional development. On-site consultation hours are also provided, ranging from 14 to 20 annually, based on program needs. Children enrolled in MPP are assessed using the Desired Results Developmental Profile (DRDP).

Beginning in the 2018-2019 school year, Missouri's Local Education Agencies (LEAs) were encouraged to use the Missouri Pre-K Foundation Formula fund for preschool. Most policy decisions are made by the LEAs but must meet requirements around teacher to child ratio, teaching degrees and certification, and fiscal spending and reporting. DESE offers professional development opportunities for classroom teachers, including coaching.

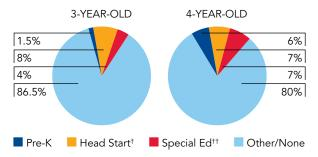
Missouri's overall support for state-funded preschool, including enrollment and funding for both MPP and the Missouri Pre-K Foundation Formula program, is depicted in the first two pages of this state profile. The third page focuses solely on MPP and the fourth page provides information on the Missouri Pre-K Foundation Formula program.

#### MISSOURI STATE OVERVIEW

#### ACCESS

Total state pre-K enrollment 5,788
Special education enrollment, ages 3 and 4 10,598
Federally funded Head Start enrollment, ages 3 and 4 10,896
State-funded Head Start enrollment, ages 3 and 40

#### PERCENT OF POPULATION ENROLLED IN PUBLIC ECE

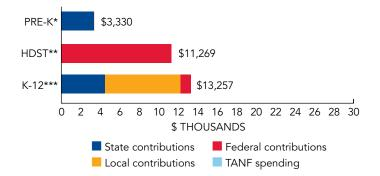


<sup>†</sup> Some Head Start children may also be counted in state pre-K. <sup>††</sup> Estimates children in special education not also enrolled in state pre-K or Head Start.

#### RESOURCES

Total state pre-K spending	\$19,274,567
State Head Start spending	\$0
State spending per child enrolled	\$3,330
All reported spending per child enrolled*	\$3,330

#### SPENDING PER CHILD ENROLLED



 Pre-K programs may receive additional funds from federal or local sources that are not included in this figure.

\*\* Head Start per-child spending includes funding only for 3- and 4-year-olds.

\*\*\* K-12 expenditures include capital spending as well as current operating expenditures.

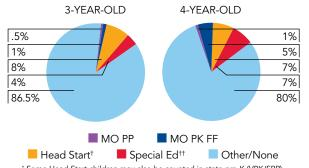
ACCESS R	ANKINGS	RESOURCI	E RANKINGS	TOTAL
4-YEAR-OLDS	3-YEAR-OLDS	STATE SPENDING	ALL REPORTED SPENDING	BENCHMARKS MET
39	26	37	41	5.9

#### MISSOURI PRESCHOOL PROGRAM

#### ACCESS

Total state pre-K enrollment	1,330
School districts that offer state program	9%
Income requirement No income r	equirement
Minimum hours of operation	3 hours/day
Operating schedule School/academic year or ca	alendar year

#### PERCENT OF POPULATION ENROLLED IN PUBLIC ECE



 $^\dagger$  Some Head Start children may also be counted in state pre-K (VPK/SRP).  $^{\dagger\dagger}$  Estimates children in special education not also enrolled in state pre-K or Head Start.

REQUIREMENT

9

#### **QUALITY STANDARDS CHECKLIST**

POLICY	MO PP REQUIREMENT	BENCHMARK	MEETS BENCHMARK?
Early learning & development standards	Comprehensive, aligned, supported, culturally sensitive	Comprehensive, aligned, supported, culturally sensitive	
Curriculum supports	Approval process & supports	Approval process & supports	$\checkmark$
Teacher degree	ВА	ВА	
Teacher specialized training	ECE, CD, ECE SpEd	Specializing in pre-K	$\checkmark$
Assistant teacher degree	CDA, AA in Child Care/Education, or 60 college hours (min. of 3 college hours in ECE)	CDA or equivalent	
Staff professional development	22 hours/year; PD plans; Coaching	For teachers & assistants: At least 15 hours/year; individual PD plans; coaching	
Maximum class size	20 (3- & 4-year-olds)	20 or lower	
Staff-child ratio	1:10 (3- & 4-year-olds)	1:10 or better	$\checkmark$
Screening & referral	Vision, hearing, health & more	Vision, hearing & health screenings; & referral	
Continuous quality improvement system	Structured classroom observations; Data used for program improvement	Structured classroom observations; data used for program improvement	

For more information about the benchmarks, see the Executive Summary and Roadmap to State Profile Pages.

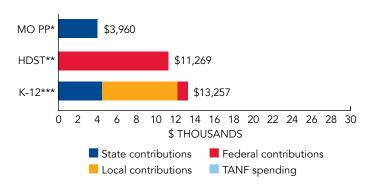
#### RESOURCES

\$5,266,964
No
\$3,960
\$3,960

 Pre-K programs may receive additional funds from federal or local sources that are not included in this figure.

\*\* Head Start per-child spending includes funding only for 3- and 4-year-olds.

\*\*\* K-12 expenditures include capital spending as well as current operating expenditures.



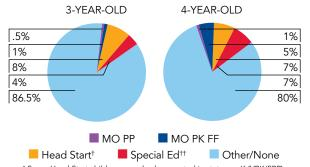
SPENDING PER CHILD ENROLLED

#### **MISSOURI PRE-K FOUNDATION FORMULA**

#### ACCESS

Total state pre-K enrollment 4,458
School districts that offer state program13%; 21% charter schools
Income requirement
Minimum hours of operation Determined locally
Operating schedule School or academic year

#### PERCENT OF POPULATION ENROLLED IN PUBLIC ECE



<sup>†</sup> Some Head Start children may also be counted in state pre-K (VPK/SRP). <sup>††</sup> Estimates children in special education not also enrolled in state pre-K or Head Start.

#### QUALITY STANDARDS CHECKLIST

POLICY	MO FF REQUIREMENT	BENCHMARK	REQUIREMENT MEETS BENCHMARK?
Early learning & development standards	Comprehensive, aligned, supported, culturally sensitive	Comprehensive, aligned, supported, culturally sensitive	
Curriculum supports	Approval process & supports	Approval process & supports	
Teacher degree	ВА	ВА	
Teacher specialized training	ECE, ECE SpEd	Specializing in pre-K	
Assistant teacher degree	CDA, AA in Child Care/Education, or 60 college hours (min. of 3 college hours in ECE)	CDA or equivalent	
Staff professional development	30 hours/year (years 1-4, teachers only); PD plans and Coaching (some teachers only)	For teachers & assistants: At least 15 hours/year; individual PD plans; coaching	
Maximum class size	No limit (3- & 4-year-olds)	20 or lower	
Staff-child ratio	1:10 (3- & 4-year-olds)	1:10 or better	$\checkmark$
Screening & referral	None	Vision, hearing & health screenings; & referral	
Continuous quality improvement system	None	Structured classroom observations; data used for program improvement	

For more information about the benchmarks, see the Executive Summary and Roadmap to State Profile Pages.

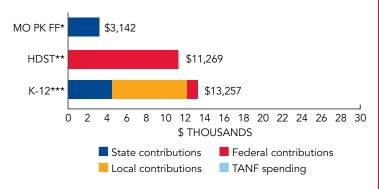
#### RESOURCES

Total state pre-K spending	\$14,007,603
Local match required?	No
State spending per child enrolled	\$3,142
All reported spending per child enrolled*	\$3,142

 Pre-K programs may receive additional funds from federal or local sources that are not included in this figure.

\*\* Head Start per-child spending includes funding only for 3- and 4-year-olds.

\*\*\* K-12 expenditures include capital spending as well as current operating expenditures.

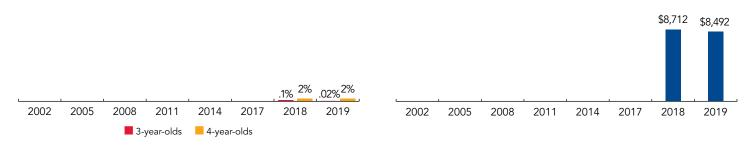


SPENDING PER CHILD ENROLLED

### Montana

#### PERCENT OF STATE POPULATION ENROLLED

#### STATE SPENDING PER CHILD ENROLLED (2019 DOLLARS)



#### **OVERVIEW**

The Montana STARS Preschool Pilot Program enrolled 340 children in 2018-2019, an increase of 34 children from the prior year. State funding totaled \$2,887,242, up \$221,278 (8%), adjusted for inflation, since last year. State spending per child equaled \$8,492 in 2018-2019, down \$220 from 2017-2018, adjusted for inflation. Montana met 6 of 10 quality standards benchmarks.

#### WHAT'S NEW

In April 2017, Governor Steve Bullock signed HB 639 authorizing the Montana STARS Preschool Pilot program. The 2018-2019 program year was the final year for implementation of the \$6 million STARS Preschool Pilot, which was Montana's first state-funded preschool effort. In his proposed 2019-2020 budget, Governor Bullock included a request for \$30 million to build on the success of the Pilot program, but the Montana State Legislature did not fund the request. As a result, Montana will not have a state-funded preschool program after the 2018-19 school year.

#### BACKGROUND

The STARS Preschool Pilot served children across 11 counties in public schools, Head Start programs, family child care providers and private preschools providing a full-day program. Programs were encouraged to enroll a minimum of 25% high needs students including, but not limited to: children who are low income; children receiving services from IDEA Part B or Part C; children who are engaged in mental health services and supports; children who are enrolled Tribal Members; and children who are homeless or at risk of becoming homeless.

Teachers in both public and private settings are required to hold a bachelor's degree, and assistant teachers must have at least two years of study in higher education, or an associate's degree in a related field. In addition to on-going teacher coaching, all classrooms are observed at least annually to ensure program quality. The state also provides professional development in the implementation of Montana's Early Learning Standards.

The Best Beginnings STARS to Quality Program is Montana's voluntary quality rating improvement system (QRIS), aligning quality indicators with support and incentives for early childhood programs and early childhood professionals. Licensed preschool programs can participate in the QRIS and earn up to five stars, indicating the level of quality. All private providers participating in STARS Preschool must achieve a level of at least 3 on Montana's QRIS.

Montana has taken advantage of recent federal grant opportunities to support preschool programs. In 2018-2019, over 1,300 children were provided with new or enhanced preschool slots under the state's federal Preschool Development Grant (PDG). Also, in 2017, Montana received another competitive federal grant through the Striving Readers Comprehensive Literacy Program to support literacy skills among disadvantaged children, and earmarked 15% of grant funding for preschool programs.

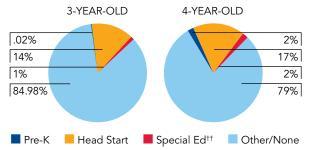
ACCESS RANKINGS		RESOURC	RESOURCE RANKINGS		TOTAL
4-YEAR-OLDS	3-YEAR-OLDS	STATE SPENDING	ALL REPORTED SPENDING		BENCHMARKS MET
45	32	6	6		6

#### MONTANA STARS PRESCHOOL PILOT PROGRAM

#### ACCESS

Total state pre-K enrollment
School districts that offer state program
Income requirement No income requirement
Minimum hours of operation 5.5 hours/day
Operating scheduleSchool or academic year
Special education enrollment, ages 3 and 4 894
Federally funded Head Start enrollment, ages 3 and 4
State-funded Head Start enrollment, ages 3 and 40

#### PERCENT OF POPULATION ENROLLED IN PUBLIC ECE



<sup>++</sup> Estimates children in special education not also enrolled in state pre-K or Head Start.

POLICY	MT PRE-K REQUIREMENT	BENCHMARK	REQUIREMENT MEETS BENCHMARK?
Early learning & development standards	Comprehensive, aligned with other state standards, supported, culturally sensitive	Comprehensive, aligned, supported, culturally sensitive	
Curriculum supports	Approval process & supports	Approval process & supports	$\checkmark$
Teacher degree	ВА	ВА	
Teacher specialized training	P–3 (public); ECE (nonpublic)	Specializing in pre-K	$\checkmark$
Assistant teacher degree	HSD	CDA or equivalent	
Staff professional development	24 hours/year; Coaching	For teachers & assistants: At least 15 hours/year; individual PD plans; coaching	
Maximum class size	18 (4-year-olds)	20 or lower	
Staff-child ratio	1:10 (4-year-olds)	1:10 or better	$\checkmark$
Screening & referral	Immunizations, behavioral, developmental; Referrals not required	Vision, hearing & health screenings; & referral	
Continuous quality improvement system	Structured classroom observations; Data used for program improvement	Structured classroom observations; data used for program improvement	

For more information about the benchmarks, see the Executive Summary and Roadmap to State Profile Pages.

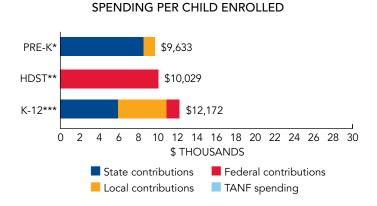
#### RESOURCES

Total state pre-K spending	\$2,887,242
Local match required?	Yes
State Head Start spending	\$0
State spending per child enrolled	\$8,492
All reported spending per child enrolled*	\$9,633

 Pre-K programs may receive additional funds from federal or local sources that are not included in this figure.

\*\* Head Start per-child spending includes funding only for 3- and 4-year-olds.

\*\*\* K-12 expenditures include capital spending as well as current operating expenditures.



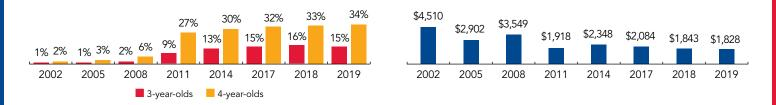
6

#### QUALITY STANDARDS CHECKLIST

### Nebraska

#### PERCENT OF STATE POPULATION ENROLLED

#### STATE SPENDING PER CHILD ENROLLED (2019 DOLLARS)



#### **OVERVIEW**

Nebraska preschool enrolled 13,957 children in 2018-2019, an increase of 19 children from the prior year. State funding totaled \$25,506,522, down \$177,195 (1%), adjusted for inflation, since last year. State spending per child equaled \$1,828 in 2018-2019, down \$15 from 2017-2018, adjusted for inflation. Nebraska met 8 of 10 quality standards benchmarks.

#### WHAT'S NEW

Funding for the Nebraska Early Childhood Education Program was reduced by four percent in 2018-2019. Legislation was introduced to waive teacher certification for lead teachers. This waiver is in process, but has not yet been signed by the Governor. In 2018, the Nebraska Department of Education was awarded a Preschool Development Grant Birth through Five award of over \$600,000 to support a comprehensive needs assessment and strategic planning for the state's early childhood programs and services.

#### BACKGROUND

The Nebraska Early Childhood Education Program began as a pilot program in 1992 and expanded in 2001, providing preschool education for children ages three to five. Direct financial support is available on a competitive basis for public schools and education service units that partner with child care centers, Head Start agencies and/or human services agencies. Grantees are required to match 100% of the funding with local and/or federal sources.

At least 70% of the children in the program must have at least one of the following risk factors: disability or developmental delay, living in a home in which English is not the primary language, eligibility for free or reduced-price lunch (185% FPL), having teen parents or parents who have not completed high school, or having been born prematurely or with a low birth weight. The program seeks to serve children of diverse social and economic characteristics.

Most programs operate 3.5 to 4 hours per day, four or five days per week and must operate for a minimum of 12 hours per week during the school year. All teachers in the Nebraska Early Childhood Education Program are required to have at least a bachelor's degree and training in early childhood education. The program monitors child, program, and family outcomes annually.

While the Early Childhood Education Grant Program has expanded, many districts and education service units fund their early childhood programs without the use of grants, yet follow the same regulations as the grant program.

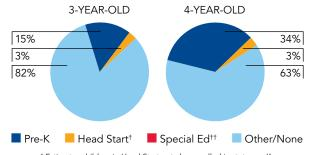


#### NEBRASKA EARLY CHILDHOOD EDUCATION PROGRAM

#### ACCESS

Total state pre-K enrollment	13,957
School districts that offer state program	90%
Income requirement1	185% FPL
Minimum hours of operation12 ho	ours/week
Operating scheduleSchool or acade	emic year
Special education enrollment, ages 3 and 4	3,775
Federally funded Head Start enrollment, ages 3 and 4	3,519
State-funded Head Start enrollment, ages 3 and 4	0

#### PERCENT OF POPULATION ENROLLED IN PUBLIC ECE



<sup>†</sup> Estimates children in Head Start not also enrolled in state pre-K. <sup>††</sup> Estimates children in special education not also enrolled in state pre-K or Head Start.

POLICY	NE PRE-K REQUIREMENT	BENCHMARK	REQUIREMENT MEETS BENCHMARK?
Early learning & development standards	Comprehensive, aligned, supported, culturally sensitive	Comprehensive, aligned, supported, culturally sensitive	
Curriculum supports	Approval process & supports	Approval process & supports	
Teacher degree	ВА	ВА	
Teacher specialized training	ECE, ECE SpEd	Specializing in pre-K	$\checkmark$
Assistant teacher degree	6 ECE credits by end of 1st year; 12 ECE credits by end of 2nd year	CDA or equivalent	
Staff professional development	12 hours/year; PD plans; Coaching based on QRIS or Pyramid model	For teachers & assistants: At least 15 hours/year; individual PD plans; coaching	
Maximum class size	20 (3- & 4-year-olds)	20 or lower	
Staff-child ratio	1:10 (3- & 4-year-olds)	1:10 or better	
Screening & referral	Determined locally	Vision, hearing & health screenings; & referral	
Continuous quality improvement system	Structured classroom observations; Data used for program improvement	Structured classroom observations; data used for program improvement	

For more information about the benchmarks, see the Executive Summary and Roadmap to State Profile Pages.

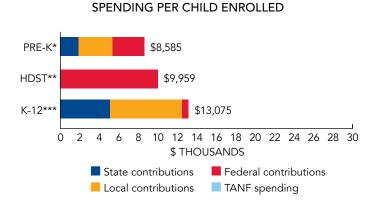
#### RESOURCES

Total state pre-K spending	\$25,506,522
Local match required?	Yes
State Head Start spending	\$0
State spending per child enrolled	\$1,828
All reported spending per child enrolled*	\$8,585

 Pre-K programs may receive additional funds from federal or local sources that are not included in this figure.

\*\* Head Start per-child spending includes funding only for 3- and 4-year-olds.

\*\*\* K-12 expenditures include capital spending as well as current operating expenditures.



8

### QUALITY STANDARDS CHECKLIST

### Nevada

#### PERCENT OF STATE POPULATION ENROLLED

#### STATE SPENDING PER CHILD ENROLLED (2019 DOLLARS)



#### **OVERVIEW**

Nevada preschool enrolled 2,139 children in 2018-2019, a decrease of 32 children from the prior year. State funding totaled \$7,848,995, down \$1,202,408 (13%), adjusted for inflation, since last year. An additional \$6,765,180 in federal PDG funding supported the program. State spending per child equaled \$3,669 in 2018-2019, down \$500 from 2017-2018, adjusted for inflation. Nevada met 7 of 10 quality standards benchmarks.

#### WHAT'S NEW

The Nevada Department of Education was awarded a Preschool Development Grant Birth through Five award in 2018 for \$606,515. This funding resulted in the completion of a comprehensive needs assessment and three work groups focused on aligning standards across learning, workforce and program standards which were facilitated by SRI. Beginning in 2019-2020, pre-K funds will no longer be awarded through competitive grants but rather be distributed to existing school districts or programs through formula funding based on number of children and families served who are at 200% poverty.

#### BACKGROUND

The Nevada Ready! State Pre-K (formerly known as the Nevada State Pre-Kindergarten Program) began in 2001. Programs operate in both community-based organizations and school districts. During 2018-2019, nearly 75% of enrolled children were served in programs operated by their local school districts, with 59% of school districts providing Nevada Ready! State PreK funded programs or classrooms. The Office of Early Learning and Development (OELD) within the Nevada Department of Education (NDE) is responsible for administering multiple early childhood state and federal funding sources including State Pre-K and the Preschool Development Grant (PDG).

Funding is awarded through competitive grant applications and is based on community need. Enrollment preference is given to 4and 5-year-olds that are not eligible to attend kindergarten the following year. Districts and programs determine eligibility based on highest need. Children from low-income families, those who are homeless, English Language Learners, or children receiving special education services also are a priority for enrollment. There was no set income requirement for Nevada State Pre-Kindergarten program eligibility, but as the program transfers to Nevada Ready! State Pre-K, program eligibility is set at 200% of FPL based on previous PDG requirements.

Nevada used its federal Preschool Development Grant to expand pre-K to a full-day for the 2,139 children enrolled in Nevada Ready! Pre-K in 2018-2019. An additional 1,380 children were served with PDG funds, but not enrolled in the Nevada State Pre-K. Programs that receive PDG funding are required to participate in the state's QRIS system.

ACCESS RANKINGS		RESOURCE RANKINGS		TOTAL
4-YEAR-OLDS	3-YEAR-OLDS	STATE SPENDING	ALL REPORTED SPENDING	BENCHMARKS MET
40	None Served	32	22	7

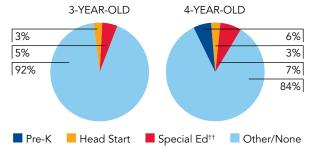
#### **NEVADA READY! STATE PRE-K**

**QUALITY STANDARDS CHECKLIST** 

#### ACCESS

Total state pre-K enrollment 2,139
School districts that offer state program
Income requirement No income requirement
Minimum hours of operation
Operating schedule Determined locally
Special education enrollment, ages 3 and 4 4,722
Federally funded Head Start enrollment, ages 3 and 4 2,446
State-funded Head Start enrollment, ages 3 and 40

#### PERCENT OF POPULATION ENROLLED IN PUBLIC ECE



<sup>++</sup> Estimates children in special education not also enrolled in state pre-K or Head Start.

DECUIDEMENT

7

POLICY	NV PRE-K REQUIREMENT	BENCHMARK	REQUIREMENT MEETS BENCHMARK?
Early learning & development standards	Comprehensive, aligned, supported, culturally sensitive	Comprehensive, aligned, supported, culturally sensitive	
Curriculum supports	Approval process & supports	Approval process & supports	
Teacher degree	ВА	ВА	
Teacher specialized training	ECE	Specializing in pre-K	$\checkmark$
Assistant teacher degree	HSD	CDA or equivalent	
Staff professional development	6 credit hours/5 years	For teachers & assistants: At least 15 hours/year; individual PD plans; coaching	
Maximum class size	16 (3-year-olds); 20 (4-year-olds)	20 or lower	
Staff-child ratio	1:8 (3-year-olds); 1:10 (4-year-olds)	1:10 or better	$\checkmark$
Screening & referral	Screenings determined locally; Referrals	Vision, hearing & health screenings; & referral	
Continuous quality improvement system	Structured classroom observations; Data used for program improvement	Structured classroom observations; data used for program improvement	

For more information about the benchmarks, see the Executive Summary and Roadmap to State Profile Pages.

#### RESOURCES

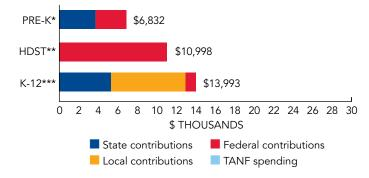
Total state pre-K spending	\$7,848,995
Local match required?	No
State Head Start spending	\$0
State spending per child enrolled	\$3,669
All reported spending per child enrolled*	\$6,832

 Pre-K programs may receive additional funds from federal or local sources that are not included in this figure.

\*\* Head Start per-child spending includes funding only for 3- and 4-year-olds.

\*\*\* K-12 expenditures include capital spending as well as current operating expenditures.





New Hampshire

# NO PROGRAM

New Hampshire does not have a state-funded pre-K program, as defined in this report. However, the state provides support for early childhood education through other means. The Department of Health and Human Services (DHHS) licenses early childhood programs and administers preschool scholarships through its child-care assistance program for low-income families. The Department of Education (DOE) oversees early childhood special education programming and progress monitoring of IDEA Part B funded preschool programs. New Hampshire school districts also use Title I funds and local funds to implement voluntary preschool programs in public schools which provides pre-K to approximately 25% of 4-year-olds in New Hampshire.

DOE issues both early childhood education and early childhood special education teacher licensure endorsements for nursery through grade three. The New Hampshire Early Childhood and After School Professional Development System at the New Hampshire DHHS Child Development Bureau offers voluntary endorsements and credentials for professionals serving young children and their families.

The New Hampshire Early Learning Guidelines were introduced in 2005 and address development and learning for children birth through age 5. The guidelines cover multiple domains including approaches to learning, communication and literacy development, social and emotional development, physical development, creative expression and aesthetic development, and health and safety. The guidelines are aligned with New Hampshire's academic standards, as well as New Hampshire Kindergarten Readiness Indicators. The state's new Early Learning Standards, released in 2015, align with the New Hampshire College and Career Ready Standards, by expanding to include emergent literacy, early numeracy, and science and social studies.

The Child Development Bureau within the Department of Health and Human Services administers New Hampshire's Quality Rating and Improvement System. Categories of standards in a proposed revision to the QRIS include: Curriculum, Environment, and Assessment; Engaging Families and Communities as Partners; Early Childhood Administrator and Educator Qualifications; and Measured Standards of Environmental Quality and Teacher-Child Interactions using the Environmental Rating Scale (ERS) and Classroom Assessment Scoring System (CLASS), respectively.

New Hampshire was awarded a 3-year, \$26.8 million Preschool Development Grant Birth through Five (PDG B–5). This funding provides the New Hampshire with the opportunity to build an early childhood care and education (ECCE) system that supports New Hampshire's vision that all families are afforded comprehensive and responsive supports, so they are healthy, learning, and thriving now and in the future. Governor Christopher Sununu's new Executive Order 2020-03 established the Council for Thriving Children which shall constitute the State's advisory council on early childhood care and education and be led by the Department of Education and the Department of Health and Human Services.

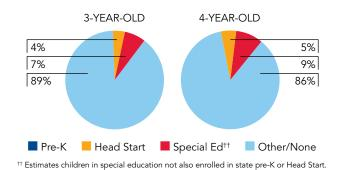


#### **NEW HAMPSHIRE**

#### ACCESS

Total state pre-K enrollment	0
School districts that offer state program	NA
Income requirement	NA
Minimum hours of operation	NA
Operating schedule	NA
Special education enrollment, ages 3 and 4	2,274
Federally funded Head Start enrollment, ages 3 and 4	1,178
State-funded Head Start enrollment, ages 3 and 4	0

#### PERCENT OF POPULATION ENROLLED IN PUBLIC ECE



**QUALITY STANDARDS CHECKLIST** 

# NO PROGRAM

#### RESOURCES

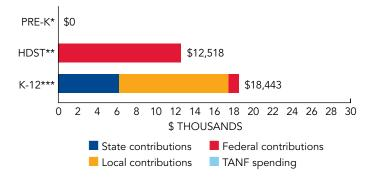
Total state pre-K spending	\$O
Local match required?N	A
State Head Start spending	\$0
State spending per child enrolled	\$0
All reported spending per child enrolled*	\$0

 Pre-K programs may receive additional funds from federal or local sources that are not included in this figure.

\*\* Head Start per-child spending includes funding only for 3- and 4-year-olds.

\*\*\* K-12 expenditures include capital spending as well as current operating expenditures.

#### SPENDING PER CHILD ENROLLED



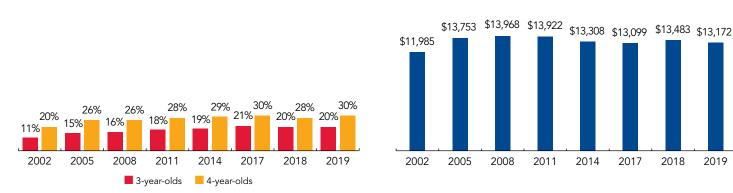
### New Jersey

PERCENT OF STATE POPULATION ENROLLED

#### STATE SPENDING PER CHILD ENROLLED (2019 DOLLARS)

2018

2019



#### **OVERVIEW**

New Jersey preschool programs enrolled 52,553 children in 2018-2019, an increase of 1,869 children from the prior year. State funding totaled \$692,241,537, up \$8,856,569 (1%), adjusted for inflation, since last year. State spending per child equaled \$13,172 in 2018-2019, down \$311 from 2017-2018, adjusted for inflation. New Jersey met an average of 8 of 10 guality standards benchmarks.

#### WHAT'S NEW

For the second year in a row, Governor Murphy allocated an additional \$50 million for preschool expansion in the 2018-2019 school year. The NJ Department of Education (DOE) led a competitive application process to award school districts with this additional funding to serve more children in high-quality, full-day preschool programs. Additional funding was also allocated to maintain the prior year expansion and provide a cost of living increase for all other existing preschool slots. Also in 2019, the New Jersey Department of Children and Families received an \$11,178,750 renewal award under the Preschool Development Grant Birth through Five.

#### BACKGROUND

New Jersey funds three preschool programs. The largest and most intensive of the programs, formerly known as the Abbott Preschool Program, served 46,419 children in 112 of the state's poorest school districts during the 2018-2019 school year. These numbers include districts approved during the past three years to expand their preschool programs under the state's preschool expansion initiative. The NJ DOE funds eligible districts to provide a full-day program to all 3- and 4-year-olds who live in those districts and choose to enroll. Private child-care centers or Head Start programs that meet state standards may contract with districts to deliver services.

The Non-Abbott Early Childhood Program Aid (ECPA) program operates in districts where 20% to 40% of children met the criteria for free or reduced-price lunch when the program was established in the late 1990's. New Jersey's third program, formerly known as the Early Launch to Learning Initiative (ELLI), was established in 2004 as part of an effort to expand access to high-guality pre-K education to all 4-year-olds in low-income households across the state. There is some overlap between districts in the ECPA and ELLI program, and some of these districts have recently elected to expand their programs in line with the former Abbott program.

As the original federal PDG initiative phases out, New Jersey intends to use state funding to support grant slots, including in the three districts outside of New Jersey's state-funded programs participating in the PDG. Almost 2,000 children were served in enhanced and expanded PDG slots during the 2018-19 school year.

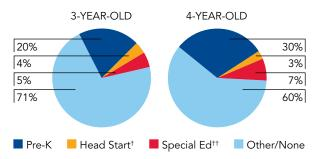
New Jersey's overall support for state-funded preschool, including enrollment and funding for Abbott, ECPA, and ELLI, is depicted in the first two pages of this state profile. The third page focuses solely on Abbott, the fourth page provides information on ECPA, and the fifth on ELLI.

#### NEW JERSEY STATE OVERVIEW

#### ACCESS

Total state pre-K enrollment
Special education enrollment, ages 3 and 4 13,376
Federally funded Head Start enrollment, ages 3 and 4 11,940
State-funded Head Start enrollment, ages 3 and 40

#### PERCENT OF POPULATION ENROLLED IN PUBLIC ECE

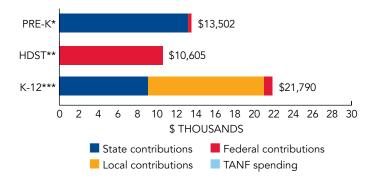


<sup>†</sup> Estimates children in Head Start not also enrolled in state pre-K. <sup>††</sup> Estimates children in special education not also enrolled in state pre-K or Head Start.

#### RESOURCES

Total state pre-K spending	\$692,241,537
State Head Start spending	\$0
State spending per child enrolled	\$13,172
All reported spending per child enrolled*	\$13,502

#### SPENDING PER CHILD ENROLLED



 Pre-K programs may receive additional funds from federal or local sources that are not included in this figure.

\*\* Head Start per-child spending includes funding only for 3- and 4-year-olds.

\*\*\* K-12 expenditures include capital spending as well as current operating expenditures.

ACCESS R	ANKINGS	RESOURCI	E RANKINGS	TOTAL
4-YEAR-OLDS	3-YEAR-OLDS	STATE SPENDING	ALL REPORTED SPENDING	BENCHMARKS MET
23	4	a	a	8

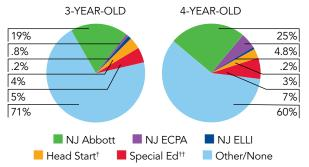
#### NEW JERSEY FORMER ABBOTT PRESCHOOL PROGRAM

#### ACCESS

Total state pre-K enrollment	
School districts that offer state program.	
Income requirement	No income requirement
Minimum hours of operation	6 hours/day; 5 days/week
Operating schedule	School or academic year

**QUALITY STANDARDS CHECKLIST** 

#### PERCENT OF POPULATION ENROLLED IN PUBLIC ECE



<sup>†</sup> Estimates children in Head Start not also enrolled in state pre-K. <sup>††</sup> Estimates children in special education not also enrolled in state pre-K or Head Start.

Early learning & development standardsComprehensive, aligned, supported, culturally sensitiveICurriculum supportsApproval process & supportsApproval process & supportsITeacher degreeBABAITeacher specialized trainingECESpecializing in pre-KIAssistant teacher degreeHSDCDA or equivalentIStaff professional development100 hours/5 years; PD plans (teachers only); CoachingFor teachers & assistants: At least 15 hours/year; individual PD plans; coachingIMaximum class size15 (3- & 4-year-olds)20 or lowerIStaff-child ratio2:15 (3- & 4-year-olds)1:10 or betterIScreening & referralVision, hearing, health & moreVision, hearing & health screenings; & referralIContinuous quality improvement systemStructured classroom observations; Data used for program improvementStructured classroom observations; data used for program improvementI	POLICY	NJ ABBOTT REQUIREMENT	BENCHMARK	REQUIREMENT MEETS BENCHMARK?
Teacher degreeBABATeacher specialized trainingECESpecializing in pre-KAssistant teacher degreeHSDCDA or equivalentStaff professional development100 hours/5 years; PD plans (teachers only); CoachingFor teachers & assistants: At least 15 hours/year; individual PD plans; coachingMaximum class size15 (3- & 4-year-olds)20 or lowerIStaff-child ratio2:15 (3- & 4-year-olds)1:10 or betterIScreening & referralVision, hearing, health & moreVision, hearing & health screenings; & referralIContinuous qualityStructured classroom observations;Structured classroom observations;I				
Teacher specialized trainingECESpecializing in pre-KImage: Constraint in teacher degreeAssistant teacher degreeHSDCDA or equivalentImage: Constraint in teacher degreeStaff professional development100 hours/5 years; PD plans (teachers only); CoachingFor teachers & assistants: At least 15 hours/year; individual PD plans; coachingImage: Constraint in teastMaximum class size15 (3- & 4-year-olds)20 or lowerImage: Constraint in teastStaff-child ratio2:15 (3- & 4-year-olds)1:10 or betterImage: Constraint in teastScreening & referralVision, hearing, health & moreVision, hearing & health screenings; & referralImage: Constraint in teastContinuous qualityStructured classroom observations;Structured classroom observations;Structured classroom observations;	Curriculum supports	Approval process & supports	Approval process & supports	$\checkmark$
Assistant teacher degreeHSDCDA or equivalentIStaff professional development100 hours/5 years; PD plans (teachers only); CoachingFor teachers & assistants: At least 15 hours/year; individual PD plans; coachingIMaximum class size15 (3- & 4-year-olds)20 or lowerIStaff-child ratio2:15 (3- & 4-year-olds)1:10 or betterIScreening & referralVision, hearing, health & moreVision, hearing & health screenings; & referralIContinuous qualityStructured classroom observations;Structured classroom observations;I	Teacher degree	ВА	ВА	
Staff professional development100 hours/5 years; PD plans (teachers only); CoachingFor teachers & assistants: At least 15 hours/year; individual PD plans; coachingMaximum class size15 (3- & 4-year-olds)20 or lowerIStaff-child ratio2:15 (3- & 4-year-olds)1:10 or betterIScreening & referralVision, hearing, health & moreVision, hearing & health screenings; & referralIContinuous qualityStructured classroom observations;Structured classroom observations;I	Teacher specialized training	ECE	Specializing in pre-K	$\checkmark$
Staff professional development100 hours/5 years; PD plans (teachers only); Coaching15 hours/year; individual PD plans; coachingMaximum class size15 (3- & 4-year-olds)20 or lowerImage: CoachingMaximum class size15 (3- & 4-year-olds)1:10 or betterImage: CoachingStaff-child ratio2:15 (3- & 4-year-olds)1:10 or betterImage: CoachingScreening & referralVision, hearing, health & moreVision, hearing & health screenings; & referralImage: Continuous qualityContinuous qualityStructured classroom observations;Structured classroom observations;	Assistant teacher degree	HSD	CDA or equivalent	
Staff-child ratio       2:15 (3- & 4-year-olds)       1:10 or better       Image: Continuous quality         Screening & referral       Vision, hearing, health & more       Vision, hearing & health screenings; & referral       Image: Continuous quality       Structured classroom observations;       Structured classroom observations;       Image: Continuous quality			15 hours/year; individual PD plans;	
Screening & referral       Vision, hearing, health & more       Vision, hearing & health screenings; & referral         Continuous quality       Structured classroom observations;       Structured classroom observations;	Maximum class size	15 (3- & 4-year-olds)	20 or lower	
Screening & reterral     Vision, nearing, nearing	Staff-child ratio	2:15 (3- & 4-year-olds)	1:10 or better	$\checkmark$
	Screening & referral	Vision, hearing, health & more		
	1			

For more information about the benchmarks, see the Executive Summary and Roadmap to State Profile Pages.

#### RESOURCES

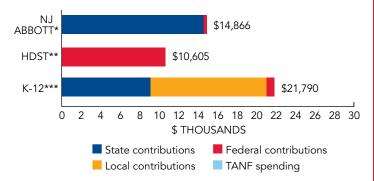
Total state pre-K spending	\$672,717,390
Local match required?	No
State spending per child enrolled	\$14,492
All reported spending per child enrolled*	\$14,866

 Pre-K programs may receive additional funds from federal or local sources that are not included in this figure.

\*\* Head Start per-child spending includes funding only for 3- and 4-year-olds.

\*\*\* K–12 expenditures include capital spending as well as current operating expenditures.

#### SPENDING PER CHILD ENROLLED

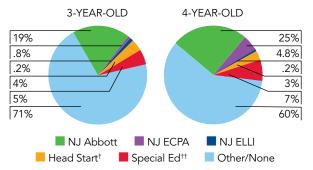


#### NEW JERSEY FORMER NON-ABBOTT EARLY CHILDHOOD PROGRAM AID (ECPA)

#### ACCESS

Total state pre-K enrollment	
School districts that offer state program	n22%
Income requirement	No income requirement
Minimum hours of operation	2.5 hours/day; 5 days/week
Operating schedule	School or academic year

#### PERCENT OF POPULATION ENROLLED IN PUBLIC ECE



<sup>†</sup> Estimates children in Head Start not also enrolled in state pre-K. <sup>††</sup> Estimates children in special education not also enrolled in state pre-K or Head Start.

POLICY	NJ ECPA REQUIREMENT	BENCHMARK	REQUIREMENT MEETS BENCHMARK?
Early learning & development standards	Comprehensive, aligned, supported, culturally sensitive	Comprehensive, aligned, supported, culturally sensitive	
Curriculum supports	Approval process & supports	Approval process & supports	$\checkmark$
Teacher degree	ВА	ВА	
Teacher specialized training	ECE	Specializing in pre-K	$\checkmark$
Assistant teacher degree	HSD	CDA or equivalent	
Staff professional development	100 hours/5 years; PD plans teachers only); Coaching	For teachers & assistants: At least 15 hours/year; individual PD plans; coaching	
Maximum class size	18 (3- & 4-year-olds)	20 or lower	
Staff-child ratio	1:9 (3- & 4-year-olds)	1:10 or better	$\checkmark$
Screening & referral	Vision, hearing, health & more	Vision, hearing & health screenings; & referral	
Continuous quality improvement system	Structured classroom observations; Data used for program improvement	Structured classroom observations; data used for program improvement	

For more information about the benchmarks, see the Executive Summary and Roadmap to State Profile Pages.

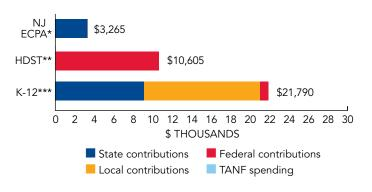
#### RESOURCES

Total state pre-K spending	\$18,953,447
Local match required?	No
State spending per child enrolled	\$3,265
All reported spending per child enrolled*	\$3,265

 Pre-K programs may receive additional funds from federal or local sources that are not included in this figure.

\*\* Head Start per-child spending includes funding only for 3- and 4-year-olds.

\*\*\* K-12 expenditures include capital spending as well as current operating expenditures.



#### QUALITY STANDARDS CHECKLIST

#### SPENDING PER CHILD ENROLLED

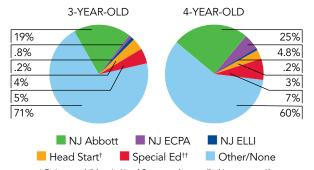
#### NEW JERSEY FORMER EARLY LAUNCH TO LEARNING INITIATIVE (ELLI)

#### ACCESS

Total state pre-K enrollment	29
School districts that offer state program	%
Income requirement185% FP	۲
Minimum hours of operation 2.5 hours/day; 5 days/wee	ek
Operating scheduleSchool or academic yea	ar

**QUALITY STANDARDS CHECKLIST** 

#### PERCENT OF POPULATION ENROLLED IN PUBLIC ECE



<sup>+</sup> Estimates children in Head Start not also enrolled in state pre-K. <sup>++</sup> Estimates children in special education not also enrolled in state pre-K or Head Start.

POLICY	NJ ELLI REQUIREMENT	BENCHMARK	REQUIREMENT MEETS BENCHMARK?
Early learning & development standards	Comprehensive, aligned, supported, culturally sensitive	Comprehensive, aligned, supported, culturally sensitive	
Curriculum supports	Approval process & supports	Approval process & supports	$\checkmark$
Teacher degree	ВА	ВА	
Teacher specialized training	ECE	Specializing in pre-K	$\checkmark$
Assistant teacher degree	HSD	CDA or equivalent	
Staff professional development	100 hours/5 years; PD plans (teachers only); Coaching	For teachers & assistants: At least 15 hours/year; individual PD plans; coaching	
Maximum class size	20 (4-year-olds)	20 or lower	
Staff-child ratio	1:10 (4-year-olds)	1:10 or better	$\checkmark$
Screening & referral	Vision, hearing, health & more	Vision, hearing & health screenings; & referral	
Continuous quality improvement system	Structured classroom observations; Data used for program improvement	Structured classroom observations; data used for program improvement	

For more information about the benchmarks, see the Executive Summary and Roadmap to State Profile Pages.

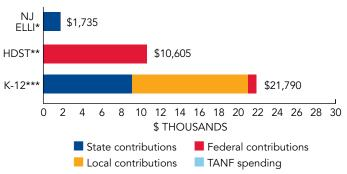
#### **RESOURCES**

Total state pre-K spending	\$570,700
Local match required?	Yes
State spending per child enrolled	\$1,735
All reported spending per child enrolled*	\$1,735

Pre-K programs may receive additional funds from federal or local sources that are not included in this figure.

\*\* Head Start per-child spending includes funding only for 3- and 4-year-olds.

\*\*\* K-12 expenditures include capital spending as well as current operating expenditures.

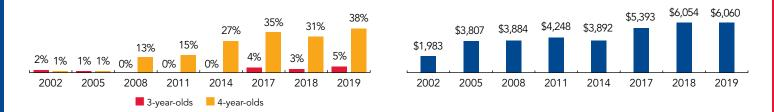


SPENDING PER CHILD ENROLLED

### New Mexico

PERCENT OF STATE POPULATION ENROLLED

#### STATE SPENDING PER CHILD ENROLLED (2019 DOLLARS)



#### **OVERVIEW**

New Mexico preschool enrolled 11,251 children in 2018-2019, an increase of 2,132 children from the prior year. State funding totaled \$50,584,800 and \$17,600,000 in TANF funds were also used to support program, up \$12,976,400 (24%), adjusted for inflation, since last year. State spending per child equaled \$6,060 in 2018-2019, up \$6 from 2017-2018, adjusted for inflation. New Mexico met 9 of 10 quality standards benchmarks.

#### WHAT'S NEW

During 2018-2019, the state appropriation for NM PreK increased. The New Mexico Public Education Department (PED) increased the number of school districts offering New Mexico PreK and CYFD served additional 3-year-olds and piloted mixed-age classes. There was also an increase in the percentage of children enrolled in School-Day or Extended-Day programs. In 2019, the Early Childhood Education and Care Department was created which establishes a cabinet-level new department with responsibility for all early childhood programs prenatal to age 5 (IDEA Part C, Family Infant Toddler Program for Early Intervention; Child Care Assistance; NM PreK; Early PreK, Home visiting, and the Head Start Collaboration Office). IDEA Part B (preschool) is not a part of the department, but will remain at PED and collaborate with ECECD. The ECECD officially takes responsibility for these programs on July 1, 2020.

#### BACKGROUND

New Mexico PreK (NM PreK) launched in the 2005-2006 school year with the enactment of the PreK Act of 2005. The program is jointly administered by the New Mexico PED and CYFD. PED is responsible for funding and monitoring NM PreK programs provided through school districts, and CYFD for programs operated by community-based organizations and other eligible providers. In the 2018-2019 school year, nearly 80% of school districts offered NM PreK.

NM PreK funding is awarded through a competitive grant process, with priority given to programs in communities with public elementary schools designated as Title I. Two-thirds of enrolled children at each program site must live in the attendance zone of a Title I elementary school, though eligibility is not determined by family income.

The number of hours and days per week vary by program, with a minimum of 450 hours per year. In 2014-2015, the legislature provided limited funding for an Extended-day PreK pilot to double the instructional hours to 900 per school year. In 2018-2019, almost 56% of all children enrolled were in School-day or Extended-day PreK. Some private or nonprofit facilities use Child Care Subsidy dollars for wraparound care to assist parents who qualify, or to offer reduced rates for private pay. PreK programs in public schools can extend the day using operational dollars or Title I funds.

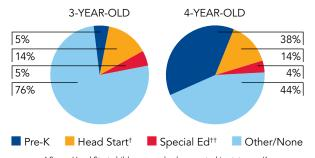


#### NEW MEXICO PREK (4s) NM EARLY PREK (3s)

#### ACCESS

Total state pre-K enrollment 11,251
School districts that offer state program79%
Income requirement No income requirement
Minimum hours of operation 2.5 hours/day
Operating schedule Determined locally
Special education enrollment, ages 3 and 4 3,906
Federally funded Head Start enrollment, ages 3 and 47,427
State-funded Head Start enrollment, ages 3 and 40

#### PERCENT OF POPULATION ENROLLED IN PUBLIC ECE



 $^{\scriptscriptstyle \dagger}$  Some Head Start children may also be counted in state pre-K. <sup>++</sup> Estimates children in special education not also enrolled in state pre-K or Head Start.

POLICY	NM PRE-K REQUIREMENT	BENCHMARK	REQUIREMENT MEETS BENCHMARK?
Early learning & development standards	Comprehensive, aligned, supported, culturally sensitive	Comprehensive, aligned, supported, culturally sensitive	
Curriculum supports	Approval process & supports	Approval process & supports	$\checkmark$
Teacher degree	BA (public); HSD (nonpublic)	ВА	
Teacher specialized training	ECE	Specializing in pre-K	$\checkmark$
Assistant teacher degree	AA in ECE	CDA or equivalent	
Staff professional development	30 hours/year (public teachers); 24 hours/year (nonpublic teachers & all assistants); PD plans; Coaching	For teachers & assistants: At least 15 hours/year; individual PD plans; coaching	
Maximum class size	16 (3-year-olds); 20 (4-year-olds)	20 or lower	
Staff-child ratio	1:8 (3-year-olds); 1:10 (4-year-olds)	1:10 or better	$\checkmark$
Screening & referral	Vision, hearing, health & more	Vision, hearing & health screenings; & referral	
Continuous quality improvement system	Structured classroom observations; Data used for program improvement	Structured classroom observations; data used for program improvement	

For more information about the benchmarks, see the Executive Summary and Roadmap to State Profile Pages.

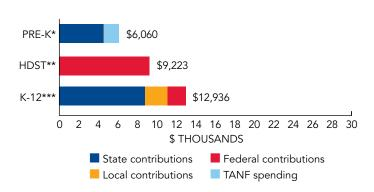
#### **RESOURCES**

Total state pre-K spending	\$68,184,800
Local match required?	No
State Head Start spending	\$0
State spending per child enrolled	\$6,060
All reported spending per child enrolled*	\$6,060

Pre-K programs may receive additional funds from federal or local sources that are not included in this figure.

\*\* Head Start per-child spending includes funding only for 3- and 4-year-olds.

\*\*\* K-12 expenditures include capital spending as well as current operating expenditures.



SPENDING PER CHILD ENROLLED

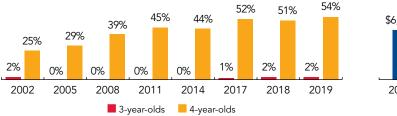
Q

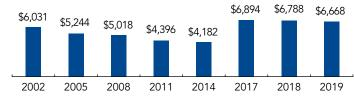
**QUALITY STANDARDS CHECKLIST** 

### New York

PERCENT OF STATE POPULATION ENROLLED

#### STATE SPENDING PER CHILD ENROLLED (2019 DOLLARS)





#### OVERVIEW

New York preschool enrolled 126,302 children in 2018-2019, an increase of 4,730 children from the prior year. State funding totaled \$842,225,288, up \$17,033,873 (2%), adjusted for inflation, since last year. State spending per child equaled \$6,668 in 2018-2019, down \$119 from 2017-2018, adjusted for inflation. New York met 7 of 10 quality standards benchmarks.

#### WHAT'S NEW

The New York State Office of Children and Families (CCF) was awarded a Preschool Development Grant Birth through Five renewal award in 2019 for \$13.4 million per year through 2022. New York State Education Department is one of the partners working with CCF to implement project activities of the grant which include a P–3 Summer Institute, kindergarten transition summits, early childhood leader mentoring, a statewide parent leadership conference, and expansion of the Talking is Teaching Campaign for families.

In 2017-2018, statutory budget language required all districts receiving state funds for pre-K to adopt approved quality indicators within two years, including, but not limited to, valid and reliable measures of environmental quality, the quality of teacher-student interactions, and child outcomes. To document districts' progress in implementing the approved quality indicators, the State Education Department (SED) implemented the NYS Pre-K Self-Assessment. Districts rate themselves as Implemented, In Process, or Not Implemented. For each area marked In Process or Not Implemented, districts develop Quality Improvement Action Plans to assess strengths and weakness in seven areas of program quality. SED staff review the plans and provide feedback to inform technical assistance and monitoring. In 2019, an additional \$15 million was appropriated to increase access to high quality pre-K services for 3- and 4-year-old children.

#### BACKGROUND

In 1998, New York State began its Universal Prekindergarten Program (UPK) with the goal of making prekindergarten education available to all 4-year-olds in the state, regardless of family income or other risk factors. In 2007, the Targeted Prekindergarten Program merged with UPK.

In the 2013-2014 school year, the state continued targeting its pre-K funding, launching the New York State Priority Prekindergarten Program (NYSPPK) offering competitive grants creating new full- and half-day slots for high-need children in low-income school districts and enabling districts to covert half-day slots to full-day. In 2014-2015, the Statewide Universal Full-Day Prekindergarten Program (SUFDPK) competitive grant for full-day pre-K was launched. Most of this funding (\$300 million) went to New York City, resulting in a dramatic boost in access to full-day pre-K slots for 4-year-olds; \$40 million was used to expand full-day programs in the rest of the state. Funding could be used to create additional full-day placements or to convert existing half-day slots to full-day.

In 2015-2016, the Expanded Prekindergarten for 3- and 4-Year-Old Students grant began, creating new slots for both 3- and 4-yearolds. New York also was awarded a 2014 federal Preschool Development Grant (PDG) supporting enrollment of additional low-income 4-year-olds in five school districts. In 2018-2019, nearly 78% of children were served in full-day programs.

The New York Board of Regents adopted revised comprehensive, multi-domain early learning standards in 2011 which are aligned with state K–3 standards, state college and career ready standards, and the New York State Common Core Learning Standards. New statewide P–12 Learning Standards for the Arts will be fully implemented in the 2018-2019 school year. In 2012, the state implemented a voluntary quality rating and improvement system (QRIS) called QUALITYstarsNY.

ACCESS RANKINGS		RESOURCE RANKINGS		TOTAL	
4-YEAR-OLDS	3-YEAR-OLDS	STATE SPENDING	ALL REPORTED SPENDING	BENCHMARKS MET	
9	25	13	21	7	

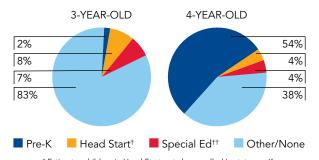
#### NEW YORK STATE ADMINISTERED PREKINDERGARTEN PROGRAM

#### ACCESS

Total state pre-K enrollment	126,302
School districts that offer state program	71%
Income requirement No inco	me requirement
Minimum hours of operation 2.5 hours/d	lay; 5 days/week
Operating scheduleSchool c	or academic year
Special education enrollment, ages 3 and 4	46,755
Federally funded Head Start enrollment, ages 3 and	d 4 36,863
State-funded Head Start enrollment, ages 3 and 4	0

**QUALITY STANDARDS CHECKLIST** 

#### PERCENT OF POPULATION ENROLLED IN PUBLIC ECE



<sup>†</sup> Estimates children in Head Start not also enrolled in state pre-K. <sup>††</sup> Estimates children in special education not also enrolled in state pre-K or Head Start.

POLICY	NY PRE-K REQUIREMENT	BENCHMARK	REQUIREMENT MEETS BENCHMARK?
Early learning & development standards	Comprehensive, aligned, supported, culturally sensitive	Comprehensive, aligned, supported, culturally sensitive	
Curriculum supports	Approval process & supports	Approval process & supports	$\checkmark$
Teacher degree	ВА	ВА	
Teacher specialized training	ECE, CD, ECE SpEd	Specializing in pre-K	$\checkmark$
Assistant teacher degree	Level I Teaching Assistant Certification (public); HSD (nonpublic)	CDA or equivalent	
Staff professional development	175 hours/5 years (teachers only)	For teachers & assistants: At least 15 hours/year; individual PD plans; coaching	
Maximum class size	20 (3- & 4-year-olds)	20 or lower	
Staff-child ratio	1:9 (3- & 4-year-olds)	1:10 or better	$\checkmark$
Screening & referral	Vision, hearing, health & more	Vision, hearing & health screenings; & referral	
Continuous quality improvement system	Structured classroom observations are determined locally	Structured classroom observations; data used for program improvement	

For more information about the benchmarks, see the Executive Summary and Roadmap to State Profile Pages.

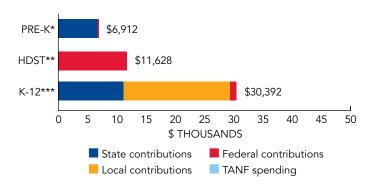
#### RESOURCES

Total state pre-K spending	\$842,225,288
Local match required?	No
State Head Start spending	\$0
State spending per child enrolled	\$6,668
All reported spending per child enrolled*	\$6,912

 Pre-K programs may receive additional funds from federal or local sources that are not included in this figure.

\*\* Head Start per-child spending includes funding only for 3- and 4-year-olds.

\*\*\* K-12 expenditures include capital spending as well as current operating expenditures.



#### SPENDING PER CHILD ENROLLED

### North Carolina

PERCENT OF STATE POPULATION ENROLLED

#### STATE SPENDING PER CHILD ENROLLED (2019 DOLLARS)



#### OVERVIEW

North Carolina preschool enrolled 29,509 children in 2018-2019, an increase of 1,124 children from the prior year. State funding totaled \$ 99,145,854 and \$ 61,682,426 in TANF, up \$1,245,989 (1%), adjusted for inflation, since last year. State spending per child (including TANF) equaled \$5,450 in 2018-2019, down \$172 from 2017-2018, adjusted for inflation. North Carolina met 8 of 10 quality standards benchmarks.

#### WHAT'S NEW

During the 2019-2020 school year, \$9.35 million was allocated for expansion of the North Carolina Pre-Kindergarten Program (NC Pre-K). Additionally, the Division of Child Development and Early Education within the North Carolina Department of Health and Human Services was awarded a renewal Preschool Development Grant Birth through Five award in 2019 for \$40.2 million over three years (\$13.4 million each year). With this grant, North Carolina plans to provide family engagement activities, improve individualized transitions from preschool to kindergarten, expand access to early learning programs, and improve overall quality of early learning in the state. For more information about this award, click here.

#### BACKGROUND

North Carolina has provided state-funded pre-kindergarten education since 2001, originally via the More at Four Pre-Kindergarten Program. During the 2011-2012 school year, the program was renamed the North Carolina Pre-Kindergarten (NC Pre-K) Program and administrative control moved from the Department of Public Instruction to the Department of Health and Human Services.

NC Pre-K enrolls at-risk 4-year-olds from low-income families who have not participated in other early childhood programs. NC Pre-K programs are required to operate 6.5 hours per day for 36 weeks each year and serve as many eligible children as funding levels permit. To be eligible, children generally must be in a household with income at or below 75% of the state median income (SMI); but up to 20% of children may be in a household with a higher income if they have another designated risk factor. Risk factors include a developmental delay or identified disability, a chronic health condition, or limited English proficiency.

Funding for NC Pre-K includes state general appropriations and North Carolina Education Lottery receipts, federal funds, and a local contribution, with the majority of the funding coming from the state. NC Pre-K classrooms operate statewide in settings such as privately licensed Head Start programs, childcare centers, and public schools. All programs, whether in public or private settings, must earn high-quality ratings under the state child-care licensing system to participate in NC Pre-K and the state's subsidy system.

NC Pre-K sets a maximum class size of 18 4-year-olds and requires a staff-child ratio of 1:9. Lead teachers must have a bachelor's degree and a birth-through-kindergarten license. Classroom staff are required to use approved curricula and formative assessments aligned with the state's early learning standards. Staff conduct ongoing formative assessments to gather information about each child's growth and skill development, as well as to inform instruction.

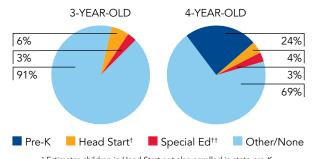
ACCESS RANKINGS		RESOURCE RANKINGS		TOTAL
4-YEAR-OLDS	3-YEAR-OLDS	STATE SPENDING	ALL REPORTED SPENDING	BENCHMARKS MET
27	None Served	20	9	8

#### NORTH CAROLINA PRE-KINDERGARTEN PROGRAM

#### ACCESS

Total state pre-K enrollment
School districts that offer state program100% (counties/parishes)
Income requirement
Minimum hours of operation 6.5 hours/day; 5 days/week
Operating scheduleSchool or academic year
Special education enrollment, ages 3 and 4 11,143
Federally funded Head Start enrollment, ages 3 and 4 16,476
State-funded Head Start enrollment, ages 3 and 40

#### PERCENT OF POPULATION ENROLLED IN PUBLIC ECE



<sup>†</sup> Estimates children in Head Start not also enrolled in state pre-K. <sup>††</sup> Estimates children in special education not also enrolled in state pre-K or Head Start.

POLICY	NC PRE-K REQUIREMENT	BENCHMARK	REQUIREMENT MEETS BENCHMARK?
Early learning & development standards	Comprehensive, aligned, supported, culturally sensitive	Comprehensive, aligned, supported, culturally sensitive	
Curriculum supports	Approval process & supports	Approval process & supports	$\checkmark$
Teacher degree	ВА	ВА	
Teacher specialized training	ECE or CD	Specializing in pre-K	$\checkmark$
Assistant teacher degree	HSD	CDA or equivalent	
Staff professional development	80 hours/5 years (teachers); 5 clock hours/year (assistant teachers); PD plans; Coaching	For teachers & assistants: At least 15 hours/year; individual PD plans; coaching	
Maximum class size	18 (4-year-olds)	20 or lower	
Staff-child ratio	1:9 (4-year-olds)	1:10 or better	$\checkmark$
Screening & referral	Vision, hearing, health & more	Vision, hearing & health screenings; & referral	
Continuous quality improvement system	Structured classroom observations; Data used for program improvement	Structured classroom observations; data used for program improvement	

For more information about the benchmarks, see the Executive Summary and Roadmap to State Profile Pages.

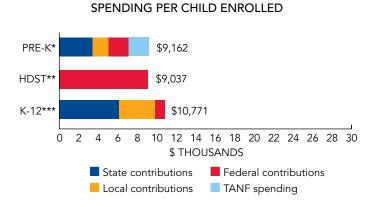
#### RESOURCES

Total state pre-K spending	\$160,828,280
Local match required?	Yes
State Head Start spending	\$0
State spending per child enrolled	\$5,450
All reported spending per child enrolled*	\$9,162

\* Pre-K programs may receive additional funds from federal or local sources that are not included in this figure.

\*\* Head Start per-child spending includes funding only for 3- and 4-year-olds.

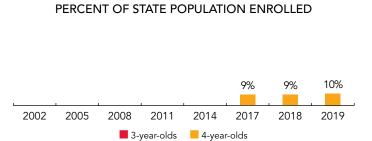
\*\*\* K-12 expenditures include capital spending as well as current operating expenditures.



8

### QUALITY STANDARDS CHECKLIST

### North Dakota



#### STATE SPENDING PER CHILD ENROLLED (2019 DOLLARS)

				\$531
-	2005			

#### **OVERVIEW**

North Dakota preschool enrolled 1,062 children in 2018-2019, an increase of 97 4-year-olds from the prior year. State funding totaled \$564,009, up \$13,172 (2%), adjusted for inflation, since last year. State spending per child equaled \$531 in 2018-2019, down \$40 from 2017-2018, adjusted for inflation. North Dakota met 2 of 10 quality standards benchmarks.

#### WHAT'S NEW

North Dakota's legislature provided \$3 million in Early Childhood Education Program Grants beginning in the 2017-2018 school year through a biennial appropriation to the state Department of Commerce. In 2018, the North Dakota Department of Public Instruction (NDDPI) was awarded \$2,275,771 under the Preschool Development Grant Birth through Five. With this funding, NDDPI has developed online professional development courses covering multiple domains of the State's Early Learning Standards, developed a foundation to support an Early Childhood Integrated Data System, and completed a comprehensive Needs Assessment & Strategic Plan to guide the State's efforts.

#### BACKGROUND

2018-2019 was the third year of North Dakota's Early Childhood Education Program. The program provides services in 49 districts for at least 400 hours over 32 weeks per year. All program providers are also required to incorporate at least 10 hours of research-based parent involvement activities. 4-year-old children who are eligible for free or reduced-price lunch are eligible for the program.

NDDPI has other early childhood education initiatives as well, including grant opportunities for educators and school districts. Early Childhood Continuing Education Grants of up to \$3,000 every two years enable lead and assistant teachers in pre-kindergarten, Head Start, and child care to enhance their credentials at North Dakota state colleges and universities.

The North Dakota Early Learning Standards Birth–Kindergarten, revised in 2018, are voluntary and cover multiple domains including social-emotional development, language development, physical well-being and motor development, approaches toward learning, and cognitive and general knowledge. The standards were aligned with the state's kindergarten standards and the Head Start Child Outcomes Framework. The state sponsors professional development aligned with these standards for early childhood professionals.

ACCESS	RANKINGS	RESOURCE RANKINGS TOT		TOTAL	
4-YEAR-OLDS	3-YEAR-OLDS	STATE SPENDING	ALL REPORTED SPENDING		BENCHMARKS MET
36	None Served	45	45		2

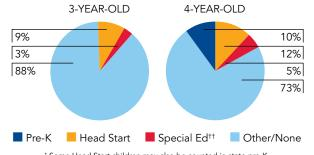
#### NORTH DAKOTA EARLY CHILDHOOD EDUCATION GRANT PROGRAM

#### ACCESS

Total state pre-K enrollment	
School districts that offer state program	
Income requirement	185% FPL
Minimum hours of operationDete	ermined locally
Operating scheduleSchool or	academic year
Special education enrollment, ages 3 and 4	1,403
Federally funded Head Start enrollment, ages 3 and 4	4 2,302
State-funded Head Start enrollment, ages 3 and 4	0

**QUALITY STANDARDS CHECKLIST** 

#### PERCENT OF POPULATION ENROLLED IN PUBLIC ECE



<sup>+</sup> Some Head Start children may also be counted in state pre-K. <sup>++</sup> Estimates children in special education not also enrolled in state pre-K or Head Start.

POLICY	ND PRE-K REQUIREMENT	BENCHMARK	REQUIREMENT MEETS BENCHMARK?
Early learning & development standards	Comprehensive, aligned, supported, culturally sensitive	Comprehensive, aligned, supported, culturally sensitive	
Curriculum supports	None	Approval process & supports	
Teacher degree	ВА	ВА	
Teacher specialized training	ECE, EE with K (public); CD, EE with K (nonpublic)	Specializing in pre-K	
Assistant teacher degree	HSD (public); None (nonpublic)	CDA or equivalent	
Staff professional development	PD hours vary by license; PD plans (public teachers only)	For teachers & assistants: At least 15 hours/year; individual PD plans; coaching	
Maximum class size	No limit (4-year-olds)	20 or lower	
Staff-child ratio	No limit (4-year-olds)	1:10 or better	
Screening & referral	None	Vision, hearing & health screenings; & referral	
Continuous quality improvement system	None	Structured classroom observations; data used for program improvement	

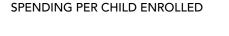
For more information about the benchmarks, see the Executive Summary and Roadmap to State Profile Pages.

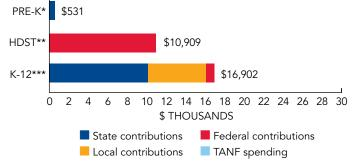
#### RESOURCES

Total state pre-K spending	\$564,009
Local match required?	No
State Head Start spending	\$0
State spending per child enrolled	\$531
All reported spending per child enrolled*	\$531

 Pre-K programs may receive additional funds from federal or local sources that are not included in this figure.

\*\*\* K-12 expenditures include capital spending as well as current operating expenditures.





<sup>\*\*</sup> Head Start per-child spending includes funding only for 3- and 4-year-olds.

### Ohio

#### PERCENT OF STATE POPULATION ENROLLED

#### STATE SPENDING PER CHILD ENROLLED (2019 DOLLARS)



#### **OVERVIEW**

Ohio preschool enrolled 17,870 children in 2018-2019, a decrease of 43 children from the prior year. State funding totaled \$71,480,000, down \$2,755,199 (4%), adjusted for inflation, since last year. State spending per child equaled \$4,000 in 2018-2019, down \$144 from 2017-2018, adjusted for inflation. Ohio met 5 of 10 quality standards benchmarks.

#### WHAT'S NEW

Ohio was awarded a Preschool Development Grant Birth through Five award in 2018 for nearly \$10.49 million that was used to increase quality across early childhood's mixed delivery system, including providing professional development opportunities, grants to complete CDAs, and mentoring programs.

#### BACKGROUND

The Ohio Public Preschool Program (PSP), established in 1990 following a four-year pilot program, strives to ensure children have access to quality programs through public preschool and publicly funded child care. All types of programs have access to both public preschool and child care funds. This report focuses on the Ohio Department of Education's publicly funded Early Childhood Education (ECE) program, excluding publicly funded child care and Head Start programs. In 2016-2017, grantees focused on serving as many 4-year-old children as possible, with a new policy that allowed 3-year-old children eligibility only if spots could not be filled by 4-year-old children by October 1.

Ohio is operating its publicly funded programs under common program and child standards, so a significant number of preschoolaged children receive services through a combination of these preschool programs, which are required to be highly rated. All Ohio ECE programs are required to be rated at 3 or more stars on the state's QRIS.

Program sites are monitored annually for quality via desk audits, internal monitoring materials, proposal of plans and documentation, along with annual licensing visits, classroom observations, and child assessments. Ohio began using an expanded tiered QRIS in 2013-2014 for all state programs, including public preschool and child care programs. Programs are required to submit annual documentation of meeting or exceeding standards, including annual classroom observations of quality and regular on-site visits.

ACCESS RANKINGS		RESOURCE RANKINGS		TOTAL
4-YEAR-OLDS	3-YEAR-OLDS	STATE SPENDING	ALL REPORTED SPENDING	BENCHMARKS MET
33	27	30	37	5

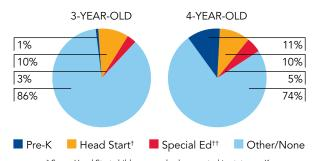
#### OHIO EARLY CHILDHOOD EDUCATION

**QUALITY STANDARDS CHECKLIST** 

#### ACCESS

Total state pre-K enrollment 17,870
School districts that offer state program60%
Income requirement
Minimum hours of operation 2.5 hours/day
Operating scheduleSchool or academic year
Special education enrollment, ages 3 and 4 15,766
Federally funded Head Start enrollment, ages 3 and 4 27,951
State-funded Head Start enrollment, ages 3 and 40

#### PERCENT OF POPULATION ENROLLED IN PUBLIC ECE



<sup>†</sup> Some Head Start children may also be counted in state pre-K. <sup>††</sup> Estimates children in special education not also enrolled in state pre-K or Head Start.

POLICY	OH PRE-K REQUIREMENT	BENCHMARK	REQUIREMENT MEETS BENCHMARK?
Early learning & development standards	Comprehensive, aligned, supported, culturally sensitive	Comprehensive, aligned, supported, culturally sensitive	
Curriculum supports	Approval process & supports	Approval process & supports	$\checkmark$
Teacher degree	AA	ВА	
Teacher specialized training	ECE, CD, ECE SpEd (public); ECE, CD (nonpublic)	Specializing in pre-K	
Assistant teacher degree	HSD	CDA or equivalent	
Staff professional development	20 hours/2 years; PD plans	For teachers & assistants: At least 15 hours/year; individual PD plans; coaching	
Maximum class size	24 (3-year-olds); 28 (4-year-olds)	20 or lower	
Staff-child ratio	1:12 (3-year-olds); 1:14 (4-year-olds)	1:10 or better	
Screening & referral	Vision, hearing, health & more	Vision, hearing & health screenings; & referral	
Continuous quality improvement system	Structured classroom observations; Data used for program improvement	Structured classroom observations; data used for program improvement	

For more information about the benchmarks, see the Executive Summary and Roadmap to State Profile Pages.

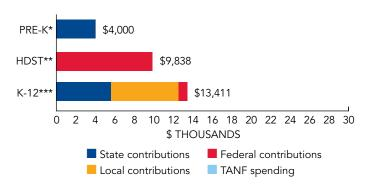
#### RESOURCES

Total state pre-K spending	\$71,480,000
Local match required?	No
State Head Start spending	\$0
State spending per child enrolled	\$4,000
All reported spending per child enrolled*	\$4,000

\* Pre-K programs may receive additional funds from federal or local sources that are not included in this figure.

\*\* Head Start per-child spending includes funding only for 3- and 4-year-olds.

\*\*\* K-12 expenditures include capital spending as well as current operating expenditures.

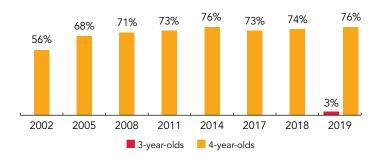


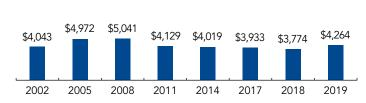
#### SPENDING PER CHILD ENROLLED

### Oklahoma

PERCENT OF STATE POPULATION ENROLLED

#### STATE SPENDING PER CHILD ENROLLED (2019 DOLLARS)





#### OVERVIEW

Oklahoma preschool enrolled 42,606 preschoolers in 2018-2019, an increase of 2,799 from the prior year. State funding totaled \$181,685,479, up \$31,460,481 (21%), adjusted for inflation, since last year. State spending per child equaled \$4,264 in 2018- 2019, up \$490 from 2017-2018, adjusted for inflation. Oklahoma met 9 of 10 quality standards benchmarks.

#### WHAT'S NEW

House Bill 2765 and Senate Bill 1048, enacted and signed into law during the 2019 legislative session, led to the largest budget for common education in state history—more than \$3 billion—including an increase in funding to the state aid funding formula. The amount also provided the second consecutive pay raise for certified educators that, on average, will increase annual salaries for certified school staff by \$1,220. Also during the 2018-19 school year, the Oklahoma Partnership for School Readiness Foundation, Inc. received a Preschool Development Grant Birth through Five award.

#### BACKGROUND

Oklahoma launched its Early Childhood Four-Year-Old Program in 1980, intending to serve all 4-year-olds in the state. In 1990, the program received statewide funding for 4-year-olds eligible for the federal Head Start program, but local areas could choose to serve additional 4-year-olds through local funds or tuition. In 1998, Oklahoma became the second state in the nation to provide free preschool for all 4-year-olds, with 99% of school districts providing the program.

Public school districts receive funding for the Early Childhood Four-Year-Old Program through the state school finance formula. A per pupil rate, calculated using the age of the child and the length of the program day, is used to repay districts. Most programs now are full-day, with some schools collaborating with other agencies and programs to provide extended-day services. In addition, funding for 3-year-olds is provided by the Oklahoma Early Childhood Program (OECP) through a pass-through from the state to public school districts.

Districts can support community providers by placing public school teachers in child-care centers, Head Start settings, tribal early childhood centers, universities and community-based programs. Children in these sites receive the same services as children in public school locations and are considered public school enrollees.

In 2016, Oklahoma adopted the Oklahoma Academic Standards which are vertically aligned pre-K to 12th grade standards. The Oklahoma State Department of Education is providing continuous professional development and support to help teachers and administrators successfully implement these standards to strengthen pre-K programs and provide effective instruction and learning beyond the early years.

During the 2017-2018 school year, the Integrating Professional Learning Focus was piloted in all school districts in the state. As part of this new law, all teachers are required to have individualized professional development plans and to receive coaching.

ACCESS RANKINGS		RESOURCE RANKINGS		TOTAL
4-YEAR-OLDS	3-YEAR-OLDS	STATE SPENDING	ALL REPORTED SPENDING	BENCHMARKS MET
3	20	27	10	9

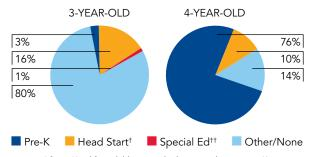
# OKLAHOMA EARLY CHILDHOOD FOUR-YEAR-OLD PROGRAM

# ACCESS

Total state pre-K enrollment
School districts that offer state program
Income requirement No income requirement
Minimum hours of operation 2.5 hours/day; 5 days/week
Operating scheduleSchool or academic year
Special education enrollment, ages 3 and 4 5,067
Federally funded Head Start enrollment, ages 3 and 4 13,707
State-funded Head Start enrollment, ages 3 and 40

**QUALITY STANDARDS CHECKLIST** 

# PERCENT OF POPULATION ENROLLED IN PUBLIC ECE



<sup>+</sup> Some Head Start children may also be counted in state pre-K. <sup>++</sup> Estimates children in special education not also enrolled in state pre-K or Head Start.

POLICY	OK PRE-K REQUIREMENT	BENCHMARK	REQUIREMENT MEETS BENCHMARK?
Early learning & development standards	Comprehensive, aligned, supported, culturally sensitive	Comprehensive, aligned, supported, culturally sensitive	
Curriculum supports	Approval process & supports	Approval process & supports	$\checkmark$
Teacher degree	ВА	ВА	$\checkmark$
Teacher specialized training	ECE	Specializing in pre-K	$\checkmark$
Assistant teacher degree	HSD	CDA or equivalent	
Staff professional development	15 hours/year; PD plans; Coaching	For teachers & assistants: At least 15 hours/year; individual PD plans; coaching	
Maximum class size	18 (3-year-olds); 20 (4-year-olds)	20 or lower	
Staff-child ratio	1:9 (3-year-olds); 1:10 (4-year-olds)	1:10 or better	$\checkmark$
Screening & referral	Vision, hearing, immunizations	Vision, hearing & health screenings; & referral	
Continuous quality improvement system	Structured classroom observations; Data used for program improvement	Structured classroom observations; data used for program improvement	

For more information about the benchmarks, see the Executive Summary and Roadmap to State Profile Pages.

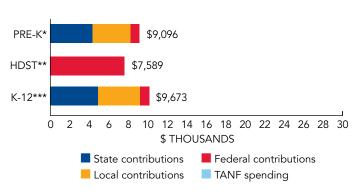
# RESOURCES

Total state pre-K spending	\$181,685,479
Local match required?	No
State Head Start spending	\$0
State spending per child enrolled	\$4,264
All reported spending per child enrolled*	\$9,096

 Pre-K programs may receive additional funds from federal or local sources that are not included in this figure.

\*\* Head Start per-child spending includes funding only for 3- and 4-year-olds.

\*\*\* K-12 expenditures include capital spending as well as current operating expenditures.



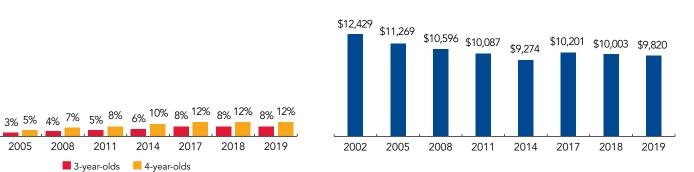
#### SPENDING PER CHILD ENROLLED

q

# Dregor

PERCENT OF STATE POPULATION ENROLLED

#### STATE SPENDING PER CHILD ENROLLED (2019 DOLLARS)



#### **OVERVIEW**

2002

2005

2008

2011

Oregon preschool enrolled 9,360 children in 2018-2019, a decrease of 117 children from the prior year. State funding totaled \$91,917,617 down \$2,880,539 (3%), adjusted for inflation, since last year. State spending per child equaled \$9,820 in 2018-2019, down \$183 from 2017-2018, adjusted for inflation. Oregon met an average of 7.5 of 10 quality standards benchmarks.

#### WHAT'S NEW

In May 2019, Governor Brown signed the Student Success Act, into law, which provides \$200 million of annual funding to support the expansion of existing early care and education programs for infants, toddlers, and preschoolers and their families. This increased investment, paired with current programs, should reach approximately 15,000 children (including 2,565 children in Preschool Promise), or 15% of children living in low-income families and approximately 60% of families in poverty, in the coming years. The legislation also includes funds for coaching, coordinated enrollment, and salary enhancements for lead and assistant teachers.

Additionally, the Early Learning Division was awarded a \$26.6 million Preschool Development Grant Birth through Five renewal award by the federal Administration for Children and Families to improve and expand programs to serve Oregon children and families. The funds will be distributed over three years (approximately \$8.9 million annually) and will be targeted to children from historically underserved populations.

#### BACKGROUND

Oregon has two state-funded preschool programs: the Oregon Prekindergarten (OPK) program, established in 1987, and Preschool Promise launched in 2016. OPK and Preschool Promise are both overseen by the Oregon Department of Education: Early Learning Division.

OPK provides comprehensive child and family development services for 3- and 4-year-old children from low-income families through a state-federal partnership between the Oregon Department of Education and Region X Office of Head Start. OPK is funded using the state general fund to serve additional Head Start-eligible children. Funding is awarded through a competitive process to a variety of organizations not receiving federal Head Start funding, such as public schools, private agencies, community action agencies, government agencies, and colleges and universities. OPK programs must follow federal Head Start Performance Standards and the Head Start Early Learning Outcomes. Eligibility for OPK also follows federal Head Start requirements.

Preschool Promise is a mixed-delivery program for children from families with incomes up to 200% of the federal poverty level (FPL). Funding for Preschool Promise goes directly to Early Learning Hubs which can subcontract with public schools, child care, Head Start, Relief Nurseries, Education Service Districts, and other community-based organizations. Programs participating in Preschool Promise are required to achieve at least a 4- or 5- star-rating in Spark, Oregon's quality rating and improvement system or request a limited time waiver while they build capacity.

Both OPK and Preschool Promise employ two sets of early learning standards: The Head Start Early Learning Outcomes Framework, which is currently being aligned with Common Core State Standards for K-12, and the Oregon Early Learning and Kindergarten Guidelines.

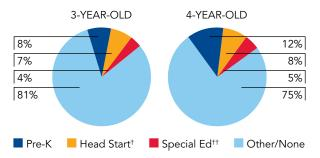
Oregon's overall support for state-funded preschool, including enrollment and funding for both the Pre-Kindergarten program and Preschool Promise, is depicted in the first two pages of this state profile. The third page focuses solely on the Oregon Pre-Kindergarten program and the fourth page provides information on Preschool Promise.

# **OREGON STATE OVERVIEW**

# ACCESS

Total state pre-K enrollment	9,360
Special education enrollment, ages 3 and 4	7,579
Federally funded Head Start enrollment, ages 3 and 4	6,937
State-funded Head Start enrollment, ages 3 and 4	7,829

# PERCENT OF POPULATION ENROLLED IN PUBLIC ECE

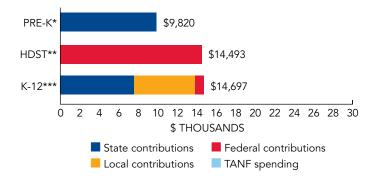


<sup>†</sup> Estimates children in Head Start not also enrolled in state pre-K.
<sup>††</sup> Estimates children in special education not also enrolled in state pre-K or Head Start.

# RESOURCES

Total state pre-K spending	\$91,917,617
State Head Start spending	\$74,436,226
State spending per child enrolled	\$9,820
All reported spending per child enrolled*	\$9,820

#### SPENDING PER CHILD ENROLLED



 Pre-K programs may receive additional funds from federal or local sources that are not included in this figure.

\*\* Head Start per-child spending includes funding only for 3- and 4-year-olds.

\*\*\* K-12 expenditures include capital spending as well as current operating expenditures.

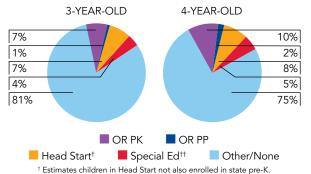
ACCESS RANKINGS		RESOURCE RANKINGS		TOTAL
4-YEAR-OLDS	3-YEAR-OLDS	STATE SPENDING	ALL REPORTED SPENDING	BENCHMARKS MET
32	M	3	5	7.5

# **OREGON PRE-KINDERGARTEN**

# ACCESS

Total state pre-K enrollment
School districts that offer state program 100% (counties/parishes)
Income requirement100% FPL
Minimum hours of operation
Operating scheduleSchool or academic year

# PERCENT OF POPULATION ENROLLED IN PUBLIC ECE



<sup>+</sup> Estimates children in special education not also enrolled in state pre-K.

POLICY	OR PK REQUIREMENT	BENCHMARK	REQUIREMENT MEETS BENCHMARK?
Early learning & development standards	Comprehensive, aligned, supported, culturally sensitive	Comprehensive, aligned, supported, culturally sensitive	
Curriculum supports	Approval process & supports	Approval process & supports	$\checkmark$
Teacher degree	АА	ВА	
Teacher specialized training	ECE	Specializing in pre-K	$\checkmark$
Assistant teacher degree	CDA	CDA or equivalent	
Staff professional development	15 hours/year; PD plans; Coaching	For teachers & assistants: At least 15 hours/year; individual PD plans; coaching	
Maximum class size	17 (3-year-olds); 20 (4-year-olds)	20 or lower	
Staff-child ratio	2:17 (3-year-olds); 1:10 (4-year-olds)	1:10 or better	$\checkmark$
Screening & referral	Vision, hearing, health & more	Vision, hearing & health screenings; & referral	
Continuous quality improvement system	Structured classroom observations determined locally; Data used for program improvement	Structured classroom observations; data used for program improvement	

For more information about the benchmarks, see the Executive Summary and Roadmap to State Profile Pages.

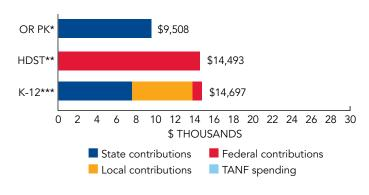
# RESOURCES

Total state pre-K spending	\$74,436,226
Local match required?	No
State spending per child enrolled	\$9,508
All reported spending per child enrolled*	\$9,508

 Pre-K programs may receive additional funds from federal or local sources that are not included in this figure.

\*\* Head Start per-child spending includes funding only for 3- and 4-year-olds.

\*\*\* K-12 expenditures include capital spending as well as current operating expenditures.



# QUALITY STANDARDS CHECKLIST

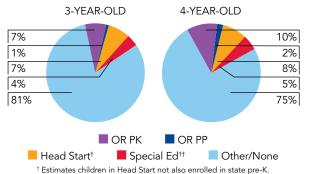
#### SPENDING PER CHILD ENROLLED

# **OREGON PRESCHOOL PROMISE**

# ACCESS

Total state pre-K enrollment	
School districts that offer state program	56% (Early Learning Hub Region)
Income requirement	200% FPL
Minimum hours of operation	Determined locally
Operating schedule	Determined locally

# PERCENT OF POPULATION ENROLLED IN PUBLIC ECE



<sup>++</sup> Estimates children in special education not also enrolled in state pre-K or Head Start.

POLICY	OR PP REQUIREMENT	BENCHMARK	REQUIREMENT MEETS BENCHMARK?
Early learning & development standards	Comprehensive, aligned, supported, culturally sensitive	Comprehensive, aligned, supported, culturally sensitive	
Curriculum supports	Approval process & supports	Approval process & supports	$\checkmark$
Teacher degree	CDA	ВА	
Teacher specialized training	ECE or CDA	Specializing in pre-K	$\checkmark$
Assistant teacher degree	Other	CDA or equivalent	
Staff professional development	20 hours/year; PD plans (teachers & assistants not meeting education requirements)	For teachers & assistants: At least 15 hours/year; individual PD plans; coaching	
Maximum class size	20 (3- & 4-year-olds)	20 or lower	
Staff-child ratio	1:10 (3- & 4-year-olds)	1:10 or better	
Screening & referral	Immunizations, developmental; Referrals	Vision, hearing & health screenings; & referral	
Continuous quality improvement system	Structured classroom observations determined locally	Structured classroom observations; data used for program improvement	
For more information about the b	enchmarks, see the Executive Summary and Roa	admap to State Profile Pages.	5

# **RESOURCES**

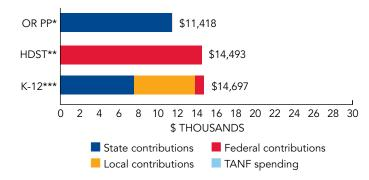
Total state pre-K spending	\$17,481,391
Local match required?	No
State spending per child enrolled	\$11,418
All reported spending per child enrolled*	\$11,418

Pre-K programs may receive additional funds from federal or local sources that are not included in this figure.

\*\* Head Start per-child spending includes funding only for 3- and 4-year-olds.

\*\*\* K-12 expenditures include capital spending as well as current operating expenditures.

# SPENDING PER CHILD ENROLLED

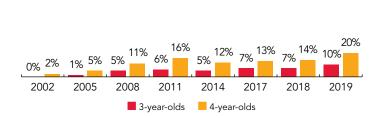


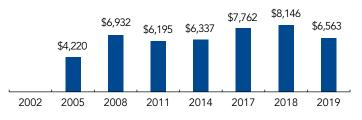
# **QUALITY STANDARDS CHECKLIST**

# Pennsylvania

PERCENT OF STATE POPULATION ENROLLED

#### STATE SPENDING PER CHILD ENROLLED (2019 DOLLARS)





#### **OVERVIEW**

Pennsylvania preschool enrolled 44,756 children in 2018-2019, an increase of 14,229 children from the prior year. State funding totaled \$293,749,908, up \$45,078,547 (18%), adjusted for inflation, since last year. State spending per child equaled \$6,563 in 2018-2019, down \$1,583 from 2017-2018, adjusted for inflation. Pennsylvania met an average of 6.6 quality standards benchmarks.

#### WHAT'S NEW

In 2018-2019, all PAPKC grantees were required to rebid through a competitive process. Due to an increase in state funding, 235 new contracts were awarded for PKC. In addition, PAHSSAP also experienced an expansion. As a result, 7,192 children were served in PAHSSAP in 2018-2019, an increase of 1,541 children from the previous year.

#### BACKGROUND

The Pennsylvania Department of Education oversees and conducts fiscal monitoring for four pre-kindergarten programs.

The Ready to Learn (RTL) Block Grant (formerly known as the Education Accountability Block Grant Program) is the smallest program of Pennsylvania's four pre-K programs. Launched in 2004, this program is funded through the school aid formula with 75% of funds targeted to children who have not achieved proficiency on the PA System for School Assessment test. School districts can opt to offer this program or choose from a list of other services.

The Pennsylvania Head Start Supplemental Assistance Program (PAHSSAP), launched in 2004, is the second largest program, and provides extended-day services for children attending federally funded Head Start programs, as well as additional Head Start slots. Programs must meet federal Head Start Performance Standards and programs in child care centers must participate in the Pennsylvania Quality Rating and Improvement System (QRIS). PAHSSAP programs are required to use CLASS, ECERS, or another locally selected tool to annually conduct structured observations of classroom quality. The program is monitored and administered by the Office of Child Development and Early Learning (OCDEL), which is accountable to the Pennsylvania Departments of Education and Human Services.

The Pennsylvania Four-Year-Old Kindergarten (K4) and School-based Prekindergarten programs (SBPK), the longest-running of the state's pre-K programs, are financed through the state's general fund. K4 launched in the 1990s as "kindergarten for 4-year-olds" and funding now is available to any districts wishing to offer the programs, but enrollment is low. Policy decisions are decentralized to the local school district level.

The Pennsylvania Pre-K Counts Program (PAPKC) enrolls the most children of the four state pre-K programs and is available in most school districts statewide. In 2018-2019, PAPKC operated in 95% of the state's 500 school districts. The program, launched in 2007 specifically to expand access to high-quality pre-K, can enroll children up to two years before they are eligible for kindergarten. Children living in households with incomes up to 300% FPL are eligible for PAPKC, although school districts may set lower income thresholds. A variety of programs—Head Start, child care, private schools and public school districts—are eligible to apply for funding awarded through competitive grants every five years. Site monitoring is conducted annually by program specialists and PAPKC programs are required to have an ECERS assessment annually, which may include self-assessments.

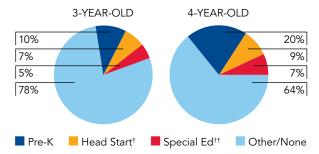
Pennsylvania's overall support for state-funded preschool, including enrollment and funding for all four programs, is depicted in the first two pages of this state profile. The third page focuses solely on RTL, the fourth page provides information on PAHSSAP, the fifth on K4/SBPK, and the sixth on PAPKC.

# PENNSYLVANIA STATE OVERVIEW

# ACCESS

Total state pre-K enrollment 44,7	56
Special education enrollment, ages 3 and 4 23,9	<sup>9</sup> 52
Federally funded Head Start enrollment, ages 3 and 4	75
State-funded Head Start enrollment, ages 3 and 4 6,5	545

# PERCENT OF POPULATION ENROLLED IN PUBLIC ECE

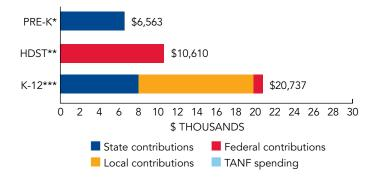


<sup>†</sup> Some Head Start children may also be counted in state pre-K (RTL, K4 & SBPK, and PKC). <sup>††</sup> Estimates children in special education not also enrolled in state pre-K or Head Start.

# RESOURCES

Total state pre-K spending	\$293,749,908
State Head Start spending	\$59,177,799
State spending per child enrolled	\$6,563
All reported spending per child enrolled*	\$6,563

#### SPENDING PER CHILD ENROLLED



 Pre-K programs may receive additional funds from federal or local sources that are not included in this figure.

\*\* Head Start per-child spending includes funding only for 3- and 4-year-olds.

\*\*\* K-12 expenditures include capital spending as well as current operating expenditures.

ACCESS R	ANKINGS	RESOUR	CE RANKINGS	TOTAL
4-YEAR-OLDS	3-YEAR-OLDS	STATE SPENDING	ALL REPORTED SPENDING	BENCHMARKS MET
30	9	16	25	6.6

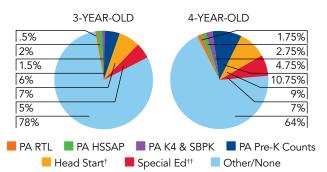
# PENNSYLVANIA READY TO LEARN BLOCK GRANT

# ACCESS

Total state pre-K enrollment	
School districts that offer state program.	
Income requirement	No income requirement
Minimum hours of operation	2.5 hours/day; 5 days/week
Operating schedule	School or academic year

**QUALITY STANDARDS CHECKLIST** 

# PERCENT OF POPULATION ENROLLED IN PUBLIC ECE



<sup>†</sup> Some Head Start children may also be counted in state pre-K (RTL, K4 & SBPK, and PKC). <sup>††</sup> Estimates children in special education not also enrolled in state pre-K or Head Start.

POLICY	PA RTL REQUIREMENT	BENCHMARK	REQUIREMENT MEETS BENCHMARK?
Early learning & development standards	Comprehensive, aligned, supported, culturally sensitive	Comprehensive, aligned, supported, culturally sensitive	
Curriculum supports	Approval process & supports	Approval process & supports	$\checkmark$
Teacher degree	BA (public); AA (nonpublic)	ВА	
Teacher specialized training	РК-4, В-3	Specializing in pre-K	$\checkmark$
Assistant teacher degree	Meets NCLB requirements	CDA or equivalent	
Staff professional development	180 hours/5 years (teachers only); PD plans (new public teachers); Coaching (new public teachers)	For teachers & assistants: At least 15 hours/year; individual PD plans; coaching	
Maximum class size	20 (3- & 4-year-olds)	20 or lower	
Staff-child ratio	1:10 (3- & 4-year-olds)	1:10 or better	$\checkmark$
Screening & referral	Determined locally	Vision, hearing & health screenings; & referral	
Continuous quality improvement system	Observation required for Instructional I certified teachers only; Data used for program improvement	Structured classroom observations; data used for program improvement	

For more information about the benchmarks, see the Executive Summary and Roadmap to State Profile Pages.

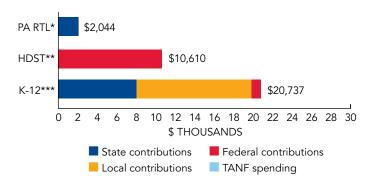
# RESOURCES

Total state pre-K spending	\$7,221,048
Local match required?	No
State spending per child enrolled	\$2,044
All reported spending per child enrolled*	\$2,044

 Pre-K programs may receive additional funds from federal or local sources that are not included in this figure.

\*\* Head Start per-child spending includes funding only for 3- and 4-year-olds.

\*\*\* K-12 expenditures include capital spending as well as current operating expenditures.



Data are for the 2018-2019 school year, unless otherwise noted.

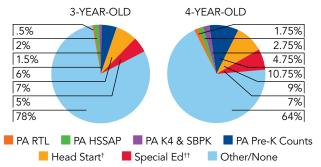
#### SPENDING PER CHILD ENROLLED

# PENNSYLVANIA HEAD START SUPPLEMENTAL ASSISTANCE PROGRAM

# ACCESS

Total state pre-K enrollment	7,192
School districts that offer state program	26%
Income requirement	100% FPL
Minimum hours of operation	3.5 hours/day
Operating schedule	Determined locally

# PERCENT OF POPULATION ENROLLED IN PUBLIC ECE



<sup>†</sup> Some Head Start children may also be counted in state pre-K (RTL, K4 & SBPK, and PKC). <sup>††</sup> Estimates children in special education not also enrolled in state pre-K or Head Start.

POLICY	PA HSSAP REQUIREMENT	BENCHMARK	REQUIREMENT MEETS BENCHMARK?
Early learning & development standards	Comprehensive, aligned, supported, culturally sensitive	Comprehensive, aligned, supported, culturally sensitive	
Curriculum supports	Approval process	Approval process & supports	
Teacher degree	АА	ВА	
Teacher specialized training	ECE	Specializing in pre-K	$\checkmark$
Assistant teacher degree	CDA	CDA or equivalent	
Staff professional development	15 hours/year	For teachers & assistants: At least 15 hours/year; individual PD plans; coaching	
Maximum class size	20 (3- & 4-year-olds)	20 or lower	
Staff-child ratio	1:10 (3- & 4-year-olds)	1:10 or better	$\checkmark$
Screening & referral	Vision, hearing, health & more	Vision, hearing & health screenings; & referral	
Continuous quality improvement system	Structured classroom observations; Data used for program improvement at the local level only	Structured classroom observations; data used for program improvement	

QUALITY STANDARDS CHECKLIST

For more information about the benchmarks, see the Executive Summary and Roadmap to State Profile Pages.

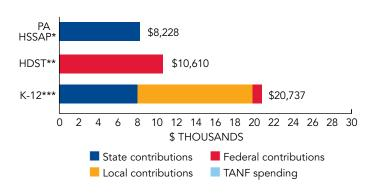
# RESOURCES

Total state pre-K spending	\$59,177,799
Local match required?	No
State spending per child enrolled	\$8,228
All reported spending per child enrolled*	\$8,228

 Pre-K programs may receive additional funds from federal or local sources that are not included in this figure.

\*\* Head Start per-child spending includes funding only for 3- and 4-year-olds.

\*\*\* K-12 expenditures include capital spending as well as current operating expenditures.



SPENDING PER CHILD ENROLLED

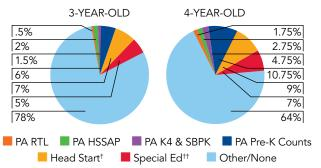
# PENNSYLVANIA KINDERGARTEN FOR FOUR-YEAR-OLDS AND SCHOOL-BASED PRE-K

# ACCESS

Total state pre-K enrollment	
School districts that offer state program	19%
Income requirement	No income requirement
Minimum hours of operation	2.5 hours/day; 5 days/week
Operating schedule	School or academic year

**QUALITY STANDARDS CHECKLIST** 

### PERCENT OF POPULATION ENROLLED IN PUBLIC ECE



<sup>†</sup> Some Head Start children may also be counted in state pre-K (RTL, K4 & SBPK, and PKC). <sup>††</sup> Estimates children in special education not also enrolled in state pre-K or Head Start.

POLICY	PA K4 & SBPK REQUIREMENT	BENCHMARK	REQUIREMENT MEETS BENCHMARK?
Early learning & development standards	Comprehensive, aligned, supported, culturally sensitive	Comprehensive, aligned, supported, culturally sensitive	
Curriculum supports	Approval process & supports	Approval process & supports	$\checkmark$
Teacher degree	ВА	ВА	
Teacher specialized training	PK–4, K–6, (public); PK–4, B–3 (nonpublic)	Specializing in pre-K	
Assistant teacher degree	None (K4); Meets NCLB requirements (SBPK)	CDA or equivalent	
Staff professional development	180 hours/5 years (SBPK public teachers only); PD plans (new public teachers); Coaching (new teachers)	For teachers & assistants: At least 15 hours/year; individual PD plans; coaching	
Maximum class size	SBPK: 20 (3- & 4-year-olds); K4: No limit	20 or lower	
Staff-child ratio	SBPK: 1:10 (3- & 4-year-olds); K4: No limit	1:10 or better	
Screening & referral	Vision, hearing, health & more	Vision, hearing & health screenings; & referral	
Continuous quality improvement system	Observation required for Instructional I certified teachers only; Data used for program improvement	Structured classroom observations; data used for program improvement	

For more information about the benchmarks, see the Executive Summary and Roadmap to State Profile Pages.

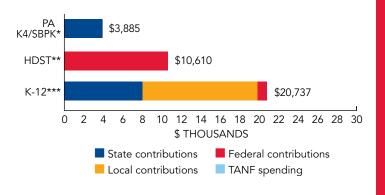
# RESOURCES

\$34,537,702
No
\$3,885
\$3,885

 Pre-K programs may receive additional funds from federal or local sources that are not included in this figure.

\*\* Head Start per-child spending includes funding only for 3- and 4-year-olds.

\*\*\* K-12 expenditures include capital spending as well as current operating expenditures.



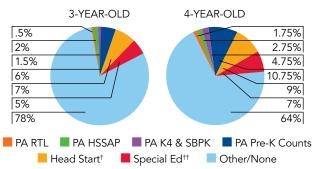
# SPENDING PER CHILD ENROLLED

# **PENNSYLVANIA PRE-K COUNTS**

# ACCESS

Total state pre-K enrollment	
School districts that offer state program	95%
Income requirement	300% FPL
Minimum hours of operation 2.5	5 hours/day; 5 days/week
Operating schedule	School or academic year

# PERCENT OF POPULATION ENROLLED IN PUBLIC ECE



<sup>†</sup> Some Head Start children may also be counted in state pre-K (RTL, K4 & SBPK, and PKC). <sup>††</sup> Estimates children in special education not also enrolled in state pre-K or Head Start.

POLICY	PA PKC REQUIREMENT	BENCHMARK	REQUIREMENT MEETS BENCHMARK?
Early learning & development standards	Comprehensive, aligned, supported, culturally sensitive	Comprehensive, aligned, supported, culturally sensitive	
Curriculum supports	Approval process & supports	Approval process & supports	$\checkmark$
Teacher degree	ВА	ВА	
Teacher specialized training	РК-4, В-3	Specializing in pre-K	$\checkmark$
Assistant teacher degree	Meets NCLB requirements	CDA or equivalent	
Staff professional development	180 hours/5 years (teachers only); PD plans (some teachers and assistant teachers per QRIS); Coaching (new teachers)	For teachers & assistants: At least 15 hours/year; individual PD plans; coaching	
Maximum class size	20 (3- & 4-year-olds)	20 or lower	
Staff-child ratio	1:10 (3- & 4-year-olds)	1:10 or better	$\checkmark$
Screening & referral	Vision, hearing, health & more	Vision, hearing & health screenings; & referral	
Continuous quality improvement system	Structured classroom observations; Data used for program improvement	Structured classroom observations; data used for program improvement	

For more information about the benchmarks, see the Executive Summary and Roadmap to State Profile Pages.

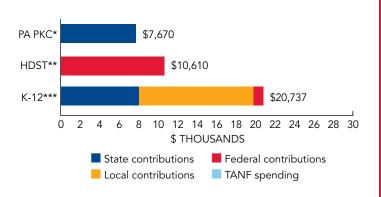
# RESOURCES

Total state pre-K spending	\$192,813,359
Local match required?	No
State spending per child enrolled	\$7,670
All reported spending per child enrolled*	\$7,670

 Pre-K programs may receive additional funds from federal or local sources that are not included in this figure.

\*\* Head Start per-child spending includes funding only for 3- and 4-year-olds.

\*\*\* K-12 expenditures include capital spending as well as current operating expenditures.

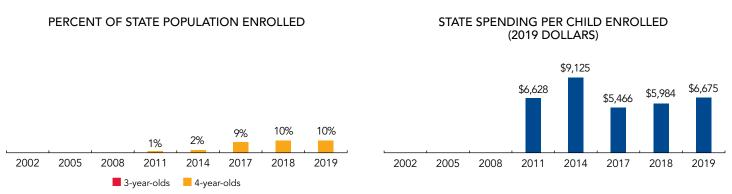


SPENDING PER CHILD ENROLLED

8

# QUALITY STANDARDS CHECKLIST

# Rhode Island



#### OVERVIEW

Rhode Island preschool enrolled 1,080 children in 2018-2019, the same number as in 2017-2018. State funding totaled \$7,209,482, up \$746,322 (12%), adjusted for inflation, since last year. State spending per child equaled \$6,675 in 2018-2019, up \$691 from 2017-2018, adjusted for inflation. Rhode Island met 10 of 10 quality standards benchmarks.

#### WHAT'S NEW

The Rhode Island State Pre-Kindergarten Program expanded by 340 seats for the 2019-2020 school year and began to braid funding with federal Head Start funding. At the end of 2019, the Rhode Island Executive Office of Health and Human Services was awarded a Preschool Development Grant Birth through Age Five Renewal award for \$27 million over three years. Approximately \$3 million will be used each year to continue adding seats to provide access to high-quality Pre-K programs for 4 year olds.

#### BACKGROUND

The Rhode Island State PreKindergarten Program, launched in 2009, is provided in public schools, Head Start programs, and private child care. All children who turn 4 years old by September 1 and are living in participating communities are eligible for the program, but enrollment is determined by lottery.

The Rhode Island Department of Education oversees the pre-K program, which is funded through the Rhode Island school funding formula, approved in 2010. Using a phased-in approach, \$10 million is to be invested over 10 years to expand access to high-quality pre-K, beginning with communities with a high proportion of children eligible for free or reduced-price lunch.

In 2014, Rhode Island received a \$19 million federal Preschool Development Grant (PDG) to expand access to its high-quality pre-K program. PDG funding was used to expand access in high-need communities and to improve program monitoring, evaluation, and technical assistance. As a result of PDG support, enrollment nearly doubled between the 2015-2016 and 2016-2017 school years, and leveled off as planned in 2017-2018 and 2018-2019.

Teachers in the program must hold a bachelor's degree with an early childhood teaching certificate. The Rhode Island Department of Elementary and Secondary Education provides training and technical assistance through a vendor to all staff on an ongoing basis. The Rhode Island Pre-Kindergarten Program has been assessed for both process quality and program impact/child outcomes, including classroom quality and child outcomes in literacy, arithmetic, and social-emotional development. Additionally, a new evaluation of the program is underway, which will gauge child outcomes, overarching classroom quality and include an analysis of long-term costs.

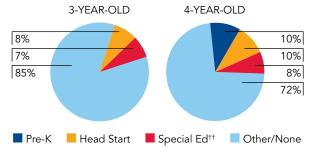
ACCESS	5 RANKINGS	RESOURCE RANKINGS		TOTAL
4-YEAR-OLDS	3-YEAR-OLDS	STATE SPENDING	ALL REPORTED SPENDING	BENCHMARKS MET
35	None Served	12	3	10

# RHODE ISLAND STATE PREKINDERGARTEN PROGRAM

# ACCESS

Total state pre-K enrollment 1,080
School districts that offer state program
Income requirement No income requirement
Minimum hours of operation 6 hours/day; 5 days/week
Operating schedule School or academic year
Special education enrollment, ages 3 and 4 1,975
Federally funded Head Start enrollment, ages 3 and 4 1,877
State-funded Head Start enrollment, ages 3 and 4 130

# PERCENT OF POPULATION ENROLLED IN PUBLIC ECE



<sup>++</sup> Estimates children in special education not also enrolled in state pre-K or Head Start.

10

# **QUALITY STANDARDS CHECKLIST**

POLICY	RI PRE-K REQUIREMENT	BENCHMARK	REQUIREMENT MEETS BENCHMARK?
Early learning & development standards	Comprehensive, aligned, supported, culturally sensitive	Comprehensive, aligned, supported, culturally sensitive	
Curriculum supports	Approval process & supports	Approval process & supports	$\checkmark$
Teacher degree	ВА	ВА	
Teacher specialized training	ECE	Specializing in pre-K	$\checkmark$
Assistant teacher degree	HSD + 12 ECE/CD credits (public); HSD + 12 ECE/CD credits or a CDA (nonpublic)	CDA or equivalent	
Staff professional development	20 hours/year; PD plans; Coaching	For teachers & assistants: At least 15 hours/year; individual PD plans; coaching	
Maximum class size	18 (4-year-olds)	20 or lower	
Staff-child ratio	1:9 (4-year-olds)	1:10 or better	$\checkmark$
Screening & referral	Vision, hearing, health & more	Vision, hearing & health screenings; & referral	
Continuous quality improvement system	Structured classroom observations; Data used for program improvement	Structured classroom observations; data used for program improvement	

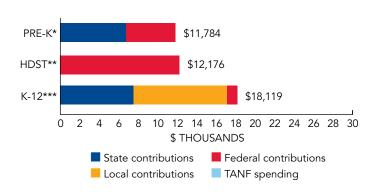
For more information about the benchmarks, see the Executive Summary and Roadmap to State Profile Pages.

# RESOURCES

Total state pre-K spending	\$7,209,482
Local match required?	No
State Head Start spending	\$1,190,000
State spending per child enrolled	\$6,675
All reported spending per child enrolled*	\$11,784

 Pre-K programs may receive additional funds from federal or local sources that are not included in this figure.

\*\*\* K-12 expenditures include capital spending as well as current operating expenditures.

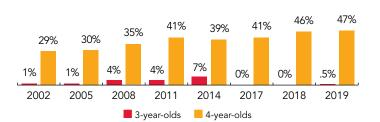


SPENDING PER CHILD ENROLLED

<sup>\*\*</sup> Head Start per-child spending includes funding only for 3- and 4-year-olds.

# South Caroling

PERCENT OF STATE POPULATION ENROLLED



#### STATE SPENDING PER CHILD ENROLLED (2019 DOLLARS)



#### OVERVIEW

South Carolina preschool enrolled 28,622 children in 2018-2019, an increase of 1,103 children from the prior year. State funding totaled \$82,651,532, up \$2,304,654 (3%), adjusted for inflation, since last year. State spending per child equaled \$2,888 in 2018-2019, down \$32 from 2017-2018, adjusted for inflation. South Carolina met 7 of 10 quality standards benchmarks.

## WHAT'S NEW

The 2018-2019 was the second school year the General Assembly funded CERDEP expansion through extended day, extended year, and/or summer programming. Funds received from the state's Preschool Development Grant Birth through Five award in 2018 (\$3.45 million) was used to create a webpage that houses statewide information about 4K and to support training for 4K teachers from public, private, and Head Start settings. The Palmetto Pre-K Committee led by First Steps created and implemented a new on-line eligibility portal, that allows patents to review program eligibility, review the hours and days of operation by site, and download a CERDEP application in private preschool settings. The Palmetto Pre-K committee includes all major early childhood stakeholders in South Carolina, including the Department of Social Services, the South Carolina Department of Education, First Steps, and Head Start.

#### BACKGROUND

South Carolina funds two preschool programs: the Education Improvement Act Child Development Program (EIA 4K) and the public/ private Child Early Reading Development and Education Program (CERDEP). Both programs are delivered in public school settings via the South Carolina Department of Education's Office of Early Learning and Literacy (OELL). CERDEP is co-administered in private preschool settings by South Carolina First Steps to School Readiness (First Steps), the state's school readiness initiative.

EIA 4K, initiated in 1984, is funded as part of a one-cent sales tax supporting public education projects. Eligibility for EIA 4K is prioritized by law for children qualifying for free or reduced-price lunch or Medicaid; and allows for consideration of children with documented developmental delays. After income and developmental eligibility, EIA 4K districts may set their own eligibility criteria from a state-specified list of risk factors including low parent education, history of foster care, homelessness, and teen parents. State funding is allocated to districts by OELL using a formula according to the number of kindergarten students who qualify for free or reduced-price lunch in each district. Participating school districts are required to offer, at minimum, a half-day pre-K program. Most school districts now provide full-day programs, with a few continuing to offer half-day programs.

CERDEP, originally called the Child Development Education Pilot Program (CDEPP), is the state's other early education initiative. Created as a pilot program in 2006 in response to Abbeville County School District, et. al. v. South Carolina, a school equity funding lawsuit brought by rural school districts, the program was codified in 2014 along with the state's Read to Succeed legislation (Act 284). Children qualifying for free or reduced-price lunch, those receiving Medicaid, or those with a documented developmental delay are eligible to participate in CERDEP.

To monitor quality, OELL conducts visits including an evaluation based on the ELLCO checklist used to provide feedback and support to ensure all classrooms are language- and literacy-rich. Some programs receive an additional level of monitoring which includes a fidelity verification measuring curriculum implementation. Feedback is provided to the teacher, school administrator, and/or the CERDEP district liaison/reading coach to provide post-observation feedback and set future goals.

First Steps' Regional 4K Coordinators make announced and unannounced monitoring and technical assistance visits twice monthly to CERDEP classrooms in private settings. These visits include unannounced evaluative monitoring using the ECERS-3, as well as measures of curricular fidelity with reflecting, goal-setting and action plans for programs.



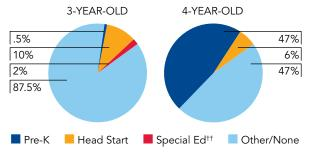
# SOUTH CAROLINA CHILD EARLY READING DEVELOPMENT AND EDUCATION PROGRAM AND EIA/4K

# ACCESS

Total state pre-K enrollment	28,622
School districts that offer state program	100%
Income requirement	185% FPL
Minimum hours of operation 4 hours/day; 5	days/week
Operating scheduleSchool or aca	ademic year
Special education enrollment, ages 3 and 4	5,114
Federally funded Head Start enrollment, ages 3 and 4	9,710
State-funded Head Start enrollment, ages 3 and 4	0

**QUALITY STANDARDS CHECKLIST** 

#### PERCENT OF POPULATION ENROLLED IN PUBLIC ECE



<sup>++</sup> Estimates children in special education not also enrolled in state pre-K or Head Start.

POLICY	SC PRE-K REQUIREMENT	BENCHMARK	REQUIREMENT MEETS BENCHMARK?
			DENCI IMARK:
Early learning & development standards	Comprehensive, aligned, supported, culturally sensitive	Comprehensive, aligned, supported, culturally sensitive	
Curriculum supports	Approval process & supports	Approval process & supports	$\checkmark$
Teacher degree	BA (public); AA (nonpublic)	ВА	
Teacher specialized training	ECE, P–3 (public); ECE, CD (nonpublic)	Specializing in pre-K	$\checkmark$
Assistant teacher degree	HSD	CDA or equivalent	
Staff professional development	15 hours/year; PD plans; Coaching	For teachers & assistants: At least 15 hours/year; individual PD plans; coaching	
Maximum class size	20 (4-year-olds)	20 or lower	
Staff-child ratio	1:10 (4-year-olds)	1:10 or better	$\checkmark$
Screening & referral	Immunizations, developmental; Referrals	Vision, hearing & health screenings; & referral	
Continuous quality improvement system	Structured classroom observations; Data used for program improvement	Structured classroom observations; data used for program improvement	

For more information about the benchmarks, see the Executive Summary and Roadmap to State Profile Pages.

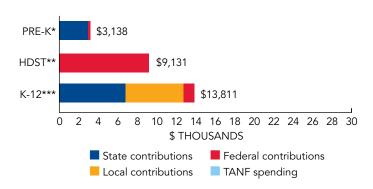
# **RESOURCES**

Total state pre-K spending	\$82,651,532
Local match required?	No
State Head Start spending	\$0
State spending per child enrolled	\$2,888
All reported spending per child enrolled*	\$3,138

Pre-K programs may receive additional funds from federal or local sources that are not included in this figure.

\*\* Head Start per-child spending includes funding only for 3- and 4-year-olds.

\*\*\* K-12 expenditures include capital spending as well as current operating expenditures.



SPENDING PER CHILD ENROLLED

# South Dakota

# NO PROGRAM

South Dakota currently does not have a state-funded preschool program, as defined by this report; but the state does support early childhood education in several ways. The Division of Child Care Services within the Department of Social Services oversees licensing early childhood programs and administers direct child-care assistance payments to low-incomes families. In 2011, the South Dakota Bright Start Home Visiting Nurses Initiative began providing services to Native American children. The program focuses on infant brain development as well as early childhood development. The Birth to Three office, within the Department of Education, oversees early childhood special education and the Head Start Collaboration office.

The South Dakota Early Learning Guidelines are used in all settings that serve children from birth to 5 years old and cover multiple domains including: health and physical development, creative arts, language and literacy, social studies, social-emotional development and approaches toward learning, mathematics, and science. The Guidelines are aligned with the South Dakota Content Standards for Kindergarten, which are part of the K–12 State Standards incorporating the Common Core State Standards for English Language Arts and Mathematics. The Guidelines were a collaboration between the University of South Dakota, the Department of Education Head Start State Collaboration office, Department of Social Services Child Care Services and multiple other stakeholders.

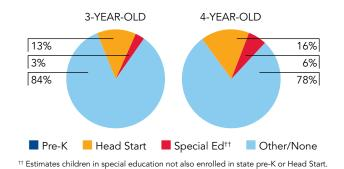


# SOUTH DAKOTA

# ACCESS

Total state pre-K enrollment	. 0
School districts that offer state programN	٨
Income requirement	٨
Minimum hours of operationN	٨
Operating schedule	٨
Special education enrollment, ages 3 and 4 1,6	20
Federally funded Head Start enrollment, ages 3 and 4	14
State-funded Head Start enrollment, ages 3 and 4	. 0

#### PERCENT OF POPULATION ENROLLED IN PUBLIC ECE



**QUALITY STANDARDS CHECKLIST** 

# NO PROGRAM

### RESOURCES

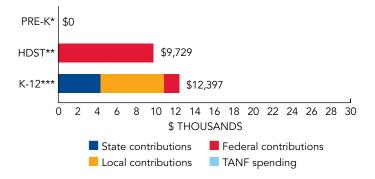
Total state pre-K spending	\$O
Local match required?N	A
State Head Start spending	\$0
State spending per child enrolled	\$0
All reported spending per child enrolled*	\$0

 Pre-K programs may receive additional funds from federal or local sources that are not included in this figure.

\*\* Head Start per-child spending includes funding only for 3- and 4-year-olds.

\*\*\* K-12 expenditures include capital spending as well as current operating expenditures.

## SPENDING PER CHILD ENROLLED



# Tennessee

PERCENT OF STATE POPULATION ENROLLED

#### STATE SPENDING PER CHILD ENROLLED (2019 DOLLARS)



#### **OVERVIEW**

Tennessee preschool enrolled 17,879 children in 2018-2019, a decrease of 475 children from the prior year. State funding totaled \$86,552,900, down \$1,551,601 (2%), adjusted for inflation, since last year. State spending per child equaled \$4,841 in 2018-2019, up \$41 from 2017-2018, adjusted for inflation. Tennessee met 8 of 10 quality standards benchmarks.

#### WHAT'S NEW

Starting in 2018-2019, in-service professional development for directors, teachers, and assistant teachers in Tennessee Voluntary Pre-K increased from 24 to 30 clock hours per year, six of which must address developmentally appropriate literacy practices. Similar requirements for directors, teachers, and assistants are designed specifically to promote cooperative learning. Also, Tennessee's Early Learning and Development Standards were revised, approved, and went into effect in 2018.

Also, the state continues to implement the Pre-k Quality Act of 2016 which served as a platform for revising the Tennessee Early Learning Development Standards, creating a shared definition of "quality" to guide quality improvements, establishing a vision for early learning at statewide trainings, supporting curriculum implementation, creating guidance for district leaders, reducing the number of approved curricula from 37 to 3, shifting to a competitive grant application based on program quality, piloting CLASS observations, training CLASS observers, and implementing pre-K Student Growth Portfolios statewide.

#### BACKGROUND

Tennessee Voluntary Pre-K (VPK) was launched in 2005, building on the 1998 Early Childhood Education Pilot Project. Now, VPK classrooms can be found in 138 of the state's 142 school districts. Children living in low-income households are prioritized for enrollment in VPK, as are children who are homeless, or in foster care.

The Tennessee State Department of Education, Division of Early Learning and Literacy, has administrative authority over VPK. Only local education agencies may apply for VPK grants, but districts may contract with private child care agencies, Head Start agencies, institutions of higher education, public housing authorities, and any community-based or private agency rated at least three stars on the state's quality rating and improvement system (QRIS). Programs contracted to provide VPK services must operate within the jurisdiction of the school district.

VPK relies on numerous funding sources, including general education revenue. Federal Head Start, IDEA, Title I, and other funds are used to provide the required 25% local match.

In 2014, Tennessee received a \$17.5 million federal Preschool Development Grant to expand pre-K enrollment in Nashville and Shelby County. PDG funds supported 2,733 children in VPK classrooms in 2018-2019.

ACCESS RANKINGS		RESOURCE RANKINGS		TOTAL
4-YEAR-OLDS	3-YEAR-OLDS	STATE SPENDING	ALL REPORTED SPENDING	BENCHMARKS MET
29	31	23	27	8

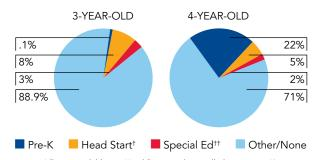
## **TENNESSEE VOLUNTARY PRE-K**

**QUALITY STANDARDS CHECKLIST** 

# ACCESS

Total state pre-K enrollment
School districts that offer state program97%
Income requirement
Minimum hours of operation 5.5 hours/day; 5 days/week
Operating scheduleSchool or academic year
Special education enrollment, ages 3 and 4 7,725
Federally funded Head Start enrollment, ages 3 and 4 14,605
State-funded Head Start enrollment, ages 3 and 40

### PERCENT OF POPULATION ENROLLED IN PUBLIC ECE



<sup>+</sup> Estimates children in Head Start not also enrolled in state pre-K. <sup>++</sup> Estimates children in special education not also enrolled in state pre-K or Head Start.

POLICY	TN PRE-K REQUIREMENT	BENCHMARK	REQUIREMENT MEETS BENCHMARK?
Early learning & development standards	Comprehensive, aligned, supported, culturally sensitive	Comprehensive, aligned, supported, culturally sensitive	
Curriculum supports	Approval process & supports	Approval process & supports	$\checkmark$
Teacher degree	ВА	ВА	
Teacher specialized training	ECE, CD, ECE SpEd	Specializing in pre-K	$\checkmark$
Assistant teacher degree	HSD	CDA or equivalent	
Staff professional development	30 hours/year; PD plans; Coaching (some teachers & assistants)	For teachers & assistants: At least 15 hours/year; individual PD plans; coaching	
Maximum class size	20 (3- & 4-year-olds)	20 or lower	
Staff-child ratio	1:10 (3- & 4-year-olds)	1:10 or better	$\checkmark$
Screening & referral	Vision, hearing, health & more	Vision, hearing & health screenings; & referral	
Continuous quality improvement system	Structured classroom observations; Data used for program improvement	Structured classroom observations; data used for program improvement	

For more information about the benchmarks, see the Executive Summary and Roadmap to State Profile Pages.

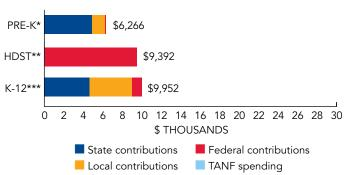
# RESOURCES

Total state pre-K spending	. \$86,552,900
Local match required?	Yes
State Head Start spending	\$0
State spending per child enrolled	\$4,841
All reported spending per child enrolled*	\$6,266

 Pre-K programs may receive additional funds from federal or local sources that are not included in this figure.

\*\* Head Start per-child spending includes funding only for 3- and 4-year-olds.

\*\*\* K-12 expenditures include capital spending as well as current operating expenditures.

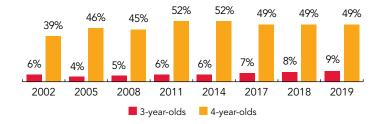


# SPENDING PER CHILD ENROLLED

# Texas

#### PERCENT OF STATE POPULATION ENROLLED

#### STATE SPENDING PER CHILD ENROLLED (2019 DOLLARS)



\$4,770 \$4,488 \$4.551 \$4 002 \$3 809 \$4,116 \$3,687 \$3.579 2011 2014 2002 2005 2008 2017 2018 2019

#### **OVERVIEW**

Texas preschool enrolled 238,921 children in 2018-2019, an increase of 7,436 children from the prior year. State funding totaled \$854,984,186, up \$1,609,841 (0.2%), adjusted for inflation, since last year. State spending per child equaled \$3,579 in 2018-2019, down \$108 from 2017-2018, adjusted for inflation. Texas met 3 of 10 quality standards benchmarks.

#### WHAT'S NEW

In 2019, Texas used PDG B–5 funding to conduct a statewide 0-5 needs assessment, develop a statewide 0-5 strategic plan, increase parental choice and knowledge, share best practices and improve overall quality of care. This work was led by the PDG team and the Texas Early Learning Council. Also in 2019, House Bill (HB) 3 was passed by the 86th Texas Legislature and signed into law by Governor Abbott on June 11, 2019. HB 3 impacts districts and open-enrollment charter schools serving pre-K through third grade students by addressing early education allotment, full-day high-quality pre-K for eligible 4-year-olds, expanded early education reporting, early learning progress monitoring tools (single K assessment), and early childhood partnerships.

#### BACKGROUND

In 1985, Texas began funding half-day prekindergarten for eligible 4-year-olds through the Texas Public School Prekindergarten program. Currently, districts with 15 or more eligible 4-year-olds are required to offer prekindergarten. Districts with 15 or more eligible 3-year-olds can also offer prekindergarten, but are not required to do so. The Texas Education Agency (TEA) Early Childhood Education Division oversees the free program in school districts and open-enrollment charter schools, and school districts are permitted to subcontract with nonpublic preschools to serve eligible children.

Students are eligible to participate in the Texas Public School Prekindergarten program if they meet at least one of the following conditions: qualify for free or reduced-price lunch (185% of FPL), are homeless, are in foster care, have a parent on active military duty or who was injured or killed on active duty, are unable to speak or comprehend English, and/or have a parent eligible for the Star of Texas Award. Funding for half-day pre-K is based on Average Daily Attendance (ADA) and provided through the Foundation School Program as part of the K–12 funding system.

In 2015, the Texas Legislature provided funding for quality improvements in Texas Public School Prekindergarten programs. Districts and open-enrollment charter schools applied for grants to implement a High-Quality Prekindergarten Grant Program. To be eligible for funding, a school district or charter school agreed to use a curriculum aligned with the Prekindergarten Guidelines, increase prekindergarten teacher training and/or qualifications, implement student progress monitoring, provide kindergarten readiness results, and develop quality family engagement plans. The agency awarded funding to 573 districts and charter schools.

In 2017, the Texas Legislature cut \$15 million in supplemental pre-K funding from the state's biennial budget, and did not continue funding the High-Quality Prekindergarten Grant program. However, that same year, lawmakers required school districts and charter schools with eligible 4-year-olds to use at least 15% of their state Foundation School Program funds on high-quality preschool efforts, and established a new prekindergarten-to-third grade teacher certification.

The Children's Learning Institute at the University of Texas-Health Science Center, in partnership with the TEA and Texas Workforce Commission, has developed a comprehensive professional development platform for early childhood educators that is free to all public school teachers, Head Start programs, and licensed child care centers participating in the state's quality rating and improvement system (QRIS), the Texas Rising Star program.

ACCESS RANKINGS		RESOURCE RANKINGS		TOTAL
4-YEAR-OLDS	3-YEAR-OLDS	STATE SPENDING	ALL REPORTED SPENDING	BENCHMARKS MET
10	13	34	38	3

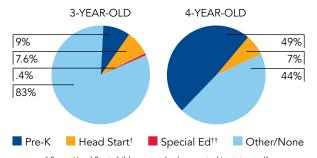
# **TEXAS PUBLIC SCHOOL PREKINDERGARTEN**

# ACCESS

Total state pre-K enrollment	238,921
School districts that offer state program	88%
Income requirement18	5% FPL
Minimum hours of operation	/s/week
Operating scheduleSchool or academ	nic year
Special education enrollment, ages 3 and 4	28,751
Federally funded Head Start enrollment, ages 3 and 4	61,935
State-funded Head Start enrollment, ages 3 and 4	0

**QUALITY STANDARDS CHECKLIST** 

#### PERCENT OF POPULATION ENROLLED IN PUBLIC ECE



<sup>+</sup> Some Head Start children may also be counted in state pre-K. <sup>++</sup> Estimates children in special education not also enrolled in state pre-K or Head Start.

3

POLICY	TX PRE-K REQUIREMENT	BENCHMARK	REQUIREMENT MEETS BENCHMARK?
Early learning & development standards	Comprehensive, aligned with other state standards, supported, culturally sensitive	Comprehensive, aligned, supported, culturally sensitive	
Curriculum supports	Approval process	Approval process & supports	
Teacher degree	ВА	ВА	
Teacher specialized training	P-6	Specializing in pre-K	
Assistant teacher degree	HSD	CDA or equivalent	
Staff professional development	30 hours/year (teachers only); PD plans (teachers only); Coaching	For teachers & assistants: At least 15 hours/year; individual PD plans; coaching	
Maximum class size	No limit (3- & 4-year-olds)	20 or lower	
Staff-child ratio	No limit (3- & 4-year-olds)	1:10 or better	
Screening & referral	Vision, hearing, immunizations	Vision, hearing & health screenings; & referral	
Continuous quality improvement system	Structured classroom observations; Data used for program improvement at the local level	Structured classroom observations; data used for program improvement	

For more information about the benchmarks, see the Executive Summary and Roadmap to State Profile Pages.

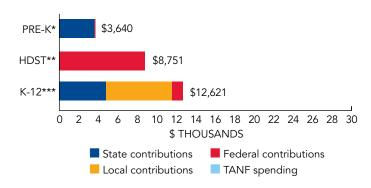
# RESOURCES

Total state pre-K spending\$8	54,984,186
Local match required?	No
State Head Start spending	\$0
State spending per child enrolled	\$3,579
All reported spending per child enrolled*	\$3,640

 Pre-K programs may receive additional funds from federal or local sources that are not included in this figure.

\*\* Head Start per-child spending includes funding only for 3- and 4-year-olds.

\*\*\* K-12 expenditures include capital spending as well as current operating expenditures.



SPENDING PER CHILD ENROLLED

# Utah

# NO PROGRAM

During the 2018-2019 school year, Utah did not provide a state-funded preschool program meeting the criteria for this report. However, during the 2019 legislative session, the state of Utah passed SB 166, "School Readiness Amendments", to improve the coordination of preschool programming. The state appropriated \$6 million of general funds to continue the support of seat funding previously provided by TANF through the High-Quality School Readiness Initiative Expansion (HQSR-E) grant. This was combined with the ongoing \$3 million from the previous HQSR grant, for a total of \$9 million supporting both the Becoming High Quality (BQ) and Expanded Student Access to High Quality School Readiness Programs (ESA) grant programs. With the change from TANF funding to the use of state general funds, Utah will meet the qualifications of a state preschool program as defined by NIEER, starting in the 2019-20 school year.

Previous funding for preschool programs was appropriated in 2014 with the Utah School Readiness Initiative, which operated with the goals of increasing school readiness, improving academic performance, and reducing remediation costs associated with poor academic outcomes. Under the initiative, the School Readiness Board could enter into results-based financing contracts with private entities to fund proven high-quality early childhood education programs serving at-risk students.

In 2016, the HQSR-E grant program was established to expand access to high-quality school readiness programs for eligible children. The HQSR-E grant program provided grant funds to LEAs with existing early education programs deemed high-quality, as determined by the Early Childhood Environment Rating Scale Third Edition (ECERS-3) and some additional rubric criteria. School readiness programs were eligible to apply for HQSR-E funding if they provided services to economically disadvantaged 4-year-old children, could illustrate how funds would be used to expand their preschool programs, and were deemed high-quality based on the criteria noted above. The HQSR-E program ended in June 2019 but was replaced by the ESA grant program.

With the passing of SB166, the School Readiness Board governs both the BQ and ESA grant programs for both public and private providers. The BQ program provides funding to help existing preschool programs increase elements of high-quality. The ESA program allows high quality preschool programs to expand access and provide seats to eligible students. An eligible student is one who is economically disadvantaged and whose parent or guardian reports they also have experienced at least one risk factor (mother is 18 or younger, parents with a low reading ability, exposure to substance abuse, etc.) or a student that is an English learner.

This new legislation also codified Utah's UPSTART Program. The program provides a home-based, technology-delivered kindergarten readiness program to children throughout the state, and prioritizes children from low-income families. The program includes an annual independent evaluation contracted by the Utah State Board of Education.

The Utah State Board of Education has been facilitating the writing of academic standards that are expected to be released and published by Fall 2020. The writing committee consists of professionals currently working in higher education, Head Start programs, the Office of Child Care, public preschool coordinators, and preschool general and special educators. The Utah Early Learning Standards: Ages 3-5 will provide essential academic standards that are developmentally appropriate in seven content areas including English Language Arts, Fine Arts, Health, Mathematics, Physical Education, Science, and Social Studies.

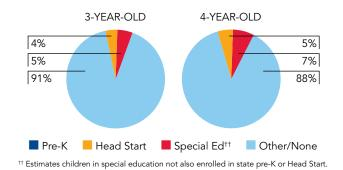


# UTAH

# ACCESS

Total state pre-K enrollment	0
School districts that offer state program	NA
Income requirement	NA
Minimum hours of operation	NA
Operating schedule	NA
Special education enrollment, ages 3 and 4	6,460
Federally funded Head Start enrollment, ages 3 and 4	4,909
State-funded Head Start enrollment, ages 3 and 4	0

#### PERCENT OF POPULATION ENROLLED IN PUBLIC ECE



#### **QUALITY STANDARDS CHECKLIST**

# NO PROGRAM

#### RESOURCES

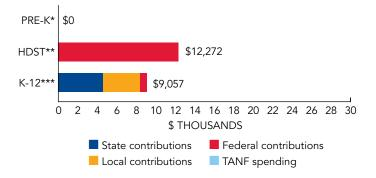
Total state pre-K spending	\$O
Local match required?N	A
State Head Start spending	\$0
State spending per child enrolled	\$0
All reported spending per child enrolled*	\$0

 Pre-K programs may receive additional funds from federal or local sources that are not included in this figure.

\*\* Head Start per-child spending includes funding only for 3- and 4-year-olds.

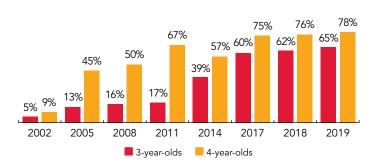
\*\*\* K–12 expenditures include capital spending as well as current operating expenditures.

### SPENDING PER CHILD ENROLLED

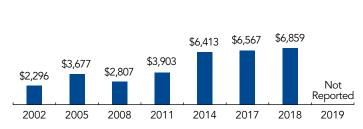


# Vermont

#### PERCENT OF STATE POPULATION ENROLLED



#### STATE SPENDING PER CHILD ENROLLED (2019 DOLLARS)



#### OVERVIEW

Vermont preschool enrolled 8,962 children in 2018-2019, an increase of 147 children from the prior year. Vermont did not report spending for the 2018-2019 school year. Vermont met 7 of 10 quality standards benchmarks.

#### WHAT'S NEW

The Vermont Agency of Education (AOE) and Agency of Human Services (AHS) continue the process of designing a new joint-agency Pre-K Monitoring System. The new monitoring system builds upon existing monitoring systems and procedures to assess the quality of the state's approved private and public universal pre-K (UPK) programs. The system scales up the State's focus on components of a high-quality, effective, pre-K education program across the many types of settings in which it is offered.

#### BACKGROUND

Vermont, in 1987, created the Vermont Early Education Initiative (EEI), an annual competitive grant program to finance early education opportunities for at-risk 3- to 5-year-olds. In 2007, legislation expanded publicly funded prekindergarten education for 4-year-old children in public schools and private programs and provided funding through the state's Education Fund, similar to K–12, pro-rated based on a model of 10 hours per week.

In 2014, new legislation, Act 166, required all public school districts to offer UPK for every 3-, 4-, and 5-year-old child not enrolled in kindergarten, for a minimum of 10 hours per week for 35 weeks annually. UPK was fully implemented beginning in the 2016-2017 school year, with pre-K provided through school district operated programs and in contractual partnerships with state-approved public and private programs. Funding for Act 166 is a mix of federal, state, and local dollars. Federal funding in 2018-2019 came from various sources, including carryover funding from Vermont's \$33 million, 4-year federal Preschool Expansion Grant.

Act 166 also requires an annual legislative evaluation of the state's pre-K efforts that includes the number of children and programs participating in UPK, child progress monitoring data, and quality rating and improvement system (QRIS) level information. All Vermont state pre-K programs are required to attain at least four of five stars in Vermont's QRIS, Step Ahead Recognition Systems (STARS), or hold NAEYC accreditation. STARS requires structured observations of classroom quality using the ECERS or CLASS. Licensed educators with an endorsement in early childhood education and/or early childhood special education are required to be lead teachers in all public school UPK classrooms. For private UPK programs, the licensed educator is required to oversee lead teachers in private UPK classrooms to ensure implementation of UPK education for each child.



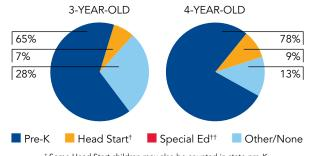
\* Vermont did not report spending for the 2018-2019 school year so spending was estimated based on 2017-2018 reported data.

## **VERMONT UNIVERSAL PREKINDERGARTEN EDUCATION (ACT 166)**

# ACCESS

Total state pre-K enrollment	2
School districts that offer state program1009	%
Income requirement No income requirement	۱t
Minimum hours of operation10 hours/wee	۰k
Operating scheduleSchool or academic yea	ar
Special education enrollment, ages 3 and 4 1,26	2
Federally funded Head Start enrollment, ages 3 and 4	5
State-funded Head Start enrollment, ages 3 and 4	0

### PERCENT OF POPULATION ENROLLED IN PUBLIC ECE



<sup>†</sup> Some Head Start children may also be counted in state pre-K. <sup>††</sup> Estimates children in special education not also enrolled in state pre-K or Head Start.

# **QUALITY STANDARDS CHECKLIST**

POLICY	VT PRE-K REQUIREMENT	BENCHMARK	REQUIREMENT MEETS BENCHMARK?
Early learning & development standards	Comprehensive, aligned, supported, culturally sensitive	Comprehensive, aligned, supported, culturally sensitive	
Curriculum supports	Approval process & supports	Approval process & supports	$\checkmark$
Teacher degree	BA (public); BA for lead teacher, AA for classroom teacher (nonpublic)	ВА	
Teacher specialized training	ECE, CD, Elem. Ed. with ECE, ECE SpEd (public); ECE, CD (nonpublic)	Specializing in pre-K	
Assistant teacher degree	HSD	CDA or equivalent	
Staff professional development	9 credit hours/7 years (public teachers); 15 hours/year (assistants & nonpublic teachers); PD plans	For teachers & assistants: At least 15 hours/year; individual PD plans; coaching	
Maximum class size	20 (3- & 4-year-olds)	20 or lower	
Staff-child ratio	1:10 (3- & 4-year-olds)	1:10 or better	$\checkmark$
Screening & referral	Vision, hearing, health & more	Vision, hearing & health screenings; & referral	
Continuous quality improvement system	Structured classroom observations; Data used for program improvement	Structured classroom observations; data used for program improvement	

For more information about the benchmarks, see the Executive Summary and Roadmap to State Profile Pages.

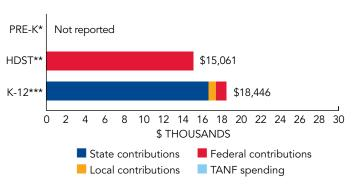
# RESOURCES

Total state pre-K spending	Not reported
Local match required?	No
State Head Start spending	\$0
State spending per child enrolled	Not reported
All reported spending per child enrolled*	Not reported

\* Pre-K programs may receive additional funds from federal or local sources that are not included in this figure.

\*\* Head Start per-child spending includes funding only for 3- and 4-year-olds.

\*\*\* K-12 expenditures include capital spending as well as current operating expenditures.



## SPENDING PER CHILD ENROLLED

# Virginia

PERCENT OF STATE POPULATION ENROLLED

### STATE SPENDING PER CHILD ENROLLED (2019 DOLLARS)



#### OVERVIEW

Virginia preschool enrolled 17,657 children in 2018-2019, a decrease of 302 children from the prior year. State funding totaled \$70,049,572, down \$1,519,203 (2%), adjusted for inflation, since last year. State spending per child equaled \$3,967 in 2018-2019, down \$18 from 2017-2018, adjusted for inflation. Virginia met 6 of 10 quality standards benchmarks.

#### WHAT'S NEW

The Virginia Department of Education was awarded a renewal Preschool Development Grant Birth through Five award in 2019 for \$11.1 million annually through 2022 to continue the work that began in 2018. These funds will support Virginia to build local community networks of all publicly-funded birth-five providers across the state. These networks will collaborate to increase access to care for families as well as measure and support quality experiences.

Additionally, in July 2019, the Governor established Executive Directive Four, which directed Virginia to establish a state leadership team to accomplish four goals: 1) conduct a series of listening sessions around the state, 2) develop a proposal to increase access for all at-risk threes and fours, 3) develop a uniform measurement and improvement system for all B–5 programs taking public funds, and 4) propose a plan for consolidation of state oversight of B–5 programs. These recommendations are resulted in proposed legislation and budget proposal for the 2020 legislative session. The proposed legislation will establish a unified public-private early care and education system that is administered by the VDOE and the Board of Education, including the creation of a uniform quality measurement and improvement system. The budget proposal includes over \$94.8 million over the biennium to increase access to quality programs for 3- and 4-year-olds and support early educator wages.

#### BACKGROUND

The Virginia Preschool Initiative (VPI) began in 1995 to serve at-risk 4-year-olds not enrolled in existing preschool programs. During the 2018-2019 school year, VPI programs operated in 96% of eligible school divisions. Programs are required to operate for a minimum of three hours per day, though 97% of children attend full-day programs throughout the school year. VPI is funded by state lottery revenues as well as a required local match. Funding for VPI is available to school divisions where there are at-risk 4-year-olds who are not served by Head Start.

Virginia's federal Preschool Development Grant (PDG) program, VPI+, expands services to 4-year-olds in high needs communities. The state served an additional 1,485 students in 2018-2019 through this program. PDG funding was also used to enhance the quality of 2,285 VPI slots during the same year. The General Assembly provided \$6,139,559 to sustain PDG funded slots during the 2019-2020 school year, after the grant ends.

VPI eligibility has always been based on risk factors including, but not limited to: family income at or below 200% FPL, family income at or below 350% FPL for students with special needs or disabilities, homelessness, or parent(s) with limited education. A total of 15% of slots can be filled using locally determined eligibility criteria.

In 2011, VPI was evaluated for both program quality and child outcomes by the Curry School of Education at the University of Virginia. VPI programs participate in a state-directed Continuous Improvement and Monitoring Process. This process includes a two-year period involving a self-study, goal setting, and monitoring by the Virginia Department of Education (first year desk review with improvement plan, second year onsite visit with follow-up from year one). VPI programs participate in this process once every four years.

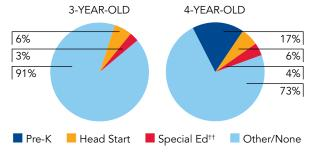
		RESOURCE RANKINGS		TOTAL BENCHMARKS MET
4-YEAR-OLDS	3-YEAR-OLDS	STATE SPENDING	ALL REPORTED SPENDING	BENCHWARKS WET
31	None Served	31	26	6

# VIRGINIA PRESCHOOL INITIATIVE

# ACCESS

Total state pre-K enrollment 17,657
School districts that offer state program91% (school divisions)
Income requirement
Minimum hours of operation 3 hours/day; 5 days/week
Operating schedule School or academic year
Special education enrollment, ages 3 and 4 10,794
Federally funded Head Start enrollment, ages 3 and 4 11,579
State-funded Head Start enrollment, ages 3 and 40

### PERCENT OF POPULATION ENROLLED IN PUBLIC ECE



<sup>++</sup> Estimates children in special education not also enrolled in state pre-K or Head Start.

			REQUIREMENT MEETS
POLICY	VA PRE-K REQUIREMENT	BENCHMARK	BENCHMARK?
Early learning & development standards	Comprehensive, aligned, supported, culturally sensitive	Comprehensive, aligned, supported, culturally sensitive	
Curriculum supports	Approval process & supports	Approval process & supports	
Teacher degree	BA (public); HSD (nonpublic)	ВА	
Teacher specialized training	ECE, CD, or CDA	Specializing in pre-K	$\checkmark$
Assistant teacher degree	HSD (public); None (nonpublic)	CDA or equivalent	
Staff professional development	15 hours/year	For teachers & assistants: At least 15 hours/year; individual PD plans; coaching	
Maximum class size	18 (4-year-olds)	20 or lower	
Staff-child ratio	1:9 (4-year-olds)	1:10 or better	$\checkmark$
Screening & referral	Vision, hearing, health & more; Referrals not required	Vision, hearing & health screenings; & referral	
Continuous quality improvement system	Structured classroom observations; Data used for program improvement	Structured classroom observations; data used for program improvement	

For more information about the benchmarks, see the Executive Summary and Roadmap to State Profile Pages.

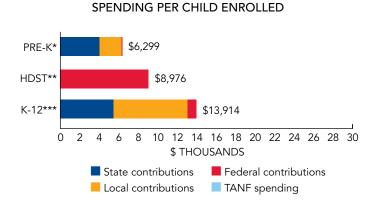
# **RESOURCES**

Total state pre-K spending	\$70,049,572
Local match required?	Yes
State Head Start spending	\$0
State spending per child enrolled	\$3,967
All reported spending per child enrolled*	\$6,299

Pre-K programs may receive additional funds from federal or local sources that are not included in this figure.

\*\* Head Start per-child spending includes funding only for 3- and 4-year-olds.

\*\*\* K-12 expenditures include capital spending as well as current operating expenditures.



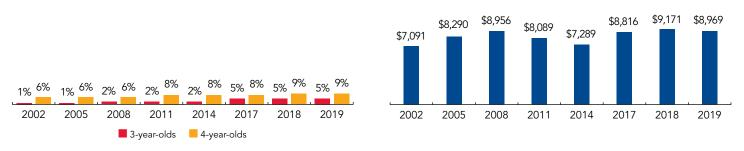
6

# **QUALITY STANDARDS CHECKLIST**

# Washington

PERCENT OF STATE POPULATION ENROLLED

#### STATE SPENDING PER CHILD ENROLLED (2019 DOLLARS)



#### **OVERVIEW**

Washington preschool enrolled 13,491 children in 2018-2019, an increase of 1,000 children from the prior year. State funding totaled \$121,004,051, up \$6,454,018 (6%), adjusted for inflation, since last year. State spending per child equaled \$8,969 in 2018-2019, down \$201 from 2017-2018, adjusted for inflation. Washington met 8 of 10 quality standards benchmarks.

#### WHAT'S NEW

The Washington State Department of Children, Youth, and Families (DCYF) was awarded a federal Preschool Development Grant Birth through Five renewal award in 2019 for \$11.18 million annually through 2022 to strengthen and build integrated services across early learning including the development of a coordination and referral system for families; improved kindergarten transitions for children furthest from opportunity; development of a shared services model; increasing and sustaining inclusive classroom environments; and expansion of high quality experiences for infants and toddlers. The renewal grant provides DCYF the opportunity to implement Early ECEAP for 144 infants and toddlers and their families in 10 Washington communities.

In 2018, the Washington Department of Early Learning merged into the new Department of Children, Youth and Families which oversees early learning programs along with child protective services and foster care. On July 1, 2019, juvenile rehabilitation services also joined the department. Washington continues to expand access to preschool toward the state's goal of enrolling all eligible children by 2022-2023, while also increasing the funded rate per slot. New aligned performance standards were released in 2018 and additional releases aligned with child care licensing requirements were released in 2019. In July of 2020, updated quality rating and improvement system (QRIS) standards will be released.

Statewide implementation of EMPath's Mobility Mentoring<sup>®</sup> as a family engagement approach occurred in 2018-2019 after three years of piloting. This approach uses coaching methods rooted in brain science to improve focus, planning, and decision-making. Participants set and achieve future-oriented goals and increase family well-being and economic mobility despite the immediate challenges of poverty. Pilot data demonstrates statistically significant growth for families.

#### BACKGROUND

The Washington Department of Children, Youth, and Families has a goal to ensure 90% of children in the state are ready for kindergarten by 2020 with race and income eliminated as predictors of their readiness. The state Early Childhood Education and Assistance Program (ECEAP), created in 1985 to prepare 3- and 4-year-olds from low-income families for success in school and in life, is a big part of the state's strategy to accomplish this goal. In recent years, both funding and enrollment for ECEAP have been growing. ECEAP funding comes from the state general fund, the Education Legacy Trust Account funded by estate taxes, and the "opportunity pathways account" financed by lottery proceeds. In 2010, the state Legislature established the ECEAP as a statutory entitlement for all eligible children, not funded by Head Start, by the 2018-2019 school year—a deadline recently extended to 2022- 2023.

ECEAP focuses on the whole child and provides comprehensive nutrition, health, education and family support services to Washington's most at-risk young children. To be eligible for ECEAP, children must be 3- or 4-years-old and live in households with an income at or below 110% of FPL, or have an IEP (regardless of income). Up to 10% of ECEAP enrollment may include children whose families do not meet the poverty requirement but experience other risk factors that could jeopardize learning, development, or school success.

ACCESS RANKINGS		RESOURCE RANKINGS		TOTAL
4-YEAR-OLDS	3-YEAR-OLDS	STATE SPENDING	ALL REPORTED SPENDING	BENCHMARKS MET
38	16	4		8

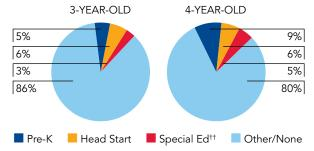
# EARLY CHILDHOOD EDUCATION AND ASSISTANCE PROGRAM (ECEAP)

# ACCESS

Total state pre-K enrollment
School districts that offer state program
Income requirement110% FPL
Minimum hours of operation 2.5 hours/day
Operating scheduleSchool year (part- & school day)
Special education enrollment, ages 3 and 4 9,915
Federally funded Head Start enrollment, ages 3 and 4 10,857
State-funded Head Start enrollment, ages 3 and 40

**QUALITY STANDARDS CHECKLIST** 

# PERCENT OF POPULATION ENROLLED IN PUBLIC ECE



<sup>++</sup> Estimates children in special education not also enrolled in state pre-K or Head Start.

POLICY	WA PRE-K REQUIREMENT	BENCHMARK	REQUIREMENT MEETS BENCHMARK?
Early learning & development standards	Comprehensive, aligned, supported, culturally sensitive	Comprehensive, aligned, supported, culturally sensitive	
Curriculum supports	Approval process & supports	Approval process & supports	
Teacher degree	AA	ВА	
Teacher specialized training	ECE, CD, ECE SpEd	Specializing in pre-K	$\checkmark$
Assistant teacher degree	CDA, 12 ECE credits, WA State ECE Certificate	CDA or equivalent	
Staff professional development	20 hours/year (teachers); 15 hours/year (assistants); PD plans (some teachers & assistants); Coaching	For teachers & assistants: At least 15 hours/year; individual PD plans; coaching	
Maximum class size	20 (3- & 4-year-olds)	20 or lower	
Staff-child ratio	1:10 (3- & 4-year-olds)	1:10 or better	$\checkmark$
Screening & referral	Vision, hearing, health & more	Vision, hearing & health screenings; & referral	
Continuous quality improvement system	Structured classroom observations; Data used for program improvement	Structured classroom observations; data used for program improvement	

For more information about the benchmarks, see the Executive Summary and Roadmap to State Profile Pages.

## RESOURCES

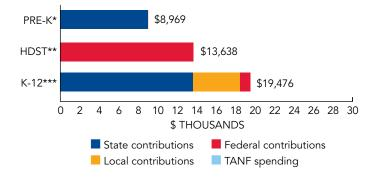
Total state pre-K spending\$12	21,004,051
Local match required?	No
State Head Start spending	\$0
State spending per child enrolled	\$8,969
All reported spending per child enrolled*	\$8,969

 Pre-K programs may receive additional funds from federal or local sources that are not included in this figure.

\*\* Head Start per-child spending includes funding only for 3- and 4-year-olds.

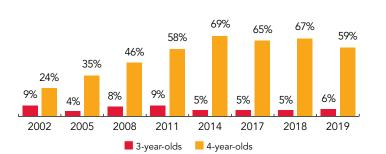
\*\*\* K-12 expenditures include capital spending as well as current operating expenditures.



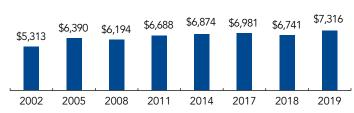


# WestVirginia

PERCENT OF STATE POPULATION ENROLLED



STATE SPENDING PER CHILD ENROLLED (2019 DOLLARS)



#### **OVERVIEW**

West Virginia preschool enrolled 13,534 children in 2018-2019, a decrease of 1,567 children from the prior year. State funding totaled \$93,905,795 and \$5,103,229 in TANF funds were also used to support the program, down \$2,784,511 (3%), adjusted for inflation, since last year. State spending per child (including TANF funds) equaled \$7,316 in 2018-2019, up \$575 from 2017-2018, adjusted for inflation. West Virginia met 9 of 10 quality standards benchmarks.

#### WHAT'S NEW

During the 2017 legislative session, the age eligibility date for West Virginia Universal Pre-K was changed from September 1 to July 1 beginning with the 2018-2019 school year. The decrease in pre-K enrollment and participation rates are attributed to changes of the age eligibility date for pre-K instituted in West Virginia code. Preliminary enrollment data for the 2019-2020 school year indicates increased enrollment and participation.

#### BACKGROUND

West Virginia introduced public preschool in 1983 for 3- and 4-year-olds through the Public School Early Childhood Education program, after the state allowed local school boards to serve children before kindergarten. In 2002, legislation passed that required pre-K to be available to all 4-year-olds by 2012.

Today, West Virginia's Universal Pre-K System provides prekindergarten programs in all 55 counties in the state, serving 4-year-olds, as well as some 3-year-olds with special needs, and some kindergarten-eligible children if it is determined that kindergarten placement is not in the child's best interest.

Public schools receive West Virginia Universal Pre-K funding directly, with half of all programs required to partner with child care centers, private prekindergarten, or Head Start agencies to meet demand. During the 2018-2019 school year, the collaboration rate was 82%. Programs are permitted to use additional funding from IDEA and federal Head Start.

The state has focused on improving program quality. As of July 2013, all new lead teachers in nonpublic settings are required to have at least a bachelor's degree in Early Childhood or a related field and, as of July 2014, all assistant teachers are required to apply for the Early Childhood Classroom Assistant Teacher Authorization, which requires a CDA or equivalent, as determined by the West Virginia Board of Education. West Virginia also increased instructional days per year and hours per week to at least 1,500 minutes (25 hours) of instruction per week and 48,000 minutes (800 hours) of instruction per year. Programs must operate no fewer than four days per week to meet annual and weekly operational requirements.

The West Virginia Universal Pre-K program is undergoing a multiyear study to assess the effects of program participation. Programs develop monitoring systems to offer ongoing continuous quality improvement, using monitoring tools recognized by a local collaborative team. Children are assessed three times per year using the Early Learning Scale, and this information is used to track child and program outcomes over time, guide teacher professional development and coaching, make adjustments to curricula, and measure kindergarten readiness.

ACCESS RANKINGS		RESOURCE RANKINGS		TOTAL
4-YEAR-OLDS	3-YEAR-OLDS	STATE SPENDING	ALL REPORTED SPENDING	BENCHMARKS MET
8	15	8	4	9

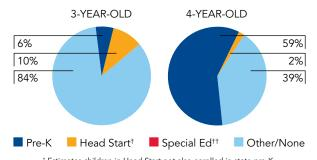
## WEST VIRGINIA UNIVERSAL PRE-K

**QUALITY STANDARDS CHECKLIST** 

# ACCESS

Total state pre-K enrollment
School districts that offer state program100% (counties/parishes)
Income requirement No income requirement
Minimum hours of operation25 hours/week; 4 days/week
Operating schedule School or academic year
Special education enrollment, ages 3 and 4 2,738
Federally funded Head Start enrollment, ages 3 and 4 6,781
State-funded Head Start enrollment, ages 3 and 40

### PERCENT OF POPULATION ENROLLED IN PUBLIC ECE



<sup>†</sup> Estimates children in Head Start not also enrolled in state pre-K. <sup>††</sup> Estimates children in special education not also enrolled in state pre-K or Head Start.

POLICY	WV PRE-K REQUIREMENT	BENCHMARK	REQUIREMENT MEETS BENCHMARK?
Early learning & development standards	Comprehensive, aligned, supported, culturally sensitive	Comprehensive, aligned, supported, culturally sensitive	
Curriculum supports	Approval process & supports	Approval process & supports	$\checkmark$
Teacher degree	ВА	ВА	
Teacher specialized training	ECE, CD, ECE SpEd	Specializing in pre-K	$\checkmark$
Assistant teacher degree	CDA	CDA or equivalent	
Staff professional development	15 hours/year (all teachers & non- public assistant teachers), 18 hours/year (public assistant teachers); PD plans	For teachers & assistants: At least 15 hours/year; individual PD plans; coaching	
Maximum class size	20 (3- & 4-year-olds)	20 or lower	
Staff-child ratio	1:10 (3- & 4-year-olds)	1:10 or better	$\checkmark$
Screening & referral	Vision, hearing, health & more	Vision, hearing & health screenings; & referral	
Continuous quality improvement system	Structured classroom observations; Data used for program improvement	Structured classroom observations; data used for program improvement	

For more information about the benchmarks, see the Executive Summary and Roadmap to State Profile Pages.

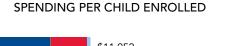
# RESOURCES

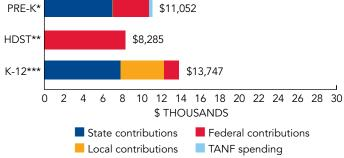
Total state pre-K spending	\$99,009,024
Local match required?	No
State Head Start spending	\$0
State spending per child enrolled	\$7,316
All reported spending per child enrolled*	\$11,052

 Pre-K programs may receive additional funds from federal or local sources that are not included in this figure.

\*\* Head Start per-child spending includes funding only for 3- and 4-year-olds.

\*\*\* K-12 expenditures include capital spending as well as current operating expenditures.

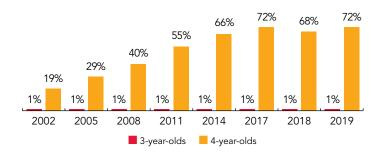


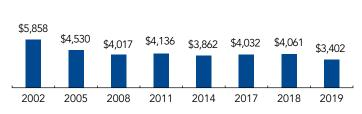


# Wisconsin

### PERCENT OF STATE POPULATION ENROLLED

#### STATE SPENDING PER CHILD ENROLLED (2019 DOLLARS)





#### OVERVIEW

Wisconsin preschool enrolled 51,618 children in 2018-2019, an increase of 2,831 children from the prior year. State funding totaled \$175,620,801, down \$22,488,770 (11%), adjusted for inflation, since last year. State spending per child equaled \$3,402 on average in 2018-2019, down \$658 from 2017-2018, adjusted for inflation. Wisconsin met an average of 3 of 10 quality standards benchmarks.

#### WHAT'S NEW

In 2019, the Wisconsin Department of Children and Families was awarded a Preschool Development Grant Birth through Five award for \$9.9 million to support development, planning, and coordination of the state's B–5 early learning system.

#### BACKGROUND

Since becoming a state in 1848, Wisconsin's Constitution has included a promise to provide free, voluntary education for 4-yearolds. School districts are not required to offer the Four-Year-Old Kindergarten program (4K), but if they do, it must be open to all age eligible children. During the 2018-2019 school year, 405 of 411 school districts offered the program (99%).

Funding for 4K is part of the overall school funding formula, funded at 50% of the funding for other grade levels. Districts receive 60% of full-day funding if they offer an additional 87.5 hours of parent outreach. Funds for 4K are distributed to public schools, which may subcontract and collaborate with private child-care centers, community-based programs, faith-based centers, family child care providers, or Head Start agencies. The state funds a total of 437 hours per year and operating schedules are locally determined. Most programs operate part-day, four or five days per week; while some operate full-day, two or three days per week.

The Wisconsin Head Start State Supplement program is a separate program offering supplemental state funding to federal Head Start grantees to provide comprehensive early childhood education for Early Head Start and Head Start eligible children and families. Participating programs follow the federal Head Start Performance Standards. Ongoing collaborative efforts bring together Head Start technical assistance and training with other professional development efforts at both the state and local levels.

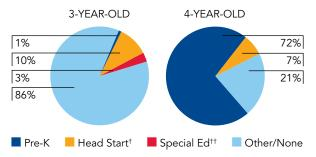
Wisconsin's overall support for state-funded preschool, including enrollment and funding for both the 4K program and Head Start State Supplement, is depicted in the first two pages of this state profile. The third page focuses solely on the 4K program and the fourth page provides information on the Wisconsin Head Start State Supplement.

# WISCONSIN STATE OVERVIEW

# ACCESS

Total state pre-K enrollment	51,618
Special education enrollment, ages 3 and 4	. 8,930
Federally funded Head Start enrollment, ages 3 and 4	11,015
State-funded Head Start enrollment, ages 3 and 4	615

# PERCENT OF POPULATION ENROLLED IN PUBLIC ECE

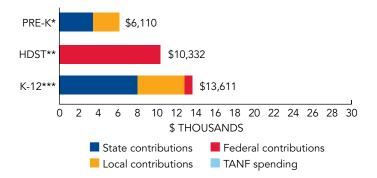


 $^{\rm +}$  Some Head Start children may also be counted in state pre-K (4K).  $^{\rm ++}$  Estimates children in special education not also enrolled in state pre-K or Head Start.

# RESOURCES

Total state pre-K spending	\$175,620,801
State Head Start spending	\$6,264,100
State spending per child enrolled	\$3,402
All reported spending per child enrolled*	\$6,110

#### SPENDING PER CHILD ENROLLED



 Pre-K programs may receive additional funds from federal or local sources that are not included in this figure.

\*\* Head Start per-child spending includes funding only for 3- and 4-year-olds.

\*\*\* K-12 expenditures include capital spending as well as current operating expenditures.

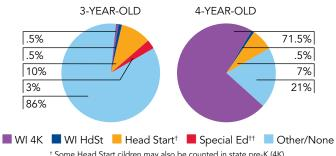
	ANKINGS	RESOURCE	RANKINGS	TOTAL
4-YEAR-OLDS	3-YEAR-OLDS	STATE SPENDING	ALL REPORTED SPENDING	BENCHMARKS MET
5	29	35	29	3

# WISCONSIN FOUR-YEAR-OLD KINDERGARTEN (4K)

# ACCESS

Total state pre-K enrollment	51,003
School districts that offer state program	
Income requirement	. No income requirement
Minimum hours of operation	2.5 hours/day
Operating schedule	Determined locally

# PERCENT OF POPULATION ENROLLED IN PUBLIC ECE



<sup>†</sup> Some Head Start cildren may also be counted in state pre-K (4K).
<sup>††</sup> Estimates children in special education not also enrolled in state pre-K or Head Start.

POLICY	WI 4K REQUIREMENT	BENCHMARK	REQUIREMENT MEETS BENCHMARK?
Early learning & development standards	Comprehensive, aligned with other state standards, supported, culturally sensitive	Comprehensive, aligned, supported, culturally sensitive	
Curriculum supports	Approval process & supports	Approval process & supports	$\checkmark$
Teacher degree	ВА	BA	
Teacher specialized training	ECE	Specializing in pre-K	$\checkmark$
Assistant teacher degree	Other	CDA or equivalent	
Staff professional development	PD plans (public teachers); Coaching (some nonpublic)	For teachers & assistants: At least 15 hours/year; individual PD plans; coaching	
Maximum class size	Determined locally (3- & 4-year-olds)	20 or lower	
Staff-child ratio	Determined locally (3- & 4-year-olds)	1:10 or better	
Screening & referral	Immunizations, medical examinations; Referrals determined locally	Vision, hearing & health screenings; & referral	
Continuous quality improvement system	Determined locally	Structured classroom observations; data used for program improvement	

For more information about the benchmarks, see the Executive Summary and Roadmap to State Profile Pages.

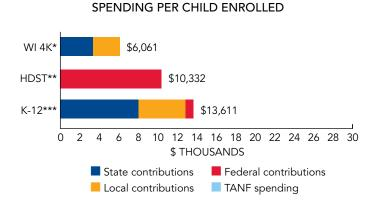
# **RESOURCES**

Total state pre-K spending	\$169,356,701
Local match required?	No
State spending per child enrolled	\$3,321
All reported spending per child enrolled*	\$6,061

Pre-K programs may receive additional funds from federal or local sources that are not included in this figure.

\*\* Head Start per-child spending includes funding only for 3- and 4-year-olds.

\*\*\* K-12 expenditures include capital spending as well as current operating expenditures.



3

# **QUALITY STANDARDS CHECKLIST**

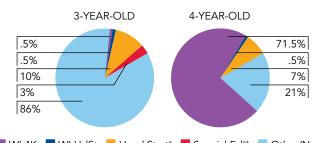
# WISCONSIN HEAD START STATE SUPPLEMENT

# ACCESS

Total state pre-K enrollment
School districts that offer state program
Income requirement Per Federal HdSt requirements
Minimum hours of operation
Operating schedule Determined locally

**QUALITY STANDARDS CHECKLIST** 

#### PERCENT OF POPULATION ENROLLED IN PUBLIC ECE



■ WI 4K ■ WI HdSt ■ Head Start<sup>↑</sup> ■ Special Ed<sup>†↑</sup> ■ Other/None <sup>↑</sup> Some Head Start cildren may also be counted in state pre-K (4K). <sup>↑↑</sup> Estimates children in special education not also enrolled in state pre-K or Head Start.

POLICY	WI HDST REQUIREMENT	BENCHMARK	REQUIREMENT MEETS BENCHMARK?
Early learning & development standards	Comprehensive, aligned, supported, culturally sensitive	Comprehensive, aligned, supported, culturally sensitive	
Curriculum supports	Approval process & supports	Approval process & supports	
Teacher degree	AA	ВА	
Teacher specialized training	ECE, Per Federal HdSt requirements	Specializing in pre-K	$\checkmark$
Assistant teacher degree	CDA	CDA or equivalent	
Staff professional development	15 hours/year	For teachers & assistants: At least 15 hours/year; individual PD plans; coaching	
Maximum class size	17 (3-year-olds); 20 (4-year-olds)	20 or lower	
Staff-child ratio	2:17 (3-year-olds); 1:10 (4-year-olds)	1:10 or better	$\checkmark$
Screening & referral	Vision, hearing, health & more	Vision, hearing & health screenings; & referral	
Continuous quality improvement system	Per Federal Head Start Standards; Data used for program improvement at local level only	Structured classroom observations; data used for program improvement	

For more information about the benchmarks, see the Executive Summary and Roadmap to State Profile Pages.

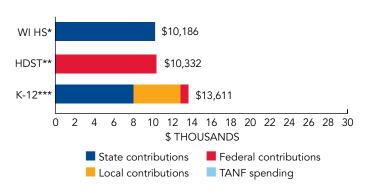
# RESOURCES

Total state pre-K spending	\$6,264,100
Local match required?	No
State spending per child enrolled	\$10,186
All reported spending per child enrolled*	\$10,186

 Pre-K programs may receive additional funds from federal or local sources that are not included in this figure.

\*\* Head Start per-child spending includes funding only for 3- and 4-year-olds.

\*\*\* K-12 expenditures include capital spending as well as current operating expenditures.



#### Data are for the 2018-2019 school year, unless otherwise noted.

#### SPENDING PER CHILD ENROLLED

Wyoming

# NO PROGRAM

The state of Wyoming does not offer a state-funded preschool program according to the definitions used in this report. However, the state does provide support for other early childhood education programs. Local school districts can use a portion of Title I funding for early childhood education. The Wyoming Department of Health (WDH) administers a statewide developmental preschool system to provide IDEA services for 3- to 5-year-olds, and the Wyoming Department of Family Services (DFS) administers the TANF program through a competitive grant process which funds high-quality preschool services for children whose families qualify for TANF.

In 2019, the Wyoming Department of Education (WDE) distributed \$3 million to eight preschools serving low-income children. Another \$397,300 in federal funding supports the Early Childhood Community Partnership Grant program, also administered by DFS, to develop, enhance, and sustain high-quality early childhood education programs. DFS also licenses several programs through the University of Wyoming, community colleges, school districts, and private preschool and child care facilities to provide academic instruction. Both licensed and non-licensed programs are able to pursue accreditation through the National Association for the Education of Young Children (NAEYC).

The Wyoming Early Childhood State Advisory Council was created in 2010 and is a collaboration of individuals across multiple disciplines. The council's mission is to serve Wyoming children and families by facilitating statewide collaboration, evaluating the early childhood system, and making recommendations to the governor, lawmakers, and state agencies. The Wyoming Advisory Panel for Students with Disabilities functions in the same capacity, with a focus on students qualifying and receiving special education services.

In 2013, the state adopted the comprehensive Wyoming Early Learning Foundations. The Foundations cover multiple domains including cognition and general knowledge, physical well-being/motor development, approaches toward learning, social/emotional development, and language development.

In December 2019, Wyoming received a \$2,098,776 million federal Preschool Development Grant Birth–Five award. The funding supports the state in addressing the following five activities: 1) conducting a statewide B–5 needs assessment; 2) developing a statewide B–5 strategic plan; 3) maximizing parental knowledge and choice; 4) sharing best practices among early childhood care and education (ECE) providers; and 5) improving overall program quality.

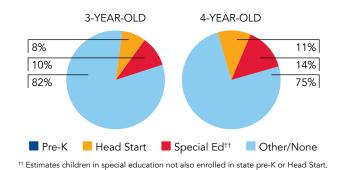
GS TOTAL BENCHMARKS MET
9m Program
•

### WYOMING

### ACCESS

Total state pre-K enrollment0
School districts that offer state program NA
Income requirementNA
Minimum hours of operationNA
Operating scheduleNA
Special education enrollment, ages 3 and 4 2,087
Federally funded Head Start enrollment, ages 3 and 4 1,412
State-funded Head Start enrollment, ages 3 and 40

### PERCENT OF POPULATION ENROLLED IN PUBLIC ECE



**QUALITY STANDARDS CHECKLIST** 

# NO PROGRAM

### RESOURCES

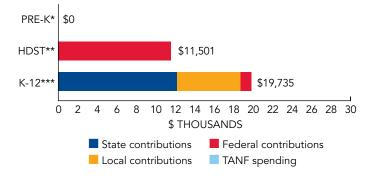
Total state pre-K spending	\$0
Local match required?	NA
State Head Start spending	\$0
State spending per child enrolled	\$0
All reported spending per child enrolled*	\$0

 Pre-K programs may receive additional funds from federal or local sources that are not included in this figure.

\*\* Head Start per-child spending includes funding only for 3- and 4-year-olds.

\*\*\* K-12 expenditures include capital spending as well as current operating expenditures.

### SPENDING PER CHILD ENROLLED





## NO PROGRAM

American Samoa does not provide publicly funded preschool as defined in this report but does support early childhood education in several other ways. The Early Childhood Education/Head Start (ECE/HS) division is housed within the American Samoa Department of Education (ASDOE). The ASDOE and both elementary and secondary schools operate early childhood education centers.

The American Samoa Children's Cabinet serves as the territory's early childhood advisory council. The Cabinet operates under the Office of the Governor and includes representation from the ASDOE, the Department of Human and Social Services, and the Department of Health.

American Samoa's early learning guidelines, for children ages 3 to 5, address multiple domains including social and emotional development, mathematics, science, approaches to learning, logic and reasoning, social studies, physical development and health, language development, literacy, English language development, and creative arts expression. The early learning guidelines are aligned with the Head Start Child Development and Learning Framework.

As of January 2017, American Samoa was in the late stages of developing a quality rating and improvement system (QRIS) with components including parent engagement, administration, professional development, and health/safety.



THE STATE OF PRESCHOOL 2019 - STATE PRESCHOOL YEARBOOK - NATIONAL INSTITUTE FOR EARLY EDUCATION RESEARCH - WWW.NIEER.ORG

### **AMERICAN SAMOA**

### ACCESS

Total state pre-K enrollment 0
School districts that offer state program NA
Income requirementNA
Minimum hours of operationNA
Operating scheduleNA
Special education enrollment, ages 3 and 4 40
Federally funded Head Start enrollment, ages 3 and 4 1,332
State-funded Head Start enrollment, ages 3 and 40

### QUALITY STANDARDS CHECKLIST

# NO PROGRAM

### RESOURCES

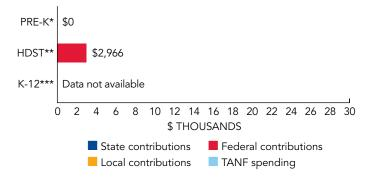
\$0
NA
\$0
\$0
\$0

\* Pre-K programs may receive additional funds from federal or local sources that are not included in this figure.

\*\* Head Start per-child spending includes funding only for 3- and 4-year-olds.

\*\*\* K-12 expenditures include capital spending as well as current operating expenditures.

### SPENDING PER CHILD ENROLLED



### Commonwealth of the Northern Mariana Islands

### NO PROGRAM

Although the Commonwealth of the Northern Mariana Islands (CNMI) does not provide state-funded preschool as defined in this report, the territory does support early education in other ways. Since 1984, the CNMI Public School System has operated the Head Start program in 9 centers across multiple islands, providing two center-based program options: double session (half-day) and full-day. During the 2017-2018 school year, there were 192 enrollment slots allocated to the half-day variation that offered services four days per week, 152 days per year, in both the morning and the afternoon. The remaining 204 slots operated a standard full-day with 6.5 hours of planned class operations, 5 days a week, 160 days per year. The CNMI Head Start program served approximately 396 preschool-aged children in 2018-2019, and provided specialized services for young children with special needs.

Since February 2015, the CNMI continues to be the lone grantee in the Outer Pacific to be awarded the Early Head Start- Child Care Partnership Grant. The program operates for eight hours a day, five days a week for the full calendar year (222 instructional days). In 2017-2018, the program served a total of 64 infants and toddlers, ages six weeks to three years old. Forty-eight of the enrolled slots are in grantee-operated classrooms, and the remaining 16 slots are allocated as partnership slots. The Northern Marianas International School is the lone partnership site that has two classrooms serving Early Head Start enrolled children.

CNMI have early learning guidelines for children birth through age five which address multiple domains, including logic and reasoning, social studies, physical development and health, language development, literacy, mathematics, science, English language development, social and emotional development, approaches to learning, and creative arts expression. The guidelines are aligned with the Head Start Child Development and Learning Framework.

CNMI is currently piloting a quality rating and improvement system (QRIS), providing reviews, ratings, coaching and technical assistance to eight local care providers. Program quality assessment tools are already used for quality assurance and monitoring, and are now incorporated as one component of the QRIS.

In December 2019, the CNMI was awarded \$2,125,989 under the Preschool Development Grant Birth through Five competition to support development, planning, and coordination of the territory's early learning system.

ACCESS RANKINGS	RESOURCE RANKINGS	TOTAL
4-YEAR-OLDS 3-YEAR-OLDS	STATE SPENDING ALL REPORTED SPENDING	BENCHMARKS MET
No Program	No Program	No Program

THE STATE OF PRESCHOOL 2019 - STATE PRESCHOOL YEARBOOK - NATIONAL INSTITUTE FOR EARLY EDUCATION RESEARCH - WWW.NIEER.ORG

### COMMONWEALTH OF THE NORTHERN MARIANA ISLANDS

### ACCESS

Total state pre-K enrollment0
School districts that offer state programNA
Income requirementNA
Minimum hours of operationNA
Operating scheduleNA
Special education enrollment, ages 3 and 4 70
Federally funded Head Start enrollment, ages 3 and 4 396
State-funded Head Start enrollment, ages 3 and 40

### QUALITY STANDARDS CHECKLIST

# NO PROGRAM

### RESOURCES

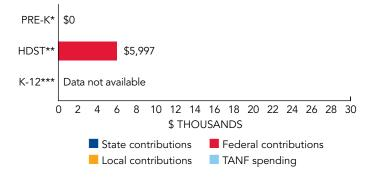
\$0
NA
\$0
\$0
\$0

 Pre-K programs may receive additional funds from federal or local sources that are not included in this figure.

\*\* Head Start per-child spending includes funding only for 3- and 4-year-olds.

\*\*\* K–12 expenditures include capital spending as well as current operating expenditures.

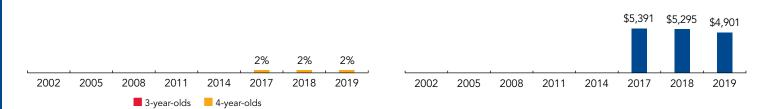
### SPENDING PER CHILD ENROLLED





### PERCENT OF STATE POPULATION ENROLLED

### STATE SPENDING PER CHILD ENROLLED (2019 DOLLARS)



### **OVERVIEW**

The Guam Department of Education Pilot Prekindergarten Program enrolled 72 children in 2018-2019, a slight increase from the prior year. State funding totaled \$352,876, down \$23,078 (6%), adjusted for inflation, since last year. State spending per child equaled \$4,901 in 2018-2019, down \$394 from 2017-2018, adjusted for inflation. Guam met 6 of 10 quality standards benchmarks.

### WHAT'S NEW

At the end of 2019, Guam was awarded \$1,000,000 under the Preschool Development Grant Birth through Five (PDG B–5) competition. Over the next year, the Guam Department of Public Health and Social Services will use this funding to implement goals and objectives to provide services to children from birth through age eight.

Additionally, on January 30, 2020, the Guam Education Board signed Resolution 2020 – 01 to be submitted to the Guam Legislature. The resolution includes additional funding in the amount of \$720,435 for the Early Childhood Education Pilot Pre-Kindergarten Program to expand to five additional schools, which will accommodate 90 additional students beginning in the 2021-2022 school year.

#### BACKGROUND

The Guam Department of Education's publicly funded Pilot Prekindergarten Program is available in all four regions of the territory's single school district. Each region has one Prekindergarten Program classroom located within a public school. All age-eligible children may enroll in the program, which has no income limit for eligibility. Guam's Prekindergarten Program operates six hours a day, five days a week, following the school year or academic calendar, and providing 978 hours of services per year. Both lunch and breakfast are served to children attending the program.

The program's maximum class size is 18 children, with a teacher-to-student ratio of 1 to 9. Lead teachers are required to have an associate degree with early childhood education specialization and either pre-K or pre-K to 2nd grade certification. Lead teachers also are required to participate in 30 clock hours of in-service professional development annually. Assistant teachers are required to hold a high school diploma, but are not required to participate in any professional development.

A formal evaluation of the program was conducted by the Guam Department of Education's Administrator for Research, Planning & Evaluation in 2018 and is currently under review by the Guam Education Board.



THE STATE OF PRESCHOOL 2019 - STATE PRESCHOOL YEARBOOK - NATIONAL INSTITUTE FOR EARLY EDUCATION RESEARCH - WWW.NIEER.ORG

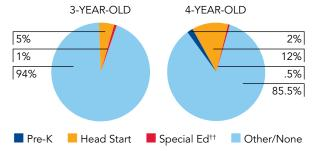
### GUAM DEPARTMENT OF EDUCATION PILOT PREKINDERGARTEN PROGRAM

### ACCESS

Total state pre-K enrollment
School districts that offer state program100%
Income requirement No income requirement
Minimum hours of operation 6 hours/day; 5 days/week
Operating scheduleSchool or academic year
Special education enrollment, ages 3 and 4
Federally funded Head Start enrollment, ages 3 and 4 534
State-funded Head Start enrollment, ages 3 and 40

**QUALITY STANDARDS CHECKLIST** 

### PERCENT OF POPULATION ENROLLED IN PUBLIC ECE



<sup>++</sup> Estimates children in special education not also enrolled in state pre-K or Head Start.

DECUIDEMENT

6

POLICY	GUAM PRE-K REQUIREMENT	BENCHMARK	REQUIREMENT MEETS BENCHMARK?
Early learning & development standards	Comprehensive, aligned, supported, culturally sensitive	Comprehensive, aligned, supported, culturally sensitive	
Curriculum supports	Approval process & supports	Approval process & supports	$\checkmark$
Teacher degree	AA	ВА	
Teacher specialized training	ECE	Specializing in pre-K	$\checkmark$
Assistant teacher degree	HSD	CDA or equivalent	
Staff professional development	30 hours/year (teachers only); PD plans (teachers only); Coaching	For teachers & assistants: At least 15 hours/year; individual PD plans; coaching	
Maximum class size	18 (4-year-olds)	20 or lower	
Staff-child ratio	1:9 (4-year-olds)	1:10 or better	$\checkmark$
Screening & referral	Immunizations, full physical exam, no vision or hearing	Vision, hearing & health screenings; & referral	
Continuous quality improvement system	Structured classroom observations; Data used for program improvement	Structured classroom observations; data used for program improvement	

For more information about the benchmarks, see the Executive Summary and Roadmap to State Profile Pages.

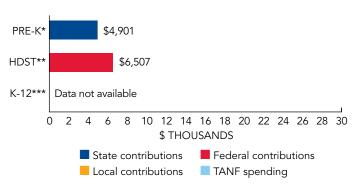
### RESOURCES

Total state pre-K spending	\$352,876
Local match required?	No
State Head Start spending	\$0
State spending per child enrolled	\$4,901
All reported spending per child enrolled*	\$4,901

 Pre-K programs may receive additional funds from federal or local sources that are not included in this figure.

\*\* Head Start per-child spending includes funding only for 3- and 4-year-olds.

\*\*\* K-12 expenditures include capital spending as well as current operating expenditures.



### SPENDING PER CHILD ENROLLED

### Palau

### NO PROGRAM

The Republic of Palau does not have a state-funded preschool program meeting the criteria of this report, but the territory does support other early childhood education initiatives. The Palau Community Action Agency operated center-based Head Start for 350 3- to 5-year-olds throughout the Republic's 16 states in 2018-2019. In addition, three of the predominant religious denominations (Roman Catholic, Seventh Day Adventist, and Palau Evangelical Church) have established private early childhood programs in Koror State. Many young children live in small communities outside Koror State and continue to lack access to early education because their communities do not meet the requirement that at least 10 eligible children enroll in the Head Start program. In these communities, the cost of access to and enrollment in private early childhood program is beyond parental means. However, in 2018-19, the Palau Ministry of Education continued to pilot 2 early childhood education programs serving 3- to 5-year-olds in the outlying states of Palau, specifically in Angaur and Kayangel states. These are areas that can only be accessed by boat and have populations of less than 10 preschool aged children.

The Palau Early Childhood Comprehensive System (PECCS) established a National Framework on Early Childhood Development for School Readiness which partners, families, communities and agencies to ensure the health and success of children in Palau.

The Ministry of Education has identified "expanding and improving comprehensive early childhood care and education, especially for the most vulnerable and disadvantaged children," as a chief goal. Ministry responsibilities include developing appropriate curricula for all public preschool, elementary school, and secondary school programs, and recommending minimum qualifications and requirements for preschool, elementary, and secondary school teachers.



THE STATE OF PRESCHOOL 2019 - STATE PRESCHOOL YEARBOOK - NATIONAL INSTITUTE FOR EARLY EDUCATION RESEARCH - WWW.NIEER.ORG

### PALAU

### ACCESS

Total state pre-K enrollment	0
School districts that offer state program	NA
Income requirement	NA
Minimum hours of operation	NA
Operating schedule	NA
Special education enrollment, ages 3 and 4	0
Federally funded Head Start enrollment, ages 3 and 4	350
State-funded Head Start enrollment, ages 3 and 4	0

### QUALITY STANDARDS CHECKLIST

# NO PROGRAM

### RESOURCES

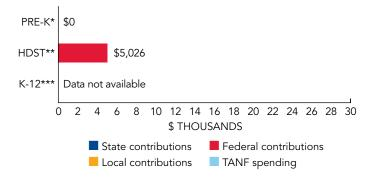
Total state pre-K spending	\$0
Local match required?	NA
State Head Start spending	\$0
State spending per child enrolled	\$0
All reported spending per child enrolled*	\$0

 Pre-K programs may receive additional funds from federal or local sources that are not included in this figure.

\*\* Head Start per-child spending includes funding only for 3- and 4-year-olds.

\*\*\* K-12 expenditures include capital spending as well as current operating expenditures.

### SPENDING PER CHILD ENROLLED



### Puerto Rico

## NO PROGRAM

Puerto Rico does not have a state-funded preschool program as defined in this report. However, the territory, which operates as one single school district, does support several early learning initiatives.

The Department of Education of Puerto Rico and the Puerto Rico Education Council oversee elementary and secondary public education, monitor academic standards, and issue licenses to educational institutions. Programs for preschool-aged children are administered by the Administration for Integral Child Care and Development (ACUDEN) and the Department of Education has authority over early childhood special education. There are seven levels of education in Puerto Rico. Level 1 is nursery school for children under age 4, which is optional and consists of Early Head Start, Head Start, and other prekindergarten programs. Level 2 is compulsory preschool, also known as kindergarten, which is mandatory for 5-year-olds.

Puerto Rico has a 16-member Early Childhood Advisory Board (ECAB) administered by ACUDEN with representation from agencies responsible for Head Start, child care, education, higher education, and other constituent groups. ECAB was responsible for developing Unidos por la Niñez Temprana (United for Early Childhood), Puerto Rico's plan for providing services to children from birth through 5 years. In collaboration with the Department of Education, the ECAB developed and promoted the use of the Early Learning Guidelines by all early learning programs. Teachers, directors, and supervisors across various early learning programs received training in implementing the guidelines.

Puerto Rico has a five level quality rating and improvement system (QRIS) to measure the quality of infant, toddler, and preschool centers. ACUDEN partnered with the University of Puerto Rico and other government agencies to create and validate Puerto Rico's QRIS whose identification symbol is the Pasito (meaning "baby step"), with five Pasitos identifying a high-quality center. It is a voluntary self-assessment used in both private and public sectors.

In December 2019, Puerto Rico was awarded \$5,647,875 under the Preschool Development Grant Birth through Five competition to support development, planning, and coordination of the territory's early learning system.

ACCESS RANKINGS	RESOURCE RANKINGS	TOTAL
4-YEAR-OLDS 3-YEAR-OLDS	STATE SPENDING ALL REPORTED SPENDING	BENCHMARKS MET
No Program	No Program	No Program

THE STATE OF PRESCHOOL 2019 - STATE PRESCHOOL YEARBOOK - NATIONAL INSTITUTE FOR EARLY EDUCATION RESEARCH - WWW.NIEER.ORG

### **PUERTO RICO**

### ACCESS

Total state pre-K enrollment	0
School districts that offer state program N	IA
Income requirementN	IA
Minimum hours of operationN	IA
Operating scheduleN	IA
Special education enrollment, ages 3 and 4 6,63	34
Federally funded Head Start enrollment, ages 3 and 4 26,68	30
State-funded Head Start enrollment, ages 3 and 4	0

### QUALITY STANDARDS CHECKLIST

### NO PROGRAM

### RESOURCES

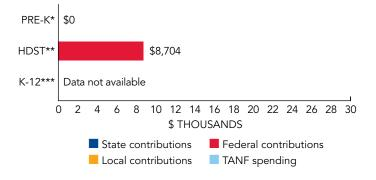
Total state pre-K spending	\$0
Local match required?	NA
State Head Start spending	\$0
State spending per child enrolled	\$0
All reported spending per child enrolled*	\$0

\* Pre-K programs may receive additional funds from federal or local sources that are not included in this figure.

\*\* Head Start per-child spending includes funding only for 3- and 4-year-olds.

\*\*\* K-12 expenditures include capital spending as well as current operating expenditures.

### SPENDING PER CHILD ENROLLED



Virgin Islands

### NO PROGRAM

The Virgin Islands does not provide a preschool program as defined by this report. However, the Department of Human Services, which houses the Office Preschool Services, oversees early childhood education and care across multiple settings. The Department of Human Services uses local funds to surpass the federally required Head Start local match. Currently, almost 80% of low-income preschoolers are served through Head Start in the territory.

The Virgin Islands Child Care Revised Rules and Regulations provide standards that all child care and early childhood education facilities, including private centers, Head Start, and Early Head Start, must follow. All early childhood education teachers and directors were required to earn a CDA credential by June 2015, and 24 hours of professional development training is required each year. These regulations also establish maximum class sizes of 18 for 3-year-olds (with a 1:9 staff to child ratio) and 20 for 4-year-olds (with a 1:10 staff to child ratio).

The Virgin Islands Early Learning Guidelines are designed to improve the quality of care and education, focus on school readiness, and provide a common set of preschool standards across all settings. The Guidelines provide milestones for what children should know, understand, and be able to do by the time they reach kindergarten in the domains of language and literacy; mathematical understanding; approaches to learning; social, emotional, and values development; creativity and the arts; science; social studies; and physical health and development. The Guidelines also provide strategies for teachers, caregivers, families, and community members to help children achieve these goals. Content of the Guidelines is aligned with the Head Start Framework and the Common Core State Standards, adopted by the Department of Education.

The Virgin Islands Infant & Toddler Developmental Guidelines were released in 2013 and reflect expectations of what children should know, understand, and be able to do by the time they reach age 3. They are aligned with the Early Learning Guidelines and cover the same domains.

The U.S. Virgin Islands Department of Human Services was awarded \$725,112 under the Preschool Development Birth through Five grant in December 2018.

ACCESS RANKINGS	RESOURCE RANKINGS	TOTAL
4-YEAR-OLDS 3-YEAR-OLDS	STATE SPENDING ALL REPORTED SPENDING	BENCHMARKS MET
No Program	No Program	No Program

THE STATE OF PRESCHOOL 2019 - STATE PRESCHOOL YEARBOOK - NATIONAL INSTITUTE FOR EARLY EDUCATION RESEARCH - WWW.NIEER.ORG

### **VIRGIN ISLANDS**

### ACCESS

Total state pre-K enrollment	0
School districts that offer state program	NA
Income requirement	NA
Minimum hours of operation	NA
Operating schedule	NA
Special education enrollment, ages 3 and 4	. 57
Federally funded Head Start enrollment, ages 3 and 4	894
State-funded Head Start enrollment, ages 3 and 4	0

### QUALITY STANDARDS CHECKLIST

# NO PROGRAM

### RESOURCES

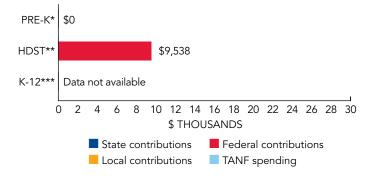
Total state pre-K spending	\$0
Local match required?	NA
State Head Start spending	\$0
State spending per child enrolled	\$0
All reported spending per child enrolled*	\$0

\* Pre-K programs may receive additional funds from federal or local sources that are not included in this figure.

\*\* Head Start per-child spending includes funding only for 3- and 4-year-olds.

\*\*\* K-12 expenditures include capital spending as well as current operating expenditures.

### SPENDING PER CHILD ENROLLED



### THE STATE OF PRESCHOOL SURVEY METHODOLOGY

### **Respondent Universe**

The respondent universe for this study is the state preschool administrators in the 50 states and the District of Columbia, plus the U.S. territories. Data are collected directly from these entities through a web-based survey form. More than one agency supports early childhood education programs in some states. As a result, some states have more than one respondent. Note that in some states, there are no state programs to support publicly provided early childhood education. As such, these states do not have state preschool administrators and they do not report data on the topic. Other administrators in these states, however, are contacted to update and confirm a state narrative on the status of other early childhood programs in the state each year.

### **Statistical Methodology**

This is a universe data collection, employing a survey form. All states with publicly supported early childhood education have responded to the collection effort. In addition, information was sought from territories; Guam is the first and only territory to operate its own preschool program comparable to state-funded programs. Because the data collection is based on a universe of sample members, weighting adjustments and adjustments to variances for statistical test purposes are not necessary. Some statistical adjustments are made to the resulting data, however, to help unduplicate enrollment counts that can arise when the same child is enrolled in more than one publicly funded program. More specifically, when states report that they have included children with disabilities in both the special education counts and the counts of preschool-aged children who are in regular preschool programs, the preschool special education in state preschool count is subtracted from the preschool special education in state preschool count is subtracted from the Head Start enrollment. Children with disabilities enrolled in Head Start are also subtracted from the preschool special education enrollment counts of children in state preschool and Head Start enrollment.

### Methods to Maximize Response Rate and Ensure Data Accuracy

Several steps have been taken to maximize the response to this data collection. First, the data are collected through a webbased, computer-assisted interview (CAI) program. This flexibility allows respondents to enter information as time and data availability permit. Further, respondents are offered opportunities to check previous years' entries at the beginning of data collection and to review the current year's entries before the data are published. The first data check acts both as a data quality control step, in terms of reminding respondents what kinds of data will be needed for the current year's collection, and as a reminder that the current year's data collection is about to begin. Allowing respondents to review current year's data entry before results are published acts as another data quality control check and also provides respondents with confidence that accurate data will be reported from their respective states, further garnering cooperation.

Once surveys are completed, data are checked by NIEER staff for entry errors, consistency with prior year's data, and consistency with information available from public documents (for example, with published state education agency regulations and guidance). Any apparent inconsistencies or errors are discussed with the respondents for resolution. When data have been compiled and summarized for publication in a public use data set and reports, the results are then sent back to the state administrators who provided the information for final verification.

### **Tests of Procedures and Methods**

Each year, staff at NIEER review changes to policies that support early childhood education at the state and federal levels. Modifications are then made to the questionnaire and the related web-based CAI instruments to reflect these policy changes. In addition to the policy review, respondents are sent data from the previous year's data collection, allowing them to correct errors or to update information for the formal release of the data. NIEER staff actively solicit opinions regarding the clarity, usefulness, and availability of data requested by the survey from the primary respondents. This facilitates NIEER staff learning about new or changing policies from the provider perspective.

The CAI instruments undergo extensive testing prior to the initiation of data collection. Tests are run to verify that logical skips through the instrument are functioning as expected so that respondents are not asked questions that are not meaningful based on responses to prior questions. Prior to publication, respondents are sent current year answers for one last verification for accuracy before the data are released.

All initiatives included in the current report meet the criteria outlined by NIEER, which defines state preschool education programs as initiatives that are funded and directed by the state to support group learning experiences for preschool-age children, usually ages 3 and 4. For more information about these criteria, please see, "What Qualifies as a State Preschool Program?" on page 40. This report covers the same initiatives as the 2018 report with one exception: Missouri began its Pre-K Foundation Formula program during the 2018-2019 school year, which is included in the report for the first time.

The survey included yes or no questions, questions that asked state administrators to select which of several choices best described their program, and open-ended questions. The survey included questions on access, program administration, operating schedule, child eligibility and reassessment, program standards, statewide early learning standards, curriculum, personnel, resources, structured observations of classroom quality, child assessments, and important changes to the program since the last survey.

### **Collection of Non-Survey Data**

Although most of the data in this report were collected through the surveys, there are a few exceptions. Total federal, state, and local expenditures on K–12 education in the 2018-2019 school year were calculated by NIEER based on data from the National Education Association's report, Rankings of the States 2018 and Estimates of School Statistics 2019. Total K–12 spending for each state includes current operating expenditures plus annual capital outlays and interest on school debt. This provides a more complete picture of the full cost of K–12 education than including only current operating expenditures, which underestimate the full cost. Our estimate of K–12 expenditures is also more comparable to total preschool spending per child because this funding generally must cover all costs, including facilities. Expenditure per child was calculated for each state by dividing total expenditures by the fall 2018 enrollment. We estimated the breakdown of expenditure per child by source, based on the percentages of revenue receipts from federal, state, and local sources in each state.

The Administration for Children and Families (ACF) and the Office of Head Start in the U.S. Department of Health and Human Services were the sources of data on federal Head Start spending and enrollment and Head Start enrollment supported by state match. In addition, some data were obtained through the Head Start Program Information Reports (PIR) for the 2018-2019 program year. Where necessary, states were asked for clarification and/or additional information regarding state supplements to Head Start. ACF reports the total number of Head Start slots nationally and per state. The number of funded Head Start slots for 3- and 4-year-olds is estimated using the age-breakdown of the cumulative enrollment information from the PIR, applied to the number of slots reported by ACF. Enrollment in American Indian/Alaska Native (AI/AN) Head Start programs is calculated in a similar way and included in each state's total. Enrollment in Migrant Seasonal Head Start (MSHS) is based on information provided in the PIR and is also included in each state's total. Total funding for each state includes Head Start swell as AI/AN and MSHS. Spending per child is calculated for each state by dividing the total Head Start spending by the funded enrollment, both provided by ACF. For MSHS, only total national spending and enrollment were provided by ACF and includes children birth to 5. To get state-specific estimates, we estimated the percent of children and funding in each state using information from the PIR. All data in Appendix B include AI/AN and MSHS when applicable. Information included in the report is specific to Head Start and does not include Early Head Start. Head Start data are provided in Appendix B.

Populations of 3- and 4-year-olds in each state were obtained from the Census Bureau's datasets and are shown in Appendix C. As in the past, NIEER used estimates for the July immediately preceding the program year (e.g., July 2018 for the 2018-2019 program year) to calculate percentages of 3- and 4-year-olds enrolled in state preschool programs, federal Head Start, and special education.

The U.S. Office of Special Education Programs provided data on special education enrollment in the Individuals with Disabilities Education Act Preschool Grants program (IDEA Section 619 of Part B) in the 2018-2019 program year. These data are provided in Appendix D.

In the 2019 Yearbook, NIEER again attempts to provide a more accurate estimate of unduplicated enrollments, whether in state preschool, Head Start, special education, or other settings, through a series of calculations. Because many children who are counted in special education enrollments are also enrolled in state preschool or Head Start programs, it is important to ensure that those children are not counted twice. Forty-three states and the District of Columbia reported including children in special education in their state preschool enrollment figures, while one state and Guam do not include these children in their enrollment count. Thirty-one of the 43 states and the District of Columbia were able to provide the number of children in special education who were also counted in their enrollment; another three multi-program states provided breakdown for some, but not all, programs. Those children were subtracted from the special education enrollment figure for the state, but remain in the state preschool enrollment figure in the enrollment pie charts and when calculating total enrollment across both programs. The remaining nine states were unable to report special education enrollment numbers, and, therefore, estimates were used based on the average percent of special education students in state preschool and enrollment numbers for each program. Information from the PIR regarding special education students was used for two Head Start programs (See Table 4).

Three- and 4-year-olds enrolled in Head Start with an IEP or IFSP, as reported in the 2018-2019 PIR, were also removed from the special enrollment total used in the enrollment pie charts. As the PIR does not report a breakdown of special education students by age, estimates were based on total special education enrollment and the percentage of all Head Start enrollees who were 3 or 4 years old. 3-year-olds enrolled in Early Head Start programs were not included in this estimate.

Beginning with the 2014-2015 Yearbook, 3- and 4-year-olds who were enrolled in both Head Start and state preschool were removed from the Head Start enrollment total used in the enrollment pie charts. In 2018-2019, 24 programs were able to report information on the number of children enrolled in state preschool who were also enrolled in Head Start. These children were subtracted from the total Head Start number but remain in the state preschool enrollment number for the enrollment pie charts and when calculating total enrollment across both programs. Fifteen programs reported that children were dually enrolled in Head Start and state preschool but could not report the number of children. In these states, the number of children in state preschool and Head Start may be an overestimate.

### **Determination of State Rankings**

States are given rankings in four areas: the percentage of 4-year-olds enrolled in state preschool (Access Ranking– 4-Year-Olds), the percentage of 3-year-olds enrolled in state preschool (Access Ranking–3-Year-Olds), state spending per child enrolled (Resources Ranking–State Spending), and all reported spending per child enrolled (Resources Ranking– All Reported Spending). The measures of access for 3- and 4-year-olds were calculated, as described above, using state data on enrollment in the preschool programs and Census population data. When a state did not report separate enrollment numbers of 3-year-olds and 4-year-olds, the age breakdown was estimated by other means, such as using the average proportion of children enrolled in state preschool at each age in states that served both 3- and 4-year-olds, and provided data by age. State per-child spending was calculated by dividing state preschool spending (including TANF spending directed toward the state preschool initiative) by enrollment. All reported spending per child was calculated by dividing the sum of reported local, state (including TANF), and federal spending by enrollment. Beginning with the 2014-2015 report, we also provide an indicator of whether the state was able to report local and/or federal resources (see Table 6). Beginning in 2015-2016, federal Preschool Development Grant (PDG) spending used for state preschool is included in all reported spending.

All states (and D.C.) that provided data were ranked, starting with "1" for the state with the highest percentage of its children enrolled in the state preschool education program or the state program that spent the most per child. Vermont did not report prschool spending for 2018-2019 so its spending rankings are based on estimates calculated using 2017-2018 spending data. Guam is not included in the state rankings. States that did not serve children at age 3 receive notations of "None Served" on the ranking of access for 3-year-olds. Throughout this report, the District of Columbia is referred to by the term "state," creating a list of 45 states for rankings. The six states that did not fund a preschool initiative during the 2018-2019 school year are omitted from all rankings and instead receive notations of "No Program" on their state profile pages.

### Appendices Table of Contents

### Appendix A: State Survey Data 2018-2019

#### Access

Administrative authority

- Program availability
- Program enrollment including age, PDG, special education, Head Start Program location

#### **Operating Schedule**

#### Age Eligibility

Preschool and kindergarten age eligibility requirements

### Other Eligibility Policies

Income requirement Risk factors for eligibility Reassessment of eligibility

#### **Program Standards**

Class sizes Staff-child ratio Meal requirement Screening and referrals Comprehensive services Supports for dual language learners Gross motor time Transportation

#### Early Learning & Development Standards

### Curriculum

#### Personnel

Teacher degree requirements and specialized training Assistant teacher degree requirements and specialized training Teacher and assistant teacher professional development requirements Teacher education levels Teacher and assistant teacher compensation parity policies

#### Resources

Fiscal year 2019 spending (state, federal, and local amounts) School funding/state aide formula Required local match Agencies eligible to receive funding directly and indirectly

### Accountability

Assessments used in preschool Structured observations of classroom quality

#### Footnotes

Appendix B: Head Start Data

Appendix C: U.S. Census Population Data

Appendix D: Pre-K Special Education Enrollment Data

### TO DIRECTLY VIEW AND DOWNLOAD THE APPENDICES, VISIT OUR WEBSITE WWW.NIEER.ORG/YEARBOOK

### APPENDIX A: STATE SURVEY DATA 2018-2019

### ACCESS

Albern         First Class Park: Alberns I Volvagas Park:Sociagets Program           Alber         Onabit pressional Program           Alterns         Onabit pressional Program           Alterns         Onabit pressional Program           Alterns         Onabit pressional Program           California State Pressional Program         California State Pressional Program           California State Proceedings         California State Proceedings           California State Proceedings         California State Proceedings           Connection State         Connection State           Consistor Contrake         Pelorina           Brancia         Hourit Network Park Network           Notas         Brancia Network Park Network Network Park Network Park Network Park Network Park Ne	AlabamaFirst Class Pre-K: AlabaAlaskaAlaskaArizonaQuArkansasArkansas Better Chance/California CSPPCalifornia StCalifornia TKCalifornia StColoradoColoradoConnecticut CDCCConnecticutConnecticut SRConnectConnecticut SRConnectDelawareDelaware Early CHDistrict of ColumbiaCFloridaFlorida VoluGeorgiaGeHawaiiHawaii's Executive Office onIllinoisIlliIowa Shared VisionsIIowa SWVPPIowa StatewicKansas Preschool PilotKa	ama's Voluntary Pre-Kindergarten Program Pre-Elementary Programs laity First Scholarships /Arkansas Better Chance for School Success tate Preschool Program (CSPP) Transitional Kindergarten (TK) rado Preschool Program cut Child Day Care Contracts ecticut School Readiness onnecticut Smart Start hildhood Assistance Program (ECAP) D.C. Universal Pre-K Intary Prekindergarten Program sorgia's Pre-K Program . Early Learning Public Prekindergarten Program inois Preschool for All lowa Shared Visions de Voluntary Preschool Program
Alasa         Alasa PacElevertary Programs           Avanas         Advanse Rethor Chaocal Advanses           Advanses         Advanses           California ISN         California SINP Periodicol Program (SSPN)           California ISN         California ISN           Contraction SINP Periodicol Program         California ISN           Names DANA         Canifornia ISN           Contraction SINP Periodicol Program         California ISN           Names DANA         Canifornia ISN           Names DANA         California ISN           Names DANA         Canifornia ISN           Names DANA	AlaskaAlaskaArizonaQuArkansasArkansas Better Chance/California CSPPCalifornia StCalifornia TKCalifornia ColorColoradoColorConnecticut CDCCConnecticutConnecticut SRConnectConnecticut Smart StartCcDelawareDelaware Early CHDistrict of ColumbiaCFloridaFlorida VoluGeorgiaGeHawaiiHawaii's Executive Office onIllinoisIlliIowa Shared VisionsIIowa SWVPPIowa StatewicKansas Preschool PilotKa	Pre-Elementary Programs ality First Scholarships /Arkansas Better Chance for School Success tate Preschool Program (CSPP) Transitional Kindergarten (TK) rado Preschool Program cut Child Day Care Contracts ecticut School Readiness connecticut Smart Start hildhood Assistance Program (ECAP) D.C. Universal Pre-K entary Prekindergarten Program erogia's Pre-K Program I. Early Learning Public Prekindergarten Program inois Preschool for All lowa Shared Visions de Voluntary Preschool Program
Arusens         Calefay Pres Selectarday           Calefares         Pres Arusens fiberts Charace for Solved Socrates           Calefares         Calefares Year           Calefares         Calefares           Calefares         Calefares           Calefares         Calefares           Calefares         Calefares           Calefares         Calefares           Calefares         Calefares           Cannectics Sams         Connectics Sams           Cannectics Sams         Connectics Sams           Cannectics Sams         Connectics Sams           Delevare         Delevare Entry Childhood Assistance Program (CAP)           Delevare         Delevare Entry Childhood Assistance Program           Fareda         Fluids Walmarky Presided parter           Barted         Calefares           Sams         Calefares           Sams         Calefares           Sams         Calefares           Sams         Sams           Sams         Calefares           Sams         Sams           Sams         Sams           Sams         Sams           Sams         Sams           Sams         Sams           Sams         Sa	ArizonaQuArkansasArkansas Better Chance/California CSPPCalifornia StCalifornia TKCalifornia TCColoradoColorConnecticut CDCCConnecticutConnecticut SRConnectConnecticut Smart StartCcDelawareDelaware Early CHDistrict of ColumbiaCFloridaFlorida VoluGeorgiaGeHawaiiHawaii's Executive Office onIllinoisIlliIowa Shared VisionsIIowa SWVPPIowa StatewickKansas Preschool PilotKa	ality First Scholarships /Arkansas Better Chance for School Success tate Preschool Program (CSPP) Transitional Kindergarten (TK) rado Preschool Program cut Child Day Care Contracts ecticut School Readiness onnecticut Smart Start hildhood Assistance Program (ECAP) D.C. Universal Pre-K intary Prekindergarten Program erorgia's Pre-K Program i. Early Learning Public Prekindergarten Program inois Preschool for All lowa Shared Visions de Voluntary Preschool Program
Artanes         Arbanes Beter Charke / Califormis Free School Success           Califormis CRP         Califormis Treational Kinderguren (T.P.)           Califormis Treational Kinderguren (T.P.)         Califormis Treational Kinderguren (T.P.)           Connection CRUC         Connection Chile Day Can Contracts           Connection Strat Stat         Connection Strat Stat           Connection Strat Stat         Connection Strat Stat           Delevace Delevace End Victoria Strat Stat         Connection Strat Stat           Delevace Delevace End Victoria Strat Stat         Connection Strat Stat           Basis Col Columbia         Connection Strat Stat           Georgia         Georgia Strat Kines           Basis Col Columbia         Havai's Executive MCI Strat State           Basis Col Columbia         Illinois Treschool Gr All           Basis Col Columbia         Connection Strat State           Basis Strat Ordicol Strat State         Colorabas Strate State           Basis Strat Ordicol Strat State         Colorabas Strate State           Basis Strate Ordicol Strate         Colorabas Strate State           Basis Strate Ordicol Strate         Colorabas Strate State           Basis Strate Ordicol Strate         Columbia Strate Strate Strate           Basis Strate Ordicol Strate         Columbia Strate StrateStrateStrate           Basis S	ArkansasArkansas Better Chance/ California CSPPCalifornia TKCalifornia TKColoradoColorConnecticut CDCCConnecticut Connecticut SRConnecticut SRConnecticut Connecticut Smart StartColaidoColorDelawareDelaware Early CH District of ColumbiaFloridaFlorida Volu GeorgiaHawaiiHawaii's Executive Office on IllinoisIllinoisIlli IllinoisIlowa Shared VisionsI Illi Iowa SWVPPKansas Preschool PilotKa	<ul> <li>Varkansas Better Chance for School Success</li> <li>tate Preschool Program (CSPP)</li> <li>Transitional Kindergarten (TK)</li> <li>rado Preschool Program</li> <li>cut Child Day Care Contracts</li> <li>ecticut School Readiness</li> <li>connecticut Smart Start</li> <li>hildhood Assistance Program (ECAP)</li> <li>D.C. Universal Pre-K</li> <li>intary Prekindergarten Program</li> <li>eorgia's Pre-K Program</li> <li>Early Learning Public Prekindergarten Program</li> <li>inois Preschool for All</li> <li>lowa Shared Visions</li> <li>de Voluntary Preschool Program</li> </ul>
Californa IK         Californa Kanona           Californa IK         Californa Kanona           Calorado         Calorado Pregram           Calorado         Calorado Pregram           Calorado         Calorado Pregram           Calorado IK         Connection Conto Of Care Connection           Connection Simu Start         Connection Starta Start           Delavase         Delavase Early Childonad Asstance Program (ECAP)           Delavase         Delavase Early Childonad Asstance Program           Delavase         Decarga's Iner K Program           Rensia         Havail's Earchive Starte Program           Deso Starte         Delavase Early Childonad Program           Deso Starte         Nonana Prochonad Asta           Starte Starte         Connana Starte           Delavase Starte         Nonana Starte           Delavase Starte <t< td=""><td>California CSPPCalifornia SCalifornia TKCalifornia TKColoradoColoradoConnecticut CDCCConnecticutConnecticut SRConnecticutConnecticut Smart StartCoDelawareDelaware Early CHDistrict of ColumbiaCFloridaFlorida VoluGeorgiaGeHawaiiHawaii's Executive Office onIllinoisIlliIowa Shared VisionsIIowa SWVPPIowa StatewicKansas Preschool PilotKa</td><td>tate Preschool Program (CSPP) Transitional Kindergarten (TK) rado Preschool Program cut Child Day Care Contracts ecticut School Readiness onnecticut Smart Start hildhood Assistance Program (ECAP) D.C. Universal Pre-K intary Prekindergarten Program erorgia's Pre-K Program I. Early Learning Public Prekindergarten Program inois Preschool for All lowa Shared Visions de Voluntary Preschool Program</td></t<>	California CSPPCalifornia SCalifornia TKCalifornia TKColoradoColoradoConnecticut CDCCConnecticutConnecticut SRConnecticutConnecticut Smart StartCoDelawareDelaware Early CHDistrict of ColumbiaCFloridaFlorida VoluGeorgiaGeHawaiiHawaii's Executive Office onIllinoisIlliIowa Shared VisionsIIowa SWVPPIowa StatewicKansas Preschool PilotKa	tate Preschool Program (CSPP) Transitional Kindergarten (TK) rado Preschool Program cut Child Day Care Contracts ecticut School Readiness onnecticut Smart Start hildhood Assistance Program (ECAP) D.C. Universal Pre-K intary Prekindergarten Program erorgia's Pre-K Program I. Early Learning Public Prekindergarten Program inois Preschool for All lowa Shared Visions de Voluntary Preschool Program
California Tix California Transitional Kindesgraner (10) California California Transitional Kindesgraner (10) Connection S Xind Seat Connection C Xind Seat Connection S Xind Seat Conn	California TKCalifornia TKColoradoColorConnecticut CDCCConnecticConnecticut SRConnecticConnecticut Smart StartCoDelawareDelaware Early CHDistrict of ColumbiaCFloridaFlorida VoluGeorgiaGeHawaiiHawaii's Executive Office onIllinoisIlliIowa Shared VisionsIIowa SWVPPIowa StatewicKansas Preschool PilotKa	Transitional Kindergarten (TK) rado Preschool Program cut Child Day Care Contracts ecticut School Readiness onnecticut Smart Start hildhood Assistance Program (ECAP) D.C. Universal Pre-K untary Prekindergarten Program erorgia's Pre-K Program Early Learning Public Prekindergarten Program inois Preschool for All lowa Shared Visions de Voluntary Preschool Program
Colorado         Connection CENU Quan Connection           Connection SN         Connection Section Readinese.           Connection SN Connection School Readinese.         Connection Section Section Readinese.           Delaware         Delaware Enry CIMeSon Readinese.           Delaware         Connection Section Readinese.           Delaware         Connection Section Readinese.           Delaware         Connection Section Readinese.           Delaware         Connection Section Readinese.           Delaware         Readinese.           D	ColoradoColorConnecticut CDCCConnecticConnecticut SRConnecticConnecticut Smart StartCoDelawareDelaware Early CHDistrict of ColumbiaCloredFloridaFlorida VoluGeorgiaGeHawaiiHawaii's Executive Office onIllinoisIlliIowa Shared VisionsIIowa SWVPPIowa StatewicKansas Preschool PilotKa	rado Preschool Program cut Child Day Care Contracts ecticut School Readiness ponnecticut Smart Start hildhood Assistance Program (ECAP) D.C. Universal Pre-K untary Prekindergarten Program erorgia's Pre-K Program . Early Learning Public Prekindergarten Program inois Preschool for All lowa Shared Visions de Voluntary Preschool Program
Colorado         Connection CENU Quan Connection           Connection SN         Connection Section Readinese.           Connection SN Connection School Readinese.         Connection Section Section Readinese.           Delaware         Delaware Enry CIMeSon Readinese.           Delaware         Connection Section Readinese.           Delaware         Connection Section Readinese.           Delaware         Connection Section Readinese.           Delaware         Connection Section Readinese.           Delaware         Readinese.           D	ColoradoColorConnecticut CDCCConnecticConnecticut SRConnecticConnecticut Smart StartCoDelawareDelaware Early CHDistrict of ColumbiaCloredFloridaFlorida VoluGeorgiaGeHawaiiHawaii's Executive Office onIllinoisIlliIowa Shared VisionsIIowa SWVPPIowa StatewicKansas Preschool PilotKa	rado Preschool Program cut Child Day Care Contracts ecticut School Readiness ponnecticut Smart Start hildhood Assistance Program (ECAP) D.C. Universal Pre-K untary Prekindergarten Program erorgia's Pre-K Program . Early Learning Public Prekindergarten Program inois Preschool for All lowa Shared Visions de Voluntary Preschool Program
Conesticus SPA Constructs SPA Connections SPARTSPART Connections SPARTSPART Connections SPARTSPART Delawase Delawase Delawase Delawase Delawase Delawase Delawase Delawase Delawase Delawase Delawase Delawase Delawase Delawase Delawase Delawase Delawase Delawase Delawase Profits Secongia Constructs Preside Agents Program Manual Manual Manual Manual Delawase Delaw	Connecticut SRConnecticut SRConnecticut Smart StartConDelawareDelaware Early CHDistrict of ColumbiaCFloridaFlorida VoluGeorgiaGeHawaiiHawaii's Executive Office onIllinoisIlliIowa Shared VisionsIIowa SWVPPIowa StatewicKansas Preschool PilotKa	ecticut School Readiness onnecticut Smart Start hildhood Assistance Program (ECAP) D.C. Universal Pre-K untary Prekindergarten Program erorgia's Pre-K Program i Early Learning Public Prekindergarten Program inois Preschool for All lowa Shared Visions de Voluntary Preschool Program
Connectous SN         Connectous Snort           Connectous Snort         Connectous Snort           Delaware         Delaware Early Childhood Assistance Program (ECAP)           Delaware         Delaware Early Childhood Assistance Program (ECAP)           Dericts of Country Prekindergarten Program         Georgia           Georgia         Georgia           Delaware         Delaware Program           Brotida         Harwain's Executive Office on Early Learning Public Prekindergarten Program           Brotida         Itemas Preuchod Fordin           Brotida Moltonia         Itemas Preuchod Program           Brotida Moltonia         Karnas Preuchod Program           Brotida Moltonia         Karnas Preuchod Program           Consistant Start         Consistant Start           C	Connecticut SRConnecticut Snart StartConnecticut Smart StartCoDelawareDelaware Early CłDistrict of ColumbiaCFloridaFlorida VoluGeorgiaGeHawaiiHawaii's Executive Office onIllinoisIlliIowa Shared VisionsIIowa SWVPPIowa StatewickKansas Preschool PilotKa	ecticut School Readiness onnecticut Smart Start hildhood Assistance Program (ECAP) D.C. Universal Pre-K untary Prekindergarten Program erorgia's Pre-K Program i Early Learning Public Prekindergarten Program inois Preschool for All lowa Shared Visions de Voluntary Preschool Program
Connections Smart Start         Delaware           Delaware         Delaware           Darkite of Columbia         D.C. Universal Prix4           Deradi         Delaware           Groogna         Groogna New Kindinggraten Program           Groogna         Groogna New Street Valors           Groogna         New Street Valors           Groogna         Kentas Prix4           <	Connecticut Smart StartCcDelawareDelaware Early CłDistrict of ColumbiaCFloridaFlorida VoluGeorgiaGeHawaiiHawaii's Executive Office onIllinoisIlliIowa Shared VisionsIIowa SWVPPIowa StatewicKansas Preschool PilotKa	onnecticut Smart Start hildhood Assistance Program (ECAP) D.C. Universal Pre-K untary Prekindergarten Program erorgia's Pre-K Program I Early Learning Public Prekindergarten Program inois Preschool for All Iowa Shared Visions de Voluntary Preschool Program
Dimes of Columbia         D.C. Universal PrexK           Georgia         Georgia PrexK Program           Georgia         Georgia PrexK Program           Hawaii S Executiv Officer on Early Utic aming Adult fredhindergatten Program           Illinois         Illinois Preschool Fordi           Jones Shared Visions         Jones Shared Visions           Sons SWMP         Lows Statowide Voluntary Proschool Program           Karsas Preschool Plot         Karsas Preschool Plot           Karsas Preschool Plot         Lauisana Regi           Louisiana NSCO         Lauisana Partic School Kard Utikhood Ornedigenen Program (NSCO)           Maline         Maniped Preschool Program           Masschuetts Chapter 70         Masschuetts Chapter 70           Messchuetts Chapter 70         Masschuetts Chapter 70	District of Columbia Elorida CI Florida Florida Volu Georgia Ge Hawaii Hawaii's Executive Office on Illinois Illi Iowa Shared Visions I Iowa SWVPP Iowa Statewic Kansas Preschool Pilot Ka	D.C. Universal Pre-K Intary Prekindergarten Program Porgia's Pre-K Program I Early Learning Public Prekindergarten Program Inois Preschool for All Iowa Shared Visions de Voluntary Preschool Program
Dimes of Columbia         D.C. Universal PrexK           Georgia         Georgia PrexK Program           Georgia         Georgia PrexK Program           Hawaii S Executiv Officer on Early Utic aming Adult fredhindergatten Program           Illinois         Illinois Preschool Fordi           Jones Shared Visions         Jones Shared Visions           Sons SWMP         Lows Statowide Voluntary Proschool Program           Karsas Preschool Plot         Karsas Preschool Plot           Karsas Preschool Plot         Lauisana Regi           Louisiana NSCO         Lauisana Partic School Kard Utikhood Ornedigenen Program (NSCO)           Maline         Maniped Preschool Program           Masschuetts Chapter 70         Masschuetts Chapter 70           Messchuetts Chapter 70         Masschuetts Chapter 70	District of Columbia Elorida CI Florida Florida Volu Georgia Ge Hawaii Hawaii's Executive Office on Illinois Illi Iowa Shared Visions I Iowa SWVPP Iowa Statewic Kansas Preschool Pilot Ka	D.C. Universal Pre-K Intary Prekindergarten Program Porgia's Pre-K Program I Early Learning Public Prekindergarten Program Inois Preschool for All Iowa Shared Visions de Voluntary Preschool Program
Finds         Finds Mustary Preindergrame Regram           Georgia         Georgia           Georgia         Georgia           Masali         Hawali's Executive Office on Early Learning Public Prelindergramen Program           Illinois         Biosis Stand Visions           Georgia         Low Stand Visions           Georgia         Constructive Office on Early Learning Public Prelindergramen Program           Georgia         Low Stand Visions           Georgia         Constructive Office on Early Learning Public Prelinder Georgia           Georgia         Constructive Office On Early Learning Public Prelinder Georgia           Georgia         Constructive Office On Early Childhood Development Program           Louisana NSECD         Louisana Norpublic Schools Early Childhood Development Program (NSECD)           Maine         Maschuetts UPK           Mascachuetts UPK         Mascachuetts UPK           Mascachuetts UPK         Mascachuetts Chapter 70           Mascachuetts UPK         Mascachuetts Chapte	FloridaFlorida VoluGeorgiaGeHawaiiHawaii's Executive Office onIllinoisIlliIowa Shared VisionsIIowa SWVPPIowa StatewicKansas Preschool PilotKa	Intary Prekindergarten Program Porgia's Pre-K Program I Early Learning Public Prekindergarten Program Preschool for All Iowa Shared Visions de Voluntary Preschool Program
Georgia         Georgia's Pre K Program           Hawaii Securation Chice on Early Learning Public Prederingeration Program           Illinois         Illinois Preschool for All           Illinois Chice Of All Viatamis         Illinois Preschool for All           Iames Shared Viatamis         Illinois Preschool for All           Iames Shared Viatamis         Illinois Preschool Fold           Kansas Preschool Fold         Kansas Preschool Folds           Kansas Preschool Folds         Kansas Preschool Folgram           Louisiana NSCO         Louisiana NSCO         Louisiana NSCO           Louisiana NSCO         Louisiana NSCO         Mano           Mayland         Maryland Preknderganten Program           Masschausts URV         Masschausts Universal Preschool Forgram           Masschausts Chapter 20         Masschausts Chapter 20           Masschausts Chapter	Georgia     Ge       Hawaii     Ge       Hawaii     Hawaii's Executive Office on       Illinois     Illi       Iowa Shared Visions     I       Iowa SWVPP     Iowa Statewid       Kansas Preschool Pilot     Ka	orgia's Pre-K Program Early Learning Public Prekindergarten Program inois Preschool for All Iowa Shared Visions de Voluntary Preschool Program
Hawai's Executive Office or Early Learning Public Prokindergrant Program           Isone Shared Visions         Isone Shared Visions           Isone Shared Visions         Kanase Preschool Plot           Kanase Preschool Plot         Kanase Preschool Program           Louisians Rd Could Constant Rectification Program         Constant Rectification Program           Kanase Neeschow Rd Mary Merk Merkander Block Grant Program         Mary Mary           Masschuest LUR         Masschuest Merkander Program           Masschuest LUR         Masschuest Merkander Program           Masschuest Copter 70         Masschuest Plot Start           Minescha Plot         Masschuest Program           Minescha Plot         Masschuest Plot Start           Minescha Plot         Masschuest Plot Start           Minescha Plot         Masschuest Plot Start           Minescha Plot         Masschuest Plot Star	Hawaii     Hawaii's Executive Office on       Illinois     Illi       Iowa Shared Visions     I       Iowa SWVPP     Iowa Statewic       Kansas Preschool Pilot     Ka	Early Learning Public Prekindergarten Program inois Preschool for All Iowa Shared Visions de Voluntary Preschool Program
Illinois         Illinois Preschool for All           Iowas Shurd Violons         Iowas Shurd Violons           Iowas Shurd Violons         Iowas Shurd Violons           Iowas Shurd Violons         Kansas Proschool Plot           Kansas Proschool Flot         Kansas Proschool Agod Actisk           Kansas Proschool Flot         Kansas Proschool Agod Actisk           Kentucky         Kentucky Preschool Program           Looisiana NGQ         Louisiana NGQ Childhood Delogram           Looisiana NSECD         Louisiana Norublic School Expt (Childhood Delogram           Mayland         Mayland Preschool Program           Mayland         Mayland Preschool Program           Mayland         Mayland Program           Molegan         Maryand Preschool Program           Mayland         Mayland Program           Minestota VKSRP         Marsachusetts Chapter 70           Massachusetts Chapter 70         Massachusetts Chapter 70           Minestota VKSRP         Minestota Violanzy Preschool Program           Minestota VKSRP         Minestota Violanzy Preschool Program           Minestota VKSRP         Minestota Violanzy Preschool Program           Missouri PPK         Missouri PPK           Minestota VKSRP         Missouri PPK-K Foundation Formula           Missouri PPK	Illinois Illi Iowa Shared Visions I Iowa SWVPP Iowa Statewic Kansas Preschool Pilot Ka	inois Preschool for All Iowa Shared Visions de Voluntary Preschool Program
lova Shared Visions lova SMVPP lova Statewide Voluntary Preschool Program lova SMVPP lova State Voluntary Preschool Program lova SMVPP lova State Voluntary Preschool Program lova SMVP lova	Iowa Shared Visions     I       Iowa SWVPP     Iowa Statewic       Kansas Preschool Pilot     Ka	lowa Shared Visions de Voluntary Preschool Program
iows SWPP         iows Startwide Vulnatory Practhool Program           Kansas Perachool Jagid Ac Risk         Kansas Prechool Jagid Ac Risk           Kansas Perachool Jagid Ac Risk         Kansas Prechool Jagid Ac Risk           Kansas Perachool Jagid Ac Risk         Kansas Perachool Jagid Ac Risk           Kansas Perachool Jagid Ac Risk         Kansas Perachool Jagid Ac Risk           Kansas Perachool Jagid Ac Risk         Kansas Perachool Jagid Ac Risk           Kansas Perachool Jagid Ac Risk         Ceci Ja Pacari LA 4 Early Childhood Program           Maine         Maine Public Preschool Program           Mayland         Maryland Preschool Program           Masschuesto Dupt 70         Masachuesto Dupt 70           Masschuesto Dupt 70         Masachuesto Dupt 70           Minneado MrXGSP         Minneado Kandarians Program           Minneado MrXGSP         Minneado Start           Minneado MrXGSP         Minneado Start <td< td=""><td>Iowa SWVPP Iowa Statewie Kansas Preschool Pilot Ka</td><td>de Voluntary Preschool Program</td></td<>	Iowa SWVPP Iowa Statewie Kansas Preschool Pilot Ka	de Voluntary Preschool Program
Kansas Preschool Pilot         Kansas Preschool Aged At. Risk           Kansas Preschool Aged At. Risk         Kansas Preschool Aged At. Risk           Kansas Preschool Aged At. Risk         Kansas Preschool Aged At. Risk           Kansas Preschool Aged At. Risk         Kansas Preschool Aged At. Risk           Kouisiana LA 4         Cell J. Presch LA 4. Early Childhood Program           Louisiana NSECD         Louisiana NSECD           Maine         Maryland Presindergrath Program           Mayland         Maryland Presindergrath Program           Massachusetts UPK         Massachusetts Chapter 70           Messachusetts UPK         Massachusetts Chapter 70           Minesota Hidd         Minesota Hidd Stat           Minnesota Hold St         Minnesota Hidd Stat           Minesota VPK/SPP         Minesota Hidd Stat           Minesota Hidd Stat         Minesota Hidd Stat           Minesota Hidd Stat         Minesota Hidd Stat           Minesota Hidd Stat         Minesota Hidd Stat           Minesota New States Aged Text Preschool Program         Mississippi           Mississippi         Mississippi           Mississippi         Mississippi           Mississippi         Mississippi           Mississippi         Mississippi           Mississippi         Mississi	Kansas Preschool Pilot Ka	
Kansas PA AR         Kansas Preschool-Aged At-Risk           Kantudy         Kantudy           Kantudy         Kantudy Preschool Program           Louisiana Rj0         Louisiana Rj0 Kantudy           Louisiana Rj0         Cecli J. Picard LA 4 Early Childhood Program           Kantudy         Maine Public Schools Ery Childhood Program (NECD)           Maine         Maine Public Schools Ery Childhood Program           Massachuetts Universal Pre-Kindergarten Ruppa         Massachuetts Universal Pre-Kindergarten Ruppa           Massachuetts Universal Pre-Kindergarten and School Readiness Program         Massachuetts Chapter 70           Massachuetts Universal Pre-Kindergarten and School Readiness Plus         Massachuetts Chapter 70           Massachuetts Universal Pre-Kindergarten and School Readiness Plus         Massachuetts Valutary Pre-Kindergarten and School Readiness Plus           Minesota VK/SKP         Minesota VK/SKP         Minesota VK/SKP           Minesota VK/SKP         Minesota VR-School Program           Massachuetts School Readiness Plus         Massachuetts Chapter 70           Massachuetts VSKP         Minesota VR-School Program           Minesota VK/SKP         Minesota VK-School Program           Massachuetts VSKP         Minesota VK-School Program           Massachuetts VSKP         Minesota VK-School Program           Neva Joney Abbott		ansas fieschool filot
Kentucky         Kentucky Preschool Program           Louisiana 8(g)         Louisiana 8(g) Student Enhancement Block Grant Program           Louisiana NSECD         Louisiana Norpublic Schools Enty Childhood Program           Maine         Maryland Exhibitors Schools Enty Childhood Program           Mayland         Maryland Prekinderganten Program           Maryland         Maryland Prekinderganten Program           Messchusetts UPK         Massachusetts Chapter 70           Massachusetts Chapter 70         Massachusetts Chapter 70           Minesota HdS         Minesota HdS Start           Minesota HdS         Minesota Flad Start           Minesota VFK/SRP         Minesota Flad Start           Minesota VFK/SRP         Minesota Flad Start           Minesota Preschool Program         Missouri Preschool Program           Missouri Preschool Program         Missouri Preschool Program           Missouri Preschool Program         Missouri Preschool Program           Neturala         Mostara Staft Streschool Program           Neturala         Neturala Start Preschool Program           Neturala         Neturala Preschool Program           Neturala         Neturala Start Preschool Program           Neturala         Neturala Start Preschool Program           Neturala Start Start Starthoto Lasming Inflative		
Louisiana B(g)     Louisiana B(g) Student Enhancement Block Cam Program       Louisiana LA 4     Cecl J. Picard LA 4 Enly Childhood Program       Louisiana NA4     Cecl J. Picard LA 4 Enly Childhood Program       Maine     Maine Public Preschool Program       Mayland     Maryland Prekindergarten Program       Massechusetts UWK     Mossachusetts UNicrosal Pro-Kindergarten Program       Massechusetts Chorp 70     Mossachusetts UNicrosal Pro-Kindergarten Program       Minneota HdSt     Minneota Pacific Preschool Program       Minneota VPKSRP     Minneota VPKSRP       Minneota VPKSRP     Minneota Victoral Preschool Program       Missuippi     Mississippi Enly Learning Collaborative       Missouri PP     Missuippi Enly Learning Collaborative       Missouri PP     Missuippi Enly Learning Collaborative       Missouri PP     Missouri Preschool Program       New Jaresy Childhood Education Program     New Jaresy Childhood Education Program       Nevada     New Jaresy Former Robot Twock Or Program       New Jaresy Former Abot Twock Or Programs     New Jaresy Former Robot Twock Or Program       New Jaresy Former Robot Twock Or Program     New Jaresy Former Robot Twock Or Program       New Jaresy Former Robot Twock Or Program     New Jaresy Former Robot Twock Or Program       New Jaresy Former Robot Twock Or Program     New Jaresy Former Robot Twock Or Program       New Jaresy Former Robot Twock Or		
Lausiana IXÁ Lausiana IXÉA Lausiana INSECD Lausiana NSECD Lausiana NSECD Lausiana NSECD Lausiana NSECD Lausiana NSECD Lausiana NSECD Lausiana NSECD Lausiana NSECD Lausiana NSECD Marine Public Preschool Program Maryland Massachusetts UPK Massachusetts UWK Massachusetts UNK Massachusetts Pre-K New Jensey Former Nabott Tearloo Inforgarna Nide New Jensey ECPA New Jensey Former Fark Jaunch to Learning Inflittive New Jensey ECPA New Jensey Former Fark Jaunch to Learning Inflittive New Massachusetts UNK New York New York New York North Cakton Early Childhood Fourston Frogram North Cakton North Cak		
Louisiana NSECD         Louisiana NSECD           Maine         Maine Public Schools Early Childhood Development Program           Mayland         Manyland           Massachusets UWK         Massachusets UNersahl Pre-Kindergarten Program           Massachusets Chapter 70         Massachusets Chapter 70           Michigan         Michigan Great Start Readiness Program           Minnesota HdSt         Minnesota VerSKR           Minnesota VFKSRP         Minnesota VerSKR           Minnesota VFKSRP         Minnesota VerSKR           Missispipi         Missispipi Early Learning Collaborative           Missouri Pre-K FF         Missiouri Pre-K Foundation Formula           Montana         Nebraska Early Childhood Program           Nebraska         Nebraska Early Childhood Program           Nevada         Nevada Readyl Starte Pre-K           New Jensey ECPA         New Jensey Former Kan'y Launch to Learning Initative           New Jensey ECPA         New Jensey Former Kan'y Launch to Learning Initative           New Maxico         New Katse Advinitared Prokindergarten Program           New Maxico         New Katse Advinitared Prokindergarten Program           New Maxico         New Maxico Pres/Coll Program           New Jensey ECPA         New Jensey Collaborad Forgram           New Maxico         New		5
Maine         Maine Public Preschool Program           Maryland         Maryland Prekindergatten Program           Massachusetts UVK         Massachusetts Universal Pre-Kindergatten (UPK)           Massachusetts UVK         Massachusetts Chapter 70           Massachusetts UNIVERSA         Massachusetts Chapter 70           Minnesota HdSt         Minnesota Voluntary Prekindergatten and School Readiness Plus           Mississippi         Mississippi Carly Learning Collaborative           Missouri Pre-K         Missouri Pre-Konol Program           Missouri Pre-K         Missouri Pre-K Program           Neada         Nearbaska           Nevada         Nearbaska           Nevada         Nearbaska           New Jersey Former Abbott         New Jersey Former Abbott Pre-K           New Jersey Former Larly Childhood Education Program         New Jersey Former Abbott Pre-K           New Jersey Former Larly Childhood Education Program         New Jersey Former Abbot Pre-K           New Jersey Former Larly Childhood Education Forgram         New Jersey Former Early Launch to Learning Inititative		
Maryland         Maryland Prekindergarten Program           Massachusetts UNF         Massachusetts Chapter 70           Michigan         Michigan Creat Start Readiness Program           Minnesota HOK         Minnesota Kohpter 70           Minnesota VPK/SRP         Minnesota Voluntary Prekindergarten and School Readiness Plus           Minnesota VPK/SRP         Minnesota Voluntary Prekindergarten and School Readiness Plus           Missuip Prex KFF         Missuip Prex Khool Program           Missuip Prex KFF         Missuip Prex Khool Program           Mostana         Montana STARS Preschool Program           Nevada         Nevada Ready State Pre-K           New Jersey Abbott         Nevada Ready State Pre-K           New Jersey Abbott         Nevade State Administered Preschool Program           New Jersey Abbott         Neve Jersey Former Non-Abbott Early Childhood Program Aid           New Jersey FORM         Neve Jersey Former Non-Abbott Early Childhood Program Aid           New Moxico         New Moxico Presck (4) MM Early Prek (5a)           New Moxico         New Moxico Presck (4) MM Early Prek (5a)           New Moxico         North Dakota Early Childhood Education Gramt Program           North Dakota         Oregon Preschool Program           North Dakota         Oregon Preschool Program           Oregon Preschool Promise		
Massachusetts UPK         Massachusetts Universal Pre-Kindergarten (UPK)           Massachusetts Chapter 70         Massachusetts Chapter 70           Michigan         Michigan Grast Start Readinses Program           Minnesota HGS         Minnesota Verk/SRP           Minnesota VPK/SRP         Minnesota Voluntary Prekindergarten and School Readinese Plus           Mississippi         Mississippi Early Learning Collaborative           Missouri PPe K         Missouri Preschool Program           Missouri PPe K         Missouri Preschool Program           Missouri PPe K         Missouri Preschool Program           Neada         Montana STARS Preschool Program           Neada         NeadaReady State Pre-K           New Jersey Abbott         New Jarsey Former Abbott State Pre-K           New Jersey EDL         New Jersey Former Abbott Preschool Program           New Jersey ELL         New Jersey Former Abbott Preschool Program           New Jorsey ELL         New York New York Kita Administered Prekindergarten Program           North Dakota         North Dakota Early Childhood Education Grant Program           North Dakota         Origon Preschinder Grant Program           Origon Preschool Promise         Oregon Preschool Promise           Oregon Preschool Promise         Oregon Preschool Promise           Oregon Preschool Promise	Maine Maine	Public Preschool Program
Massachusetts Chapter 70     Massachusetts Chapter 70       Michigan     Michigan Great Start Readiness Program       Minnesota VRX/SRP     Minnesota Voluntary Prekindergarten and School Readiness Plus       Mississippi     Mississippi Early Learning Collaborative       Missourl PP     Missourl PrexK FF       Missourl PrexK FF     Missourl PrexK FF       Montana     Montan STARS Preschool Program       Nebraska     Nebraska Early Childhood Education Program       Nevalars     Nebraska Early Childhood Education Program       New Jersey Abbott     New Jersey Former Abbott PrexK New       New Jersey FORM Abbott     New Jersey Former Abbott Preschool Programs       New Jersey FORM Abbott     New Jersey Former Abbott Preschool Programs       New Jersey FORM Abbott     New Jersey Former Abbott Preschool Programs       New Jersey FORM Abbott     New Jersey Former Abbott Preschool Programs       New Jersey FORM Abbott     New Jersey Former Abbott Preschool Programs       New Jersey FORM     New Jersey Former Abbott Preschool Program       New Jersey FORM     New Jersey Former Abbott Preschool Program       New Jersey FORM     New Jersey Former Abbott Preschool Program       New Jersey FORM     New Jersey Former Abbott Preschool Program       New Jersey FORM     New Jersey Former Abbott Preschool Program       North Carolina     North Carolina Presc Kalegratten Program <t< td=""><td>Maryland Maryland</td><td>d Prekindergarten Program</td></t<>	Maryland Maryland	d Prekindergarten Program
Michigan Michigan Great Start Readiness Program Minnesota HdSt Minnesota VK/SRP Minnesota VK/SRP Minnesota VK/SRP Minnesota VK/SRP Minnesota VK/SRP Minseta VX/SRP Minseta VX/SRP Missispipi Early Learning Collaborative Missispipi Early Learning Collaborative Missouri Pre-K FF Missouri Pre-K Foundation Formula Montana Montana STARS Preschool Program Nebraska Nebraska Early Childhood Education Program Newada Nevada Readyl State Pre-K New Jersey ECPA New Jersey Former Abobt Preschool Programs New Jersey ECPA New Jersey Former Abobt Terschool Programs New Jersey ECPA New Jersey Former Abobt Terschool Programs New Jersey ECPA New Jersey Former Abobt Terschool Programs New Varks VX New Jersey Former Abobt Terschool Programs New Jersey ECPA New Jersey Former Abobt Terschool Programs New York New York State Administered Prekindergatten Program North Carolina North Carolina Pre-Kindergatten Program Onegon Pre-Kindergatten Program Onegon Pre-Kindergatten Program Oregon Pre-Kindergatten Program Oregon Pre-Kindergatten Program Pennsylvania Rt1 Pennsylvania Rtady to Learn Block Grant Pergram Pennsylvania Rt3AP Pennsylvania Rtady to Learn Block Grant Pennsylvania HSAP Pennsylvania Rtady to Learn Block Grant Pennsylvania Kt3AP Pennsylvania Rtady to Learn Block Grant Pennsylvania Kt3AP Pennsylvania Kindergatten Program South Carolina Child Early Reading Development and Education Preside Pre-K Pennsylvania Fre-K Counts Rhode Island Rhode Island State Pre-Kindergatten Program South Carolina Child Early Reading Development and Education Pregram Fansaylvania Fre-K Developherek Terseylvania Fre-K Counts Rhode Island Rhode Island State Developheret Presidergatten Ternessee Ternessylvania Fre-K Counts Rhode Island Rhode Island State Developherek Terseylvania Fre-K Virginia Wermont Universal Previndergatten Freylindergatten Vermont Vermont Previndergatten Freyli	Massachusetts UPK Massachusetts	: Universal Pre-Kindergarten (UPK)
Minnesota HdSt         Minnesota Vex/SRP           Minnesota Vex/SRP         Minnesota Voluntary Prekindergarten and School Readiness Plus           Mississippi         Mississippi Carlsissippi Early Learning Collaborative           Missouri PP         Missouri Pre-K FF           Montana         Montana STARS Preschool Program           Nebraska         Nebraska Early Childhood Education Porrgam           Nevada         Nevada Ready Istar Pre-K           New Jersey Abbott         New Jersey Former Non-Abbott Preschool Program Aid           New Jersey Abbott         New Jersey Former Early Launch to Learning Initiative           New Mexico         New Mexico New Mexico Pre-K (4) NM Early PreK (3)           New Morko         New Yorks Childhood Education Grapm           New Morko         New York State Administered Prekindergarten Program           North Dakota         North Dakota Early Childhood Education Grapm           Ohio         Ohio Acolina Pre-Kindergarten           Oregon Pre-K         Oregon Preschool Promise           Oregon Pre-K         Oregon Preschool Promise           Pennsylvania Kad Stat SupPlemental Assistance Program           South Carolina Child Lardy To	Massachusetts Chapter 70 Mas	ssachusetts Chapter 70
Minnesota VPK/SRP         Minnesota Voluntary Prekindergarten and School Readiness Plus           Missisipi         Missispi Early Learning Collaborative           Missouri PP         Missouri Pre-K Foundation Formula           Montana         Montana STARS Preschool Plogram           Nevada         Nebraska Early Childhood Education Program           Nevada         Nevada Ready! State Pre-K           New Jersey Abbott         Nevada Ready! State Pre-K           New Jersey Former Abbott Thereshool Programs         New Jersey Former Abbott Tearly Childhood Education Program Aid           New Jersey ECPA         New Jersey Former Carly Launch to Learning Initiative           New Jersey Former Carly Launch to Learning Initiative         New York           New York         New York State Administered Prekindergarten Program           North Dakota         North Carolina Pre-Kindergarten Program           North Dakota         North Carolina Pre-Kindergarten Program           Ohio         Ohia Adhoma Early Childhood Education Grant Program           Oregon Pre-K         Oregon Pre-Kindergarten           Oregon Pre-Kolop Pre-Mindergarten Program         Oregon Pre-Kindergarten           Oregon Pre-Kolop Pre-Mindergarten         Oregon Pre-Kindergarten           Oregon Pre-Kolop Pre-Mindergarten         Oregon Pre-Kolop Promise           Pennsylvania KRA & SBPK         P	Michigan Michigan G	Great Start Readiness Program
Mississippi Mississippi Early Learning Collaborative Missouri PPe Kerol Program Missouri Pre-K FF Missouri Pre-K Foundation Formula Montana Montana STARS Preschool Pilot Program Nevraka Nevada Nevada Readyl State Pre-K New Jersey Abbott New Jersey Former Abbott Preschool Program New Jersey Abbott New Jersey Former Non-Abbott Early Childhood Program Aid New Jersey ECPA New Jersey Former Non-Abbott Early Childhood Program Aid New Jersey ECPA New Jersey Former Non-Abbott Early Childhood Program Aid New Jersey ELU New Jersey Former Non-Abbott Early Childhood Program Aid New Jersey ECPA New Versey Former Non-Abbott Early Childhood Program Aid New Jersey ECPA New Versey Former Non-Abbott Early Childhood Program Aid New Jersey ECPA New Versey Former Non-Abbott Early Childhood Program Aid New Jersey ECPA New Versey Former Non-Abbott Early Childhood Forgram North Carolina North Carolina Pre-Kindergarten Program North Dakota North Dakota Early Childhood Education Oklahoma Oklahoma Early Childhood Four-Year-Old Program Oregon Pre-K Oregon Pre-Kindergarten Oregon Proschool Promise Pennsylvania KIL Pennsylvania Ready to Learn Block Grant Pennsylvania KIL Pennsylvania Ready to Learn Block Grant Pennsylvania KI& SBPK Pennsylvania Head Start Supplemental Assistance Program South Carolina South Carolina Child Early Childhood Four-Year-Olds and School-Based Pre-K Pennsylvania KI& SBPK Pennsylvania Kindergarten Program South Carolina South Carolina Child Early Reading Development and Education Program South Carolina South Carolina Child Early Reading Development and Education Program Nerko Verson Virginia West Virginia Pre-K Colonts Rhode Island State Prekindergarten Program South Carolina Child Early Reading Development and Education Program Fennesee Voluntary Pre-K Texas Texas Public School Prekindergarten Verginia Virginia Pre-Kool Inditive West Virginia Pre-Kool Inditive Wisconsin HdSt Wisconsin Head Start State Supplement	Minnesota HdSt M	1innesota Head Start
Missouri PP Missouri Preschool Program Missouri Pre-K FF Missouri Pre-K Foundation Formula Montana Montana STARS Preschool Pilot Program Nebraska Nebraska Early Childhood Education Program Nevada Nevada Readyl State Pre-K New Jersey Abbott New Jersey Former Abbott Barly Childhood Program Aid New Jersey ECPA New Jersey Former Non-Abbott Early Childhood Program Aid New Jersey ECPA New Jersey Former Kan-Abbott Early Childhood Program Aid New Jersey FORM Non-Xbbott Preschool Program New Mexico New Mexico PreK (4s) NM Early PreK (3s) New York New York State Administered Prekindergarten Program North Carolina North Carolina Pre-Kindergarten Program North Dakota North Dakota Early Childhood Education Ohio Ohio Early Childhood Education Oklahoma Oklahoma Early Childhood Four-Year-Old Program Oregon Pre-K Oregon Pre-K Oregon Pre-KN Pennsylvania RTL Pennsylvania Pre-K Counts Rhode Island South Carolina Child Early Reading Development and Education Routh Early Childhood Four-Year-Olds and School-Based Pre-K Texas Texas Texas Texas Public School Prekindergarten Program South Carolina Child Early Reading Development Assistance Program Mexingina (Nerversi) Pre-K Texas Texas Public School Prekindergarten Program Vermont Universal Prekindergarten Program Vermont Universal Prekindergarten Program Vermont Universal Prekindergarten Education (Act 166) Virginia Wersingina (Nervera-Pold Inindergarten (ECEAP) West Virginia Universal Pre	Minnesota VPK/SRP Minnesota Voluntary Pr	rekindergarten and School Readiness Plus
Missouri Pre-K FF     Missouri Pre-K Foundation Formula       Montana     Montana STARS Preschool Pilot Program       Nebraska     Nebraska Early Childhood Education Program       Nevada     Nevada Readyl State Pre-K       New Jersey Abbott     New Jersey Former Abbott Preschool Programs       New Jersey CPA     New Jersey Former Abbott Early Childhood Program Aid       New Jersey EU     New Jersey Former Early Launch to Learning Initiative       New Mexico     New York State Administered Prekindergarten Program       North Carolina     North Carolina Pre-Kindergarten Program       Ohio Anth Dakota Early Childhood Education     Ontegram       Oregon Pre-K     Oregon Pre-Kindergarten Program       Oregon Pre-K     Oregon Pre-Kindergarten       Oregon Pre-K     Oregon Pre-Kindergar	Mississippi Mississippi	i Early Learning Collaborative
Montana         Montana STARS Preschool Pilot Program           Nebraska         Nebraska Early Childhood Education Program           New Jersey Abbott         Nevada Readyl State Pre-K           New Jersey FOrmer Abbott Preschool Programs         New Jersey Former Non-Abbott Daring Initiative           New Jersey ECPA         New Jersey Former Non-Abbott Daring Initiative           New Mersey ECPA         New Jersey Former Early Launch to Learning Initiative           New Mexico         New Versey Former Early Launch to Learning Initiative           New Morko         New York State Administered Prekindergarten Program           North Carolina         North Carolina Pre-Kindergarten Program           North Dakota Early Childhood Education         Orano Pre-Kindergarten Program           Ohio         Ohio Early Childhood Education           Oregon Pre-K         Oregon Pre-Kindergarten           Oregon Pre-K         Oregon Pre-Kindergarten           Oregon Pre-K         Oregon Pre-Kindergarten           Pennsylvania RTL         Pennsylvania Ready to Learn Block Grant           Pennsylvania K4 & SBPK         Pennsylvania Ready to Learn Block Grant           Pennsylvania PKC         Pennsylvania Pre-K Counts           Rhode Island         Rhode Island State Prekindergarten Program           South Carolina Child Early Reading Development and Education Program (ERDP/South Caro	Missouri PP Miss	ouri Preschool Program
Nebraska         Nebraska         Nebraska         Nevada         Nevada         Nevada         Nevada Ready Istate Pre-K           New Jersey Abbott         New Jersey Former Non-Abbott Programs         New Jersey Former Non-Abbott Program Aid           New Jersey ECPA         New Jersey Former Non-Abbott Early Childhood Program Aid           New Jersey ELLI         New Mexico PreK (48) NM Early PreK (33)           New York         New Work State Administered Prekindergarten Program           North Carolina         North Carolina Pre-Kindergarten Program           North Dakota         North Dakota Early Childhood Education           Oklahoma         Oklahoma Early Childhood Education           Oklahoma         Oregon Pre-Kindergarten           Oregon Pre-K         Oregon Pre-Kindergarten           Oregon Pre-K         Oregon Pre-Kindergarten           Oregon Pre-K         Oregon Pre-Kindergarten           Pennsylvania REL         Pennsylvania Ready to Learn Block Grant           Pennsylvania RESAP         Pennsylvania Ready to Learn Block Grant           Pennsylvania RESAP         Pennsylvania Kindergarten for Forgram           Portey Samia Ready to Learn Block Grant         Pennsylvania Ready to Learn Block Grant           Pennsylvania REA         Pennsylvania Ready to Learn Block Grant           Pennsylvania REA         Pennsylvania Ready t	Missouri Pre-K FF Missouri	i Pre-K Foundation Formula
Nevada         Nevada Readyl State Pre-K           New Jersey Abbott         New Jersey Former Abbott Preschool Programs           New Jersey ECPA         New Jersey Former Roh-Abbott Early Childhood Program Aid           New Jersey ELU         New Jersey Former Early Launch to Learning Initiative           New Mexico         New Mexico PreK (4s) NM Early PreK (3s)           New York         New York State Administered Prekindergarten Program           North Carolina         North Carolina Pre-Kindergarten Program           North Dakota         North Dakota Early Childhood Education           Ohio         Ohio Early Childhood Four-Year-Old Program           Oregon Pre-K         Oregon Pre-Kindergarten           Oregon Pre-K         Oregon Pre-Kindergarten           Oregon Pre-K         Oregon Pre-School Promise           Pennsylvania RTL         Pennsylvania Ready to Learn Block Grant           Pennsylvania RAT         Pennsylvania Ready to Learn Block Grant           Pennsylvania K4 & SBPK         Pennsylvania Ready to Learn Block Grant           Pennsylvania RAT         Pennsylvania Ready to Learn Block Grant	Montana Montana S	TARS Preschool Pilot Program
Nevada         Nevada Readyl State Pre-K           New Jersey Abbott         New Jersey Former Abbott Preschool Programs           New Jersey ECPA         New Jersey Former Non-Abbott Early Childhood Program Aid           New Jersey ELLI         New Jersey Former Early Launch to Learning Initiative           New York         New York State Administered Prekindergarten Program           North Carolina         North Carolina Pre-Kindergarten Program           North Dakota         North Dakota Early Childhood Education           Oklahoma         Oklahoma Early Childhood Education           Oklahoma         Oklahoma Early Childhood Four-Year-Old Program           Oregon Pre-K         Oregon Preschool Promise           Oregon Pre-K         Oregon Preschool Promise           Pennsylvania RTL         Pennsylvania Ready to Learn Block Grant           Pennsylvania RTSA         Pennsylvania Kindergarten Program           Pennsylvania RATL         Pennsylvania Ready to Learn Block Grant           Pennsylvania RAT         Pennsylvania Ready to Learn Block Grant		· · · · · · · · · · · · · · · · · · ·
New Jersey ECPA         New Jersey Former Non-Abbott Early Childhood Program Aid           New Jersey ELLI         New Jersey Former Early Launch to Learning Initiative           New Koico         New Mexico Prek (4s) NM Early Prek (3s)           New York         New York State Administered Prekindergarten Program           North Carolina         North Carolina Pre-Kindergarten Program           North Dakota         North Dakota Early Childhood Education Grant Program           Ohio         Ohio Early Childhood Four-Year-Old Program           Okadoma         Oklahoma Early Childhood Four-Year-Old Program           Oregon Pre-K         Oregon Pre-Kindergarten           Oregon Pre-K         Oregon Pre-Kindergarten           Oregon Pre-K         Oregon Pre-Kindergarten           Oregon Pre-K         Oregon Pre-Kindergarten           Oregon Pre-Kindergarten         Pennsylvania Ready to Learn Block Grant           Pennsylvania RTL         Pennsylvania Ready to Learn Block Grant           Pennsylvania K& SBPK         Pennsylvania For-K- Counts           Rhode Island         Rhode Island State Pre-Kindergarten Program           South Carolina Child Early Reading Development and Education Pre-K GRDEP//South Carolina EIA Child Development Program (EEAD)           Vermont         Vermont Universal Pre-K Mexingarten           Texas         Texas Public School Prekindergarten		
New Jersey ELLI         New Jersey Former Early Launch to Learning Initiative           New Mexico         New Mexico PreK (4s) NM Early PreK (3s)           New York         New York State Administered Prekindergarten Program           North Carolina         North Carolina Program           North Dakota         North Dakota Early Childhood Education Grant Program           Ohio         Ohio Early Childhood Education Grant Program           Okahoma         Oklahoma Early Childhood Education Grant Program           Oregon Pre-K         Oregon Pre-Kindergarten           Oregon Preschool Promise         Oregon Preschool Promise           Pennsylvania RTL         Pennsylvania Ready to Learn Block Grant           Pennsylvania RTSAP         Pennsylvania Ready to Learn Block Grant           Pennsylvania RTSAP         Pennsylvania Ready to Learn Block Grant           Pennsylvania RA& & SBYK         Pennsylvania Float Start Supplemental Assistance Program           Pennsylvania RA         Pennsylvania Float Start Supplemental Assistance Program           Pennsylvania RA         Pennsylvania Pre-K Counts           Rhode Island         Rhode Island State Prekindergarten Program           South Carolina         South Carolina Child Early Reading Development and Education Program (CERDEP)/South Carolina EIA Child Development Program (EEAD)           Yermont         Vermont Universal Prekindergarten Education (	New Jersey Abbott New Jersey Fo	ormer Abbott Preschool Programs
New Jersey ELLI         New Jersey Former Early Launch to Learning Initiative           New Mexico         New Mexico PreK (4s) NM Early PreK (3s)           New York         New York State Administered Prekindergarten Program           North Carolina         North Carolina Program           North Dakota         North Dakota Early Childhood Education Grant Program           Ohio         Ohio Early Childhood Education Grant Program           Okahoma         Oklahoma Early Childhood Education Grant Program           Oregon Pre-K         Oregon Pre-Kindergarten           Oregon Preschool Promise         Oregon Preschool Promise           Pennsylvania RTL         Pennsylvania Ready to Learn Block Grant           Pennsylvania RTSAP         Pennsylvania Ready to Learn Block Grant           Pennsylvania RTSAP         Pennsylvania Ready to Learn Block Grant           Pennsylvania RA& & SBYK         Pennsylvania Float Start Supplemental Assistance Program           Pennsylvania RA         Pennsylvania Float Start Supplemental Assistance Program           Pennsylvania RA         Pennsylvania Pre-K Counts           Rhode Island         Rhode Island State Prekindergarten Program           South Carolina         South Carolina Child Early Reading Development and Education Program (CERDEP)/South Carolina EIA Child Development Program (EEAD)           Yermont         Vermont Universal Prekindergarten Education (	· · · · · · · · · · · · · · · · · · ·	5
New Mexico         New Mexico PreK (4s) NM Early PreK (3s)           New York         New York State Administered Prekindergarten Program           North Carolina         North Carolina Pre-Kindergarten Program           North Dakota         North Dakota Early Childhood Education Grant Program           Ohio         Ohio Early Childhood Education           Okina         Oklahoma Early Childhood Four-Year-Old Program           Oregon Pre-K         Oregon Pre-Kindergarten           Oregon Preschool Promise         Oregon Preschool Promise           Pennsylvania RTL         Pennsylvania Ready to Learn Block Grant           Pennsylvania HSSAP         Pennsylvania Kindergarten for Four-Year-Olds and School-Based Pre-K           Pennsylvania K4 & SBPK         Pennsylvania Kindergarten for Four-Year-Olds and School-Based Pre-K           Pennsylvania K4 & SBPK         Pennsylvania Kindergarten for Four-Year-Olds and School-Based Pre-K           Pennsylvania K4         SBPK           Pennsylvania K1         Pennsylvania Kindergarten Program           South Carolina Child Early Reading Development and Education Program         Seconda South Carolina Child Early Reading Development and Education Program (CERDEP)/South Carolina EIA Child Development Program (EIA 4)           Tennessee         Tennessee Voluntary Pre-K           Texas         Texas Public School Prekindergarten           Vermont         Vermo		
New York         New York State Administered Prekindergarten Program           North Carolina         North Carolina Pre-Kindergarten Program           North Dakota         North Dakota Early Childhood Education Grant Program           Ohio         Ohio Early Childhood Education           Okahoma         Oklahoma Early Childhood Four-Year-Old Program           Oregon Pre-K         Oregon Pre-Kindergarten           Oregon Pre-K         Oregon Preschool Promise           Pennsylvania RTL         Pennsylvania Ready to Learn Block Grant           Pennsylvania K14 & SBPK         Pennsylvania Kindergarten for Four-Year-Olds and School-Based Pre-K           Pennsylvania K4 & SBPK         Pennsylvania Kindergarten for Four-Year-Olds and School-Based Pre-K           Pennsylvania K4 & SBPK         Pennsylvania Kindergarten for Four-Year-Olds and School-Based Pre-K           Pennsylvania PKC         Pennsylvania CEDEPJ/South Carolina EIA Child Development Program (EIA 4)           Tennessee         Tennessee Voluntary Pre-K           Texas         Texas Public School Prekindergarten           Vermont         Vermont Universal Prekindergarten Education (Act 166)           Virginia         Texas Proble CEAP)           West Virginia         West Virginia Universal Pre-K           Washington         Early Childhood Education and Assistance Program (ECEAP)           West Virginia		
North Carolina         North Carolina Pre-Kindergarten Program           North Dakota         North Dakota Early Childhood Education Grant Program           Ohio         Ohio Early Childhood Education           Oklahoma         Oklahoma Early Childhood Four-Year-Old Program           Oregon Pre-K         Oregon Pre-Kindergarten           Oregon Preschool Promise         Oregon Preschool Promise           Pennsylvania RTL         Pennsylvania Ready to Learn Block Grant           Pennsylvania K4 & SBPK         Pennsylvania Kindergarten for Four-Year-Olds and School-Based Pre-K           Pennsylvania K4 & SBPK         Pennsylvania Kindergarten for Four-Year-Olds and School-Based Pre-K           Pennsylvania K4 & SBPK         Pennsylvania Ready to Learn Block Grant           Pennsylvania Pre-K Counts         Rhode Island State Prekindergarten Program           South Carolina         South Carolina Development and Education Program (CERDEP)/South Carolina EIA Child Development Program (EIA 44)           Tennessee         Tennessee Voluntary Pre-K           Texas         Texas Public School Prekindergarten           Vermont         Vermont Universal Prekindergarten Education (Act 166)           Virginia         Carolina Assitance Program (ECEAP)           West Virginia         West Virginia Universal Pre-K           Wisconsin Head Start State Supplement         Wisconsin Head State State Supplement <td></td> <td>*</td>		*
North Dakota         North Dakota Early Childhood Education Grant Program           Ohio         Ohio Early Childhood Education           Oklahoma         Oklahoma Early Childhood Four-Year-Old Program           Oregon Pre-K         Oregon Pre-Kindergarten           Oregon Preschool Promise         Oregon Preschool Promise           Pennsylvania RTL         Pennsylvania Ready to Learn Block Grant           Pennsylvania KSAP         Pennsylvania Kindergarten for Four-Year-Olds and School-Based Pre-K           Pennsylvania K4 & SBPK         Pennsylvania Kindergarten for Four-Year-Olds and School-Based Pre-K           Pennsylvania PKC         Pennsylvania Pre-K Counts           Rhode Island         Rhode Island State Prekindergarten Program           South Carolina         South Carolina ElA Child Early Reading Development and Education Program (CERDEP)/South Carolina EIA Child Development Program (EIA 41)           Tennessee         Tennessee Voluntary Pre-K           Texas         Texas Public School Prekindergarten           Vermont         Vermont Universal Prekindergarten Education (Act 166)           Virginia         Virginia Preschool Initiative           Washington         Early Childhood Education and Assistance Program (ECEAP)           West Virginia         West Virginia Universal Pre-K           Wisconsin Had         Wisconsin Four-Year-Old Kindergarten (4K)		
Ohio         Ohio Early Childhood Education           Oklahoma         Oklahoma Early Childhood Four-Year-Old Program           Oregon Pre-K         Oregon Pre-Kindergarten           Oregon Preschool Promise         Oregon Preschool Promise           Pennsylvania RTL         Pennsylvania Ready to Learn Block Grant           Pennsylvania HSSAP         Pennsylvania Head Start Supplemental Assistance Program           Pennsylvania K4 & SBPK         Pennsylvania Fre-K Counts           Rhode Island         Rhode Island State Prekindergarten Program           South Carolina         South Carolina Child Early Reading Development and Education Program (CERDEP)/South Carolina EIA Child Development Program (EIA 4I)           Tennessee         Tennessee Voluntary Pre-K           Texas         Texas Public School Prekindergarten           Vermont         Vermont Universal Prekindergarten Education (Act 166)           Virginia         Virginia Universal Pre-K           Washington         Early Childhood Education and Assistance Program (ECEAP)           West Virginia         West Virginia Universal Pre-K           Wisconsin HdSt         Wisconsin Head State State Supplement		· · ·
Oklahoma         Oklahoma Early Childhood Four-Year-Old Program           Oregon Pre-K         Oregon Pre-Kindergarten           Oregon Preschool Promise         Oregon Preschool Promise           Pennsylvania RTL         Pennsylvania Ready to Learn Block Grant           Pennsylvania HSSAP         Pennsylvania Ready to Learn Block Grant           Pennsylvania K4 & SBPK         Pennsylvania Head Start Supplemental Assistance Program           Pennsylvania KK4 & SBPK         Pennsylvania Kindergarten for Four-Year-Olds and School-Based Pre-K           Pennsylvania PKC         Pennsylvania Pre-K Counts           Rhode Island         Rhode Island State Prekindergarten Program           South Carolina         South Carolina Child Early Reading Development and Education Program (CERDEP)/South Carolina EIA Child Development Program (EIA 4)           Tennessee         Tennessee Voluntary Pre-K           Texas         Texas Public School Prekindergarten           Vermont         Vermont Universal Prekindergarten Education (Act 166)           Virginia         Virginia Preschool Initiative           Washington         Early Childhood Education and Assistance Program (ECEAP)           West Virginia         West Virginia Universal Pre-K           Wisconsin Fue         Wisconsin Head State State Supplement		-
Oregon Pre-K         Oregon Pre-Kindergarten           Oregon Preschool Promise         Oregon Preschool Promise           Pennsylvania RTL         Pennsylvania Ready to Learn Block Grant           Pennsylvania HSSAP         Pennsylvania Head Start Supplemental Assistance Program           Pennsylvania K4 & SBPK         Pennsylvania Kindergarten for Four-Year-Olds and School-Based Pre-K           Pennsylvania PKC         Pennsylvania Pre-K Counts           Rhode Island         Rhode Island State Prekindergarten Program           South Carolina         South Carolina Child Early Reading Development and Education Program (CERDEP)/South Carolina EIA Child Development Program (EIA 4)           Tennessee         Tennessee Voluntary Pre-K           Texas         Texas Public School Prekindergarten           Vermont         Vermont Universal Prekindergarten Education (Act 166)           Virginia         Virginia Preschool Initiative           Washington         Early Childhood Education and Assistance Program (ECEAP)           West Virginia         West Virginia Universal Pre-K           Wisconsin 4K         Wisconsin Four-Year-Old Kindergarten (4K)		
Oregon Preschool Promise         Oregon Preschool Promise           Pennsylvania RTL         Pennsylvania Ready to Learn Block Grant           Pennsylvania HSSAP         Pennsylvania Head Start Supplemental Assistance Program           Pennsylvania K4 & SBPK         Pennsylvania Kindergarten for Four-Year-Olds and School-Based Pre-K           Pennsylvania PKC         Pennsylvania Pre-K Counts           Rhode Island         Rhode Island State Prekindergarten Program           South Carolina         South Carolina Child Early Reading Development and Education Program (CERDEP)/South Carolina EIA Child Development Program (EIA 4)           Tennessee         Tennessee Voluntary Pre-K           Texas         Texas Public School Prekindergarten           Vermont         Vermont Universal Prekindergarten Education (Act 166)           Virginia         Virginia Preschool Initiative           Washington         Early Childhood Education and Assistance Program (ECEAP)           West Virginia         West Virginia Universal Pre-K           Wisconsin 4K         Wisconsin Four-Year-Old Kindergarten (4K)           Wisconsin HdSt         Wisconsin Head Start State Supplement	,	· · · · · · · · · · · · · · · · · · ·
Pennsylvania RTL         Pennsylvania Ready to Learn Block Grant           Pennsylvania HSSAP         Pennsylvania Head Start Supplemental Assistance Program           Pennsylvania K4 & SBPK         Pennsylvania Kindergarten for Four-Year-Olds and School-Based Pre-K           Pennsylvania PKC         Pennsylvania Pre-K Counts           Rhode Island         Rhode Island State Prekindergarten Program           South Carolina         South Carolina Child Early Reading Development and Education Program (CERDEP)/South Carolina EIA Child Development Program (EIA 4)           Tennessee         Tennessee Voluntary Pre-K           Texas         Texas Public School Prekindergarten           Vermont         Vermont Universal Prekindergarten Education (Act 166)           Virginia         Virginia Preschool Initiative           Washington         Early Childhood Education and Assistance Program (ECEAP)           West Virginia         West Virginia Universal Pre-K           Wisconsin 4K         Wisconsin Four-Year-Old Kindergarten (4K)           Wisconsin Head Stat         Wisconsin Head Stat Supplement	· · · · · · · · · · · · · · · · · · ·	
Pennsylvania HSSAP       Pennsylvania Head Start Supplemental Assistance Program         Pennsylvania K4 & SBPK       Pennsylvania Kindergarten for Four-Year-Olds and School-Based Pre-K         Pennsylvania PKC       Pennsylvania Pre-K Counts         Rhode Island       Rhode Island State Prekindergarten Program         South Carolina       South Carolina Child Early Reading Development and Education Program (CERDEP)/South Carolina EIA Child Development Program (EIA 4)         Tennessee       Tennessee Voluntary Pre-K         Texas       Texas Public School Prekindergarten         Vermont       Vermont Universal Prekindergarten Education (Act 166)         Virginia       Virginia Preschool Initiative         Washington       Early Childhood Education and Assistance Program (ECEAP)         West Virginia       West Virginia Universal Pre-K         Wisconsin 4K       Wisconsin Four-Year-Old Kindergarten (4K)         Wisconsin HdSt       Wisconsin Head Start State Supplement		*
Pennsylvania K4 & SBPK       Pennsylvania Kindergarten for Four-Year-Olds and School-Based Pre-K         Pennsylvania PKC       Pennsylvania Pre-K Counts         Rhode Island       Rhode Island State Prekindergarten Program         South Carolina       South Carolina Child Early Reading Development and Education Program (CERDEP)/South Carolina EIA Child Development Program (EIA 4)         Tennessee       Tennessee Voluntary Pre-K         Texas       Texas Public School Prekindergarten         Vermont       Vermont Universal Prekindergarten Education (Act 166)         Virginia       Virginia Preschool Initiative         Washington       Early Childhood Education and Assistance Program (ECEAP)         West Virginia       West Virginia Universal Pre-K         Wisconsin 4K       Wisconsin Four-Year-Old Kindergarten (4K)         Wisconsin HdSt       Wisconsin Head Start State Supplement	· · · · · · · · · · · · · · · · · · ·	
Pennsylvania PKC       Pennsylvania Pre-K Counts         Rhode Island       Rhode Island State Prekindergarten Program         South Carolina       South Carolina Child Early Reading Development and Education Program (CERDEP)/South Carolina EIA Child Development Program (EIA 41         Tennessee       Tennessee Voluntary Pre-K         Texas       Texas Public School Prekindergarten         Vermont       Vermont Universal Prekindergarten Education (Act 166)         Virginia       Virginia Preschool Initiative         Washington       Early Childhood Education and Assistance Program (ECEAP)         West Virginia       West Virginia Universal Pre-K         Wisconsin 4K       Wisconsin Four-Year-Old Kindergarten (4K)         Wisconsin HdSt       Wisconsin Head Start State Supplement		
Rhode Island       Rhode Island State Prekindergarten Program         South Carolina       South Carolina Child Early Reading Development and Education Program (CERDEP)/South Carolina EIA Child Development Program (EIA 44         Tennessee       Tennessee Voluntary Pre-K         Texas       Texas Public School Prekindergarten         Vermont       Vermont Universal Prekindergarten Education (Act 166)         Virginia       Virginia Preschool Initiative         Washington       Early Childhood Education and Assistance Program (ECEAP)         West Virginia       West Virginia Universal Pre-K         Wisconsin 4K       Wisconsin Four-Year-Old Kindergarten (4K)         Wisconsin HdSt       Wisconsin Head Start State Supplement		
South Carolina         South Carolina Child Early Reading Development and Education Program (CERDEP)/South Carolina EIA Child Development Program (EIA 4)           Tennessee         Tennessee Voluntary Pre-K           Texas         Texas Public School Prekindergarten           Vermont         Vermont Universal Prekindergarten Education (Act 166)           Virginia         Virginia Preschool Initiative           Washington         Early Childhood Education and Assistance Program (ECEAP)           West Virginia         West Virginia Universal Pre-K           Wisconsin 4K         Wisconsin Four-Year-Old Kindergarten (4K)           Wisconsin HdSt         Wisconsin Head Start State Supplement		
Tennessee       Tennessee Voluntary Pre-K         Texas       Texas Public School Prekindergarten         Vermont       Vermont Universal Prekindergarten Education (Act 166)         Virginia       Virginia Preschool Initiative         Washington       Early Childhood Education and Assistance Program (ECEAP)         West Virginia       West Virginia Universal Pre-K         Wisconsin 4K       Wisconsin Four-Year-Old Kindergarten (4K)         Wisconsin HdSt       Wisconsin Head Start State Supplement		
Texas       Texas Public School Prekindergarten         Vermont       Vermont Universal Prekindergarten Education (Act 166)         Virginia       Virginia Preschool Initiative         Washington       Early Childhood Education and Assistance Program (ECEAP)         West Virginia       West Virginia Universal Pre-K         Wisconsin 4K       Wisconsin Four-Year-Old Kindergarten (4K)         Wisconsin HdSt       Wisconsin Head Start State Supplement	South Carolina South Carolina Child Early Reading Development and Educat	tion Program (CERDEP)/South Carolina EIA Child Development Program (EIA 4K)
Vermont         Vermont Universal Prekindergarten Education (Act 166)           Virginia         Virginia Preschool Initiative           Washington         Early Childhood Education and Assistance Program (ECEAP)           West Virginia         West Virginia Universal Pre-K           Wisconsin 4K         Wisconsin Four-Year-Old Kindergarten (4K)           Wisconsin HdSt         Wisconsin Head Start State Supplement	Tennessee Tenn	nessee Voluntary Pre-K
VirginiaVirginia Preschool InitiativeWashingtonEarly Childhood Education and Assistance Program (ECEAP)West VirginiaWest Virginia Universal Pre-KWisconsin 4KWisconsin Four-Year-Old Kindergarten (4K)Wisconsin HdStWisconsin Head Start State Supplement	Texas Texas Pu	blic School Prekindergarten
Washington       Early Childhood Education and Assistance Program (ECEAP)         West Virginia       West Virginia Universal Pre-K         Wisconsin 4K       Wisconsin Four-Year-Old Kindergarten (4K)         Wisconsin HdSt       Wisconsin Head Start State Supplement	Vermont Vermont Universal	Prekindergarten Education (Act 166)
Washington       Early Childhood Education and Assistance Program (ECEAP)         West Virginia       West Virginia Universal Pre-K         Wisconsin 4K       Wisconsin Four-Year-Old Kindergarten (4K)         Wisconsin HdSt       Wisconsin Head Start State Supplement		
West Virginia     West Virginia Universal Pre-K       Wisconsin 4K     Wisconsin Four-Year-Old Kindergarten (4K)       Wisconsin HdSt     Wisconsin Head Start State Supplement	· · · · · · · · · · · · · · · · · · ·	
Wisconsin 4K     Wisconsin Four-Year-Old Kindergarten (4K)       Wisconsin HdSt     Wisconsin Head Start State Supplement	· · · · · · · · · · · · · · · · · · ·	-
Wisconsin HdSt Wisconsin Head Start State Supplement		*
		· · · · · · · · · · · · · · · · · · ·

	100200		
STATE	State agency with administrative authority over state preschool		
Alabama	State Office of School Readiness or Early Childhood: Alabama Department of Early Childhood Education <sup>1</sup>		
Alaska	State Department of Education: Alaska Department of Education and Early Development <sup>1</sup>		
Arizona	First Things First		
Arkansas	State Department of Education: Arkansas Division of Elementary and Secondary Education; State Human Services Agency: Arkansas Department of Human Services, Division of Child Care and Early Childhood Education <sup>1</sup>		
California CSPP	State Department of Education: California Department of Education		
California TK	State Department of Education: California Department of Education		
Colorado	State Department of Education: Colorado Department of Education		
Connecticut CDCC	State Office of School Readiness or Early Childhood: Connecticut Office of Early Childhood		
Connecticut SR	State Office of School Readiness or Early Childhood: Connecticut Office of Early Childhood		
Connecticut Smart Start	State Office of School Readiness or Early Childhood: Connecticut Office of Early Childhood		
Delaware	State Department of Education: Office of Early Learning		
District of Columbia	State Education Agency: Office of the State Superintendent of Education for the District of Columbia <sup>1</sup>		
Florida	State Office of School Readiness or Early Childhood: Office of Early Learning <sup>1</sup>		
Georgia	State Office of School Readiness or Early Childhood: Bright from the Start: Georgia Department of Early Care and Learning <sup>1</sup>		
Hawaii	State Office of School Readiness or Early Childhood: Executive Office on Early Learning1		
Illinois	State Department of Education: Illinois State Board of Education		
Iowa Shared Visions	State Department of Education: Iowa Department of Education		
Iowa SWVPP	State Department of Education: Iowa Department of Education		
Kansas Preschool Pilot	State Department of Education: Kansas State Department of Education <sup>1</sup>		
Kansas PA AR	State Department of Education: Kansas State Department of Education		
Kentucky	State Department of Education: Kentucky Department of Education, Office of Special Education and Early Learning, Division of IDEA Implementation and Early Learning, School Readiness Branch		
Louisiana 8(g)	Louisiana Board of Elementary and Secondary Education <sup>1</sup>		
Louisiana LA 4	State Department of Education: Louisiana Department of Education		
Louisiana NSECD	State Department of Education: Louisiana Department of Education		
Maine	State Department of Education: Maine Department of Education		
Maryland	State Department of Education: Maryland State Department of Education		
Massachusetts UPK	State Department of Education: Massachusetts Department of Early Education and Care		
Massachusetts Chapter 70	State Department of Education: Massachusetts Department of Elementary and Secondary Education		
Michigan	State Department of Education: Office of Great Start, Preschool and Out-of-School Time Learning		
Minnesota HdSt	State Department of Education: Minnesota Department of Education; State Office of School Readiness or Early Childhood: Early Learning Services; State Head Start Collaboration Office: Minnesota State Head Start Collaboration Office <sup>1</sup>		
Minnesota VPK/SRP	State Department of Education: Minnesota Department of Education; State Office of School Readiness or Early Childhood: Early Learning Services		
Mississippi	State Department of Education: Mississippi Department of Education		
Missouri PP	State Department of Education: Missouri Department of Elementary and Secondary Education		
Missouri Pre-K FF	State Department of Education: Missouri Department of Elementary and Secondary Education		
Montana	State Human Services Agency: Early Childhood Services Bureau		
Nebraska	State Department of Education: Nebraska Department of Education		
Nevada	State Department of Education: Nevada Department of Education; State Office of School Readiness or Early Childhood: Office of Early Learning and Development		

STATE	State agency with administrative authority over state preschool	
New Jersey Abbott	State Department of Education: New Jersey Department of Education <sup>1</sup>	
New Jersey ECPA	State Department of Education: New Jersey Department of Education <sup>1</sup>	
New Jersey ELLI	State Department of Education: New Jersey Department of Education <sup>1</sup>	
New Mexico	State Department of Education: New Mexico Public Education Department; Other agency: New Mexico Children, Youth, and Families Department	
New York	State Department of Education: New York State Department of Education	
North Carolina	State Human Services Agency: North Carolina Department of Health and Human Services, Division of Child Development and Early Education <sup>1</sup>	
North Dakota	Other agency: Department of Commerce, Workforce Development Division <sup>1</sup>	
Ohio	State Department of Education: Ohio Department of Education, Office for Early Learning and School Readiness	
Oklahoma	State Department of Education: Oklahoma State Department of Education	
Oregon Pre-K	State Department of Education: Early Learning Division	
Oregon Preschool Promise	State Department of Education: Early Learning Division <sup>1</sup>	
Pennsylvania RTL	State Department of Education: Pennsylvania Department of Education	
Pennsylvania HSSAP	State Department of Education: Pennsylvania Department of Education; Office of Child Development and Early Learning	
Pennsylvania K4 & SBPK	State Department of Education: Pennsylvania Department of Education	
Pennsylvania PKC	State Department of Education: Pennsylvania Department of Education; Office of Child Development and Early Learning	
Rhode Island	State Department of Education: Rhode Island Department of Education	
South Carolina	State Department of Education: Office of Early Learning and Literacy; State Office of School Readiness or Early Childhood: South Carolina First Steps to School Readiness <sup>1</sup>	
Tennessee	State Department of Education: Tennessee Department of Education	
Texas	State Department of Education: Texas Education Agency; State Office of School Readiness or Early Childhood: Early Childhood Education Division	
Vermont	State Department of Education: Vermont Agency of Education; State Human Services Agency: Vermont Agency of Human Services	
Virginia	State Department of Education: Virginia Department of Education <sup>1</sup>	
Washington	State Human Services Agency: Department of Children, Youth, and Families (DCYF) <sup>1</sup>	
West Virginia	State Department of Education: Office of Early & Elementary Learning; State Human Services Agency: West Virginia Department of Health and Human Resources, Division of Early Care and Education <sup>1</sup>	
Wisconsin 4K	State Department of Education: Wisconsin Department of Public Instruction	
Wisconsin HdSt	State Department of Education: Wisconsin Department of Public Instruction	
Guam	State Department of Education: Guam Department of Education <sup>1</sup>	

		ACCESS	
STATE	Number of full time equivalencies responsible for program administration	Number of individual employees represented in FTEs responsible for program administration	Number of state employees with formal background in ECE
Alabama	115	141	135
Alaska	1	1	1
Arizona	3	6	2
Arkansas	12	12	6
California CSPP	29.4	60	22
California TK	1.1	6	3
Colorado	6	11	10
Connecticut CDCC	1.85	4	2
Connecticut SR	1.95	4	2
Connecticut Smart Start	0.35	3	1
Delaware	2	2	2
District of Columbia	2.5	6	2
Florida	12 <sup>2</sup>	12	11
Georgia	83 <sup>2</sup>	131 <sup>2</sup>	57 <sup>2</sup>
Hawaii	5	5	4
Illinois	13.07	32	12
Iowa Shared Visions	1.5	2	2
Iowa SWVPP	2.3	5	4
Kansas Preschool Pilot	0.6	2	1
Kansas PA AR	0.6	2	1
Kentucky	6	6	3
Louisiana 8(g)	4.1	5	0
Louisiana LA 4	Unknown	9	2
Louisiana NSECD	Unknown	9	2
Maine	2	2	2
Maryland	7	7	7
Massachusetts UPK	Unknown	Unknown	Unknown
Massachusetts Chapter 70	Unknown	Unknown	Unknown
Michigan	9.04	11	5
Minnesota HdSt	1	1	1
Minnesota VPK/SRP	1.5	3	2
Mississippi	2.3	3	3
Missouri PP	1.5	7	5
Missouri Pre-K FF	0.1	4	0
Montana	8	8	3
Nebraska	2.35	3	3
Nevada	5 <sup>1</sup>	5	4
New Jersey Abbott	6.5	11	11
New Jersey ECPA	6.5	11	11
New Jersey ELLI	6.5	11	11
New Mexico	9	9	9
New York	13	13	9
North Carolina	16.75	19	11
North Dakota	0.4	2	1
Ohio	3	4	4
Oklahoma	2	19	5
Oregon Pre-K	2.7	3	2
Oregon Preschool Promise	1.75	3	1
Pennsylvania RTL	0.5	1	0
Pennsylvania HSSAP	21	26	23
Pennsylvania K4 & SBPK	Unknown	Unknown	Unknown
Pennsylvania PKC	21	26	23
Rhode Island	1.5	2	2
South Carolina	24.25	50 <sup>2</sup>	24
Tennessee	1	1	1
Texas	10	9	7
Vermont	3	3	3
Virginia	3.5	7	3
Washington	24	24	20
West Virginia	5.5	8	6
Wisconsin 4K	2.5	4	2
Wisconsin HdSt	0.2	2	1
Guam	1	1	1

STATE	Number of state employees with a BA or higher in Early Childhood Education	Number of state employees with prior experience as an early childhood education teacher
Alabama	135	135
Alaska	1	1
Arizona	2	2
Arkansas	4	6
California CSPP	19	20
California TK	1	0
Colorado	5	7
Connecticut CDCC	2	2
Connecticut SR	2	2
Connecticut Smart Start	1	1
Delaware	1	1
District of Columbia	1	2
		9
Florida	8	
Georgia	532	472
Hawaii	4	5
Illinois	12	8
Iowa Shared Visions	2	2
Iowa SWVPP	2	2
Kansas Preschool Pilot	0	1
Kansas PA AR	0	1
Kentucky	3	3
Louisiana 8(g)	0	0
Louisiana LA 4	1	2
Louisiana NSECD	1	2
Maine	2	2
Maryland	7	7
Massachusetts UPK	Unknown	Unknown
Massachusetts Chapter 70	Unknown	Unknown
Michigan	5	5
Minnesota HdSt	1	1
Minnesota VPK/SRP	2	2
· · · · · · · · · · · · · · · · · · ·	3	2
Mississippi		
Missouri PP	5	5
Missouri Pre-K FF	0	0
Montana	3	3
Nebraska	3	3
Nevada	5	4
New Jersey Abbott	1	5
New Jersey ECPA	1	5
New Jersey ELLI	1	5
New Mexico	7	9
New York	7	8
North Carolina	5	12
North Dakota	1	1
Ohio	1	4
Oklahoma	5	4
Oregon Pre-K	2	2
Oregon Preschool Promise	1	1
Pennsylvania RTL	0	0
Pennsylvania HSSAP	18	20
Pennsylvania K4 & SBPK	Unknown	Unknown
Pennsylvania PKC	18	20
Rhode Island	1	2
South Carolina	20	15
Tennessee	1	1
Texas	Unknown	7
	2	2
Vermont		
Virginia	2	4
Washington	9	15
West Virginia	6	7
Wisconsin 4K	2	2
Wisconsin HdSt	1	1
Guam	1	1
Contraction and successful loss states at the	and of Appendix A. Unless noted, all data are for the '18-'19 school year	

	ACC! Average number of years current staff have worked	Greatest number of years a current staff members
STATE	in state agency overseeing state pre-K	has worked in agency overseeing state pre-K
Alabama	4.03	12
Alaska	1	1
Arizona	5	6
Arkansas	6.4	14.5
California CSPP	6.8	22
California TK	3.1	8
Colorado	5.5	11
Connecticut CDCC	5	5
Connecticut SR	4	5
Connecticut Smart Start	5	5
Delaware	4	3
District of Columbia	2	4
Florida	7	14
Georgia	8.73	20
Hawaii	3.9	5
Illinois	5.6	16
Iowa Shared Visions	6	8
Iowa SWVPP	5	7
Kansas Preschool Pilot	1.7	1.9
Kansas PA AR	1.7	1.9
Kentucky	4.8	18
Louisiana 8(g)	10	22
Louisiana LA 4	8	8
Louisiana NSECD	8	8
Maine	5	6
Maryland	4	6
Massachusetts UPK	Unknown	Unknown
Massachusetts Chapter 70	Unknown	Unknown
Michigan	7.5	11
Minnesota HdSt	7	7
Minnesota VPK/SRP	3	3
Mississippi	2.3	5
Missiouri PP	11	20
Missouri Pre-K FF	1	1
Montana	2	2
Nebraska	4.5	7
Nevada	12	12
	14	19
New Jersey Abbott New Jersey ECPA		19
	<u> </u>	19
New Jersey ELLI New Mexico		13
New York	6	
	9	21
North Carolina	4	8
North Dakota	6	6
Ohio	4.1	5
Oklahoma	6.7	30
Oregon Pre-K	3	5
Oregon Preschool Promise	2	4.5
Pennsylvania RTL	Unknown	Unknown
Pennsylvania HSSAP	6	12
Pennsylvania K4 & SBPK	Unknown <sup>1</sup>	Unknown <sup>1</sup>
Pennsylvania PKC	6	12
Rhode Island	1.5	3
South Carolina	4.5 (SCDE); 4 (First Steps)	16 (SCDE); 7 (First Steps)
Tennessee	2	2
Texas	Unknown	11
Vermont	7	15
Virginia	4.6	13
Washington	3.25	14.75
West Virginia	9	25
Wisconsin 4K	4	10
Wisconsin HdSt	2.5	6
Guam	5	35

	ACCESS
STATE	Role of the current staff member with the greatest number of years employed in state agency overseeing state pre-K
Alabama	Staff Accountant and a Coach
Alaska	Education Specialist II. Oversees pre-elementary grants and grantees; Alaska Developmental Profile process; My Teaching Strategies portal and data
Arizona	Chief Financial Officer and the Senior Director for Early Learning
Arkansas	Administer and manage the ABC Programs
California CSPP	Child Development Consultant and Education Administrator I positions
California TK	Education Fiscal Services Consultant
Colorado	Data and Operations Specialist
Connecticut CDCC	Division Directors
Connecticut SR	Division Director for Early Care and Education
Connecticut Smart Start	Division Director
Delaware	Program Manager of ECAP, Education Associate, Early Learning Systems and Partnerships
District of Columbia	Director, Operations and Management, Division of Early Learning
Florida	VPK Regional Facilitator
Georgia	Director of Quality Support for Pre-K
Hawaii	1 Educational Specialist and 2 resource teachers (i.e., coaches)
Illinois	Principal Consultant
Iowa Shared Visions	Education Consultant
Iowa SWVPP	Administrative Consultant for Early Childhood
Kansas Preschool Pilot	Education Program Consultant
Kansas PA AR	Education Program Consultant
Kentucky	Program Consultant
Louisiana 8(g)	Office manager
Louisiana LA 4	Currently serves in the Office of Statewide Monitoring; Formerly served under the Office of Early Childhood.
Louisiana NSECD	Currently serves in the Office of Statewide Monitoring; Formerly served under the Office of Early Childhood. Note, this program has only been housed in the Department of Education since 2012
Maine	Early Childhood Specialist
Maryland	Chief, Early Learning Branch
Massachusetts UPK	Unknown
Massachusetts Chapter 70	Unknown
Michigan	Director, Office of Preschool and Out-of-School Time Learning in the Office of Great Start
Minnesota HdSt	Head Start Collaboration Director
Minnesota VPK/SRP	Education Specialist II 1FTE; ELS Administrative Coordinator .30 FTE; Data Management Analyist .2 FTE
Mississippi	Office of Early Childhood Director and Early Learning Collaborative Coordinator
Missouri PP	Early Learning Director
Missouri Pre-K FF	Finance
Montana	STARS preschool program specialist
Nebraska Nevada	Director of Programs and Partnerships State PreK Administrator
New Jersey Abbott	Deputy Assistant Commissioner
New Jersey ECPA	Deputy Assistant Commissioner
New Jersey ELLI	Deputy Assistant Commissioner
New Mexico	CYFD Program PreK Manager
New York	Supervisor of Educational Programs
North Carolina	NC Pre-K Education and Program Policy Consultant
North Dakota	Both FTE's from Commerce and DPI have been employed working on the state pre-K program for 6 years. Commerce holds the state funding and DPI approves programs prior to being eligible to apply.
Ohio	Both agencies review and award the grants collaboratively but executed through Commerce. Director, Office of Early Learning and School Readiness
Oklahoma	Deputy Superintendent of Student Learning & Achievement
Oregon Pre-K	Early learning grants specialist
Oregon Preschool Promise	Director of Early Learning Programs
Pennsylvania RTL	Oversight of Grants Management
Pennsylvania HSSAP	Pre-K Program Supervisor
Pennsylvania K4 & SBPK	Unknown <sup>1</sup>
Pennsylvania PKC	Pre-K Program Supervisor
Rhode Island	Early Learning Coordinator
South Carolina	CERDEP Monitor (SCDE); Mid-level supervisor & coach (First Steps)
Tennessee	Assistant Commissioner of Early Childhood Education
Texas	Statewide Coordinator
Vermont	Early Education Program Manager
Virginia	Associate Director of Early Childhood
Washington	Data Manager (previously, Education Specialist and ECEAP Administrator)
West Virginia	State Section 619 Coordinator
Wisconsin 4K	Assistant State Superintendent
Wisconsin HdSt	Head Start Collaboration Director
Guam	School Program Consultant - Early Childhood Education

### STATE STAFF AREAS OF EXPERTISE

STATE	Child Development	Curriculum	Bilingual Education	Child Assessment
Alabama	Yes	Yes	Yes	Yes
laska	Yes	Yes	No	Yes
rizona	Yes	Yes	No	Yes
rkansas	Yes	Yes	No	Yes
California CSPP	Yes	Yes	Yes	Yes
California TK	Yes	Yes	Yes	Yes
Colorado	Yes	Yes	Yes	Yes
Connecticut CDCC	Yes	Yes	Yes	Yes
	Yes	Yes	Yes	Yes
Connecticut SR	Yes	Yes	Yes	Yes
onnecticut Smart Start				
elaware	Yes	Yes	Yes	Yes
istrict of Columbia	Yes	Yes	Yes	Yes
lorida	Yes	Yes	Yes	Yes
ieorgia	Yes	Yes	Yes	Yes
awaii	Yes	Yes	No	Yes
inois	Yes	No	Yes	No
wa Shared Visions	Yes	Yes	No	Yes
wa SWVPP	Yes	Yes	No	Yes
ansas Preschool Pilot	Yes	Yes	No	Yes
ansas PA AR	Yes	Yes	No	Yes
entucky	Yes	Yes	Yes	Yes
puisiana 8(g)	Yes	Yes	No	Yes
ouisiana LA 4	Yes	No	No	No
	Yes	No	No	No
ouisiana NSECD				
laine	Yes	Yes	No	Yes
laryland	Yes	Yes	Yes	Yes
lassachusetts UPK	Unknown	Unknown	Unknown	Unknown
lassachusetts Chapter 70	Unknown <sup>1</sup>	Unknown <sup>1</sup>	Unknown <sup>1</sup>	Unknown <sup>1</sup>
lichigan	Yes	Yes	No	Yes
1innesota HdSt	Yes	Yes	Yes	Yes
1innesota VPK/SRP	Yes	Yes	Yes	Yes
lississippi	Yes	Yes	Yes	Yes
lissouri PP	Yes	Yes	No	No
lissouri Pre-K FF	No	No	No	No
lontana	Yes	Yes	No	Yes
lebraska	Yes	Yes	No	Yes
levada	Yes	Yes	No	Yes
	Yes	Yes	No	Yes
lew Jersey Abbott	Yes	Yes		Yes
lew Jersey ECPA			No	
lew Jersey ELLI	Yes	Yes	No	Yes
ew Mexico	Yes	Yes	Yes	Yes
ew York	Yes	Yes	Yes	Yes
Iorth Carolina	Yes	Yes	No	Yes
Iorth Dakota	Yes <sup>2</sup>	Yes <sup>2</sup>	No	Yes <sup>2</sup>
Dhio	Yes	Yes	No	Yes
Oklahoma	Yes	Yes	Yes	Yes
)regon Pre-K	Yes	Yes	Yes	Yes
Pregon Preschool Promise	Yes	Yes	Yes	Yes
ennsylvania RTL	No	No	No	No
ennsylvania HSSAP	Yes <sup>1</sup>	Yes <sup>1</sup>	Yes <sup>1</sup>	Yes <sup>1</sup>
	Unknown <sup>1</sup>	Unknown <sup>1</sup>	Unknown <sup>1</sup>	Unknown <sup>1</sup>
ennsylvania K4 & SBPK	Yes <sup>1</sup>	Yes <sup>1</sup>	Yes1	Yes <sup>1</sup>
ennsylvania PKC				
hode Island	Yes	Yes	Yes	Yes
outh Carolina	Yes	Yes	Yes	Yes
ennessee	Yes	Yes	No	Yes
exas	Yes	Yes	No	Yes
ermont	Yes	Yes	No	Yes
irginia	Yes	Yes	No	Yes
Vashington	Yes	Yes	Yes	Yes
Vest Virginia	Yes	Yes	No	Yes
*	Yes	Yes	Yes	Yes
Visconsin 4K				
Visconsin 4K Visconsin HdSt	Yes	Yes	Yes	Yes

	ACCESS			
			AS OF EXPERTISE	
STATE	Inclusion/ Preschool Special Ed	Professional Development	Social-Emotional Development	Approaches to Learning
		•	· · · · · · · · · · · · · · · · · · ·	
Alabama	Yes Yes	Yes Yes	Yes	Yes Yes
Alaska	Yes	Yes	Yes	Yes
Arizona	Yes	Yes		Yes
Arkansas	Yes	Yes	Yes	Yes
California CSPP	Yes	Yes	Yes	Yes
California TK				
Colorado	Yes	Yes	Yes	Yes
Connecticut CDCC	Yes	Yes	Yes	Yes
Connecticut SR	Yes	Yes	Yes	Yes
Connecticut Smart Start	Yes	Yes	Yes	Yes
Delaware	No	Yes	Yes	Yes
District of Columbia	Yes	Yes	Yes	Yes
Florida	Yes	Yes	Yes	Yes
Georgia	Yes	Yes	Yes	Yes
Hawaii	Yes	Yes	Yes	Yes
Illinois	Yes	Yes	Yes	Yes
Iowa Shared Visions	Yes	Yes	Yes	Yes
Iowa SWVPP	Yes	Yes	Yes	Yes
Kansas Preschool Pilot	Yes	Yes	Yes	Yes
Kansas PA AR	Yes	Yes	Yes	Yes
Kentucky	Yes	Yes	Yes	Yes
Louisiana 8(g)	No	Yes	Yes	Yes
Louisiana LA 4	No	No	No	No
Louisiana NSECD	No	No	No	No
Maine	Yes	Yes	Yes	Yes
Maryland	Yes	Yes	Yes	Yes
Massachusetts UPK	Unknown	Unknown	Unknown	Unknown
Massachusetts Chapter 70	Unknown <sup>1</sup>	Unknown <sup>1</sup>	Unknown <sup>1</sup>	Unknown <sup>1</sup>
Michigan	Yes	Yes	Yes	Yes
Minnesota HdSt	Yes	Yes	Yes	Yes
Minnesota VPK/SRP	Yes	Yes	Yes	Yes
Mississippi	Yes	Yes	Yes	Yes
Missouri PP	No	No	No	No
Missouri Pre-K FF	No	No	No	No
Montana	No	Yes	Yes	Yes
Nebraska	No	Yes	Yes	Yes
Nevada	No	Yes	Yes	Yes
New Jersey Abbott	Yes	Yes	Yes	No
New Jersey ECPA	Yes	Yes	Yes	No
New Jersey ELLI	Yes	Yes	Yes	No
New Mexico	Yes	Yes	Yes	Yes
New York	Yes	Yes	Yes	Yes
North Carolina	Yes	Yes	Yes	Yes
North Dakota	Yes <sup>2</sup>	Yes <sup>2</sup>	Yes <sup>2</sup>	Yes <sup>2</sup>
Ohio	Yes	Yes	Yes	Yes
Oklahoma	Yes	Yes	Yes	Yes
Oregon Pre-K	Yes	Yes	Yes	Yes
Oregon Preschool Promise	Yes	Yes	Yes	Yes
Pennsylvania RTL	No	No	No	No
Pennsylvania HSSAP	Yes <sup>1</sup>	Yes <sup>1</sup>	Yes <sup>1</sup>	Yes <sup>1</sup>
Pennsylvania K4 & SBPK	Unknown <sup>1</sup>	Unknown <sup>1</sup>	Unknown <sup>1</sup>	Unknown <sup>1</sup>
Pennsylvania PKC	Yes <sup>1</sup>	Yes <sup>1</sup>	Yes <sup>1</sup>	Yes <sup>1</sup>
Rhode Island	Yes	Yes	Yes	Yes
South Carolina	Yes	Yes	Yes	Yes
Tennessee	No	Yes	No	Yes
Texas	Yes	Yes	Yes	Yes
Vermont	Yes	Yes	Yes	Yes
Virginia	Yes	Yes	Yes	Yes
Washington	Yes	Yes	Yes	Yes
West Virginia	Yes	Yes	Yes	Yes
Wisconsin 4K	Yes	Yes	Yes	Yes
Wisconsin HdSt	Yes	Yes	Yes	Yes
Guam	No	Yes	Yes	Yes
	he end of Appendix A. Unless noted, all o		100	105

### STATE STAFF AREAS OF EXPERTISE

STATE	Social Studies	Math	Science	English/Language Arts
Alabama	Yes	Yes	Yes	Yes
Alaska	Yes	Yes	Yes	Yes
Arizona	Yes	Yes	Yes	Yes
Arkansas	Yes	Yes	Yes	Yes
California CSPP	Yes	Yes	Yes	Yes
California TK	Yes	Yes	Yes	Yes
Colorado	Yes	Yes	Yes	Yes
Connecticut CDCC	Yes	Yes	No	Yes
	Yes	Yes	No	Yes
Connecticut SR				
Connecticut Smart Start	Yes	Yes	No	Yes
Delaware	Yes	Yes	Yes	Yes
District of Columbia	Yes	Yes	Yes	Yes
lorida	No	Yes	No	Yes
ieorgia	Yes	Yes	Yes	Yes
lawaii	Yes	Yes	Yes	Yes
linois	No	No	No	No
owa Shared Visions	Yes	Yes	Yes	Yes
wa SWVPP	Yes	Yes	Yes	Yes
ansas Preschool Pilot	No	No	No	No
ansas PA AR	No	No	No	No
entucky	Yes	Yes	Yes	Yes
,	Yes	Yes		Yes
ouisiana 8(g)			Yes	
ouisiana LA 4	No	No	No	No
ouisiana NSECD	No	No	No	No
laine	Yes	Yes	Yes	Yes
laryland	Yes	Yes	Yes	Yes
lassachusetts UPK	Unknown	Unknown	Unknown	Unknown
lassachusetts Chapter 70	Unknown <sup>1</sup>	Unknown <sup>1</sup>	Unknown <sup>1</sup>	Unknown <sup>1</sup>
lichigan	Yes	Yes	Yes	Yes
1innesota HdSt	Yes	Yes	Yes	Yes
linnesota VPK/SRP	Yes	Yes	Yes	Yes
lississippi	Yes	Yes	Yes	Yes
lissouri PP	No	No	No	No
	No			No
lissouri Pre-K FF		No	No	
lontana	Yes	Yes	Yes	Yes
lebraska	Yes	Yes	Yes	Yes
levada	No	No	No	No
lew Jersey Abbott	No	No	No	Yes
ew Jersey ECPA	No	No	No	Yes
lew Jersey ELLI	No	No	No	Yes
lew Mexico	Yes	Yes	Yes	Yes
ew York	Yes	Yes	Yes	Yes
lorth Carolina	No	No	No	No
	Yes <sup>2</sup>	Yes <sup>2</sup>	Yes <sup>2</sup>	Yes <sup>2</sup>
lorth Dakota	Yes	Yes	Yes	Yes
Phio				
Oklahoma	Yes	Yes	Yes	Yes
regon Pre-K	Yes	Yes	Yes	Yes
Pregon Preschool Promise	Yes	Yes	Yes	Yes
ennsylvania RTL	No	No	No	No
ennsylvania HSSAP	Yes <sup>1</sup>	Yes <sup>1</sup>	Yes <sup>1</sup>	Yes <sup>1</sup>
ennsylvania K4 & SBPK	Unknown <sup>1</sup>	Unknown <sup>1</sup>	Unknown <sup>1</sup>	Unknown <sup>1</sup>
ennsylvania PKC	Yes <sup>1</sup>	Yes <sup>1</sup>	Yes <sup>1</sup>	Yes <sup>1</sup>
node Island	Yes	Yes	Yes	Yes
outh Carolina	Yes	Yes	Yes	Yes
ennessee	No	No	No	No
	No	No	No	Yes
exas				
ermont	Yes	Yes	Yes	Yes
irginia	Yes	Yes	Yes	Yes
Vashington	Yes	Yes	Yes	Yes
Vest Virginia	Yes	Yes	Yes	Yes
/isconsin 4K	Yes	Yes	No	Yes
Visconsin HdSt	Yes	Yes	No	No

### STATE STAFF AREAS OF EXPERTISE

STATE	Data Analysis	Policy Analysis	Finance
		Yes	Yes
Alabama	Yes	No	No
Alaska	Yes	Yes	Yes
Arizona	Yes	Yes	Yes
Arkansas	Yes	Yes	Yes
California CSPP	Yes	Yes	Yes
California TK		Yes	Yes
Colorado	Yes		
Connecticut CDCC	Yes	Yes	Yes
Connecticut SR	Yes	Yes	Yes
Connecticut Smart Start	Yes	Yes	Yes
Delaware	Yes	Yes	No
District of Columbia	Yes	Yes	Yes
Florida	Yes	Yes	Yes
Georgia	Yes	Yes	Yes
Hawaii	Yes	No	No
Illinois	No	No	Yes
Iowa Shared Visions	Yes	Yes	No
Iowa SWVPP	Yes	Yes	Yes
Kansas Preschool Pilot	Yes	Yes	Yes
Kansas PA AR	Yes	Yes	Yes
Kentucky	Yes	Yes	Yes
Louisiana 8(g)	Yes	Yes	Yes
Louisiana LA 4	No	No	Yes
Louisiana NSECD	No	No	Yes
Maine	No	No	No
Maryland	Yes	Yes	Yes
Massachusetts UPK	Unknown	Unknown	Unknown
Massachusetts Chapter 70	Unknown <sup>1</sup>	Unknown <sup>1</sup>	Unknown <sup>1</sup>
Michigan	Yes	Yes	Yes <sup>1</sup>
Minnesota HdSt	Yes	Yes	Yes
Minnesota VPK/SRP	Yes	Yes	Yes
Mississippi	Yes	Yes	Yes
Missouri PP	No	No	No
Missouri Pre-K FF	Yes	No	Yes
Montana	Yes	Yes	Yes
Nebraska	No	No	Yes
Nevada	Yes	Yes	No
New Jersey Abbott	Yes	Yes	Yes
New Jersey ECPA	Yes	Yes	Yes
New Jersey ELLI	Yes	Yes	Yes
New Mexico	Yes	No	Yes
New York	Yes	Yes	Yes
North Carolina	Yes	Yes	Yes
North Dakota	Yes <sup>2</sup>	Yes <sup>2</sup>	Yes <sup>2</sup>
Ohio	Yes	Yes	Yes
Oklahoma	Yes	Yes	Yes
Oregon Pre-K	Yes	Yes	Yes
	Yes		Yes
Oregon Preschool Promise		Yes	
Pennsylvania RTL			
Pennsylvania HSSAP	Yes	Yes	No
Pennsylvania K4 & SBPK	Yes <sup>1</sup>	Yes <sup>1</sup>	Yes <sup>1</sup>
	Yes <sup>1</sup> Unknown <sup>1</sup>	Yes <sup>1</sup> Unknown <sup>1</sup>	Yes <sup>1</sup> Unknown <sup>1</sup>
	Yes1 Unknown1 Yes1	Yes <sup>1</sup> Unknown <sup>1</sup> Yes <sup>1</sup>	Yes1 Unknown1 Yes1
Rhode Island	Yes1 Unknown1 Yes1 Yes	Yes <sup>1</sup> Unknown <sup>1</sup> Yes <sup>1</sup> Yes	Yes <sup>1</sup> Unknown <sup>1</sup> Yes <sup>1</sup> Yes
Rhode Island South Carolina	Yes <sup>1</sup> Unknown <sup>1</sup> Yes <sup>1</sup> Yes Yes	Yes <sup>1</sup> Unknown <sup>1</sup> Yes <sup>1</sup> Yes Yes	Yes1 Unknown1 Yes1 Yes Yes
Rhode Island South Carolina Tennessee	Yes <sup>1</sup> Unknown <sup>1</sup> Yes <sup>1</sup> Yes Yes No	Yes <sup>1</sup> Unknown <sup>1</sup> Yes <sup>1</sup> Yes Yes No	Yes1 Unknown1 Yes1 Yes Yes No
Rhode Island South Carolina Tennessee Texas	Yes <sup>1</sup> Unknown <sup>1</sup> Yes <sup>1</sup> Yes Yes No Yes	Yes <sup>1</sup> Unknown <sup>1</sup> Yes <sup>1</sup> Yes Yes No Yes	Yes1 Unknown1 Yes1 Yes Yes No Yes
Rhode Island South Carolina Tennessee Texas Vermont	Yes <sup>1</sup> Unknown <sup>1</sup> Yes <sup>1</sup> Yes Yes No Yes Yes	Yes1 Unknown1 Yes1 Yes Yes No Yes Yes Yes	Yes1 Unknown1 Yes1 Yes Yes No Yes Yes Yes
Rhode Island South Carolina Tennessee Texas Vermont Virginia	Yes <sup>1</sup> Unknown <sup>1</sup> Yes <sup>1</sup> Yes Yes No Yes Yes Yes	Yes1 Unknown1 Yes1 Yes Yes No Yes Yes Yes Yes	Yes1 Unknown1 Yes1 Yes Yes No Yes Yes Yes Yes
Rhode Island South Carolina Tennessee Texas Vermont Virginia Washington	Yes <sup>1</sup> Unknown <sup>1</sup> Yes <sup>1</sup> Yes Yes No Yes Yes Yes Yes	Yes1 Unknown1 Yes1 Yes Yes No Yes Yes Yes Yes Yes Yes	Yes <sup>1</sup> Unknown <sup>1</sup> Yes <sup>1</sup> Yes Yes No Yes Yes Yes Yes
Rhode Island South Carolina Tennessee Texas Vermont Virginia Washington West Virginia	Yes <sup>1</sup> Unknown <sup>1</sup> Yes <sup>1</sup> Yes Yes No Yes Yes Yes Yes Yes Yes	Yes1 Unknown1 Yes1 Yes Yes No Yes Yes Yes Yes Yes Yes Yes	Yes1 Unknown1 Yes1 Yes Yes No Yes Yes Yes Yes Yes No
Pennsylvania PKC Rhode Island South Carolina Tennessee Texas Vermont Virginia Washington West Virginia Wisconsin 4K	Yes <sup>1</sup> Unknown <sup>1</sup> Yes <sup>1</sup> Yes Yes No Yes Yes Yes Yes Yes Yes Yes	Yes1 Unknown1 Yes1 Yes Yes No Yes Yes Yes Yes Yes No Yes	Yes <sup>1</sup> Unknown <sup>1</sup> Yes <sup>1</sup> Yes Yes No Yes Yes Yes Yes No No
Rhode Island South Carolina Tennessee Texas Vermont Virginia Washington West Virginia	Yes <sup>1</sup> Unknown <sup>1</sup> Yes <sup>1</sup> Yes Yes No Yes Yes Yes Yes Yes Yes	Yes1 Unknown1 Yes1 Yes Yes No Yes Yes Yes Yes Yes Yes Yes	Yes1 Unknown1 Yes1 Yes Yes No Yes Yes Yes Yes Yes No

STATE STAFF AREAS OF EXPERTISE

	STATE STAFF AREAS OF EXFERTISE
STATE	Other
Alabama	Yes <sup>2</sup>
Alaska	No
Arizona	No
Arkansas	No
California CSPP	Yes <sup>1</sup>
California TK	Yes <sup>1</sup>
Colorado	Yes: Leadership in Early Childhood Education
Connecticut CDCC	Yes: Program Administration, Leadership, Planning
Connecticut SR	Yes: Program Administration, Leadership, Planning
Connecticut Smart Start	Yes: Program Administration, Leadership, Planning
Delaware	Yes: Elementary Education
District of Columbia	No
Florida	No
Georgia	Yes: Early Intervention - IDEA Part C, Peer Coaching, School Leadership, Instructional Leadership
Hawaii	Yes: Art, Music/Movement
Illinois	No
	Yes: Family Engagement, Program Administration
Iowa Shared Visions Iowa SWVPP	Yes: Administration
	Yes: Early childhood administration Yes: Early childhood administration, Legislative/advocacy
Kansas Preschool Pilot	
Kansas PA AR	Yes: Early childhood administration, Legislative/advocacy
Kentucky	No Var Secondary Education
Louisiana 8(g)	Yes: Secondary Education
Louisiana LA 4	Yes: Journalism, Business, Education, Accounting, Law
Louisiana NSECD	Yes: Journalism, Business, Education, Accounting, Law
Maine	No
Maryland	No
Massachusetts UPK	Unknown
Massachusetts Chapter 70	Unknown <sup>1</sup>
Michigan	No <sup>2</sup>
Minnesota HdSt	Yes: Leadership and Administration
Minnesota VPK/SRP	Yes: Leadership and Administration
Mississippi	Yes: Head Start
Missouri PP	No
Missouri Pre-K FF	No
Montana	No
Nebraska	No
Nevada	No
New Jersey Abbott	Yes: Health/Physical Education
New Jersey ECPA	Yes: Health/Physical Education
New Jersey ELLI	Yes: Health/Physical Education
New Mexico	No
New York	No
North Carolina	Yes: Consultation, Technical Assistance, Leadership, Teacher Licensure, Facility Licensure, Family Engagement, Early Intervention
North Dakota	Νο
Ohio	No
Oklahoma	No
Oregon Pre-K	No
Oregon Preschool Promise	Yes: Program Management, Psychology, Business Administration
Pennsylvania RTL	Yes: Education Administration
Pennsylvania HSSAP	No
Pennsylvania K4 & SBPK	Unknown <sup>1</sup>
Pennsylvania PKC	No
Rhode Island	Yes: Program Administration
South Carolina	Yes: School and District Leadership, Montessori
	Yes: Higher education
Tennessee	
Texas	No Vor1
Vermont	Yes <sup>1</sup>
Virginia	No V2
Washington	Yes?
West Virginia	Yes: Social work, Special Education, Family Studies
Wisconsin 4K	No
Wisconsin HdSt	No
Guam	No

	ACCESS
STATE	Are state employees with oversight of state pre-K required to have a background or training in ECE?
Alabama	Yes, prior to employment for some employees <sup>3</sup>
Alaska	Yes, prior to employment
Arizona	Yes, prior to employment
Arkansas	Yes, prior to employment for some employees
California CSPP	No, but formal on-the-job professional development is provided
California TK	No, but informal on-the-job professional development is provided
Colorado	Yes, prior to employment for some employees <sup>1</sup>
Connecticut CDCC	Yes, prior to employment
Connecticut SR	Yes, prior to employment
Connecticut Smart Start	Yes, prior to employment
Delaware	Yes, prior to employment
District of Columbia	No, but informal on-the-job professional development is provided
Florida	Yes, prior to employment
-	Yes, prior to employment for some employees <sup>3</sup>
Georgia Hawaii	
	Yes, prior to employment
llinois	Yes, prior to employment for some employees <sup>1</sup>
owa Shared Visions	Yes, prior to employment
owa SWVPP	Yes, prior to employment
Kansas Preschool Pilot	Yes, prior to employment <sup>2</sup>
Kansas PA AR	Yes, prior to employment <sup>1</sup>
Kentucky	No, but formal on-the-job professional development is provided
ouisiana 8(g)	No, but informal on-the-job professional development is provided
ouisiana LA 4	No, but informal on-the-job professional development is provided
ouisiana NSECD	No, but informal on-the-job professional development is provided
Maine	Yes, prior to employment
Maryland	Yes, prior to employment
Aassachusetts UPK	Unknown
Aassachusetts Chapter 70	Unknown
Michigan	Yes, prior to employment for applicable employees <sup>3</sup>
Ainnesota HdSt	Yes, prior to employment
Ainnesota VPK/SRP	Yes, prior to employment for some employees <sup>1</sup>
Mississippi	Yes, prior to employment
Aissouri PP	Yes, prior to employment
Missouri Pre-K FF	No
Vontana	Yes, prior to employment for some employees <sup>1</sup>
Nebraska	Yes, prior to employment
Nevada	Yes, prior to employment
New Jersey Abbott	Yes, prior to employment
New Jersey ECPA	Yes, prior to employment Yes, prior to employment
New Mexico	Yes, prior to employment
New York	No, but informal on-the-job professional development is provided
North Carolina	Yes, prior to employment for some employees <sup>2</sup>
North Dakota	Yes, prior to employment for some employees
Ohio	Yes, prior to employment
Oklahoma	No, but informal on-the-job professional development is provided
Dregon Pre-K	Yes, prior to employment for some employees
Dregon Preschool Promise	Yes, prior to employment for some employees <sup>2</sup>
Pennsylvania RTL	No
Pennsylvania HSSAP	Yes, prior to employment
Pennsylvania K4 & SBPK	Unknown
Pennsylvania PKC	Yes, prior to employment
Rhode Island	Yes, prior to employment
South Carolina	No, but formal on-the-job professional development is provided (SCDE); Yes, prior to employment (First Steps)
ennessee	Yes, prior to employment
exas	Yes, prior to employment
/ermont	Yes, prior to employment
/irginia	Yes, prior to employment for some employees <sup>2</sup>
Washington	Yes, prior to employment
Vest Virginia	Yes, prior to employment for some employees <sup>2</sup>
Visconsin 4K	Yes, prior to employment for some employees <sup>1</sup>
Wisconsin HdSt	No, but informal on-the-job professional development is provided
-	
Guam	Yes, prior to employment
a second second second law second s	

STATE	Number of open/unfilled FTEs in the state agency with primary oversight of state pre-K during the 2018-2019 program year	Professional learning opportunities provided to (some or all) state staff
Alabama	None	Yes <sup>4</sup>
Alaska	None	Yes <sup>2</sup>
Arizona	None	Yes <sup>1</sup>
Arkansas	12	Yes <sup>3</sup>
California CSPP	None	Yes <sup>2</sup>
California TK	None	Yes <sup>2</sup>
Colorado	12	Yes <sup>3</sup>
Connecticut CDCC	None	Yes <sup>1</sup>
Connecticut SR	None <sup>1</sup>	Yes <sup>2</sup>
Connecticut Smart Start	None <sup>1</sup>	No
Delaware	None	Yes <sup>1</sup>
District of Columbia	12	Yes <sup>3</sup>
Florida	32	Yes <sup>3</sup>
Georgia	None	Yes <sup>4</sup>
Hawaii	22	Yes <sup>3</sup>
Illinois	12	Yes <sup>3</sup>
Iowa Shared Visions		Yes <sup>2</sup>
Iowa SWVPP	None	Yes <sup>1</sup>
Kansas Preschool Pilot	None	Yes <sup>3</sup>
Kansas PA AR	None	Yes <sup>2</sup>
Kentucky	2	Yes <sup>1</sup>
,	Z None	Yes <sup>2</sup>
Louisiana 8(g) Louisiana LA 4	None	Yes <sup>1</sup>
Louisiana NSECD	None	Yes <sup>1</sup>
Maine	None	Yes <sup>1</sup>
Maryland	None <sup>1</sup>	Yes <sup>2</sup>
Massachusetts UPK	Unknown	Unknown
Massachusetts Chapter 7		Unknown
Michigan	None <sup>4</sup>	Yes <sup>5</sup>
Minnesota HdSt	None	Yes <sup>2</sup>
Minnesota VPK/SRP	None	Yes <sup>2</sup>
Mississippi	None <sup>1</sup>	Yes <sup>2</sup>
Missouri PP	None	Yes <sup>1</sup>
Missouri Pre-K FF	None	No
Montana	None	Yes <sup>2</sup>
Nebraska	None	Yes <sup>1</sup>
Nevada	22	Yes <sup>3</sup>
New Jersey Abbott	42	Yes <sup>3</sup>
New Jersey ECPA	42	Yes <sup>3</sup>
New Jersey ELLI	42	Yes <sup>3</sup>
New Mexico	None	Yes <sup>1</sup>
New York	None	Yes <sup>1</sup>
North Carolina	2 <sup>3</sup>	Yes <sup>4</sup>
North Dakota	None	No
Ohio	None	Yes <sup>1</sup>
Oklahoma	None	Yes <sup>1</sup>
Oregon Pre-K	None	Yes <sup>1</sup>
Oregon Preschool Promise	e None	Yes <sup>3</sup>
Pennsylvania RTL	None	No
Pennsylvania HSSAP	12	Yes <sup>3</sup>
Pennsylvania K4 & SBPK	Unknown	Unknown
Pennsylvania PKC	12	Yes <sup>3</sup>
Rhode Island	None	Yes <sup>1</sup>
South Carolina	None	Yes <sup>3</sup>
Tennessee	None	Yes <sup>1</sup>
Texas	None	No
Vermont	None	Yes <sup>2</sup>
	None None	Yes <sup>3</sup>
Virginia Washington		Yes <sup>3</sup>
· ·	None	
West Virginia	None	Yes <sup>3</sup>
Wisconsin 4K	None	Yes <sup>2</sup>
	None	Yes <sup>1</sup>
Wisconsin HdSt Guam	None	Yes <sup>2</sup>

STATELevel of subordy granted to the highest marking offere with direct owerght of the state pre-X programAlabra ABites report to State Agency Series Staff MerekaAlara OOrealAlara OOrealAlara ODirect report to State Commissioner of SuperinterdentCalforus LSPState Commissioner of SuperinterdentCalforus LSPState Commissioner of SuperinterdentCalforus LSPState Commissioner of SuperinterdentCalforus LSPState Commissioner of SuperinterdentCannetto LSGState Commissioner of SuperinterdentCannetto LSGState Commissioner of SuperinterdentCannetto LSGState Commissioner of SuperinterdentCannetto LSGState Commissioner of SuperinterdentCannetto LSGDiret report to State Agency State Staff AmbardBreadDiret report to State Agency State Staff AmbardBreadD		ACCESS
Alaya         Discription State Apering Senior Staff Merchand           Advances         Discription Texport to 3 fame Commissioner an Superintendent           Califoria ISP         State Commissioner an Superintendent           Califoria IS         State Commissioner an Superintendent           Connector IB         State Commissioner an Superintendent           Connector IDCC         State Commissioner on Superintendent           Connector IDC         State Commissioner on Superintendent           Connector IDCC         State Commissioner on Superintendent           Connector IDCC         State Commissioner on Superintendent           Distrier of Calorabia         Distrier aport to State Agency Senior Staft Mondar           Break         Distrier aport to State Agency Senior Staft Mondar           Break         Distrier aport to State Agency Senior Staft Mondar           Break         Distrier aport to State Agency Senior Staft Mondar           Break         Distrier aport to State Agency Senior Staft Mondar           Break         Distrier aport to State Agency Senior Staft Mondar           Break         Distrier aport to State Agency Senior Staft Mondar           Break         Distrier aport to State Agency Senior Staft Mondar           Break         Distrier aport to State Agency Senior Staft Mondar           Break         Distrier aport to State Agency Seni	STATE	Level of authority granted to the highest ranking officer with direct oversight of the state pre-K program
AkanasOther sport as Astac Commissioner of SupariteductiCalifornis ISStata Commissioner of SupariteductiCamezicul XSStata Commissioner of SupariteductiCanical XSStata Commissioner of SupariteductiStata Alexang XSStata Alexang XSStata Stata Sta	Alabama	State Commissioner or Superintendent
Afanas         Discreptor         8 State Commissioner of Superintendent?           Californis TK         State Commissioner of Superintendent?           Californis TK         State Commissioner of Superintendent?           Connection SK         State Commissioner of Superintendent?           Defair of Columbia         Direct report to State Agency State State           Finda         Direct report to State Agency State State           Geoga         State Commissioner of Superintendent?           Havia         Direct report to State Agency State State           Isons State State         State Commissioner of Superintendent?           Isons State State         State Commissioner of Superintendent?           Isons Abend State         State Commissioner of Superintendent?	Alaska	Direct report to State Agency Senior Staff Member <sup>3</sup>
CaliforniaState Commissioner or Superitedendin'CaliforniaDirect report to a State Commissioner or Superitedendin'CanoxidaDirect report to a State Commissioner or Superitedendin'Conscituti StateState Commissioner or Superitedendin'Conscituti State StateState Commissioner or Superitedendin'Conscituti State StateState Commissioner or Superitedendin'DelawareDirect report to State Agency Serior Staff MemberDelawareDirect report to State Agency Serior Staff MemberDelawareDirect report to State Agency Serior Staff MemberHeiniaDirect report to State Agency Serior Staff MemberHeiniaDirect report to State Agency Serior Staff MemberHousiaDirect report to State Agency Serior Staff MemberHousian StaffDirect report to State Agency Serior Staff MemberMeinerState Commissioner or SuperintendentMe	Arizona	Other <sup>2</sup>
Californa TK State Commissioner of Superinsender! Comescials CDC State State Commissioner of Superinsender! Comescials CDC State State Commissioner of Superinsender! Comescials State State Commissioner of Superinsender! Comescials State State Commissioner State Security States State States Comescials State State Commissioner States Security States States Comescials State State Commissioner States Security States States State Commissioner States Security States States Security States States States States Commissioner States Security States States Security States States Security States States Commissioner States Security States States Security States States Security States States Commissioner States Security States States Security States States States Security States States States States Security States States Security States States States Security States States Security States States States Security States Security States Security States States Security States Security States Security States Security States States Security State	Arkansas	Direct report to a State Commissioner or Superintendent
CaloradoDiret report to a Start Commissioner or Superintendent*Connecticat SNAState Commissioner or SuperintendentConnecticat SNAState Commissioner or SuperintendentDelayareDirect report to State Agency, Schoor Suff MencherDirect of ColumbiaDirect report to State Agency, Schoor Suff MencherDirect of ColumbiaDirect report to State Agency, Schoor Suff MencherRinciaDirect report to State Agency, Schoor Suff MencherRincia RinciaDirect report to State Agency, Schoor Suff MencherRincia RinciaState Commissioner or SuperintendentRincia RinciaDirect report to Sate Agency, Schoor Suff MencherRincia RinciaDirect report to Sate Agency, Schoor Suff MencherMines Rincia RinciaDirect report to Sate Agency, Schoor Suff MencherMines RinciaDirect report to Sate Agency, Schoor Suff MencherMines Rinci Rinci RinciaDirect report to Sate Agency, Schoor Suff MencherMines Rinci	California CSPP	State Commissioner or Superintendent <sup>3</sup>
Connector LDOC         State Commissioner of Superimedient           Connector STM         State Commissioner of Superimedient           Connector STM         State Commissioner of Superimedient           Dealaren         Direct report to State Agency Senic Staft Member           Deriter of Columbia         Direct report to State Agency Senic Staft Member           State Commissioner of Superimedient         Senic Staft Member           State State Agency Senic Staft Member         Senic Staft Member           State Commissioner of Superimedient         Senic Staft Member           State State Agency Senic Staft Member         Senic Staft Member           State Commissioner of Superimedient         Senic Staft Member           State State Agency Senic Staft Member         Senic Staft Member           State Commissioner of Superimedient         Senic Staft Member           State Commissioner of Superimedient         Senic Staft Membe	California TK	State Commissioner or Superintendent <sup>3</sup>
Consetus SP         State Commissioner or Superitanedent           Delaxes         Direct aport to State Agency Senior Staft Member           Diates of Columbia         Direct aport to State Agency Senior Staft Member           States of Columbia         Direct aport to State Agency Senior Staft Member           Finada         Direct aport to State Agency Senior Staft Member           States of Columbia         Direct aport to State Agency Senior Staft Member           States State Commissioner of Superitanedent         State Commissioner of Superitanedent           States State Commissioner of Superitanedent         State Commissioner of Superitanedent           States State Commissioner of Superitanedent         State State Agency Senior Staft Member           State State Agency Senior Staft Member         State Agency Senior Staft Member           State State Agency Senior Staft Member         State State Agency Senior Staft Member           State State Agency Senior Staft Member         State Commissioner of Superitedent           State State Commissioner of Superitedent         State Commissioner of Superitedent           State State Agency Senior Staft Member         State Commissioner of Superitedent           State State Agency Senior Staft Member         State Commissioner of Superitedent           State State Agency Senior Staft Member         Universa           State Commissioner or Superitedent         State Commission	Colorado	Direct report to a State Commissioner or Superintendent <sup>4</sup>
Connection Start Start         State Commissioner of Superintendent           Darker of Columbia         Direct report to 3 state Agency Senior Staff Member           Florids         Otter teport to 3 state Commissioner of Superintendent           Georgia         State Agency Senior Staff Member           Florids         Otter teport to 3 state Commissioner of Superintendent           Georgia         State Agency Senior Staff Member*           Illinois         Direct report to 3 state Commissioner of Superintendent*           Jowas MARP         Direct report to 3 state Commissioner of Superintendent*           Jowas SWPP         Direct report to 3 state Commissioner of Superintendent*           Jowas SWPP         Direct report to 3 state Commissioner of Superintendent*           Jowas SWPP         Direct report to 3 state Commissioner of Superintendent*           Jouaisant SQU         Other Stata Agency Senior Staff Member*           Jouaisant SA         Direct report to 3 state Commissioner of Superintendent*           Jouaisant SA         Direct report to 3 state Commissioner of Superintendent*           Jouaisant SA         Direct report to 3 state Commissioner of Superintendent*           Jouaisant SA         Direct report to 3 state Commissioner of Superintendent*           Jouaisant SA         Direct report to 3 state Commissioner of Superintendent*           Jouaisant SA         Direct rep	Connecticut CDCC	State Commissioner or Superintendent
Detware         Direct report to State Agency Senior Staff Member           Flords         Direct report to State Agency Senior Staff Member           Flords         Direct report to State Agency Senior Staff Member           Flords         Direct report to State Agency Senior Staff Member           Hanai         Direct report to State Agency Senior Staff Member           Hanai         Direct report to State Agency Senior Staff Member           Hanai         Direct report to State Agency Senior Staff Member           Koman Preschool Plot         Direct report to State Agency Senior Staff Member           Koman Preschool Plot         Direct report to State Agency Senior Staff Member           Koman Preschool Plot         Direct report to State Agency Senior Staff Member           Koman Preschool Plot         Direct report to State Agency Senior Staff Member           Konta Kowa         Direct report to State Agency Senior Staff Member           Konta Kowa         Direct report to State Agency Senior Staff Member           Konta Kowa         Direct report to State Agency Senior Staff Member           Konta Kowa         Direct report to State Agency Senior Staff Member           Konta Kowa         Direct report to State Agency Senior Staff Member           Konta Kowa         Direct report to State Agency Senior Staff Member           Minescob KPCSP         Other           M	Connecticut SR	State Commissioner or Superintendent
Denset of Columbia         Denset are proof to Satta Agency Sensor Saft Member           Georgia         Stata Commissioner or Superintendent           Headi         Direct report to Satta Agency Sensor Saft Member           Illonds         Direct report to Satta Agency Sensor Saft Member           Illonds         Direct report to Satta Agency Sensor Saft Member           Illonds         Direct report to Satta Agency Sensor Saft Member           Sansa FAAR         Direct report to Satta Agency Sensor Saft Member           Kansa FAAR         Direct report to Satta Agency Sensor Saft Member           Kansa FAAR         Direct report to Satta Agency Sensor Saft Member           Kansa FAAR         Direct report to Satta Agency Sensor Saft Member           Kansa FAAR         Direct report to Satta Agency Sensor Saft Member           Kansa FAAR         Direct report to Satta Agency Sensor Saft Member           Kansa FAAR         Direct report to Satta Agency Sensor Saft Member           Kansa KaAR         Direct report to Satta Agency Sensor Saft Member           Kansa KaAR         Direct report to Satta Agency Sensor Saft Member           Maine         Satta Commissioner or Superintendent           Maine         Satta Commissioner Saft Member           Masachuests USAR         Direct report to Satta Agency Sensor Saft Member           Masachuests USAR         Direct	Connecticut Smart Start	State Commissioner or Superintendent
Finds         Direct report to State Commissioner or Superintendent           Haasi         Direct report to State Agency Senior Staff Member <sup>4</sup> Imos Stand Vision         Other State Agency Senior Staff Member <sup>4</sup> Imos Stand Vision         Other State Agency Senior Staff Member <sup>4</sup> Imos Stand Vision         Other State Agency Senior Staff Member <sup>4</sup> Imos Stand Vision         Other State Agency Senior Staff Member <sup>4</sup> Imos Stand Vision         Other State Agency Senior Staff Member <sup>4</sup> Imos State Other State Agency Senior Staff Member <sup>4</sup> State Agency Senior Staff Member <sup>4</sup> Imos State Other State Agency Senior Staff Member <sup>4</sup> State Agency Senior Staff Member <sup>4</sup> Imos State Other State Agency Senior Staff Member <sup>4</sup> State Commissioner or Superintendent           Imos State Commissioner or Superintendent         Member <sup>4</sup> Massachuests DP         Unknown           Massachuests DP         Unknown           Messachuests DP         Unknown           Messachuests DP         Direct report to State Agency Senior Staff Member <sup>4</sup> Massachuests DP         Direct report to State Agency Senior Staff Member <sup>4</sup> Massachuests DP         Direct report to State Agency Senior Staff Member <sup>4</sup> Massachuests DP         Direct report to State Agency Senior Staff Member <sup>4</sup>	Delaware	Direct report to State Agency Senior Staff Member
Googia         State Commissioner or Superintendent           Haussi         Direct report to State Agency Senior Staff Member'           Ilonds         Direct report to State Agency Senior Staff Member'           Ilonds         Other State Agency Senior Staff Member'           Ilonds         Direct report to State Agency Senior Staff Member'           Ilonds         Direct report to State Agency Senior Staff Member'           Karnes PA AR         Direct report to State Agency Senior Staff Member'           Losidana B()         Direct report to State Agency Senior Staff Member'           Losidana IA         Direct report to State Agency Senior Staff Member'           Losidana IA         Direct report to State Agency Senior Staff Member'           Losidana IA         Direct report to State Agency Senior Staff Member'           Losidana IA         Direct report to State Agency Senior Staff Member'           Maine         State Commissioner or Superintendent           Masschuetts UPK         Ulinown           Messchuetts UPK         Ulinown           Minessou MKSPP         Other'           Minessou MKSPP         Other'           Minessou MKSPP         Other'           Minessou MKSPP         Other'           Minessou MKSP         Direct report to State Agency Senior Staff Member'           Minessou MKSP <td>District of Columbia</td> <td>Direct report to State Agency Senior Staff Member</td>	District of Columbia	Direct report to State Agency Senior Staff Member
Homin         Direct export to Start Agency Senior Start Member'           Isons Output         Other Start Agency Senior Start Agency Senior Start Agency Senior Start Agency Senior Start Member'           Isons Pheschoor Plots         Direct report to Start Agency Senior Start Member'           Isons Pheschoor Plots         Direct report to Start Agency Senior Start Member'           Isons Pheschoor Plots         Direct report to Start Agency Senior Start Member'           Isons Pheschoor Plot         Direct report to Start Agency Senior Start Member'           Isons Pheschoor Start Agency Senior Start Member'           Isolaisana LA A         Direct report to Start Agency Senior Start Agency Senior Start Member           Maise         Stare Commissioner or Superintendent           Masschuest UK         Urbnown	Florida	Direct report to a State Commissioner or Superintendent
Illinois         Direct report to \$star Agency Enviro Staff Member'           Iowa Shard WAP         Direct report to \$star Agency Environ Staff Member'           Kanasa RAR         Direct report to \$star Agency Environ Staff Member'           Kanasa RAR         Direct report to \$star Agency Environ Staff Member'           Kanasa RAR         Direct report to \$star Agency Sensor Staff Member'           Kanasa RAR         Direct report to \$star Agency Sensor Staff Member'           Kanasa RAR         Direct report to \$star Agency Sensor Staff Member'           Kanasa RAR         Direct report to \$star Agency Sensor Staff Member'           Kanasa RAR         Direct report to \$star Agency Sensor Staff Member'           Kanasa RAR         Direct report to \$star Agency Sensor Staff Member'           Kanasa RAR         Direct report to \$star Agency Sensor Staff Member'           Manesota VPKS         Unknown           Massachusetts CNapter 70         Other'           Manesota VPKSP         Other'           Manesota VPKSP         Other'           Manesota VPKSP         Direct report to \$star Agency Sensor Staff Member'           Massachusetts CNA         Direct report to \$star Agency Sensor Staff Member'           Manesota VPKSP         Direct report to \$star Agency Sensor Staff Member'           Manesota VPKSP         Direct report to \$star Agency Sensor Staff Member'<	Georgia	State Commissioner or Superintendent
Iones ShurP         Direct report to Sate Agency Senior Staff Member'           Kansas Preschool Pilot         Direct report to Sate Agency Senior Staff Member'           Kansas Preschool Pilot         Direct report to Sate Agency Senior Staff Member'           Kansas Preschool Pilot         Other State Agency Senior Staff Member'           Kansas Preschool Pilot         Other State Agency Senior Staff Member'           Kansas Preschool Pilot         State Commissioner or Superintendent           Louislana LA         Direct report to Sate Agency Senior Staff Member'           Kansas Preschool         Direct report to Sate Agency Senior Staff Member'           Maine         State Commissioner or Superintendent'           Masschuorts UPK         Unknown           Messchuorts Comptor 70         Other'           Minescatu HSS         Other'           Minescatu HSS         Other'           Minescatu PP         Direct report to Sate Agency Senior Saff Member           Minescatu PP         Direct report to Sate Agency Senior Saff Member           Minescatu PP         Direct report to Sate Agency Senior Saff Member           Minescatu PP         Direct report to Sate Agency Senior Saff Member           Minescatu PP         Direct report to Sate Agency Senior Saff Member           Nervada         Direct report to Sate Agency Senior Saff Member	Hawaii	Direct report to State Agency Senior Staff Member⁴
bane SMAPP         Direct report to Sate Agency Senior Suff Member <sup>1</sup> Kanase PAAR         Direct report to Sate Agency Senior Suff Member <sup>1</sup> Kanase PAAR         Direct report to Sate Agency Senior Suff Member <sup>1</sup> Kanase PAAR         Other State Agency Senior Suff Member <sup>1</sup> Kanuse PAAR         Direct report to a State Commissioner or Superintendent           Louisana BIG         Direct report to a State Commissioner or Superintendent           Louisana NEECD         Direct report to a State Commissioner or Superintendent           Maryland         Direct report to a State Commissioner or Superintendent           Maryland         Direct report to a State Commissioner or Superintendent <sup>1</sup> Maryland         Direct report to a State Commissioner or Superintendent <sup>1</sup> Marseschuett DPK         Unknown           Masschuett SPK         Other <sup>1</sup> Manesata MPKSP         Other <sup>1</sup> Manesata MPKSP         Other <sup>1</sup> Masscal PP         Direct report to State Agency Senior Staff Member <sup>2</sup> Masscal PP         Direct report to State Agency Senior Staff Member <sup>3</sup> Masscal PP         Direct report to State Agency Senior Staff Member <sup>3</sup> Masscal PP         Direct report to State Agency Senior Staff Member <sup>3</sup> Masscal PP         Direct report to State Agency Senior S	Illinois	Direct report to State Agency Senior Staff Member <sup>4</sup>
iowa SWPP         Direct report to a State Commissioner or Superintendent <sup>1</sup> Kansas Peschon Plote         Direct report to State Agency Serior Staff Member <sup>1</sup> Kansas Peschon Plote         Other State Agency Serior Staff Member <sup>1</sup> Kansas Peschon Staff Member <sup>1</sup> Other State Agency Serior Staff Member <sup>1</sup> Louislana SQ1         Direct report to State Agency Serior Staff Member <sup>1</sup> Louislana IX 4         Direct report to a State Commissioner or Superintendent           Louislana NSCD         Direct report to State Commissioner or Superintendent           Maine         State Commissioner or Superintendent <sup>1</sup> Massachuests DNA         Unknown           Massachuests DNA         Other <sup>1</sup> Minnesota HASt         Other <sup>1</sup> Minnesota HASt         Other <sup>1</sup> Minnesota VKSRP         Other <sup>1</sup> Minnesota VKSRP         Other <sup>2</sup> Minnesota VKSRP         Other <sup>2</sup> Minnesota VKSRP         Other <sup>2</sup> Neuzing Albort         Direct report to State Agency Serior Staff Member <sup>3</sup> Minsouri PP         Direct report to State Agency Serior Staff Member <sup>3</sup> Minsouri PP         Direct report to State Agency Serior Staff Member <sup>3</sup> Neuzingey Albort         Direct report to State Agency Serior Staff Member <sup>3</sup> <		
Kanas PA AR         Direct report to State Agency Senior Staff Member <sup>1</sup> Kanas PA AR         Direct report to State Agency Senior Staff Member <sup>1</sup> Kontucky         Other State Agency Senior Staff Member <sup>1</sup> Louisiana LA         Direct report to State Agency Senior Staff Member <sup>1</sup> Louisiana IS         Direct report to State Agency Senior Staff Member <sup>1</sup> Louisiana IS         Direct report to State Commissioner or Superintendent           Maine         State Commissioner or Superintendent <sup>1</sup> Maine         State Commissioner or Superintendent <sup>1</sup> Masschuerts IPK         Unknown           Messchuerts IPK         Unknown           Minesota HSS         Other <sup>3</sup> Minesota VRCSRP         Other <sup>3</sup> Minesota VRCSRP         Other <sup>3</sup> Misscippi         Direct report to State Agency Senior Staff Member <sup>4</sup> Misscippi         Direct report to State Agency Senior Staff Member <sup>4</sup> Misscippi         Direct report to State Agency Senior Staff Member <sup>4</sup> Misscippi         Direct report to State Agency Senior Staff Member <sup>4</sup> Misscippi         Direct report to State Agency Senior Staff Member <sup>4</sup> Misscippi         Direct report to State Agency Senior Staff Member <sup>4</sup> Missciphi         Direct report to St		
Kansa PA AR         Direct report to State Agency Engloyee'           Louislana 8(g)         Direct report to State Agency Engloyee'           Louislana 10,4         Direct report to State Agency Engloyee'           Louislana NECD         Direct report to State Commissioner or Superintendent           Maine         State Commissioner or Superintendent           Maine         State Commissioner or Superintendent           Maine         Unknown           Massachusetts UPK         Unknown           Messachusetts Chaptor 70         Unknown           Minesata VPKSPP         Other           Minesata VPKSPP         Other           Minesata VPKSPP         Other           Minesata VPKSPP         Other           Missouri PP         Direct report to State Agency Senior Staff Member           Missouri Pre-K FF         Direct report to State Agency Senior Staff Member           Missouri Pre-K FF         Direct report to State Agency Senior Staff Member           New Jenzy Abbott         Direct report to State Agency Senior Staff Member           New Jenzy Abbott         Direct report to State Agency Senior Staff Member           New Jenzy Abbott         Direct report to State Agency Senior Staff Member           New Jenzy ECA         Direct report to State Agency Senior Staff Member           New Jenzy ECA		
Kentucky         Other State Agency Employee?           Louisiana LA 4         Direct report to 3 State Agency Senior Staff Member?           Louisiana INSECD         Direct report to a State Commissioner or Superintendent           Maine         State Commissioner or Superintendent           Maine         State Commissioner or Superintendent           Massachusetts UPK         Unknown           Massachusetts UPK         Unknown           Minesodu AVK/SRP         Other1           Minesodu AVK/SRP         Other1           Minesodu AVK/SRP         Other1           Minesodu AVK/SRP         Other1           Missistippi         Direct report to 3 State Agency Senior Staff Member?           Minesodu AVK/SRP         Other1           Missistippi         Direct report to State Agency Senior Staff Member?           Missistippi         Direct report to a State Agency Senior Staff Member?           Missistippi         Direct report to State Agency Senior Staff Member?           Notrata         State Commissioner or Superintendent           Notraka         Direct report to State Agency Senior Staff Member?           Newska         Direct report to State Agency Senior Staff Member?           Newska         Direct report to State Agency Senior Staff Member?           Newska         Direct report to State Age		
Louisana B(g)         Direct report to 3 State Agency Senior Staff Member'           Louisana LA 4         Direct report to a State Commissioner or Superintendent           Louisana NSCD         Direct report to a State Commissioner or Superintendent           Maine         State Commissioner or Superintendent           Maine         State Commissioner or Superintendent           Mayand         Direct report to State Agency Senior Staff Member           Misseschuetts UPK         Unknown           Masseschuetts Chapter 70         Unknown           Minescota HMS         Other           Minescota HMS         Other           Minescota PKSSP         Other           Minescota PKSSP         Other           Missauri PP         Direct report to State Agency Senior Staff Member'           Missauri PP         Direct report to State Agency Senior Staff Member'           Missauri PP         Direct report to State Agency Senior Staff Member'           Neada         Direct report to State Agency Senior Staff Member'           New Jeney Abbit         Direct report to State Agency Senior Staff Member'           New Jeney Abbit         Direct report to State Agency Senior Staff Member'           New Jeney Abbit         Direct report to State Agency Senior Staff Member'           New Jeney Abbit         Direct report to State Agency Senior Staff		
Louisana LÁ 4         Direct report to a State Commissioner or Superintendent           Louisana NSECD         Direct report to a State Commissioner or Superintendent           Mane         State Commissioner or Superintendent*           Massachusetts UPK         Unknown           Massachusetts UPK         Unknown           Minestart         Other*           Minestart State         Other*           Minestart State         Other*           Minestart State         Other*           Minestart State         Other*           Minestart State Agency Senior Staff Member         Misstatippi           Direct report to State Agency Senior Staff Member*         Misstatippi           Missouri PP         Direct report to State Agency Senior Staff Member*           Missouri PP         Direct report to State Agency Senior Staff Member*           Nevada         Direct report to State Agency Senior Staff Member*           Nevada         Direct report to State Agency Senior Staff Member           Nevada         Direct report to State Agency Senior Staff Member           Nevada         Direct report to State Agency Senior Staff Member           Nevada         Direct report to State Agency Senior Staff Member           Nevadarey ELI         Direct report to State Agency Senior Staff Member           Neva Varey ELI	· · · · · · · · · · · · · · · · · · ·	* * + *
Laukiana NSECD       Direct report to a State Commissioner of Superintendent         Maine       State Commissioner of Superintendent         Mayland       Direct report to a State Commissioner of Superintendent <sup>5</sup> Massachusetts UPK       Unknown         Massachusetts Chapter 70       Unknown         Massachusetts Chapter 70       Unknown         Minnesota HGST       Other <sup>4</sup> Minnesota HGST       Other <sup>4</sup> Minnesota VPK/SRP       Other <sup>4</sup> Missouri PP       Direct report to State Agency Senior Staff Member <sup>4</sup> Missouri PP       Direct report to State Agency Senior Staff Member <sup>4</sup> Montana       State Commissioner or Superintendent         Nebrada       Direct report to State Agency Senior Staff Member <sup>4</sup> Montana       State Commissioner or Superintendent         Nevada       Direct report to State Agency Senior Staff Member         New Jersey Abbott       Direct report to State Agency Senior Staff Member         New Jersey Abbott       Direct report to State Agency Senior Staff Member         New Jersey Abbott       Direct report to State Agency Senior Staff Member         New Jersey CE/A       Direct report to State Agency Senior Staff Member         New Jersey ELL       Direct report to State Agency Senior Staff Member         New Morko		
Maine         State Commissioner or Superintendent!           Maryland         Direct report to a State Commissioner or Superintendent!           Massachusetts UPK         Unknown           Massachusetts UPK         Unknown           Massachusetts Chapter 70         Unknown           Minnesota VPK/SRP         Other!           Minnesota VPK/SRP         Other!           Minnesota VPK/SRP         Other!           Missesingpi         Direct report to State Agency Senior Staff Member!           Missesin PP         Direct report to State Agency Senior Staff Member!           Missouri PPK-KF         Direct report to State Agency Senior Staff Member!           Mortana         State Commissioner or Superintendent           Nevada         Direct report to State Agency Senior Staff Member!           Nevada         Direct report to State Agency Senior Staff Member!           Nevada         Direct report to State Agency Senior Staff Member!           Nevada         Direct report to State Agency Senior Staff Member!           Nevada         Direct report to State Agency Senior Staff Member!           Nevada         Direct report to State Agency Senior Staff Member!           Nevada         Direct report to State Agency Senior Staff Member!           Nevada         Direct report to State Agency Senior Staff Member!		
Mayland         Direct report to a State Commissioner or Superintendent*           Massachustets UPK         Unknown           Michigan         Direct report to State Agency Senior Staff Member           Minnesota VPK/SRP         Other*           Minnesota VPK/SRP         Other*           Missispipi         Direct report to State Agency Senior Staff Member*           Missouri PP         Direct report to State Agency Senior Staff Member*           Missouri PP         Direct report to State Agency Senior Staff Member*           Missouri PP         Direct report to State Agency Senior Staff Member*           Missouri PP         Direct report to State Agency Senior Staff Member*           Mostana         State Commissioner or Superintendent           Nevadas         Direct report to State Agency Senior Staff Member*           Nevadas         Direct report to a State Commissioner or Superintendent           New Jersey Abbott         Direct report to a State Commissioner or Superintendent           New Jersey FCPA         Direct report to State Agency Senior Staff Member*           New Masso         Direct report to State Agency Senior Staff Member           New Jersey FCPA         Direct report to State Agency Senior Staff Member           New Masso         Direct report to State Agency Senior Staff Member           New Masso         Direct report to State Agency Sen		
Massachusetts UPK Unknown Massachusetts Chapter 70 Unknown Massachusetts Chapter 70 Unknown Mindigan Direct report to State Agency Senior Staff Member Minnesota VPK/SRP Other <sup>4</sup> Minnesota VPK/SRP Other <sup>4</sup> Mississippi Direct report to State Agency Senior Staff Member <sup>4</sup> Missouri PP Direct report to State Agency Senior Staff Member <sup>4</sup> Montana State Commissioner or Superintendent Nevrada Direct report to State Agency Senior Staff Member <sup>4</sup> Nevrada Direct report to State Agency Senior Staff Member <sup>4</sup> Nevrada Direct report to State Agency Senior Staff Member <sup>4</sup> Neverada Direct report to State Agency Senior Staff Member <sup>4</sup> Neverada Direct report to State Agency Senior Staff Member <sup>4</sup> Neverada Direct report to A state Commissioner or Superintendent Nev Jersey Abbott Direct report to a State Commissioner or Superintendent New Jersey ECPA Direct report to a State Commissioner or Superintendent New Jersey ELL Direct report to a State Commissioner or Superintendent New Jersey ELL Direct report to State Agency Senior Staff Member New Work Direct report to State Agency Senior Staff Member New York Direct report to State Agency Senior Staff Member New York Direct report to State Agency Senior Staff Member New York Direct report to State Agency Senior Staff Member New York Direct report to State Agency Senior Staff Member North Dakota Direct report to State Agency Senior Staff Member Other Oregon Preschool Promise Other <sup>4</sup> Oregon Preschool Promise Other <sup>4</sup> Pennsylvania RT. Direct report to State Agency Senior Staff Member <sup>4</sup> Pennsylvania RKC Direct report to State Agency Senior Staff Member <sup>4</sup> State Commissioner or Superintendent Tease State Commissioner or Superintendent Nermott State Agency Senior Staff Member <sup>4</sup> Nermott Stat		·
Massachusetts Chapter 70         Unknown           Michigan         Direct report to State Agency Senior Staff Member           Minnesota VPK/SRP         Other <sup>1</sup> Mississippi         Direct report to State Agency Senior Staff Member           Missour PP         Direct report to State Agency Senior Staff Member <sup>1</sup> Missour Pre-K FF         Direct report to State Agency Senior Staff Member <sup>1</sup> Montana         State Commissioner or Superintendent           Nevada         Direct report to State Agency Senior Staff Member           Nevada         Direct report to State Agency Senior Staff Member           Nevada         Direct report to State Agency Senior Staff Member           New Jersey Abbott         Direct report to a State Commissioner or Superintendent           New Jersey ECPA         Direct report to a State Commissioner or Superintendent           New Maxico         Direct report to State Agency Senior Staff Member           New Moxico         Direct report to State Agency Senior Staff Member           North Carolina         Direct report to State Agency Senior Staff Member           Other <sup>2</sup> Other <sup>3</sup> Other         State Commissioner or Superintendent           Opegan Pre-K         Other <sup>3</sup> Oregan Pre-K         Other <sup>3</sup> Oregan Pre-K         Other <sup>4</sup>		
Michigan     Direct report to State Agency Senior Staff Member       Minnesota HdSt     Other <sup>a</sup> Minnesota VK/SRP     Other <sup>a</sup> Missouri PP     Direct report to State Agency Senior Staff Member <sup>a</sup> Missouri PP     Direct report to State Agency Senior Staff Member <sup>a</sup> Missouri PR-K FF     Direct report to State Agency Senior Staff Member <sup>a</sup> Nearda     State Commissioner or Superintendent       Nearda     Direct report to State Agency Senior Staff Member       Newada     Direct report to Astate Commissioner or Superintendent       New Jersey Abbott     Direct report to Astate Commissioner or Superintendent       New Jersey ELL     Direct report to State Agency Senior Staff Member       New Jersey ELL     Direct report to State Agency Senior Staff Member       New Varko     Direct report to State Agency Senior Staff Member       New Vork     Direct report to State Agency Senior Staff Member       New York     Direct report to State Agency Senior Staff Member       New York     Direct report to State Agency Senior Staff Member       New York     Direct report to State Agency Senior Staff Member       New York     Direct report to State Agency Senior Staff Member       New York     Direct report to State Agency Senior Staff Member       New York     Direct report to State Agency Senior Staff Member       Othor     State Commissioner or Superintendent		
Minnesota HdSt Other <sup>3</sup> Minnesota VPK/SRP Other <sup>3</sup> Mississippi Direct report to State Agency Senior Staff Member <sup>4</sup> Missouri PP Direct report to State Agency Senior Staff Member <sup>4</sup> Missouri Pre-K FF Direct report to State Agency Senior Staff Member <sup>4</sup> Montana State Commissioner or Superintendent Nebraska Direct report to State Agency Senior Staff Member <sup>4</sup> New Jarsey Abbott Direct report to State Agency Senior Staff Member New Jarsey Abbott Direct report to State Agency Senior Staff Member New Jarsey Abbott Direct report to State Agency Senior Staff Member New Jarsey BCPA Direct report to State Agency Senior Staff Member New Jarsey ELU Direct report to a State Commissioner or Superintendent New Jarsey ELU Direct report to a State Commissioner or Superintendent New Jarsey ELU Direct report to a State Commissioner or Superintendent New Merso Direct report to State Agency Senior Staff Member New Mork Direct report to State Agency Senior Staff Member North Carolina Direct report to State Agency Senior Staff Member Ohio State Superintendent of Public Instruction, who reports to the Ohio Board of Education Oklahoma State Commissioner or Superintendent Oregon Pre-K Other <sup>2</sup> Oregon Pre-K Other <sup>2</sup> Oregon Pre-K Direct report to State Agency Senior Staff Member <sup>4</sup> Pennsylvania RTL Direct report to State Agency Senior Staff Member <sup>4</sup> Pennsylvania ISSAP Direct report to State Agency Senior Staff Member <sup>4</sup> Pennsylvania ISSAP Direct report to State Agency Senior Staff Member <sup>4</sup> Pennsylvania ISSAP Direct report to State Agency Senior Staff Member <sup>4</sup> Pennsylvania ISSAP Direct report to State Agency Senior Staff Member <sup>4</sup> Pennsylvania ISSAP Direct report to State Agency Senior Staff Member <sup>4</sup> Pennsylvania ISSAP Direct report to State Agency Senior Staff Member <sup>4</sup> Pennsylvania ISSAP Direct report to State Agency Senior Staff Member <sup>4</sup> Pennsylvania ISSAP Direct report to State Agency Senior Staff Member <sup>4</sup> Pennsylvania ISSAP Direct report to State Agency Senior Staff Member <sup>4</sup> Pennsylvania ISSAP Dir	•	
Minnesota VPK/SRP         Other <sup>3</sup> Mississippi         Direct report to State Agency Senior Staff Member <sup>3</sup> Missouri PP         Direct report to State Agency Senior Staff Member <sup>4</sup> Missouri Pre-K FF         Direct report to State Agency Senior Staff Member <sup>4</sup> Nebraka         Direct report to State Agency Senior Staff Member <sup>4</sup> Nevada         Direct report to State Agency Senior Staff Member           New Jessey Abbott         Direct report to a State Commissioner or Superintendent           New Jessey ELI         Direct report to a State Commissioner or Superintendent           New Jessey ELI         Direct report to a State Agency Senior Staff Member           New Vork         Direct report to State Agency Senior Staff Member           New Vork         Direct report to State Agency Senior Staff Member           New York         Direct report to State Agency Senior Staff Member           North Carolina         Direct report to State Agency Senior Staff Member           Ohio         State Superintendent           Okahoma         State Commissioner or Superintendent           Oregon Pre-K         Other <sup>4</sup> Pennsylvania RTL         Direct report to State Agency Senior Staff Member <sup>4</sup> Pennsylvania RTC         Direct report to State Agency Senior Staff Member <sup>4</sup> Pennsylvania RK & SBPK	· · · · · · · · · · · · · · · · · · ·	
Mississippi Direct report to State Agency Senior Staff Member Missouri PP Direct report to State Agency Senior Staff Member <sup>3</sup> Missouri Pre-K FF Direct report to State Agency Senior Staff Member <sup>4</sup> Montana State Commissioner or Superintendent Nebraska Direct report to State Agency Senior Staff Member New Janesey Abbott Direct report to a State Commissioner or Superintendent New Jersey Abbott Direct report to a State Commissioner or Superintendent New Jersey ECPA Direct report to a State Commissioner or Superintendent New Jersey ELU Direct report to a State Commissioner or Superintendent New Jersey ELU Direct report to State Agency Senior Staff Member New Jersey ELU Direct report to State Agency Senior Staff Member New Jersey ELU Direct report to State Agency Senior Staff Member New Mexico Direct report to State Agency Senior Staff Member North Carolna Direct report to a State Commissioner or Superintendent North Carolna Direct report to a State Commissioner or Superintendent Otho Othera Direct report to a State Commissioner or Superintendent Otho Othera Direct report to a State Commissioner or Superintendent Otho Othera Direct report to a State Commissioner or Superintendent Pennsylvania RTL Direct report to State Agency Senior Staff Member Pennsylvania RTL Direct report to State Agency Senior Staff Member <sup>4</sup> Pennsylvania RTL Direct report to State Agency Senior Staff Member <sup>4</sup> Pennsylvania RTC Direct report to State Agency Senior Staff Member <sup>4</sup> Pennsylvania RTC Direct report to State Agency Senior Staff Member <sup>4</sup> Pennsylvania RTC Direct report to State Agency Senior Staff Member <sup>4</sup> Rhode Island Direct report to State Agency Senior Staff Member <sup>4</sup> Rhode Island Direct report to State Agency Senior Staff Member <sup>4</sup> Rhode Island Direct report to State Agency Senior Staff Member <sup>4</sup> Rhode Island Direct report to State Agency Senior Staff Member <sup>4</sup> Rhode Island Direct report to State Agency Senior Staff Member <sup>4</sup> Rhode Island Direct report to State Agency Senior Staff Member <sup>4</sup> Rhode		
Missouri PP     Direct report to State Agency Senior Staff Member <sup>2</sup> Missouri Pre-K FF     Direct report to State Agency Senior Staff Member <sup>4</sup> Nortana     State Commissioner or Superintendent       Nevada     Direct report to State Agency Senior Staff Member       New Jersey Abbott     Direct report to a State Commissioner or Superintendent       New Jersey ECPA     Direct report to a State Commissioner or Superintendent       New Jersey ELU     Direct report to a State Commissioner or Superintendent       New Mexico     Direct report to a State Commissioner or Superintendent       New York     Direct report to a State Commissioner or Superintendent       New York     Direct report to a State Commissioner or Superintendent       New York     Direct report to a State Commissioner or Superintendent       North Carolina     Direct report to a State Commissioner or Superintendent       Ohio     State Superintendent of Public Instruction, who reports to the Ohio Board of Education       Okianma     State Commissioner or Superintendent <sup>4</sup> Oregon Preschol Promise     Other <sup>4</sup> Pennsylvania HSSAP     Direct report to State Agency Senior Staff Member <sup>4</sup> Pennsylvania K4 & SBPK     Direct report to State Agency Senior Staff Member <sup>4</sup> Pennsylvania K4 & SBPK     Direct report to State Agency Senior Staff Member <sup>4</sup> Pennsylvania K4     Direct report to State Agency Senior Staff Member <sup>4</sup>		
Missouri Pre-K         Direct report to State Agency Senior Staff Member <sup>1</sup> Montana         State Commissioner or Superintendent           Nebraska         Direct report to State Agency Senior Staff Member           Newada         Direct report to State Agency Senior Staff Member           New Jarsey Abbott         Direct report to a State Commissioner or Superintendent           New Jersey ECPA         Direct report to State Agency Senior Staff Member           New Jersey ELU         Direct report to State Commissioner or Superintendent           New Jersey ELU         Direct report to State Agency Senior Staff Member           New Jersey ELU         Direct report to State Agency Senior Staff Member           North Carolina         Direct report to State Agency Senior Staff Member           North Dakota         Direct report to a State Commissioner or Superintendent           Okadoma         State Commissioner or Superintendent <sup>2</sup> Oregon Pre-K         Other <sup>4</sup> Pennsylvania RTL         Direct report to State Agency Senior Staff Member <sup>4</sup> Pennsylvania K4 & SBPK         Direct report to State Agency Senior Staff Member <sup>4</sup> Pennsylvania K4		
Montana         State Commissioner or Superintendent           Nobraska         Direct report to State Agency Senior Staff Member           New Jarsey Abbott         Direct report to a State Commissioner or Superintendent           New Jarsey ECPA         Direct report to a State Commissioner or Superintendent           New Jarsey ECPA         Direct report to a State Commissioner or Superintendent           New Jarsey ELU         Direct report to State Agency Senior Staff Member           New Work         Direct report to State Agency Senior Staff Member           New York         Direct report to State Agency Senior Staff Member           North Carolina         Direct report to State Agency Senior Staff Member           Ohio         State Superintendent of Public Instruction, who reports to the Ohio Board of Education           Okaron         State Commissioner or Superintendent <sup>2</sup> Oregon Pre-K         Other <sup>2</sup> Oregon Pre-K         Other <sup>2</sup> Oregon Pre-K         Other <sup>2</sup> Oprect report to State Agency Senior Staff Member           Pennsylvania RTL         Direct report to State Agency Senior Staff Member <sup>4</sup> Pennsylvania RTL         Direct report to State Agency Senior Staff Member <sup>4</sup> Pennsylvania RASAP         Direct report to State Agency Senior Staff Member <sup>4</sup> Pennsylvania RAS         Direct report t		
Nebraska         Direct report to State Agency Senior Staff Member           Nevada         Direct report to State Agency Senior Staff Member           New Jersey Abbott         Direct report to a State Commissioner or Superintendent           New Jersey ECPA         Direct report to a State Commissioner or Superintendent           New Jersey ELLI         Direct report to a State Commissioner or Superintendent           New York         Direct report to State Agency Senior Staff Member           New York         Direct report to State Agency Senior Staff Member           North Carolina         Direct report to State Agency Senior Staff Member           North Dakota         Direct report to a State Commissioner or Superintendent           Ohio         State Superintendent of Public Instruction, who reports to the Ohio Board of Education           Okkahoma         State Commissioner or Superintendent*           Oregon Pre-K         Other <sup>2</sup> Oregon Pre-K         Other <sup>2</sup> Pennsylvania RTL         Direct report to State Agency Senior Staff Member           Pennsylvania RTL         Direct report to State Agency Senior Staff Member <sup>4</sup> Pennsylvania RKC         Direct report to State Agency Senior Staff Member <sup>4</sup> Pennsylvania RKC         Direct report to State Agency Senior Staff Member <sup>4</sup> Rhode Island         Direct report to State Agency Senior Staff Mem		
Nevada         Direct report to State Agency Senior Staff Member           New Jersey Abbott         Direct report to a State Commissioner or Superintendent           New Jersey ECPA         Direct report to a State Commissioner or Superintendent           New Jersey ELU         Direct report to a State Commissioner or Superintendent           New Merko         Direct report to State Agency Senior Staff Member           New Kork         Direct report to State Agency Senior Staff Member           North Carolina         Direct report to State Agency Senior Staff Member           North Dakota         Direct report to State Agency Senior Staff Member           Ohio         State Superintendent of Public Instruction, who reports to the Ohio Board of Education           Okahoma         State Commissioner or Superintendent?           Oregon Pre-K         Other?           Oregon Preschool Promise         Other?           Pennsylvania RTL         Direct report to State Agency Senior Staff Member?           Pennsylvania RTL         Direct report to State Agency Senior Staff Member?           Pennsylvania RTC         Direct report to State Agency Senior Staff Member?           Pennsylvania RTC         Direct report to State Agency Senior Staff Member?           Pennsylvania RTC         Direct report to State Agency Senior Staff Member?           Pennsylvania RTC         Direct report to State Agency Senior		
New Jersey Abbott     Direct report to a State Commissioner or Superintendent       New Jersey ECPA     Direct report to a State Commissioner or Superintendent       New Jersey ELLI     Direct report to a State Commissioner or Superintendent       New Mexico     Direct report to State Agency Senior Staff Member       New York     Direct report to State Agency Senior Staff Member       North Carolina     Direct report to a State Commissioner or Superintendent       Ohio     State Superintendent of Public Instruction, who reports to the Ohia Board of Education       Oklahoma     State Commissioner or Superintendent <sup>2</sup> Oregon Pre-K     Other <sup>2</sup> Oregon Preschool Promise     Other <sup>4</sup> Pennsylvania RTL     Direct report to State Agency Senior Staff Member <sup>4</sup> Pennsylvania PKC     Direct report to State Agency Senior Staff Member <sup>4</sup> Rhode Island     Direct report to State Agency Senior Staff Member <sup>4</sup> Pennsylvania PKC     Direct report to State Agency Senior Staff Member <sup>4</sup> Rhode Island     Direct report to State Agency Senior Staff Member <sup>4</sup> Rhode Island     Direct report to State Agency Senior Staff Member <sup>4</sup> Vermont     State Commissioner or Superintendent       Yersitian State Commissioner or Superintendent     State Commissioner or Superintendent       Vermont     State Commissioner or Superintendent       Yersina     State Commissioner or Superintendent	· · · · · · · · · · · · · · · · · · ·	
New Jersey ECPADirect report to a State Commissioner or SuperintendentNew Jersey ELUDirect report to a State Commissioner or SuperintendentNew WorkDirect report to State Agency Senior Staff MemberNew YorkDirect report to State Agency Senior Staff MemberNorth CaolinaDirect report to State Agency Senior Staff MemberNorth DakotaDirect report to a State Commissioner or SuperintendentOhioState Superintendent of Public Instruction, who reports to the Ohio Board of EducationOkahomaState Commissioner or Superintendent <sup>2</sup> Oregon Pre-KOther <sup>2</sup> Oregon Pre-KOther <sup>4</sup> Pennsylvania RTLDirect report to State Agency Senior Staff MemberPennsylvania RTLDirect report to State Agency Senior Staff Member <sup>2</sup> Pennsylvania RKSAPDirect report to State Agency Senior Staff Member <sup>2</sup> Pennsylvania RKCDirect report to State Agency Senior Staff Member <sup>4</sup> Pennsylvania FKCDirect report to State Agency Senior Staff Member <sup>4</sup> Rhode IslandDirect report to State Agency Senior Staff Member <sup>4</sup> Pennsylvania FKCDirect report to State Agency Senior Staff Member <sup>4</sup> Rhode IslandDirect report to State Agency Senior Staff Member <sup>4</sup> South CarolinaOther <sup>4</sup> TennesseeDirect report to a State Commissioner or SuperintendentVermontState Commissioner or SuperintendentVermontState Commissioner or SuperintendentVermontState Commissioner or SuperintendentWisconsin AKState Commissioner or SuperintendentWisconsin AKState		
New Jersey ELLIDirect report to a State Commissioner or SuperintendentNew MexicoDirect report to State Agency Senior Staff MemberNew YorkDirect report to State Agency Senior Staff MemberNorth CaolinaDirect report to a State Commissioner or SuperintendentNorth DakotaDirect report to a State Commissioner or SuperintendentOhioState Superintendent of Public Instruction, who reports to the Ohio Board of EducationOkahomaOtherOregon Pre-KOther <sup>2</sup> Oregon Preschool PromiseOther <sup>2</sup> Pennsylvania RTLDirect report to State Agency Senior Staff MemberPennsylvania RTSAPDirect report to State Agency Senior Staff Member <sup>2</sup> Pennsylvania RSAPDirect report to State Agency Senior Staff Member <sup>4</sup> Pennsylvania RSAPDirect report to State Agency Senior Staff Member <sup>4</sup> Pennsylvania RSAPDirect report to State Agency Senior Staff Member <sup>4</sup> Pennsylvania RSADirect report to State Agency Senior Staff Member <sup>4</sup> Pennsylvania RSADirect report to State Agency Senior Staff Member <sup>4</sup> Pennsylvania RSADirect report to State Agency Senior Staff Member <sup>4</sup> Pennsylvania RSADirect report to State Agency Senior Staff Member <sup>4</sup> Pennsylvania RSADirect report to State Agency Senior Staff Member <sup>4</sup> Pennsylvania RSADirect report to State Agency Senior Staff Member <sup>4</sup> Pennsylvania RSADirect report to State Agency Senior Staff Member <sup>4</sup> Roud CarolinaOther <sup>4</sup> VernontState Commissioner or SuperintendentVermontState Commissioner or Superintendent	,	
New Mexico         Direct report to State Agency Senior Staff Member           New York         Direct report to State Agency Senior Staff Member           North Carolina         Direct report to State Agency Senior Staff Member           North Dakota         Direct report to State Agency Senior Staff Member           North Dakota         Direct report to State Agency Senior Staff Member           North Dakota         Direct report to State Agency Senior Staff Member           Ohio         State Superintendent of Public Instruction, who reports to the Ohio Board of Education           Oklahoma         State Commissioner or Superintendent <sup>2</sup> Oregon Pre-K         Other <sup>2</sup> Oregon Preschool Promise         Other <sup>4</sup> Pennsylvania RTL         Direct report to State Agency Senior Staff Member           Pennsylvania K4 & SBPK         Direct report to State Agency Senior Staff Member <sup>4</sup> Pennsylvania PKC         Direct report to State Agency Senior Staff Member <sup>4</sup> Rhode Island         Direct report to State Agency Senior Staff Member <sup>4</sup> South Carolina         Other <sup>4</sup> Tennessee         Direct report to State Agency Senior Staff Member <sup>4</sup> Rhode Island         Direct report to State Agency Senior Staff Member <sup>4</sup> Vermont         State Commissioner or Superintendent           Texas <t< td=""><td></td><td></td></t<>		
New York         Direct report to State Agency Senior Staff Member: Chief of Education Programs, Office of Early Learning           North Carolina         Direct report to State Agency Senior Staff Member           North Dakota         Direct report to a State Commissioner or Superintendent           Ohio         State Superintendent of Public Instruction, who reports to the Ohio Board of Education           Oklahoma         State Commissioner or Superintendent <sup>2</sup> Oregon Pre-K         Other <sup>2</sup> Oregon Preschool Promise         Other <sup>4</sup> Pennsylvania RTL         Direct report to State Agency Senior Staff Member           Pennsylvania K4 & SBPK         Direct report to State Agency Senior Staff Member <sup>4</sup> Pennsylvania PKC         Direct report to State Agency Senior Staff Member <sup>4</sup> Rhode Island         Direct report to State Agency Senior Staff Member <sup>4</sup> Rendsylvania PKC         Direct report to State Agency Senior Staff Member <sup>4</sup> Rhode Island         Direct report to State Agency Senior Staff Member <sup>4</sup> Rhode Island         Direct report to a State Commissioner or Superintendent           Texas         State Commissioner or Superintendent           Vermont         State Commissioner or Superintendent           Virginia         State Commissioner or Superintendent           Washington         Direct report to State Agency S	· · · · · · · · · · · · · · · · · · ·	
North Carolina         Direct report to State Agency Senior Staff Member           North Dakota         Direct report to a State Commissioner or Superintendent           Ohio         State Superintendent of Public Instruction, who reports to the Ohio Board of Education           Oklahoma         State Commissioner or Superintendent <sup>2</sup> Oregon Pre-K         Other <sup>2</sup> Oregon Preschool Promise         Other <sup>2</sup> Pennsylvania RTL         Direct report to State Agency Senior Staff Member           Pennsylvania K4 & SBPK         Direct report to State Agency Senior Staff Member <sup>4</sup> Pennsylvania K4 & SBPK         Direct report to State Agency Senior Staff Member <sup>4</sup> Pennsylvania K4 & SBPK         Direct report to State Agency Senior Staff Member <sup>4</sup> Pennsylvania PKC         Direct report to State Agency Senior Staff Member <sup>4</sup> Rhode Island         Direct report to State Agency Senior Staff Member <sup>4</sup> Renese         Direct report to State Agency Senior Staff Member <sup>4</sup> Tennessee         Direct report to State Agency Senior Staff Member <sup>4</sup> Vermont         State Commissioner or Superintendent           Vermont         State Commissioner or Superintendent           Virginia         State Commissioner or Superintendent           Washington         Direct report to State Agency Senior Staff Member <sup>4</sup> <		
North DakotaDirect report to a State Commissioner or SuperintendentOhioState Superintendent of Public Instruction, who reports to the Ohio Board of EducationOklahomaState Commissioner or Superintendent2Oregon Pre-KOther2Oregon Preschool PromiseOther4Pennsylvania RTLDirect report to State Agency Senior Staff Member4Pennsylvania KSAPDirect report to State Agency Senior Staff Member4Pennsylvania KK & SBPKDirect report to State Agency Senior Staff Member4Pennsylvania PKCDirect report to State Agency Senior Staff Member4Rhode IslandDirect report to State Agency Senior Staff Member4Rote and CarolinaOther4VermontState Commissioner or SuperintendentVirginiaState Commissioner or SuperintendentVirginiaState Commissioner or SuperintendentVirginiaDirect report to State Agency Senior Staff Member4West VirginiaDirect report to a State Commissioner or SuperintendentVirginiaState Commissioner or SuperintendentVirginiaDirect report to State Agency Senior Staff Member4West VirginiaDirect report to State Agency Senior Staff Member4West VirginiaDirect report to a State Commissioner or SuperintendentVirginiaDirect report to a State Commissioner or SuperintendentWisconsin HdStDirect report to State Agency Senior Staff Member4		
Ohio         State Superintendent of Public Instruction, who reports to the Ohio Board of Education           Oklahoma         State Commissioner or Superintendent <sup>2</sup> Oregon Pre-K         Other <sup>2</sup> Oregon Preschool Promise         Other <sup>4</sup> Pennsylvania RTL         Direct report to State Agency Senior Staff Member           Pennsylvania HSSAP         Direct report to State Agency Senior Staff Member <sup>4</sup> Pennsylvania PKC         Direct report to State Agency Senior Staff Member <sup>4</sup> Pennsylvania PKC         Direct report to State Agency Senior Staff Member <sup>4</sup> Rhode Island         Direct report to State Agency Senior Staff Member <sup>4</sup> Renessee         Direct report to a State Commissioner or Superintendent           Texas         State Commissioner or Superintendent           Vermont         State Commissioner or Superintendent           Virginia         State Commissioner or Superintendent           Washington         Direct report to State Agency Senior Staff Member <sup>4</sup> West Virginia         Direct report to a State Commissioner or Superintendent           Virginia         State Commissioner or Superintendent           Washington         Direct report to State Agency Senior Staff Member <sup>4</sup> West Virginia         Direct report to State Agency Senior Staff Member <sup>4</sup> Wisconsin 4K		
OklahomaState Commissioner or Superintendent2Oregon Pre-KOther2Oregon Preschool PromiseOther4Pennsylvania RTLDirect report to State Agency Senior Staff MemberPennsylvania HSSAPDirect report to State Agency Senior Staff Member4Pennsylvania K4 & SBPKDirect report to State Agency Senior Staff Member2Pennsylvania PKCDirect report to State Agency Senior Staff Member4Rhode IslandDirect report to State Agency Senior Staff Member2South CarolinaOther4TennesseeDirect report to a State Commissioner or SuperintendentVermontState Commissioner or SuperintendentVirginiaState Commissioner or SuperintendentWest VirginiaDirect report to State Agency Senior Staff Member4West VirginiaDirect report to State Agency Senior Staff Member4Wisconsin 4KState Commissioner or SuperintendentWisconsin HdStDirect report to a State Commissioner or Superintendent		
Oregon Pre-KOther4Oregon Preschool PromiseOther4Pennsylvania RTLDirect report to State Agency Senior Staff MemberPennsylvania HSSAPDirect report to State Agency Senior Staff Member4Pennsylvania K4 & SBPKDirect report to State Agency Senior Staff Member4Pennsylvania PKCDirect report to State Agency Senior Staff Member4Rhode IslandDirect report to State Agency Senior Staff Member2South CarolinaOther4TennesseeDirect report to a State Commissioner or SuperintendentTexasState Commissioner or SuperintendentVirginiaState Commissioner or SuperintendentWest VirginiaDirect report to State Agency Senior Staff Member4West VirginiaDirect report to State Commissioner or SuperintendentWisconsin 4KState Commissioner or SuperintendentWisconsin HdStDirect report to State Agency Senior Staff Member4		
Oregon Preschool PromiseOther4Pennsylvania RTLDirect report to State Agency Senior Staff MemberPennsylvania HSSAPDirect report to State Agency Senior Staff Member4Pennsylvania K4 & SBPKDirect report to State Agency Senior Staff Member4Pennsylvania PKCDirect report to State Agency Senior Staff Member4Rhode IslandDirect report to State Agency Senior Staff Member2South CarolinaOther4TennesseeDirect report to a State Commissioner or SuperintendentVermontState Commissioner or SuperintendentVirginiaState Commissioner or SuperintendentWashingtonDirect report to State Agency Senior Staff Member4West VirginiaDirect report to State Agency Senior Staff Member4Wisconsin 4KState Commissioner or SuperintendentWisconsin HdStDirect report to a State Commissioner or Superintendent		
Pennsylvania RTLDirect report to State Agency Senior Staff MemberPennsylvania HSSAPDirect report to State Agency Senior Staff Member4Pennsylvania K4 & SBPKDirect report to State Agency Senior Staff Member2Pennsylvania PKCDirect report to State Agency Senior Staff Member4Rhode IslandDirect report to State Agency Senior Staff Member2South CarolinaOther4TennesseeDirect report to a State Commissioner or SuperintendentTexasState Commissioner or SuperintendentVermontState Commissioner or SuperintendentVirginiaDirect report to State Agency Senior Staff Member4West VirginiaDirect report to a State Commissioner or SuperintendentWisconsin 4KState Commissioner or SuperintendentWisconsin 4KDirect report to State Agency Senior Staff Member4Wisconsin HdStDirect report to a State Commissioner or Superintendent		
Pennsylvania HSSAPDirect report to State Agency Senior Staff Member4Pennsylvania K4 & SBPKDirect report to State Agency Senior Staff Member4Pennsylvania PKCDirect report to State Agency Senior Staff Member4Rhode IslandDirect report to State Agency Senior Staff Member4South CarolinaOther4TennesseeDirect report to a State Commissioner or SuperintendentVermontState Commissioner or SuperintendentVirginiaState Commissioner or SuperintendentWashingtonDirect report to State Agency Senior Staff Member4West VirginiaDirect report to State Agency Senior Staff Member4Wisconsin 4KState Commissioner or SuperintendentWisconsin HdStDirect report to State Agency Senior Staff Member4		
Pennsylvania K4 & SBPKDirect report to State Agency Senior Staff Member2Pennsylvania PKCDirect report to State Agency Senior Staff Member4Rhode IslandDirect report to State Agency Senior Staff Member2South CarolinaOther4TennesseeDirect report to a State Commissioner or SuperintendentVermontState Commissioner or SuperintendentVirginiaState Commissioner or SuperintendentWashingtonDirect report to State Agency Senior Staff Member4West VirginiaDirect report to State Agency Senior Staff Member4Wisconsin 4KState Commissioner or SuperintendentWisconsin HdStDirect report to State Agency Senior Staff Member4		
Pennsylvania PKCDirect report to State Agency Senior Staff Member4Rhode IslandDirect report to State Agency Senior Staff Member2South CarolinaOther4TennesseeDirect report to a State Commissioner or SuperintendentTexasState Commissioner or SuperintendentVermontState Commissioner or SuperintendentVirginiaState Commissioner or SuperintendentWashingtonDirect report to State Agency Senior Staff Member4West VirginiaDirect report to State Agency Senior Staff Member4Wisconsin 4KState Commissioner or SuperintendentWisconsin HdStDirect report to a State Commissioner or Superintendent		
Rhode Island       Direct report to State Agency Senior Staff Member <sup>2</sup> South Carolina       Other <sup>4</sup> Tennessee       Direct report to a State Commissioner or Superintendent         Texas       State Commissioner or Superintendent         Vermont       State Commissioner or Superintendent         Virginia       State Commissioner or Superintendent         Washington       Direct report to State Agency Senior Staff Member <sup>4</sup> West Virginia       Direct report to State Agency Senior Staff Member         Wisconsin 4K       State Commissioner or Superintendent         Wisconsin HdSt       Direct report to a State Commissioner or Superintendent		
South CarolinaOther4TennesseeDirect report to a State Commissioner or SuperintendentTexasState Commissioner or SuperintendentVermontState Commissioner or SuperintendentVirginiaState Commissioner or SuperintendentWashingtonDirect report to State Agency Senior Staff Member4West VirginiaDirect report to State Agency Senior Staff Member4Wisconsin 4KState Commissioner or SuperintendentWisconsin HdStDirect report to a State Commissioner or Superintendent		
TennesseeDirect report to a State Commissioner or SuperintendentTexasState Commissioner or SuperintendentVermontState Commissioner or SuperintendentVirginiaState Commissioner or SuperintendentWashingtonDirect report to State Agency Senior Staff Member <sup>4</sup> West VirginiaDirect report to State Agency Senior Staff MemberWisconsin 4KState Commissioner or SuperintendentWisconsin HdStDirect report to a State Commissioner or Superintendent		
TexasState Commissioner or SuperintendentVermontState Commissioner or SuperintendentVirginiaState Commissioner or SuperintendentWashingtonDirect report to State Agency Senior Staff Member <sup>4</sup> West VirginiaDirect report to State Agency Senior Staff MemberWisconsin 4KState Commissioner or SuperintendentWisconsin HdStDirect report to a State Commissioner or Superintendent		
VermontState Commissioner or SuperintendentVirginiaState Commissioner or SuperintendentWashingtonDirect report to State Agency Senior Staff Member <sup>4</sup> West VirginiaDirect report to State Agency Senior Staff MemberWisconsin 4KState Commissioner or SuperintendentWisconsin HdStDirect report to a State Commissioner or Superintendent		
Virginia       State Commissioner or Superintendent         Washington       Direct report to State Agency Senior Staff Member <sup>4</sup> West Virginia       Direct report to State Agency Senior Staff Member         Wisconsin 4K       State Commissioner or Superintendent         Wisconsin HdSt       Direct report to a State Commissioner or Superintendent		· ·
Washington         Direct report to State Agency Senior Staff Member <sup>4</sup> West Virginia         Direct report to State Agency Senior Staff Member           Wisconsin 4K         State Commissioner or Superintendent           Wisconsin HdSt         Direct report to a State Commissioner or Superintendent		
West Virginia     Direct report to State Agency Senior Staff Member       Wisconsin 4K     State Commissioner or Superintendent       Wisconsin HdSt     Direct report to a State Commissioner or Superintendent	Virginia	
Wisconsin 4K     State Commissioner or Superintendent       Wisconsin HdSt     Direct report to a State Commissioner or Superintendent	Washington	Direct report to State Agency Senior Staff Member⁴
Wisconsin HdSt Direct report to a State Commissioner or Superintendent	West Virginia	Direct report to State Agency Senior Staff Member
	Wisconsin 4K	
Guam Direct report to State Agency Senior Staff Member	Wisconsin HdSt	Direct report to a State Commissioner or Superintendent
	Guam	Direct report to State Agency Senior Staff Member

WHERE IS THE STATE AGENCY WITH PRIMARY OVERSIGHT OF STATE PRE-K HOUSED?

STATE	State education agency	Same agency as state's child care agency	Same agency as state's Head Start collaboration director	Governor's office
Alabama	No	No	Yes	Yes
laska	Yes	No	Yes	No
rizona	No	No	No	No
rkansas	Yes	No	No	No
alifornia CSPP	Yes	Yes	Yes	No
alifornia TK	Yes	Yes	Yes	No
Colorado	Yes	No	No	No
Connecticut CDCC	No	Yes Yes	Yes Yes	No
Connecticut SR				No
Connecticut Smart Start	No	Yes	Yes	No
Pelaware	Yes	No	Yes	No
District of Columbia	Yes	Yes	Yes	No
lorida	Yes	No	Yes	No
ieorgia	No	Yes	Yes	No
lawaii	No	No	Yes	No
linois	Yes	No	No	No
owa Shared Visions	Yes	No	Yes	No
owa SWVPP	Yes	No	Yes	No
ansas Preschool Pilot	Yes	No	No	No
ansas PA AR	Yes	No	No	No
entucky	Yes	No	No	No
ouisiana 8(g)	No <sup>4</sup>	No <sup>4</sup>	No <sup>4</sup>	No <sup>4</sup>
ouisiana LA 4	Yes	No	No	No
ouisiana NSECD	Yes	No	No	No
laine	Yes	No	Yes	No
laryland	Yes	Yes	Yes	No
lassachusetts UPK	Yes	Yes	Yes	No
lassachusetts Chapter 70	Yes	No	No	No
lichigan	Yes	Yes	Yes	No
linnesota HdSt	Yes	No	Yes	No
linnesota VPK/SRP	Yes	No	Yes	No
lississippi	Yes	No	No	No
lissouri PP	Yes	No	No	No
lissouri Pre-K FF	Yes	No	No	No
lontana	No	Yes	Yes	No
ebraska	Yes	No	Yes	No
levada	Yes	No	Yes	No
ew Jersey Abbott	Yes	No	Yes	No
ew Jersey ECPA	Yes	No	Yes	No
lew Jersey ELLI	Yes	No	Yes	No
ew Mexico	Yes	Yes	Yes	No
ew York	Yes	No	No	No
orth Carolina	No	No	No	No
orth Dakota	No	No	No	No
hio	Yes	No	Yes	No
klahoma	Yes	No	No	No
regon Pre-K	Yes	Yes	Yes	No
regon Preschool Promise	Yes	Yes	Yes	No
ennsylvania RTL	Yes	No	No	No
ennsylvania HSSAP	Yes	Yes	No	No
ennsylvania K4 & SBPK	Yes	Yes	No	No
ennsylvania R4 & SBPK	Yes	Yes	No	No
	Yes	No	No	No
node Island	Yes (SCDE); No (First Steps)	No	No	No
outh Carolina				
nnessee	Yes	No	Yes	No
exas	Yes	No	No	No
ermont	Yes	No	No	No
rginia	Yes	No	No	No
ashington	No	Yes	Yes	No
/est Virginia	Yes	Yes	Yes	No
/isconsin 4K	Yes	No	Yes	No
/isconsin HdSt	Yes	No	Yes	No
iuam	Yes	No	No	No

### WHO PROVIDES OVERSIGHT FOR THE FOLLOWING ACTIVITIES RELATED TO THE STATE PRE-K PROGRAM?

Child assessments	
-------------------	--

Alabama	State Agency with Administrative Authority over State PreK, Individuals Contracted by the State Agency, LEAs
Alaska	
Arizona	LEAs
Arkansas	LEAs
California CSPP	LEAs, Not required in state Pre-K
California TK	LEAs, Not required in state Pre-K
Colorado	LEAs
Connecticut CDCC	LEAS
Connecticut SR	LEAS
Connecticut SR	LEAS
	Other: Programs
Delaware	*
District of Columbia	LEAs, Other (CBOs)
Florida	LEAs
Georgia	State Agency with Administrative Authority over State PreK, Individuals Contracted by the State Agency, LEAs
Hawaii	State Agency with Administrative Authority over State PreK
llinois	LEAs
owa Shared Visions	LEAs
owa SWVPP	LEAs
Cansas Preschool Pilot	LEAs
Kansas PA AR	LEAs
Kentucky	LEAs
ouisiana 8(g)	LEAs
ouisiana LA 4	LEAs
_ouisiana NSECD	LEAs
Maine	LEAs
Maryland	LEAs, Other, Not required in state Pre-K
Massachusetts UPK	State Agency with Administrative Authority over State PreK, LEAs
Massachusetts Chapter 70	LEAs
/ /ichigan	LEAs and Community-based Organzations that provide GSRP
Vinnesota HdSt	LEAs
Vinnesota VPK/SRP	LEAs
Vississippi	State Agency with Administrative Authority over State PreK
Missouri PP	Other
Missouri Pre-K FF	Not required in state pre-K
Vontana	LEAs
Nebraska	LEAs
Vevada	LEAs, Other
New Jersey Abbott	LEAs
	LEAS
New Jersey ECPA	LEAS
New Jersey ELLI	LEAS
New Mexico	
New York	LEAs
North Carolina	LEAs
North Dakota	Not required in state preK
Dhio	State Agency with Administrative Authority over State PreK
Oklahoma	LEAs
Dregon Pre-K	LEAs
Dregon Preschool Promise	Individuals Contracted by the State Agency, LEAs
Pennsylvania RTL	LEAs
Pennsylvania HSSAP	LEAs
Pennsylvania K4 & SBPK	LEAs
Pennsylvania PKC	LEAs
Rhode Island	State Agency with Administrative Authority over State PreK
South Carolina	Individuals Contracted by the State Agency, LEAs (SCDE); LEAs (First Steps)
ennessee	LEAs
exas	LEAs
/ermont	State Agency with Administrative Authority over State PreK, LEAs
/irginia	LEAs
Vashington	LEAs
Washington West Virginia	LEAs
Wisconsin 4K	LEAS
Wisconsin HdSt	LEAS
visconsin must	LLruj

### WHO PROVIDES OVERSIGHT FOR THE FOLLOWING ACTIVITIES RELATED TO THE STATE PRE-K PROGRAM?

STATE	WHO PROVIDES OVERSIGHT FOR THE FOLLOWING ACTIVITIES RELATED TO THE STATE PRE-K PROGRAM? Program oversight and management		
Alabama	State Agency with Administrative Authority over State PreK		
Alaska	LEAs		
Arizona	LEAs State Agency with Administrative Authority over State PreK, Individuals Contracted by the State Agency		
Arkansas	State Agency with Administrative Administrative Administrative Automation of State Agency State Agency with Administrative Automation of State Agency		
California CSPP	State Agency with Administrative Authority over State PreK		
California TK	State Agency with Administrative Authority over State PreK, LEAs		
	State Agency with Administrative Automy over State PreK, LEAS		
Colorado	State Agency with Administrative Authority over State Frex, LEAs		
Connecticut CDCC			
Connecticut SR	State Agency with Administrative Authority over State PreK, LEAs State Agency with Administrative Authority over State PreK, LEAs		
Connecticut Smart Start			
Delaware	State Agency with Administrative Authority over State PreK		
District of Columbia	State Agency with Administrative Authority over State PreK, LEAs		
Florida	Individuals Contracted by the State Agency		
Georgia	State Agency with Administrative Authority over State PreK, LEAs		
ławaii	State Agency with Administrative Authority over State PreK		
linois	State Agency with Administrative Authority over State PreK		
owa Shared Visions	State Agency with Administrative Authority over State PreK, LEAs		
owa SWVPP	State Agency with Administrative Authority over State PreK, LEAs		
ansas Preschool Pilot	State Agency with Administrative Authority over State PreK, LEAs		
Cansas PA AR	State Agency with Administrative Authority over State PreK		
(entucky	State Agency with Administrative Authority over State PreK, LEAs		
ouisiana 8(g)	State Agency with Administrative Authority over State PreK: BESE		
ouisiana LA 4	State Agency with Administrative Authority over State PreK		
ouisiana NSECD	State Agency with Administrative Authority over State PreK		
<i>l</i> laine	LEAs		
/laryland	State Agency with Administrative Authority over State PreK, LEAs		
Aassachusetts UPK	State Agency with Administrative Authority over State PreK, LEAs		
Aassachusetts Chapter 70	LEAs		
/lichigan	State Agency with Administrative Authority over State PreK		
/linnesota HdSt	State Agency with Administrative Authority over State PreK, LEAs, Other		
/linnesota VPK/SRP	State Agency with Administrative Authority over State PreK, LEAs		
lississippi	State Agency with Administrative Authority over State PreK, LEAs		
/lissouri PP	State Agency with Administrative Authority over State PreK		
/lissouri Pre-K FF	Not required in state pre-K		
Nontana	State Agency with Administrative Authority over State PreK, Individuals Contracted by the State Agency		
Vebraska	State Agency with Administrative Authority over State PreK		
Vevada	State Agency with Administrative Authority over State PreK		
New Jersey Abbott	State Agency with Administrative Authority over State PreK, Another State Agency: DCF licensing of programs in nonpublic settings, LEAs		
New Jersey ECPA	State Agency with Administrative Authority over State PreK, Another State Agency: DCF licensing of programs in nonpublic settings, LEAs		
lew Jersey ELLI	State Agency with Administrative Authority over State PreK, Another State Agency: DCF licensing of programs in nonpublic settings, LEAs		
Vew Mexico	State Agency with Administrative Authority over State PreK, LEAs		
New York	State Agency with Administrative Authority over State PreK, LEAs		
North Carolina	State Agency with Administrative Authority over State PreK, Individuals Contracted by the State Agency, LEAs		
Jorth Dakota	Another State Agency: Department of Public Instruction		
	State Agency with Administrative Authority over State PreK		
Dhio			
Oklahoma	State Agency with Administrative Authority over State PreK, LEAs		
Dregon Pre-K	State Agency with Administrative Authority over State PreK		
Dregon Preschool Promise	State Agency with Administrative Authority over State PreK, Individuals Contracted by the State Agency		
Pennsylvania RTL	State Agency with Administrative Authority over State PreK, LEAs		
Pennsylvania HSSAP	State Agency with Administrative Authority over State PreK, Other		
ennsylvania K4 & SBPK	State Agency with Administrative Authority over State PreK, LEAs		
ennsylvania PKC	State Agency with Administrative Authority over State PreK		
hode Island	State Agency with Administrative Authority over State PreK		
outh Carolina	State Agency with Administrative Authority over State PreK, Another State Agency, LEAs (SCDE); State Agency with Administrative Authority over State PreK (First Steps)		
ennessee	LEAs		
exas	State Agency with Administrative Authority over State PreK, LEAs		
/ermont	State Agency with Administrative Authority over State PreK, LEAs		
/irginia	State Agency with Administrative Authority over State PreK, Individuals Contracted by the State Agency		
Vashington	State Agency with Administrative Authority over State PreK		
Vest Virginia	LEAs		
Visconsin 4K	State Agency with Administrative Authority over State PreK, LEAs		
Wisconsin 4K			
Guam	State Agency with Administrative Authority over State PreK, LEAs		

### WHO PROVIDES OVERSIGHT FOR THE FOLLOWING ACTIVITIES RELATED TO THE STATE PRE-K PROGRAM?

Fiecal	oversight	and	management
i iscai	Oversignt	anu	management

STATE	WHO PROVIDES OVERSIGNT FOR THE FOLLOWING ACTIVITIES RELATED TO THE STATE PRE-K PROGRAM!		
	Fiscal oversight and management		
Alabama	State Agency with Administrative Authority over State PreK		
Alaska	State Agency with Administrative Authority over State PreK, LEAs, Other: Federal Head Start		
Arizona	State Agency with Administrative Authority over State PreK, Individuals Contracted by the State Agency State Agency with Administrative Authority over State PreK		
Arkansas California CSPP			
	State Agency with Administrative Authority over State PreK State Agency with Administrative Authority over State PreK, Governing boards of school districts and charter schools, LEAs		
California TK			
Colorado	State Agency with Administrative Authority over State PreK, LEAs		
Connecticut CDCC	State Agency with Administrative Authority over State PreK, LEAs		
Connecticut SR	State Agency with Administrative Authority over State PreK, LEAs		
Connecticut Smart Start	State Agency with Administrative Authority over State PreK, LEAs		
Delaware	State Agency with Administrative Authority over State PreK		
District of Columbia	State Agency with Administrative Authority over State PreK		
-lorida	State Agency with Administrative Authority over State PreK		
Georgia	State Agency with Administrative Authority over State PreK, LEAs		
Hawaii	State Agency with Administrative Authority over State PreK		
llinois	State Agency with Administrative Authority over State PreK		
owa Shared Visions	State Agency with Administrative Authority over State PreK, LEAs		
owa SWVPP	State Agency with Administrative Authority over State PreK, LEAs		
Kansas Preschool Pilot	State Agency with Administrative Authority over State PreK, LEAs		
Kansas PA AR	State Agency with Administrative Authority over State PreK, LEAs		
Kentucky	State Agency with Administrative Authority over State PreK, LEAs		
ouisiana 8(g)	State Agency with Administrative Authority over State PreK: BESE		
ouisiana LA 4	State Agency with Administrative Authority over State PreK		
ouisiana NSECD.	State Agency with Administrative Authority over State PreK		
Maine	LEAs		
Maryland	State Agency with Administrative Authority over State PreK, LEAs <sup>4</sup>		
Aassachusetts UPK	State Agency with Administrative Authority over State PreK, LEAs		
Aassachusetts Chapter 70	State Agency with Administrative Authority over State PreK, LEAs		
/lichigan	State Agency with Administrative Authority over State PreK		
Ainnesota HdSt	State Agency with Administrative Authority over State PreK, LEAs, Other		
Minnesota VPK/SRP	State Agency with Administrative Authority over State PreK, LEAs		
Aississippi	State Agency with Administrative Authority over State PreK, Individuals Contracted by the State Agency		
Missouri PP	State Agency with Administrative Authority over State PreK		
Missouri Pre-K FF	State Agency with Administrative Authority over State PreK		
Montana	State Agency with Administrative Authority over State PreK		
Vebraska	State Agency with Administrative Authority over State PreK, LEAs		
Vevada	State Agency with Administrative Authority over State PreK, LEAs		
New Jersey Abbott	State Agency with Administrative Authority over State PreK, Another State Agency: DCF for nonpublic settings using child care subsidies, LEA		
New Jersey ECPA	State Agency with Administrative Authority over State PreK, Another State Agency: DCF for nonpublic settings using child care subsidies, LEA		
New Jersey ELLI	State Agency with Administrative Authority over State PreK, Another State Agency: DCF for nonpublic settings using child care subsidies, LEA		
New Mexico	State Agency with Administrative Authority over State PreK, LEAs		
New York	State Agency with Administrative Authority over State PreK, LEAs		
North Carolina	State Agency with Administrative Authority over State PreK, Individuals Contracted by the State Agency, LEAs		
North Dakota	Another State Agency: Department of Commerce		
Dhio	State Agency with Administrative Authority over State PreK		
Oklahoma	State Agency with Administrative Authority over State PreK, LEAs		
	State Agency with Administrative Authonity over State Frek, LEAS		
Dregon Pre-K			
Oregon Preschool Promise	State Agency with Administrative Authority over State PreK State Agency with Administrative Authority over State PreK		
Pennsylvania RTL			
Pennsylvania HSSAP	State Agency with Administrative Authority over State PreK LEAs		
Pennsylvania K4 & SBPK			
Pennsylvania PKC	State Agency with Administrative Authority over State PreK		
Rhode Island	State Agency with Administrative Authority over State PreK		
South Carolina	State Agency with Administrative Authority over State PreK, Another State Agency, LEAs (SCDE); State Agency with Administrative Authority over State PreK (First Steps)		
ennessee	LEAs		
lexas	State Agency with Administrative Authority over State PreK, LEAs		
/ermont	State Agency with Administrative Authority over State PreK, LEAs		
/irginia	State Agency with Administrative Authority over State PreK		
	State Agency with Administrative Authority over State PreK		
Nashington			
*	LEAs		
West Virginia	LEAs State Agency with Administrative Authority over State PreK, LEAs		
Washington West Virginia Wisconsin 4K Wisconsin HdSt			

# WHO PROVIDES OVERSIGHT FOR THE FOLLOWING ACTIVITIES RELATED TO THE STATE PRE-K PROGRAM?

Nataran State and State Approved Net Administrative Automory over State PAK. State Approved Net Administrative Automory over State PAK. State Approved Net Administrative Automory over State PAK. Automatical State State Approved Net Administrative Automory over State PAK. Notical State State Approved Net Administrative Automory over State PAK. Individual Contracted by the State Approved Net Administrative Automory over State PAK. Individual Contracted by the State Approved Net Administrative Automory over State PAK. Notical State Approved Net Administrative Automory over State PAK. Individual Contracted by the State Approved Net Administrative Automory over State PAK. Notical State Approved Net Administrative Automory over State PAK. Notical Contracted by the State Approved Net Administrative Automory over State PAK. Notical Contracted by the State Approved Net Administrative Automory over State PAK. Notical Contracted by the State Approved Net Administrative Automory over State PAK. Notical Contracted by the State Approved Net Administrative Automory over State PAK. Notical Contracted by the State Approved Net Administrative Automory over State PAK. Notical Contracted by the State Approved Net Administrative Automory over State PAK. Notical Contracted by the State Approved Net Administrative Automory over State PAK. Notical Contracted by the State Approved Net Administrative Automory over State PAK. Notical Contracted by the State Approved Net Administrative Automory over State PAK. Notical Contracted by the State Approved Net Administrative Automory over State PAK. N	STATE	Program quality assessments	
Sava Agency with Administrative Authority over State Free, LEAA, Often Fleekerl Heid State Streak Agency with Administrative Authority over State Free, Index Agency Marsas State Agency with Administrative Authority over State Free, Index Agency State Agency with Administrative Authority over State Free, Index Agency State Agency with Administrative Authority over State Free, Index Agency ELAA Contraction COCC State Agency with Administrative Authority over State Free, Index Agency ELAA State Agency with Administrative Authority over State Free, Index Agency ELAA Scate State State Agency with Administrative Authority over State Free, Index State Agency, IEAA Contraction COCC State Agency with Administrative Authority over State Free, Index State Agency, IEAA Contraction Street State State State Agency with Administrative Authority over State Free, Index State Agency, IEAA Contraction Street State Agency with Administrative Authority over State Free, Index State Agency, IEAA State Agency with Administrative Authority over State Free, Index State Agency, IEAA State Agency with Administrative Authority over State Free, Index State Agency, IEAA State Agency with Administrative Authority over State Free, Index State Agency IEAA State Agency with Administrative Authority over State Free, Index State Agency IEAA State Agency with Administrative Authority over State Free, Index State Agency IEAA State Agency with Administrative Authority over State Free, Index State Agency IEAA State Agency with Administrative Authority over State Free, Index State Agency IEAA State Agency with Administrative Authority over State Free, Index State Agency IEAA Index State Agency with Administrative Authority over State Free, Index State Agency IEAA Index State Agency with Administrative Authority over State Free, Index State Agency IEAA			
Name         Individual Contracted by the Stare Agency           Stare Agency with Administrative Adurtity over Stare PAC, Modulas Contracted by the Stare Agency         Education IN           California IN         LEA           Connection CCC         State Agency with Administrative Adurticy over Stare PAC, Modulas Contracted by the State Agency, LEA           Connection State         State Agency with Administrative Adurticy over State PAC, Individual Contracted by the State Agency, LEA           Connection State         State Agency with Administrative Adurticy over State PAC, Individual Contracted by the State Agency, LEA           Connection State         State Agency with Administrative Adurticy over State PAC, Individual Contracted by the State Agency, LEA           Delevate         State Agency with Administrative Adurticy over State PAC, Individual Contracted by the State Agency, LEA           State Agency with Administrative Adurticy over State PAC, Individual Contracted by the State Agency, LEA           State Agency with Administrative Adurticy over State PAC, Modula Contracted by the State Agency, LEA           State Agency with Administrative Adurticy over State PAC, Modula Contracted by the State Agency, LEA           State Agency with Administrative Adurticy over State PAC, Modula Contracted by the State Agency, LEA           State Agency with Administrative Adurticy over State PAC, Modula Contracted by the State Agency, LEA           State Agency with Administrative Adurticy over State PAC, Andreter State Agency, LEA           State Agency with	· · · · · · · · · · · · · · · · · · ·	- · · · ·	
State Agency with Administrative Advanced scale Peck, Individual's Contracted by the State Agency, IEAR, Other Zalfornia TK LEA Zalfornia TK LEA Zalfornia TK LEA Cancented CDCC 50th Agency with Administrative Authority over State Peck, Individual's Contracted by the State Agency, IEAR Concented CDCC 50th Agency with Administrative Authority over State Peck, Individual's Contracted by the State Agency, IEAR Concented ST State Agency with Administrative Authority over State Peck, Individual's Contracted by the State Agency, IEAR Concented Strate State Agency with Administrative Authority over State Peck, Individual's Contracted by the State Agency, IEAR Concented Strate State Agency with Administrative Authority over State Peck, Individual's Contracted by the State Agency, IEAR State Agency with Administrative Authority over State Peck, Individual's Contracted by the State Agency, IEAR State Agency with Administrative Authority over State Peck, Individual's Contracted by the State Agency, IEAR State Agency with Administrative Authority over State Peck, Individual's Contracted by the State Agency, IEAR State Agency with Administrative Authority over State Peck,			
Caliform SC         State Agency with Administrative Authonity ours State Park, Individuals Contracted by the State Agency, LEA           Caloration         IFA           Caloration         IFA           Caloration         IFA           Caloration         State Agency with Administrative Authonity ours State Park, Individuals Contracted by the State Agency, IFA           Connection         State Agency with Administrative Authonity ours State Park, Individuals Contracted by the State Agency, IFA           Connection         State Agency with Administrative Authonity ours State Park, Individuals Contracted by the State Agency, IFA           State Agency with Administrative Authonity ours State Park, Individuals Contracted by the State Agency, IFA           State Agency with Administrative Authonity ours State Park, Individuals Contracted by the State Agency, IFA           State Agency with Administrative Authonity ours State Park, Individuals Contracted by the State Agency, IFA           State Agency with Administrative Authonity ours State Park, Individuals Contracted by the State Agency, IFA           State Agency with Administrative Authonity ours State Park, Individuals Contracted by the State Agency, IFA           State Agency with Administrative Authonity ours State Park, Individuals Contracted by the State Agency, IFA           State Agency with Administrative Authonity ours State Park, Individuals Contracted by the State Agency, IFA           State Agency with Administrative Authonity ours State Park, IFA           State Agency with Admi			
Jaleona IK         LEA           Connecticut DCC         Star Agency with Administrative Authority over Star PreK, Individual Contracted by the Stark Agency, UEA           Connecticut SI         Stark Agency with Administrative Authority over Stark PreK, Individual Contracted by the Stark Agency, UEA           Connecticut SI         Stark Agency with Administrative Authority over Stark PreK, Individual Contracted by the Stark Agency, UEA           Delevate         Stark Agency with Administrative Authority over Stark PreK, Individual Contracted by the Stark Agency, UEA           Stark Agency with Administrative Authority over Stark PreK, Individual Contracted by the Stark Agency, UEA           Stark Agency with Administrative Authority over Stark PreK, Individual Contracted by the Stark Agency, UEA           Stark Agency with Administrative Authority over Stark PreK, Individual Contracted by the Stark Agency, UEA           Stark Agency with Administrative Authority over Stark PreK, Individual Contracted by the Stark Agency, UEA           Stark Agency with Administrative Authority over Stark PreK, TANDA           Stark Agency with Administrative Authority over Stark PreK, TANDA           Stark Agency With Administrative Authority over Stark PreK, TANDA           Stark Agency With Administrative Authority over Stark PreK, TANDA           Stark Agency With Administrative Authority over Stark PreK, TANDA           Stark Agency With Administrative Authority over Stark PreK, TANDA           Stark Agency With Administative Authority over Stark PreK, TANDA <td></td> <td></td>			
December         LEA           Connected CDC         State Agency with Administrative Authority over State PRK, Individual Contracted by the State Agency, LEA           Connected SR         State Agency with Administrative Authority over State PRK, Individual Contracted by the State Agency, LEA           Connected SR         State Agency with Administrative Authority over State PRK, Individual Contracted by the State Agency, LEA           Delever         State Agency with Administrative Authority over State PRK, Individual Contracted by the State Agency, LEA           State Agency with Administrative Authority over State PRK, Individual Contracted by the State Agency, LEA           State Agency with Administrative Authority over State PRK, Individual Contracted by the State Agency, LEA           State Agency with Administrative Authority over State PRK, Individual Contracted by the State Agency, LEA           State Agency with Administrative Authority over State PRK, Individual Contracted by the State Agency Contracted Dy the State Agency Contrateter Dy the Agency Contrac			
Samesian ECCC State Agency with Administrative Authority ores State PAR, Indekdus Contracted by the State Agency (EAA Consection State State Agency with Administrative Authority ores State PARK, Indekdus Contracted by the State Agency State Agency with Administrative Authority ores State PARK, Indekdus Contracted by the State Agency State Agency with Administrative Authority ores State PARK, Indekdus Contracted by the State Agency State Agency with Administrative Authority ores State PARK, Indekdus Contracted by the State Agency State Agency with Administrative Authority ores State PARK, Indekdus Contracted by the State Agency State Agency with Administrative Authority ores State PARK, Indekdus Contracted by the State Agency State Agency with Administrative Authority ores State PARK, Indekdus Contracted by the State Agency State Agency with Administrative Authority ores State PARK, IAAA State Agency With Administrative Authority ores State PARK, IEAA State Agency With Administrative Authorit			
Consectors SR         State Agency with Administrative Authority over State Prek, Individuals Contracted by the State Agency. LEA           Delevative         State Agency with Administrative Authority over State Prek, Individuals Contracted by the State Agency. LEA           Delevative         State Agency with Administrative Authority over State Prek, Individuals Contracted by the State Agency. LEA           State Agency with Administrative Authority over State Prek, Individuals Contracted by the State Agency. LEA           State Agency with Administrative Authority over State Prek, Individuals Contracted by the State Agency. LEA           State Agency with Administrative Authority over State Prek, Individuals Contracted by the State Agency.           Over State Prek, Individuals Contracted by the State Agency.           State Agency with Administrative Authority over State Prek, IEAS.           State Agency with Administrative Authority over State Prek, IEAS.           State Agency with Administrative Authority over State Prek, IEAS.           State Agency with Administrative Authority over State Prek, IEAS.           State Agency with Administrative Authority over State Prek, IEAS.           State Agency with Administrative Authority over State Prek, IEAS.           State Agency with Administrative Authority over State Prek, IEAS.           State Agency with Administrative Authority over State Prek, IEAS.           State Agency with Administrative Authority over State Prek, IEAS.           State Agency with Administrative Authority over State Prek, I			
Concession Strukt Start         Statk Agency with Administrative Authority over State Prefs, LEAA           Datest of Columbia         State Agency with Administrative Authority over State Prefs, Indeviduals Contracted by the State Agency, LEAA           State Agency with Administrative Authority over State Prefs, Indeviduals Contracted by the State Agency, LEAA           State Agency with Administrative Authority over State Prefs, Indeviduals Contracted by the State Agency with Administrative Authority over State Prefs, LEAA           State Agency with Administrative Authority over State Prefs, LEAA. Other           State Agency with Administrative Authority over State Prefs, LEAA. Other           State Agency with Administrative Authority over State Prefs, LEAA. Other           State Agency with Administrative Authority over State Prefs, LEAA.           State Agency with Administrative Authority over State Prefs, LEAA.           State Agency with Administrative Authority over State Prefs, LEAA           State Agency with Administrative Authority over State Prefs, LEAA           State Agency with Administrative Authority over State Prefs, LEAA           State Agency with Administrative Authority over State Prefs, LEAA           State Agency with Administrative Authority over State Prefs, LEAA           State Agency with Administrative Authority over State Prefs, LEAA           State Agency with Administrative Authority over State Prefs, LEAA           Adare         State Agency with Administrative Authority over State Prefs, LEAA			
Salaw Agency with Administrative Authority over State Perk, Individuals Contracted by the State Agency LEAA Torida State Agency with Administrative Authority over State Perk, Individuals Contracted by the State Agency, LEAA State Agency with Administrative Authority over State Perk, Individuals Contracted by the State Agency, LEAA State Agency with Administrative Authority over State Perk, Individuals Contracted by the State Agency LEAA State Agency with Administrative Authority over State Perk, Individuals Contracted by the State Agency State Agency with Administrative Authority over State Perk, Individuals Contracted by the State Agency State Agency with Administrative Authority over State Perk, IEAA State Agency with Administrative Authority over State Perk, IEAA State Agency with Administrative Authority over State Perk, IEAA State Agency with Administrative Authority over State Perk, IEAA Conter State Agency with Administrative Authority over State Perk, IEAA Conter State Agency with Administrative Authority over State Perk, IEAA Conter State Agency with Administrative Authority over State Perk, IEAA State Agency with Administrative Authority over State Perk, IEAA Conter State Agency Conter State Agency with Administrative Authority over State Perk, IEAA Conter State Agency Conter State Agency, UEAA Conter State Agency, With Administrative Authority over State Perk, IEAA Conter State Perk, IEAA Conter State Agency, With Administrative Authority over State Perk, IEAA Conter State Perk, IEA			
Sate a GoLumbia State Agency with Administrative Authority over State Prek, Individuals Contracted by the State Agency, LEA State Agency with Administrative Authority over State Prek, Individuals Contracted by the State Agency Interial State Agency with Administrative Authority over State Prek, Individuals Contracted by the State Agency Interial State Agency with Administrative Authority over State Prek, Individuals Contracted by the State Agency Interial State Agency with Administrative Authority over State Prek, Individuals Contracted by the State Agency Interial State Agency with Administrative Authority over State Prek, Individuals Contracted by the State Agency Interial State Agency with Administrative Authority over State Prek, Individuals Contracted by the State Agency Individuals Contracted by the State Agency (ILAA Contracted by the State Agency with Administrative Authority over State Prek, Individual Contracted by the State Agency (ILAA Contracted			
Date         Not required           State Agency with Administrative Authority over State Prof.         Molecular Contracted by the State Agency. LEAs           State Agency with Administrative Authority over State Prof.         Molecular Contracted by the State Agency.           State Agency with Administrative Authority over State Prof.         LEAs, Other           State Agency with Administrative Authority over State Prof.         LEAs, Other           State Agency with Administrative Authority over State Prof.         LEAs, Other Early Childhood Regoral Training Centers (RTC3)           State Agency with Administrative Authority over State Prof.         LEAs, Other Early Childhood Regoral Training Centers (RTC3)           State Agency with Administrative Authority over State Prof.         LEAs           State Agency with Administrative Authority over State Prof.         LEAs           State Agency with Administrative Authority over State Prof.         LEAs           State Agency with Administrative Authority over State Prof.         LEAs			
State Agency with Administrative Authority over State PreK           State Agency           State Agency           State Agency           State Agency with Administrative Authority over State PreK           State Agency           State Agency with Administrative Authority over State PreK           Advendent State Agency with Administrative Authority over State PreK           Advendent State Agency with Administrative Authority over State PreK           Ad	District of Columbia		
State Agency with Administrative Authority over State Perk           Administrative Aut	lorida		
Implies         Individuals Contracted by the State Agency with Administrative Authority over State PARL, LABA, Other over State Agency with Administrative Authority over State PARL, LABA, Other and State Agency with Administrative Authority over State PARL, LABA, Other State Agency with Administrative Authority over State PARL, LABA, Other State Agency with Administrative Authority over State PARL, LABA, Other State Agency with Administrative Authority over State PARL, LABA, Other State Agency Unclassing State Agency Unclassing Agency Local State Agency Unclassing Agency LaBA, Others Early Childhood Regional Iraining Centrast (RICs)           Consistent ASIA         Individuals Contracted by the State Agency LBAA           Consistent ASIA         Individuals Contracted by the State Agency LBAA           Galaxies AGENCO         Individuals Contracted by the State Agency LBAA           Marine State Agency with Administrative Authority over State PARL, LBAA, Other, Not required"         Marine Administrative Authority over State PARL, LBAA, Other, Not required           Marine Administrative Authority over State PARL, LBAA, Other, State Agency with Administrative Authority over State PARL, LBAA, Marinestatev Authority overe State PARL, LBAA, Marinestatev Authority over State PA	Georgia	State Agency with Administrative Authority over State PreK, Individuals Contracted by the State Agency, LEAs	
State Agency with Administrative Authority over State Perk, LEA, Other           over SWVPP         State Agency with Administrative Authority over State Perk, LEA,           Ganasa Preschool Pilot         State Agency with Administrative Authority over State Perk, Another State Agency           Canasa Preschool Pilot         State Agency, Usiana Department of Education, Individuals Contracted by the Statu Agency, LEA,           Considering Administrative Authority over State Perk, LEA,         State Agency, Usiana Department of Education, Individuals Contracted by the Statu Agency, LEA,           Considering Administrative Authority over State Perk, LEA,         State Agency, UtiA Administrative Authority over State Perk, LEA,           Waine         State Agency, With Administrative Authority over State Perk, LEA,           Waine         State Agency, With Administrative Authority over State Perk, LEA,           Waine         State Agency, With Administrative Authority over State Perk, LEA,           Waineschart LPK         State Agency, With Administrative Authority over State Perk, LEA,           Waineschart LPK         State Agency, With Administrative Authority over State Perk, LEA,           Weinschart Perk, VEA,         State Agency, With Administrative Authority over State Perk, LEA,           Weinschart Perk, VEA,         State Agency, With Administrative Authority over State Perk, LEA,           Weinschart Perk, VEA,         Other         Other           Weinschart Perk, VEA,         Othe	Hawaii	State Agency with Administrative Authority over State PreK	
Sate Agency with Administrative Authority over State Perk, LEAs           Ganasa Phachool Pilot         State Agency with Administrative Authority over State Perk, Another State Agency           Ganasa Phace         LEAs, Not required           Canasa Phace         LEAs, Other Early Childhood Regional Taining Contrast (RCo)           Colisiana Big         Another State Agency: Listiana Department of Education, Individuals Contracted by the State Agency. LEAs           Consistian NSECD         Individuals Contracted by the State Agency. LEAs           Qualisian SECD         Individuals Contracted by the State Agency. LEAs           Valent         State Agency with Administrative Authority over State Perk, LEAs           Valent         State Agency with Administrative Authority over State Perk, LEAs           Valent         LEAs	llinois	Individuals Contracted by the State Agency	
Games Preschool Pilot         State Agency with Administrative Authority over State PerK, Another State Agency           Games PA AR         LEAs, Othor: Early Childhood Regional Taining Centors (RTCs)           cuisiana B(d)         Another State Agency: Lossiana Department of Education, Individuals Contracted by the State Agency. LEAs           dualisana B(d)         Another State Agency: LEAs           dualisana ISCO         Individuals Contracted by the State Agency. LEAs           dualisana ISSCO         State Agency with Administrative Authority over State PreK.           days         State Agency with Administrative Authority over State PreK.           days         UEAs           dasachuests UFK         State Agency with Administrative Authority over State PreK.           dasachuests UFK         State Agency with Administrative Authority over State PreK.           diseout PreK.         FEA (SDD)           diffeed         State Agency with Administrative Authority over State PreK.           diseout PreK.         FEA (SDD)           diffeed         State Agency with Administrative Authority over State PreK.           diseout PreK.         FEA (SDD)           diffeed         State Agency with Administrative Authority over State PreK.           diseout PreV.         Other           diseout PreV.         Other           diseout PreV.         Nothore State Agen	owa Shared Visions	State Agency with Administrative Authority over State PreK, LEAs, Other	
James PA AR         LEAs, Not regured           Lentudy         LEAs, Other: Early Childhood Regional Training Centers (RTCs)           Jouisian B(g)         Another State Agency: Louisian Department of Education, Individuals Contracted by the State Agency. LEAs           Jouisian ISCD         Individuals Contracted by the State Agency. LEAs           Jouisian ASCD         State Agency with Administrative Authority over State Prek, LEAs           Janes PAR         State Agency with Administrative Authority over State Prek, LEAs           Jouisian ASCD         LEAs           Jouisian ASCA         LEAs           Jamesota WKSP         State Agency With Administrative Authority over State Prek, LEAs           Jamesota WKSP         State Agency With Administrative Authority over State Prek, LEAs           Jamesota WKSPA         State Agency With Administrative Auth	owa SWVPP	State Agency with Administrative Authority over State PreK, LEAs	
Cantucky         LEAs, Other: Early Childhood Regional Training Cartists (RTCa)           ouisiana B(g)         Another State Agency: Louisana Department of Education, Individuals Contracted by the State Agency, LEAs           ouisiana NSECD         Individuals Contracted by the State Agency, LEAs           Maine         State Agency with Administrative Authority over State Prek           Mayschusett VK         State Agency with Administrative Authority over State Prek, LEAs           Masschusett VK         State Agency with Administrative Authority over State Prek, LEAs           Masschusett VK         State Agency with Administrative Authority over State Prek, LEAs           Minescoa VPK/SRP         State Agency with Administrative Authority over State Prek, LEAs           Minescoa VPK/SRP         State Agency with Administrative Authority over State Prek, LEAs           Minescoa VPK/SRP         State Agency with Administrative Authority over State Prek, Neas           Missouri PP         Other           Minacoa Prek         Not Preujered in state prek           Montana         Individuals Contracted by the State Agency, LEAs           Missouri PP         Other           Missouri PPA         Other           Missouri PPA         Other           Missouri PPA         Other           Missouri PPA         Other           Monotana State Agency With Administrative Authority o	Kansas Preschool Pilot	State Agency with Administrative Authority over State PreK, Another State Agency	
ouisiana 8(g)       Another State Agency: Louisiana Dopartment of Education, Individuals Contracted by the State Agency, LEAs         ouisiana NSECD       Individuals Contracted by the State Agency, LEAs         daine       State Agency with Administrative Authority over State PreK, LEAs         daine NSECD       Individuals Contracted by the State Agency, LEAs         daine       State Agency with Administrative Authority over State PreK, LEAs         dassachusetts UPK       State Agency with Administrative Authority over State PreK, LEAs         dassachusetts Chapter 70       LEAs         dinnesota VFKSPP       State Agency with Administrative Authority over State PreK, LEAs         dinnesota VFKSPP       State Agency with Administrative Authority over State PreK, LEAs         dinnesota VFKSPP       State Agency with Administrative Authority over State PreK, LEAs         dississippi       State Agency with Administrative Authority over State PreK, LEAs         dississippi       State Agency with Administrative Authority over State PreK, LEAs         dississippi       State Agency With Administrative Authority over State PreK         dissistip       Not required in state preK         dississippi       State Agency With Administrative Authority over State PreK         dissistip       Another State Agency, LEAs         discard       State Agency With Administrative Authority over State PreK <td< td=""><td>Cansas PA AR</td><td>LEAs, Not required</td></td<>	Cansas PA AR	LEAs, Not required	
auisana B(g) Another State Agency: Louisana Department of Education, Individuals Contracted by the State Agency, LEAs ouisiana NSCD Individuals Contracted by the State Agency, LEAs daine State Agency with Administrative Authority over State Prek, LEAs Maryland State Agency with Administrative Authority over State Prek, LEAs dates are appreciated with Administrative Authority over State Prek, LEAs dates are appreciated with Administrative Authority over State Prek, LEAs dates are appreciated with Administrative Authority over State Prek, LEAs dates are appreciated with Administrative Authority over State Prek, LEAs dates are appreciated with Administrative Authority over State Prek, LEAs dates are appreciated with Administrative Authority over State Prek, LEAs dates are appreciated with Administrative Authority over State Prek, LEAs dates are appreciated with Administrative Authority over State Prek, LEAs dates are appreciated with Administrative Authority over State Prek, LEAs difference of WFKSPP State Agency with Administrative Authority over State Prek, LEAs dissusprip dissust Pre-K FF Not required in state pre-K dates State Agency with Administrative Authority over State Prek Leas dates and the Agency DHS for programs in the state QRS, LEAs deve Jeney Albott Another State Agency. DHS for programs in the state QRS, LEAs deve Jeney Albott Another State Agency With Administrative Authority over State Prek LEAs dorth Carolina State Agency with Administrative Authority over State Prek, LEAs deve Mexico State Agency with Administrative Authority over State Prek, LEAs deve Mexico State Agency with Administrative Authority over State Prek, LEAs deve Mexico State Agency with Administrative Authority over State Prek, LEAs dorth Carolina State Agency with Administrative Authority over State Prek, LEAs dorth Carolina State Agency with Administrative Authority over State Prek, LEAs dorth Carolina State Agency with Administrative Authority over State Prek, LEAs deve Mexico LEAs Agency with Administrative Authority over S	Kentucky	LEAs, Other: Early Childhood Regional Training Centers (RTCs)	
ouisiana NSECD Individuals Contracted by the State Agency, LEAs ouisiana NSECD Individuals Contracted by the State Agency, LEAs Contracted by the State Agency, LEAs State Agency with Administrative Authonity over State PreK. KAS, Other, Not required State Agency with Administrative Authonity over State PreK, LEAs State Agency with Administrative Authonity over State PreK, LEAS State Agency with Administrative Authonity over State PreK, LEAS State Agency with Administrative Authonity over State PreK, LEAS State Agency with Administrative Authonity over State PreK, LEAS State Agency with Administrative Authonity over State PreK, LEAS State Agency with Administrative Authonity over State PreK, LEAS State Agency with Administrative Authonity over State PreK, LEAS State Agency with Administrative Authonity over State PreK, LEAS State Agency, LEAS State Agency with Administrative Authonity over State PreK, LEAS State Agency, With Administrative Authority over State PreK, LEAS State Agency, LEAS State Agency, With Administrative Authority over State PreK, LEAS State Agency, LEAS State Agency, With Administrative Authority over State PreK, LEAS State Agency, With Administrative Authority over State PreK, LEAS State Agency, With Administrative Authority over State PreK, LEAS		Another State Agency: Lousiana Department of Education, Individuals Contracted by the State Agency	
ausisman SEECD         Individuals Contracted by the State Agency, LEA           Adaine         State Agency with Administrative Authority over State PreK, LEAS, Other, Not required*           Adainescuts UPK         State Agency with Administrative Authority over State PreK, LEAS           Masschuests Chapter 70         LEAs           Minescate AldSt         LEAs           Minescate NdSt         LEAs           Missexippi         State Agency with Administrative Authority over State PreK           Maontana         Individuals Contracted by the State Agency, LEAs           Morata         State Agency with Administrative Authority over State PreK           Werada         Another State Agency, DHS for programs in the state QRIS, LEAs           New Jersey ECPA         Another State Agency, DHS for programs in the state QRIS, LEAs           New Mexico         State Agency with Administrative		Individuals Contracted by the State Agency, LEAs	
data         State Agency with Administrative Authority over State Prek, LEA, Other, Not required           Maryland         State Agency with Administrative Authority over State Prek, LEA,           Messechusetts UPK         State Agency with Administrative Authority over State Prek, LEA           Messechusetts UPK         State Agency with Administrative Authority over State Prek, LEA           Messechusetts UPK         State Agency with Administrative Authority over State Prek, LEA           Minnesota HdSt         LEAs, Other           Minnesota VPK/SRP         State Agency with Administrative Authority over State Prek, LEA           Missouri PP         Other           Messauri PP         Other           Montana         Individuals Contracted by the State Agency, LEAs           Verada         Individuals Contracted by the State Agency with Administrative Authority over State Prek, LEAs           Verada         Another State Agency, With Administrative Authority over State Prek, LEAs           Verada         Another State Agency, With Administrative Authority over State Prek, LEAs           Verada         Another State Agency, With Administrative Authority over State Prek, LEAs           <			
dayland         State Agency with Administrative Authority over State PreK, LEAs           Massachusetts UPK         State Agency with Administrative Authority over State PreK, LEAs           Massachusetts Chapter 70         LEAs           Ministrative Authority over State PreK, LEAs         Ministrative Authority over State PreK, LEAs           Ministrative Authority over State PreK, LEAs         Ministrative Authority over State PreK, LEAs           Ministrative Authority over State PreK, LEAs         Ministrative Authority over State PreK, LEAs           Ministrative Authority over State PreK, LEAs         Ministrative Authority over State PreK, LEAs           Missouri PP         Other         Other           Missouri PP         Other         Ministrative Authority over State PreK, LEAs           Missouri PP         Other         Other         Missouri Pre-K           Montana         Individuals Contracted by the State Agency, LEAs         Missouri Pre-K           Montana         Individuals Contracted by the State Agency. LEAs         Missouri Pre-K           Montana         Individuals Contracted by the State Agency. LEAs         Missouri Pre-K           Montana         Individuals Contracted by the State Agency. LEAs         Missouri Pre-K           Montana         State Agency with Administrative Authority over State PreK.         LEAs           Meva Jase PreK         Another St		State Agency with Administrative Authority over State PreK	
Aassachusetts UPK         State Agency with Administrative Authority over State PreK, LEAs           Massachusetts Chapter 70         LEAs           Minnesota HdSt         LEAs (ISDs)           Minnesota HdSt         LEAs, Other           Minnesota HdSt         LEAs, Other           Minnesota HdSt         Differ           Mississippi         State Agency with Administrative Authority over State PreK, LEAs           Missouri PP         Other           Missouri PP         Not required in state pre-K           Montana         Individuals Contracted by the State Agency. LEAs           Vebraka         State Agency with Administrative Authority over State PreK           Veada         Individuals Contracted by the State Agency. LEAs           Veada         Individuals Contracted by the State Agency. LEAs           Veada         Another State Agency. DHS for programs in the state ORIS, LEAs           Veav Jersey CPA         Another State Agency. DHS for programs in the state ORIS, LEAs           Veav Mark         State Agency with Administrative Authority over State PreK, LEAs           Veav Mark         State Agency with Administrative Authority over State PreK, LEAs           Veav Mark         State Agency with Administrative Authority over State PreK, LEAs           Vear Mark         State Agency with Administrative Authority over State PreK, LEAs			
Idease       IEAs         Idehigan       IEAs (SDs)         Innesota NFX/SRP       State Agency with Administrative Authority over State PreK, IEAs         Idiasispipi       State Agency with Administrative Authority over State PreK, IEAs         Idiasispipi       State Agency with Administrative Authority over State PreK, IEAs         Idiasispipi       State Agency with Administrative Authority over State PreK, IEAs         Idiasispipi       State Agency with Administrative Authority over State PreK         Identana       Individuals Contracted by the State Agency, IEAs         Version       Another State Agency, IEAs         Version       Another State Agency, With Administrative Authority over State PreK         Version       Another State Agency, UHS for programs in the state QRIS, IEAs         Version       State Agency, With Administrative Authority over State PreK, IEAs         Version       State Agency, With Administrative Authority over State PreK, IEAs         Version       State Agency with Administrative Authority over State PreK, IEAs         Version       State Agency with Administrative Authority over State PreK, Individuals Contracted by the State Agency         Version       State Agency with Administrative Authority over State PreK, Individuals Contracted by the State Agency         Version       State Agency with Administrative Authority over State PreK, Individuals Contracted by the State Agency	· · · · · · · · · · · · · · · · · · ·		
Alchigan       LEAs (SDA)         Linnesota HdSt       LEAs, Other         Linnesota HdSt       LEAs, Other         Linnesota HdSt       LEAs, Other         Linnesota PK/SRP       State Agency with Administrative Authority over State PreK, LEAs         Missioni PP       Other         Missioni PFK FF       Not required in state pre-K         Antana       Individuals Contracted by the State Agency, LEAs         Vestada       State Agency with Administrative Authority over State PreK         Vestada       Individuals Contracted by the State Agency         Vestada       Another State Agency: DHS for programs in the state QRIS, LEAs         Vew Vork       State Agency with Administrative Authority over State PreK, LEAs         Ver Vork       State Agency with Administrative Authority over State PreK, LEAs         Vortholo       State Agency with Administrative Authority over State PreK, LEAs         Vortholo       State Agency with Administrative Authority over State PreK, LEAs         Ver York       State Agency with Administrative Authority over State PreK, LEAs         Vorthor       State Agency with Administrative Authority over			
Alimesota HdSt LEAs, Other Alimesota VPC/SRP State Agency with Administrative Authority over State PreK, ILEAs Mississippi State Agency with Administrative Authority over State PreK, Individuals Contracted by the State Agency, LEAs Alissouri PP Other Alissouri PP Other Alissouri PP Net FF Not required in state preK. Mot required in state preK. Administrative Authority over State PreK Administrative Authority over State PreK Mot and Individuals Contracted by the State Agency, LEAs Metada Individuals Contracted by the State Agency Net well State Agency With Administrative Authority over State PreK Metada Individuals Contracted by the State Agency Net well State Agency DHS for programs in the state ORIS, LEAs Net well State Agency DHS for programs in the state ORIS, LEAs Net well State Agency With Administrative Authority over State PreK, LEAs Net well State Agency with Administrative Authority over State PreK, LEAs Net Mexico State Agency with Administrative Authority over State PreK, LEAs Not Required in state prek Not Required in state prek Not Required in state prek Not Required in state prek Mahoma State Agency with Administrative Authority over State PreK, LEAs Not Required in state prek Not Required in state prek Not Required in state prek Not Required In State Agency With Administrative Authority over State PreK, LEAs Not Required In State Agency With Administrative Authority over State PreK, LEAs Not Required In State Agency With Administrative Authority over State PreK, Morther State Agency Not Report PreK State Agency with Administrative Authority over State PreK, Choter Not required Not reported Not Repory Nith Administrative A	· · · · · · · · · · · · · · · · · · ·		
Alinesota VPK/SRP         State Agency with Administrative Authority over State PreK, IEAs           Mississippi         State Agency with Administrative Authority over State PreK, Individuals Contracted by the State Agency, IEAs           Mississippi         Not required in state pre-K           Montana         Individuals Contracted by the State Agency, IEAs           Versala         State Agency with Administrative Authority over State PreK           New Jersey Abbott         Another State Agency, IEAS           Versala         Individuals Contracted by the State Agency           Versala         Individuals Contracted by the State Agency           Versala         Another State Agency, IEAS           Versala         Another State Agency, With Administrative Authority over State PreK, IEAS           Versala         State Agency with Administrative Authority over State PreK, IEAS           Versala         State Agency with Administrative Authority over State PreK, IEAS           Versala         State Agency with Administrative Authority over State PreK, IEAS           Versala         State Agency with Administrative Authority over State PreK, IEAS           Versala         State Agency with Administrative Authority over State PreK, IEAS <td>· · · · ·</td> <td></td>	· · · · ·		
Attasissippi         State Agency with Administrative Authority over State PreK, Individuals Contracted by the State Agency, LEAs           Missouri PP         Other           Missouri PR-K FF         Not required in state pre-K           Aontana         Individuals Contracted by the State Agency, LEAs           State Agency with Administrative Authority over State PreK         Not required in state pre-K           Aevada         Individuals Contracted by the State Agency.           New Jersey Abbott         Another State Agency: DHS for programs in the state QRIS, LEAs           New Jersey ECPA         Another State Agency: DHS for programs in the state QRIS, LEAs           New Versey ECPA         Another State Agency: DHS for programs in the state QRIS, LEAs           New Versey ECPA         Another State Agency with Administrative Authority over State PreK, LEAs           New Vork         State Agency with Administrative Authority over State PreK, LEAs           Not required in state prek         State Agency with Administrative Authority over State PreK, LEAs           Not required in state prek         State Agency with Administrative Authority over State PreK, LEAs           State Agency with Administrative Authority over State PreK, Individuals Contracted by the State Agency         State Agency with Administrative Authority over State PreK, LEAs           State Agency with Administrative Authority over State PreK, LEAs         State Agency with Administrative Authory over State PreK, LEAs <td></td> <td></td>			
Alissouri PP     Other       Missouri PP-K FF     Not required in state pre-K       Annana     Individuals Contracted by the State Agency, LEAs       Vebraska     State Agency with Administrative Authority over State PreK       Vevada     Individuals Contracted by the State Agency       Vew Jersey Abbott     Another State Agency: DHS for programs in the state CRIS, LEAs       Vew Jersey Abbott     Another State Agency: DHS for programs in the state CRIS, LEAs       Vew Mexico     State Agency: DHS for programs in the state CRIS, LEAs       Vew Mexico     State Agency with Administrative Authority over State PreK, LEAs       Vew Moxico     State Agency with Administrative Authority over State PreK, LEAs       Vork     State Agency with Administrative Authority over State PreK, Nate Agency, LEAs       Vork     State Agency with Administrative Authority over State PreK, Nate Agency       Obtio     State Agency with Administrative Authority over State PreK, LEAs       Drigon Pre-K     State Agency with Administrative Authority over State PreK, LEAs       Drigon Pre-K     State Agency with Administrative Authority over State PreK, LEAs       Drigon Pre-K     State Agency with Administrative Authority over State PreK, Nether       Tergon Preschool Promise     Individuals Contracted by the State Agency       Pernsylvania RTL     Not required in state preK       Pernsylvania KS& SBPK     Not required       Pernsylvania K& &			
Not required in state pre-K           Montana         Individuals Contracted by the State Agency, LEAs           Nebraska         State Agency with Administrative Authority over State PreK           Vevada         Individuals Contracted by the State Agency           New Jersey Abbott         Another State Agency: DHS for programs in the state QRIS, LEAs           New Jersey ECPA         Another State Agency: DHS for programs in the state QRIS, LEAs           New Jersey ELI         Another State Agency: DHS for programs in the state QRIS, LEAs           New Mexico         State Agency with Administrative Authority over State PreK, LEAs           North Carolina         State Agency with Administrative Authority over State PreK, LEAs           North Dakota         Not required in state prek           Dhio         State Agency with Administrative Authority over State PreK, LEAs           North Dakota         Not required in state prek           Dhio         State Agency with Administrative Authority over State PreK, LEAs           Dregon Pre-K         State Agency with Administrative Authority over State PreK, LEAs           Dregon Pre-K         State Agency with Administrative Authority over State PreK, LEAs           Pernsylvania KTL         Not required           Pernsylvania K4 & SBPK         Not required           Pernsylvania K5SAP         State Agency with Administrative Authority over State PreK, CDED			
Advisiona         Individuals Contracted by the State Agency, LEAs           Vebraska         State Agency with Administrative Authority over State Prek           Newada         Individuals Contracted by the State Agency           New Jersey Abbott         Another State Agency: DHS for programs in the state QRIS, LEAs           New Jersey ECPA         Another State Agency: DHS for programs in the state QRIS, LEAs           New Mexico         State Agency with Administrative Authority over State Prek, LEAs           New Mexico         State Agency with Administrative Authority over State Prek, LEAs           North Carolina         State Agency with Administrative Authority over State Prek, LEAs           North Dakota         Not required in state prek           Noto         State Agency with Administrative Authority over State Prek, LEAs           North Dakota         Not required in state prek           Noto         State Agency with Administrative Authority over State Prek, LEAs           Pregon Preschool Promise         Individuals Contracted by the State Agency           Pregon Preschool Promise         Individuals Contracted by the State Agency, LEAs           Not required         State Agency with Administrative Authority over State Prek, Cother           Pennsylvania KTL         Not required           Pennsylvania KA & SBPK         State Agency with Administrative Authority over State Prek <td< td=""><td></td><td></td></td<>			
Vebraska       State Agency with Administrative Authority over State PreK         Vevada       Individuals Contracted by the State Agency         New Jersey Abbott       Another State Agency: DHS for programs in the state QRIS, LEAs         New Jersey ECPA       Another State Agency: DHS for programs in the state QRIS, LEAs         New Mexey ECPA       Another State Agency: DHS for programs in the state QRIS, LEAs         New Mexico       State Agency with Administrative Authority over State PreK, LEAs         New York       State Agency with Administrative Authority over State PreK, LEAs         North Carolina       State Agency with Administrative Authority over State PreK, LEAs         North Carolina       State Agency with Administrative Authority over State PreK, LEAs         North Carolina       State Agency with Administrative Authority over State PreK, LEAs         North Dakota       Not required in state prek         Dhio       State Agency with Administrative Authority over State PreK, LEAs         Dregon Pre-K       State Agency with Administrative Authority over State PreK, LEAs         Prensylvania RTL       Not required         Pennsylvania RTL       Not required         Pennsylvania RK & SBPK       Not required         Pennsylvania RK & SBPK       Not required         State Agency with Administrative Authority over State PreK, LEAs         State Agency with			
Individuals Contracted by the State Agency         Jew Jersey Abbott       Another State Agency: DHS for programs in the state QRIS, LEAs         Jew Jersey ECPA       Another State Agency: DHS for programs in the state QRIS, LEAs         Jew Jersey ELU       Another State Agency: DHS for programs in the state QRIS, LEAs         Jew Mexico       State Agency with Administrative Authority over State Prek, LEAs         Jew York       State Agency with Administrative Authority over State Prek, LEAs         Jorth Carolina       State Agency with Administrative Authority over State Prek, LEAs         Jorth Datota       Not required in state prek         Dhio       State Agency with Administrative Authority over State Prek, LEAs         Jordona       State Agency with Administrative Authority over State Prek, LEAs         Drigon Pre-K       State Agency with Administrative Authority over State Prek, LEAs         Dregon Pre-K       State Agency with Administrative Authority over State Prek, LEAs         Perensylvania RTL       Not required         Vernsylvania RTL       Not required         Vernsylvania KA & SBPK       State Agency with Administrative Authority over State Prek, Other         Vernsylvania KA & SBPK       Not reported         Vennsylvania KA & SBPK       Not required instative Authority over State Prek, LEAs         Vennsylvania RTL       State Agency with Administrative Authority over Sta			
New Jersey Abbott       Another State Agency: DHS for programs in the state QRIS, LEAs         New Jersey ECPA       Another State Agency: DHS for programs in the state QRIS, LEAs         New Mexico       State Agency: WHS for programs in the state QRIS, LEAs         New Mexico       State Agency with Administrative Authority over State PreK, LEAs         North Carolina       State Agency with Administrative Authority over State PreK, LEAs         North Carolina       State Agency with Administrative Authority over State PreK, Another State Agency         Noth Carolina       State Agency with Administrative Authority over State PreK, Another State Agency         Nothon       State Agency with Administrative Authority over State PreK, LEAs         Nothon       State Agency with Administrative Authority over State PreK, LEAs         Dregon Pre-K       State Agency with Administrative Authority over State PreK, LEAs         Dregon Pre-K       State Agency with Administrative Authority over State PreK, Ches         Pennsylvania RTL       Not required         Pennsylvania RTL       Not required         Pennsylvania RTL       Not reported         Pennsylvania RTC       Individuals Contracted by the State Agency, LEAs         Pennsylvania RTC       Individuals Contracted by the State Agency, LEAs         Pennsylvania RTC       Individuals Contracted by the State Agency, with Administrative Authority over State PreK, Ches			
New Jersey ECPA       Another State Agency: DHS for programs in the state QRIS, LEAs         New Jersey ELU       Another State Agency: DHS for programs in the state QRIS, LEAs         New Mexico       State Agency with Administrative Authority over State PreK, LEAs         New York       State Agency with Administrative Authority over State PreK, LEAs         North Carolina       State Agency with Administrative Authority over State PreK, LEAs         North Carolina       State Agency with Administrative Authority over State PreK, LEAs         North Dakota       Not required in state prek         Dhio       State Agency with Administrative Authority over State PreK, LEAs         Oregon Pre-K       State Agency with Administrative Authority over State PreK, LEAs         Dregon Pre-K       State Agency with Administrative Authority over State PreK, LEAs         Pennsylvania RTL       Not required         Pennsylvania HSSAP       State Agency with Administrative Authority over State PreK, Other         Pennsylvania FKC       Individuals Contracted by the State Agency, LEAs         Rhode Island       State Agency with Administrative Authority over State PreK, State PreK         South Carolina       State Agency with Administrative Authority over State PreK, State Agency with Administrative Authority over State PreK <td></td> <td></td>			
New Jersey ELLI       Another State Agency: DHS for programs in the state QRIS, LEAs         New Mexico       State Agency with Administrative Authority over State PreK, LEAs         New York       State Agency with Administrative Authority over State PreK, LEAs         North Carolina       State Agency with Administrative Authority over State PreK, LEAs         North Oatola       Not required in state prek         Dhio       State Agency with Administrative Authority over State PreK, Another State Agency         Dkota       Not required in state prek         Dhio       State Agency with Administrative Authority over State PreK, LEAs         Dregon Pre-K       State Agency with Administrative Authority over State PreK, LEAs         Dregon Pre-K       State Agency with Administrative Authority over State PreK, Nelviduals Contracted by the State Agency         Pennsylvania RTL       Not required         Pennsylvania RTL       Not required         Pennsylvania RTSAP       State Agency with Administrative Authority over State PreK, Other         Pennsylvania PKC       Individuals Contracted by the State Agency, LEAs         State Agency with Administrative Authority over State PreK, First Steps)       State Agency with Administrative Authority over State PreK, IEAs         State Agency with Administrative Authority over State PreK, IEAs       State Agency with Administrative Authority over State PreK         Pennsylvania PKC			
New Mexico         State Agency with Administrative Authority over State PreK, LEAs           State Agency with Administrative Authority over State PreK, LEAs         State Agency with Administrative Authority over State PreK, LEAs           State Agency with Administrative Authority over State PreK, Individuals Contracted by the State Agency, LEAs         Not required in state prek           State Agency with Administrative Authority over State PreK, Another State Agency         State Agency with Administrative Authority over State PreK, LEAs           State Agency with Administrative Authority over State PreK, IEAs         State Agency with Administrative Authority over State PreK, IEAs           Dregon Pre-K         State Agency with Administrative Authority over State PreK, IEAs           Dregon Preschool Promise         Individuals Contracted by the State Agency, LEAs           Pennsylvania RTL         Not required           Vernsylvania RTSAP         State Agency with Administrative Authority over State PreK, Other           Vernsylvania RKC         Individuals Contracted by the State Agency, LEAs           Ibode Island         State Agency with Administrative Authority over State PreK           State Agency with Administrative Authority over State PreK         State Agency with Administrative Authority over State PreK           Icoust Contracted by the State Agency, LEAs         State Agency with Administrative Authority over State PreK           Vernsylvania PKC         Individuals Contracted by the State Agency, LEAs	New Jersey ECPA		
Vew York       State Agency with Administrative Authority over State PreK, LEAs         North Carolina       State Agency with Administrative Authority over State PreK, Individuals Contracted by the State Agency, LEAs         North Carolina       State Agency with Administrative Authority over State PreK, Another State Agency         Dhio       State Agency with Administrative Authority over State PreK, LEAs         Dregon Pre-K       State Agency with Administrative Authority over State PreK, LEAs         Dregon Preschool Promise       Individuals Contracted by the State Agency         Vernsylvania RTL       Not required         Vernsylvania RTSAP       State Agency with Administrative Authority over State PreK, Cther         Vernsylvania RTC       Not required         Vernsylvania RTC       Not required         Vernsylvania RTC       Not required         Vernsylvania RTC       Individuals Contracted by the State Agency, LEAs         Vernsylvania RTC       Individuals Contracted by the State Agency, LEAs         Vernsylvania RTC       Individuals Contracted by the State Agency, LEAs         Vernsylvania RTC       Individuals Contracted by the State Agency, LEAs         Vernsylvania RTC       Individuals Contracted by the State Agency, LEAs         Vernsylvania RYC       Individuals Contracted by the State Agency, LEAs         Viscouth Carolina       State Agency with Administrative Autho	New Jersey ELLI		
North Carolina         State Agency with Administrative Authority over State PreK, Individuals Contracted by the State Agency, LEAs           North Dakota         Not required in state prek           Dhio         State Agency with Administrative Authority over State PreK, Another State Agency           Dklahoma         State Agency with Administrative Authority over State PreK, LEAs           Dregon Pre-K         State Agency with Administrative Authority over State PreK, Individuals Contracted by the State Agency           Dregon Pre-K         State Agency with Administrative Authority over State Agency, LEAs           Prensylvania RTL         Not required           Vernsylvania RTSAP         State Agency with Administrative Authority over State PreK, Other           Pennsylvania RTSAP         State Agency with Administrative Authority over State PreK, Other           Pennsylvania RYSC         Individuals Contracted by the State Agency, LEAs           Pennsylvania PKC         Individuals Contracted by the State PreK, State Agency with Administrative Authority over State PreK           Stouth Carolina         State Agency with Administrative Authority over State PreK, LEAs           Stouth Carolina         State Agency with Administrative Authority over State PreK, LEAs           Stouth Carolina         State Agency with Administrative Authority over State PreK, LEAs           Fermont         State Agency with Administrative Authority over State PreK, LEAs           Vermont	New Mexico	State Agency with Administrative Authority over State PreK, LEAs	
Not required in state prek           Dhio         State Agency with Administrative Authority over State PreK, Another State Agency           Xklahoma         State Agency with Administrative Authority over State PreK, LEAs           Dregon Pre-K         State Agency with Administrative Authority over State PreK, IEAs           Dregon Preschool Promise         Individuals Contracted by the State Agency           Individuals Contracted by the State Agency, LEAs         Individuals Contracted by the State Agency, LEAs           Iennsylvania HSSAP         State Agency with Administrative Authority over State PreK, Other           Iennsylvania HSSAP         State Agency with Administrative Authority over State PreK, Other           Iennsylvania K4 & SBPK         Not reported           Individuals Contracted by the State Agency, LEAs         Individuals Contracted by the State Agency, LEAs           Industrative Authority over State PreK         State Agency with Administrative Authority over State PreK           Industrative Authority over State PreK         State Agency with Administrative Authority over State PreK           Industrative Authority over State PreK         State Agency with Administrative Authority over State PreK           Industrative Authority over State PreK         State Agency with Administrative Authority over State PreK, LEAs           Industrative Authority over State PreK         State Agency with Administrative Authority over State PreK, LEAs           Industre	Jew York	State Agency with Administrative Authority over State PreK, LEAs	
Dhio         State Agency with Administrative Authority over State PreK, Another State Agency           Dklahoma         State Agency with Administrative Authority over State PreK, IEAs           Dregon Pre-K         State Agency with Administrative Authority over State PreK, Individuals Contracted by the State Agency           Dregon Preschool Promise         Individuals Contracted by the State Agency, LEAs           Pennsylvania RTL         Not required           Pennsylvania RSAP         State Agency with Administrative Authority over State PreK, Other           Pennsylvania K4 & SBPK         Not reported           Pennsylvania PKC         Individuals Contracted by the State Agency, LEAs           Hohde Island         State Agency with Administrative Authority over State PreK, Other           Pennsylvania PKC         Individuals Contracted by the State Agency, LEAs           Hohde Island         State Agency with Administrative Authority over State PreK           Gouth Carolina         State Agency with Administrative Authority over State PreK           Fexas         State Agency with Administrative Authority over State PreK (First Steps)           remensee         State Agency with Administrative Authority over State PreK, LEAs           forginia         State Agency with Administrative Authority over State PreK, LEAs           forginia         State Agency with Administrative Authority over State PreK, Vites           Vashington	North Carolina	State Agency with Administrative Authority over State PreK, Individuals Contracted by the State Agency, LEAs	
Oklahoma       State Agency with Administrative Authority over State PreK, LEAs         Oregon Pre-K       State Agency with Administrative Authority over State PreK, Individuals Contracted by the State Agency         Oregon Preschool Promise       Individuals Contracted by the State Agency, LEAs         Idennsylvania RTL       Not required         tennsylvania HSSAP       State Agency with Administrative Authority over State PreK, Other         Vennsylvania K4 & SBPK       Not reported         tennsylvania PKC       Individuals Contracted by the State Agency, LEAs         thode Island       State Agency with Administrative Authority over State PreK         outh Carolina       State Agency with Administrative Authority over State PreK         exas       State Agency with Administrative Authority over State PreK, LEAs, Other (SCDE); State Agency with Administrative Authority over State PreK, LEAs         remessee       State Agency with Administrative Authority over State PreK, LEAs         remott       State Agency with Administrative Authority over State PreK, LEAs         remott       State Agency with Administrative Authority over State PreK, LEAs         remott       State Agency with Administrative Authority over State PreK, LEAs         remott       State Agency with Administrative Authority over State PreK, LEAs         remott       State Agency with Administrative Authority over State PreK, VEAs         remott <t< td=""><td>Jorth Dakota</td><td>Not required in state prek</td></t<>	Jorth Dakota	Not required in state prek	
Dregon Pre-K         State Agency with Administrative Authority over State PreK, Individuals Contracted by the State Agency           Dregon Preschool Promise         Individuals Contracted by the State Agency, LEAs           Vernsylvania RTL         Not required           Vernsylvania HSSAP         State Agency with Administrative Authority over State PreK, Other           Vernsylvania K4 & SBPK         Not reported           Vernsylvania PKC         Individuals Contracted by the State Agency, LEAs           Chode Island         State Agency with Administrative Authority over State PreK           Oregon Preschool Promise         Individuals Contracted by the State Agency, LEAs           Viscontina         State Agency with Administrative Authority over State PreK           Vernott         State Agency with Administrative Authority over State PreK           Oregon Preschool Promise         State Agency with Administrative Authority over State PreK           Visconsina         State Agency with Administrative Authority over State PreK, LEAs           Visconsin HdSt         State Agency with Administrative Authority over State PreK, LEAs           Vernott         State Agency with Administrative Authority over State PreK, LEAs           Vernott         State Agency with Administrative Authority over State PreK, LEAs           Vernott         State Agency with Administrative Authority over State PreK, LEAs           Vermott         S	Dhio	State Agency with Administrative Authority over State PreK, Another State Agency	
Dregon Preschool Promise       Individuals Contracted by the State Agency, LEAs         Vennsylvania RTL       Not required         Vennsylvania HSSAP       State Agency with Administrative Authority over State PreK, Other         Vennsylvania K4 & SBPK       Not reported         Vennsylvania PKC       Individuals Contracted by the State Agency, LEAs         Vennsylvania PKC       Individuals Contracted by the State Agency, LEAs         Vennsylvania PKC       State Agency with Administrative Authority over State PreK         Vennsylvania       State Agency with Administrative Authority over State PreK         Vennsylvania       State Agency with Administrative Authority over State PreK         Vennsylvania       State Agency with Administrative Authority over State PreK         Vennsylvania       State Agency with Administrative Authority over State PreK         Vennsylvania       State Agency with Administrative Authority over State PreK, LEAs         Vennsylvania       State Agency with Administrative Authority over State PreK, LEAs         Vennsylvania       State Agency with Administrative Authority over State PreK, LEAs         Vennott       State Agency with Administrative Authority over State PreK, LEAs         Vennott       State Agency with Administrative Authority over State PreK, LEAs         Vennott       State Agency with Administrative Authority over State PreK, LEAs         Vashingt	Dklahoma	State Agency with Administrative Authority over State PreK, LEAs	
Dregon Preschool Promise       Individuals Contracted by the State Agency, LEAs         Pennsylvania RTL       Not required         Rennsylvania HSSAP       State Agency with Administrative Authority over State PreK, Other         Pennsylvania K4 & SBPK       Not reported         Pennsylvania PKC       Individuals Contracted by the State Agency, LEAs         Rennsylvania PKC       Individuals Contracted by the State Agency, LEAs         Robot Radio       State Agency with Administrative Authority over State PreK         Biouth Carolina       State Agency with Administrative Authority over State PreK (EAs, Other (SCDE); State Agency with Administrative Authority over State PreK, LEAs         Fennessee       State Agency with Administrative Authority over State PreK, LEAs         Fernont       State Agency with Administrative Authority over State PreK, LEAs         Viermont       State Agency with Administrative Authority over State PreK, LEAs         Virginia       State Agency with Administrative Authority over State PreK, LEAs         Visconsin 4K       Another State Agency with Administrative Authority over State PreK         Visconsin HdSt       LEAs	Dregon Pre-K	State Agency with Administrative Authority over State PreK, Individuals Contracted by the State Agency	
Internsylvania RTL       Not required         Itennsylvania HSSAP       State Agency with Administrative Authority over State PreK, Other         Itennsylvania K4 & SBPK       Not reported         Itennsylvania PKC       Individuals Contracted by the State Agency, LEAs         Renoslvania PKC       Individuals Contracted by the State Agency, LEAs         Renoslvania PKC       Individuals Contracted by the State Agency, LEAs         Rode Island       State Agency with Administrative Authority over State PreK         Iouth Carolina       State Agency with Administrative Authority over State PreK, LEAs, Other (SCDE); State Agency with Administrative Authority over State PreK, LEAs         remessee       State Agency with Administrative Authority over State PreK, LEAs         remost       State Agency with Administrative Authority over State PreK, LEAs         remost       State Agency with Administrative Authority over State PreK, LEAs         remost       State Agency with Administrative Authority over State PreK, LEAs         remost       State Agency with Administrative Authority over State PreK, LEAs         remost       State Agency with Administrative Authority over State PreK, LEAs         remost       State Agency with Administrative Authority over State PreK, VEAs         Vashington       State Agency with Administrative Authority over State PreK, UEAs         Visconsin 4K       Another State Agency with Administrati			
Vennsylvania HSSAP       State Agency with Administrative Authority over State PreK, Other         Vennsylvania K4 & SBPK       Not reported         Vennsylvania PKC       Individuals Contracted by the State Agency, LEAs         State Agency with Administrative Authority over State PreK       State Agency with Administrative Authority over State PreK         Stouth Carolina       State Agency with Administrative Authority over State PreK, LEAs, Other (SCDE); State Agency with Administrative Authority over State PreK, LEAs         Fennessee       State Agency with Administrative Authority over State PreK, LEAs         Fernessee       State Agency with Administrative Authority over State PreK, LEAs         Fernessee       State Agency with Administrative Authority over State PreK, LEAs         Fernessee       State Agency with Administrative Authority over State PreK, LEAs         Fernessee       State Agency with Administrative Authority over State PreK, LEAs         Fernessee       State Agency with Administrative Authority over State PreK, LEAs         Fernessee       State Agency with Administrative Authority over State PreK, LEAs         Virginia       State Agency with Administrative Authority over State PreK, LEAs         Visconsin 4K       Another State Agency with Administrative Authority over State PreK, LEAs         Visconsin HdSt       LEAs	*		
Vennsylvania K4 & SBPK       Not reported         Vennsylvania PKC       Individuals Contracted by the State Agency, LEAs         Khode Island       State Agency with Administrative Authority over State PreK         South Carolina       State Agency with Administrative Authority over State PreK (First Steps)         Seenessee       State Agency with Administrative Authority over State PreK, LEAs         Tennessee       State Agency with Administrative Authority over State PreK, LEAs         Tennessee       State Agency with Administrative Authority over State PreK, LEAs         Tennessee       State Agency with Administrative Authority over State PreK, LEAs         Ternessee       State Agency with Administrative Authority over State PreK, LEAs         Ternessee       State Agency with Administrative Authority over State PreK, LEAs         Ternessee       State Agency with Administrative Authority over State PreK, LEAs         Ternessee       State Agency with Administrative Authority over State PreK, LEAs         Ternessee       State Agency with Administrative Authority over State PreK, LEAs         Ternessee       State Agency with Administrative Authority over State PreK, LEAs         Vispinia       State Agency with Administrative Authority over State PreK, UteAs         Visconsin 4K       Another State Agency: Department of Children and Families, LEAs         Visconsin HdSt       LEAs <td>,</td> <td></td>	,		
Individuals Contracted by the State Agency, LEAs         Individuals Contracted by the State PreK, LEAs, Other (SCDE);         State Agency with Administrative Authority over State PreK, LEAs         Individuals Contracted by the State Agency with Administrative Authority over State PreK, LEAs         Individuals Contracted by the State Agency with Administrative Authority over State PreK, LEAs         Immont       State Agency with Administrative Authority over State PreK, LEAs         Iriginia       State Agency with Administrative Authority over State PreK, LEAs         Vashington       State Agency with Administrative Authority over State PreK         Vest Virginia       State Agency with Administrative Authority over State PreK, LEAs         Visconsin 4K       Another State Agency: Department of Children and Families, LEAs         Visconsin HdSt       LEAs			
Abode Island       State Agency with Administrative Authority over State PreK         South Carolina       State Agency with Administrative Authority over State PreK, LEAs, Other (SCDE); State Agency with Administrative Authority over State PreK, LEAs         Fennessee       State Agency with Administrative Authority over State PreK, LEAs         Fexas       State Agency with Administrative Authority over State PreK, LEAs         Vermont       State Agency with Administrative Authority over State PreK, LEAs         Virginia       State Agency with Administrative Authority over State PreK, LEAs         Vashington       State Agency with Administrative Authority over State PreK, Other         Vest Virginia       State Agency with Administrative Authority over State PreK, LEAs         Visconsin 4K       Another State Agency with Administrative Authority over State PreK, LEAs         Visconsin HdSt       LEAs			
State Agency with Administrative Authority over State PreK, LEAs, Other (SCDE);         State Agency with Administrative Authority over State PreK, LEAs         Gennessee       State Agency with Administrative Authority over State PreK, LEAs         State Agency with Administrative Authority over State PreK, LEAs         Gennessee       State Agency with Administrative Authority over State PreK, LEAs         Gennessee       State Agency with Administrative Authority over State PreK, LEAs         Germont       State Agency with Administrative Authority over State PreK, LEAs         Virginia       State Agency with Administrative Authority over State PreK         Vashington       State Agency with Administrative Authority over State PreK, Other         Vest Virginia       State Agency with Administrative Authority over State PreK, LEAs         Visconsin 4K       Another State Agency: Department of Children and Families, LEAs         Visconsin HdSt       LEAs			
ennessee       State Agency with Administrative Authority over State PreK, LEAs         fexas       State Agency with Administrative Authority over State PreK, LEAs         fermont       State Agency with Administrative Authority over State PreK, LEAs         firginia       State Agency with Administrative Authority over State PreK, LEAs         Vashington       State Agency with Administrative Authority over State PreK         Vest Virginia       State Agency with Administrative Authority over State PreK, Other         Visconsin 4K       Another State Agency: Department of Children and Families, LEAs         Visconsin HdSt       LEAs		State Agency with Administrative Authority over State PreK, LEAs, Other (SCDE);	
exas       State Agency with Administrative Authority over State PreK, LEAs         /ermont       State Agency with Administrative Authority over State PreK, LEAs         /irginia       State Agency with Administrative Authority over State PreK         Washington       State Agency with Administrative Authority over State PreK, Other         Vest Virginia       State Agency with Administrative Authority over State PreK, LEAs         Wisconsin 4K       Another State Agency: Department of Children and Families, LEAs         Visconsin HdSt       LEAs			
Vermont       State Agency with Administrative Authority over State PreK, LEAs         Virginia       State Agency with Administrative Authority over State PreK         Vashington       State Agency with Administrative Authority over State PreK, Other         Vest Virginia       State Agency with Administrative Authority over State PreK, LEAs         Visconsin 4K       Another State Agency: Department of Children and Families, LEAs         Visconsin HdSt       LEAs			
Virginia       State Agency with Administrative Authority over State PreK         Washington       State Agency with Administrative Authority over State PreK, Other         West Virginia       State Agency with Administrative Authority over State PreK, LEAs         Wisconsin 4K       Another State Agency: Department of Children and Families, LEAs         Wisconsin HdSt       LEAs			
Washington       State Agency with Administrative Authority over State PreK, Other         West Virginia       State Agency with Administrative Authority over State PreK, LEAs         Wisconsin 4K       Another State Agency: Department of Children and Families, LEAs         Wisconsin HdSt       LEAs			
West Virginia     State Agency with Administrative Authority over State PreK, LEAs       Wisconsin 4K     Another State Agency: Department of Children and Families, LEAs       Wisconsin HdSt     LEAs	/irginia		
Nisconsin 4K     Another State Agency: Department of Children and Families, LEAs       Nisconsin HdSt     LEAs	Washington	- · · ·	
Visconsin HdSt LEAs	Vest Virginia	State Agency with Administrative Authority over State PreK, LEAs	
	Visconsin 4K	Another State Agency: Department of Children and Families, LEAs	
Guam State Agency with Administrative Authority over State PreK, LEAs	Wisconsin HdSt	LEAs	
	Guam	State Agency with Administrative Authority over State PreK, LEAs	

#### WHO PROVIDES OVERSIGHT FOR THE FOLLOWING ACTIVITIES RELATED TO THE STATE PRE-K PROGRAM?

STATE	
	Development of early learning standards
Alabama	State Agency with Administrative Authority over State PreK, Another State Agency: Department of Human Resources (Child Care), and K-12 (Kindergarten); Individuals Contracted by the State Agency; LEAs; Others are involved in drafting and revising (e.g., researchers, teachers, Early Intervention, Special Education, Head Start, program directors, etc.)
Alaska	State Agency with Administrative Authority over State PreK
Arizona	Another State Agency
rkansas	State Agency with Administrative Authority over State PreK
alifornia CSPP	Individuals Contracted by the State Agency
alifornia TK	Individuals Contracted by the State Agency
olorado	State Agency with Administrative Authority over State PreK, Other: Colorado's Early Childhood Leadership Commission
onnecticut CDCC	State Agency with Administrative Authority over State PreK, LEAs
onnecticut SR	State Agency with Administrative Authority over State PreK, LEAs
onnecticut Smart Start	State Agency with Administrative Authority over State PreK, LEAs
elaware	State Agency with Administrative Authority over State PreK
istrict of Columbia	State Agency with Administrative Authority over State PreK, Individuals Contracted by the State Agency
orida	State Agency with Administrative Authority over State PreK
	State Agency with Administrative Authority over State PreK
eorgia 	
awaii	State Agency with Administrative Authority over State PreK, Another State Agency, LEAs, Other: University of Hawaii system faculty
inois	State Agency with Administrative Authority over State PreK
wa Shared Visions	State Agency with Administrative Authority over State PreK, Another State Agency
wa SWVPP	State Agency with Administrative Authority over State PreK, Another State Agency
ansas Preschool Pilot	State Agency with Administrative Authority over State PreK
insas PA AR	State Agency with Administrative Authority over State PreK, LEAs
entucky	State Agency with Administrative Authority over State PreK, Individuals Contracted by the State Agency, LEAs
ouisiana 8(g)	Another State Agency: Lousiana Department of Education
ouisiana LA 4	State Agency with Administrative Authority over State PreK
ouisiana NSECD	State Agency with Administrative Authority over State PreK
aine	State Agency with Administrative Authority over State PreK, Another State Agency, LEAs
aryland	State Agency with Administrative Authority over State PreK
assachusetts UPK	State Agency with Administrative Authority over State PreK, LEAs
assachusetts Chapter 70	State Agency with Administrative Authority over State PreK, LEAs
ichigan	State Agency with Administrative Authority over State PreK
innesota HdSt	State Agency with Administrative Authority over State PreK
linnesota VPK/SRP	State Agency with Administrative Authority over State PreK
	State Agency with Administrative Authority over State PreK
ississippi	
issouri PP	State Agency with Administrative Authority over State PreK
lissouri Pre-K FF	Not required in state pre-K
ontana	State Agency with Administrative Authority over State PreK, LEAs
ebraska	State Agency with Administrative Authority over State PreK
evada	Individuals Contracted by the State Agency
ew Jersey Abbott	State Agency with Administrative Authority over State PreK, Another State Agency: DHS, DCF, DOH
ew Jersey ECPA	
	State Agency with Administrative Authority over State PreK, Another State Agency: DHS, DCF, DOH
ew Jersey LLLI	State Agency with Administrative Authority over State PreK, Another State Agency: DHS, DCF, DOH State Agency with Administrative Authority over State PreK, Another State Agency: DHS, DCF, DOH
ew Mexico	State Agency with Administrative Authority over State PreK, Another State Agency: DHS, DCF, DOH
ew Mexico ew York	State Agency with Administrative Authority over State PreK, Another State Agency: DHS, DCF, DOH State Agency with Administrative Authority over State PreK
ew Mexico ew York orth Carolina	State Agency with Administrative Authority over State PreK, Another State Agency: DHS, DCF, DOH         State Agency with Administrative Authority over State PreK         State Agency with Administrative Authority over State PreK, Another State Agency
ew Mexico ew York orth Carolina orth Dakota	State Agency with Administrative Authority over State PreK, Another State Agency: DHS, DCF, DOH         State Agency with Administrative Authority over State PreK         State Agency with Administrative Authority over State PreK, Another State Agency         State Agency with Administrative Authority over State PreK, Another State Agency         State Agency with Administrative Authority over State PreK, Another State Agency         State Agency with Administrative Authority over State PreK, Another State Agency: Department of Public Instruction
ew Mexico ew York orth Carolina orth Dakota hio	State Agency with Administrative Authority over State PreK, Another State Agency: DHS, DCF, DOH         State Agency with Administrative Authority over State PreK         State Agency with Administrative Authority over State PreK, Another State Agency         State Agency with Administrative Authority over State PreK, Another State Agency         State Agency with Administrative Authority over State PreK, Another State Agency: Department of Public Instruction         NDDPI and NDDHS         State Agency with Administrative Authority over State PreK
ew Mexico ew York orth Carolina orth Dakota hio klahoma	State Agency with Administrative Authority over State PreK, Another State Agency: DHS, DCF, DOH         State Agency with Administrative Authority over State PreK         State Agency with Administrative Authority over State PreK, Another State Agency         State Agency with Administrative Authority over State PreK, Another State Agency         State Agency with Administrative Authority over State PreK, Another State Agency: Department of Public Instruction         NDDPI and NDDHS         State Agency with Administrative Authority over State PreK, Another State Agency         State Agency with Administrative Authority over State PreK, Another State Agency
ew Mexico ew York orth Carolina orth Dakota hio klahoma regon Pre-K	State Agency with Administrative Authority over State PreK, Another State Agency: DHS, DCF, DOH         State Agency with Administrative Authority over State PreK         State Agency with Administrative Authority over State PreK, Another State Agency         State Agency with Administrative Authority over State PreK, Another State Agency         State Agency with Administrative Authority over State PreK, Another State Agency: Department of Public Instruction         NDDPI and NDDHS         State Agency with Administrative Authority over State PreK         State Agency with Administrative Authority over State PreK, Another State Agency         State Agency with Administrative Authority over State PreK, Another State Agency         State Agency with Administrative Authority over State PreK, Another State Agency         State Agency with Administrative Authority over State PreK, Another State Agency
ew Mexico ew York orth Carolina orth Dakota hio klahoma regon Pre-K regon Preschool Promise	State Agency with Administrative Authority over State PreK, Another State Agency: DHS, DCF, DOH         State Agency with Administrative Authority over State PreK         State Agency with Administrative Authority over State PreK, Another State Agency         State Agency with Administrative Authority over State PreK, Another State Agency         State Agency with Administrative Authority over State PreK, Another State Agency: Department of Public Instruction         NDDPI and NDDHS         State Agency with Administrative Authority over State PreK         State Agency with Administrative Authority over State PreK, Another State Agency         State Agency with Administrative Authority over State PreK, State Agency with Administrative Authority over State PreK
ew Mexico ew York orth Carolina orth Dakota hio klahoma regon Pre-K regon Preschool Promise ennsylvania RTL	State Agency with Administrative Authority over State PreK, Another State Agency: DHS, DCF, DOH         State Agency with Administrative Authority over State PreK         State Agency with Administrative Authority over State PreK, Another State Agency         State Agency with Administrative Authority over State PreK, Another State Agency         State Agency with Administrative Authority over State PreK, Another State Agency         State Agency with Administrative Authority over State PreK, Another State Agency: Department of Public Instruction         NDDPI and NDDHS         State Agency with Administrative Authority over State PreK         State Agency with Administrative Authority over State PreK, Another State Agency         State Agency with Administrative Authority over State PreK
ew Mexico ew York orth Carolina orth Dakota hio klahoma regon Pre-K regon Preschool Promise ennsylvania RTL ennsylvania HSSAP	State Agency with Administrative Authority over State PreK, Another State Agency: DHS, DCF, DOH         State Agency with Administrative Authority over State PreK         State Agency with Administrative Authority over State PreK, Another State Agency         State Agency with Administrative Authority over State PreK, Another State Agency         State Agency with Administrative Authority over State PreK, Another State Agency         State Agency with Administrative Authority over State PreK, Another State Agency: Department of Public Instruction         NDDPI and NDDHS         State Agency with Administrative Authority over State PreK         State Agency with Administrative Authority over State PreK, Another State Agency         State Agency with Administrative Authority over State PreK
ew Mexico ew York orth Carolina orth Dakota hio klahoma regon Pre-K regon Preschool Promise ennsylvania RTL ennsylvania HSSAP ennsylvania K4 & SBPK	State Agency with Administrative Authority over State PreK, Another State Agency: DHS, DCF, DOH         State Agency with Administrative Authority over State PreK         State Agency with Administrative Authority over State PreK, Another State Agency         State Agency with Administrative Authority over State PreK, Another State Agency         State Agency with Administrative Authority over State PreK, Another State Agency: Department of Public Instruction         NDDPI and NDDHS         State Agency with Administrative Authority over State PreK, Another State Agency         State Agency with Administrative Authority over State PreK         State Agency with Administrative Authority over State PreK, Another State Agency         State Agency with Administrative Authority over State PreK         State Agency with
ew Mexico ew York orth Carolina orth Dakota hio klahoma regon Pre-K regon Preschool Promise ennsylvania RTL ennsylvania HSSAP ennsylvania K4 & SBPK ennsylvania PKC	State Agency with Administrative Authority over State PreK, Another State Agency: DHS, DCF, DOH         State Agency with Administrative Authority over State PreK         State Agency with Administrative Authority over State PreK, Another State Agency         State Agency with Administrative Authority over State PreK, Another State Agency         State Agency with Administrative Authority over State PreK, Another State Agency: Department of Public Instruction         NDDPI and NDDHS         State Agency with Administrative Authority over State PreK         State Agency with Administrative Authority over State PreK
ew Mexico ew York orth Carolina orth Dakota hio klahoma regon Pre-K regon Preschool Promise ennsylvania RTL ennsylvania HSSAP ennsylvania K4 & SBPK ennsylvania PKC	State Agency with Administrative Authority over State PreK, Another State Agency: DHS, DCF, DOH         State Agency with Administrative Authority over State PreK         State Agency with Administrative Authority over State PreK, Another State Agency         State Agency with Administrative Authority over State PreK, Another State Agency         State Agency with Administrative Authority over State PreK, Another State Agency         State Agency with Administrative Authority over State PreK, Another State Agency: Department of Public Instruction         NDDPI and NDDHS         State Agency with Administrative Authority over State PreK         State Agency with Administrative Author
ew Mexico ew York orth Carolina orth Dakota hio klahoma regon Pre-K regon Preschool Promise ennsylvania RTL ennsylvania HSSAP ennsylvania K4 & SBPK ennsylvania PKC node Island	State Agency with Administrative Authority over State PreK, Another State Agency: DHS, DCF, DOH         State Agency with Administrative Authority over State PreK         State Agency with Administrative Authority over State PreK, Another State Agency         State Agency with Administrative Authority over State PreK, Another State Agency         State Agency with Administrative Authority over State PreK, Another State Agency: Department of Public Instruction         NDDPI and NDDHS         State Agency with Administrative Authority over State PreK         State Agency with Administrative Authority over State PreK
ew Mexico ew York orth Carolina orth Dakota hio klahoma regon Pre-K regon Preschool Promise ennsylvania RTL ennsylvania HSSAP ennsylvania HSSAP ennsylvania HSSAP ennsylvania FKC mode Island outh Carolina	State Agency with Administrative Authority over State PreK, Another State Agency: DHS, DCF, DOH         State Agency with Administrative Authority over State PreK         State Agency with Administrative Authority over State PreK, Another State Agency         State Agency with Administrative Authority over State PreK, Another State Agency         State Agency with Administrative Authority over State PreK, Another State Agency: Department of Public Instruction         NDDPI and NDDHS         State Agency with Administrative Authority over State PreK         State Agency with Administrative Authority over State PreK
ew Mexico ew York orth Carolina orth Dakota hio klahoma regon Pre-K regon Preschool Promise ennsylvania RTL ennsylvania HSSAP ennsylvania HSSAP ennsylvania HSSAP ennsylvania FKC node Island outh Carolina ennessee	State Agency with Administrative Authority over State PreK, Another State Agency: DHS, DCF, DOH         State Agency with Administrative Authority over State PreK         State Agency with Administrative Authority over State PreK, Another State Agency         State Agency with Administrative Authority over State PreK, Another State Agency         State Agency with Administrative Authority over State PreK, Another State Agency: Department of Public Instruction         NDDPI and NDDHS         State Agency with Administrative Authority over State PreK         State Agency with Administrative Authority over State PreK
ew Mexico ew York orth Carolina orth Dakota hio klahoma regon Pre-K regon Preschool Promise ennsylvania RTL ennsylvania HSSAP ennsylvania HSSAP ennsylvania HSSAP ennsylvania FKC node Island outh Carolina ennessee exas	State Agency with Administrative Authority over State PreK, Another State Agency: DHS, DCF, DOH         State Agency with Administrative Authority over State PreK         State Agency with Administrative Authority over State PreK, Another State Agency         State Agency with Administrative Authority over State PreK, Another State Agency         State Agency with Administrative Authority over State PreK, Another State Agency: Department of Public Instruction         NDDPI and NDDHS         State Agency with Administrative Authority over State PreK         State Agency with Administrative Authority over State PreK
ew Mexico ew York orth Carolina orth Dakota hio klahoma regon Pre-K regon Preschool Promise ennsylvania RTL ennsylvania HSSAP ennsylvania HSSAP ennsylvania HSSAP ennsylvania FKC node Island outh Carolina ennessee exas	State Agency with Administrative Authority over State PreK, Another State Agency: DHS, DCF, DOH         State Agency with Administrative Authority over State PreK         State Agency with Administrative Authority over State PreK, Another State Agency         State Agency with Administrative Authority over State PreK, Another State Agency         State Agency with Administrative Authority over State PreK, Another State Agency: Department of Public Instruction         NDDPI and NDDHS         State Agency with Administrative Authority over State PreK         State Agency with Administrative Authority over State PreK
ew Mexico lew York orth Carolina orth Dakota orth Dakota oregon Pre-K oregon Preschool Promise ennsylvania RTL ennsylvania RTL ennsylvania HSSAP ennsylvania K4 & SBPK ennsylvania PKC hode Island outh Carolina ennessee exas ermont	State Agency with Administrative Authority over State PreK, Another State Agency: DHS, DCF, DOH         State Agency with Administrative Authority over State PreK         State Agency with Administrative Authority over State PreK, Another State Agency         State Agency with Administrative Authority over State PreK, Another State Agency         State Agency with Administrative Authority over State PreK, Another State Agency: Department of Public Instruction         NDDPI and NDDHS         State Agency with Administrative Authority over State PreK         State Agency with Administrative Authority over State PreK
lew Mexico lew York lorth Carolina lorth Dakota Dhio Dregon Pre-K Dregon Preschool Promise ennsylvania RTL ennsylvania RTL ennsylvania K4 & SBPK ennsylvania PKC hode Island outh Carolina ennessee exas ermont irginia	State Agency with Administrative Authority over State PreK, Another State Agency: DHS, DCF, DOH         State Agency with Administrative Authority over State PreK         State Agency with Administrative Authority over State PreK, Another State Agency         State Agency with Administrative Authority over State PreK, Another State Agency: Department of Public Instruction         NDDPI and NDDHS         State Agency with Administrative Authority over State PreK
lew Mexico lew York lorth Carolina lorth Dakota Dhio Dregon Pre-K Dregon Preschool Promise ennsylvania RTL ennsylvania RTL ennsylvania K4 & SBPK ennsylvania PKC hode Island outh Carolina ennessee exas ermont irginia Vashington	State Agency with Administrative Authority over State PreK, Another State Agency: DHS, DCF, DOH         State Agency with Administrative Authority over State PreK         State Agency with Administrative Authority over State PreK, Another State Agency         State Agency with Administrative Authority over State PreK, Another State Agency         State Agency with Administrative Authority over State PreK, Another State Agency: Department of Public Instruction         NDDPI and NDDHS         State Agency with Administrative Authority over State PreK         State Agency with Administrative Authority over State PreK
lew Mexico lew York lorth Carolina lorth Dakota Dhio Dregon Pre-K Dregon Preschool Promise lennsylvania RTL ennsylvania HSSAP lennsylvania K4 & SBPK lennsylvania PKC shode Island outh Carolina lennessee lexas lermont firginia Vashington Vest Virginia	State Agency with Administrative Authority over State PreK, Another State Agency: DHS, DCF, DOH         State Agency with Administrative Authority over State PreK         State Agency with Administrative Authority over State PreK, Another State Agency         State Agency with Administrative Authority over State PreK, Another State Agency: Department of Public Instruction         NDDPI and NDDHS         State Agency with Administrative Authority over State PreK, Another State Agency:         State Agency with Administrative Authority over State PreK         State Agency with Administrative Authority over State PreK </td
New Jersey ELLI         New Mexico         New York         North Carolina         North Carolina         Orth Dakota         Dhio         Dklahoma         Dregon Pre-K         Dregon Preschool Promise         Pennsylvania RTL         Pennsylvania K4 & SBPK         Pennsylvania K4 & SBPK         Pennsylvania PKC         Phode Island         Nouth Carolina         reinnessee         rexas         remot         Yirginia         Vashington         Vest Virginia         Visconsin 4K	State Agency with Administrative Authority over State PreK, Another State Agency: DHS, DCF, DOH         State Agency with Administrative Authority over State PreK         State Agency with Administrative Authority over State PreK, Another State Agency         State Agency with Administrative Authority over State PreK, Another State Agency: Department of Public Instruction         NDDPI and NDDHS         State Agency with Administrative Authority over State PreK, Another State Agency         State Agency with Administrative Authority over State PreK         State Agency with Administrative Authority over State PreK

	ACCESS
STATE	For what functions and/or services does the state agency with administrative authority over state pre-K contract out?
Alabama	Program research and evaluation, Development of Learning Standards
Alaska	Hosting of the QRIS for early childhood, as well as coaching and other professional development trainings <sup>4</sup>
Arizona	Administration of Quality First Scholarships, Quality First Assessments, and Quality First Coaching and Incentives <sup>3</sup>
Arkansas	Program evaluation and technical assistance, child assessment PD and technical assistance, professional development, coaching, etc.
California CSPP	Child care licensing <sup>4</sup>
California TK	Development of the California Preschool Learning Foundations <sup>4</sup>
Colorado	None <sup>5</sup>
Connecticut CDCC	ECERS raters <sup>2</sup>
Connecticut SR	ECERS raters <sup>3</sup>
Connecticut Smart Start	ECERS raters <sup>2</sup>
Delaware	Some site-level monitoring; some professional learning; QRIS <sup>2</sup>
District of Columbia	Program Evaluation, Professional Development
Florida	Local services <sup>4</sup>
Georgia	Longitudinal research; financial reviews; professional learning and development courses; IT <sup>5</sup>
Hawaii	None
Illinois	Coaching, professional development, and monitoring for compliance and quality
Iowa Shared Visions	Annual professional learning/development available to all Shared Visions preschool programs
Iowa SWVPP	Program Evaluation, Assessment System
Kansas Preschool Pilot	Annual accountability process⁵
Kansas PA AR	Support to districts addressing special populations <sup>4</sup>
Kentucky	Peer to peer training, consultation, technical assistance and materials to support programs serving special populations <sup>3</sup>
Louisiana 8(g)	Site visits and overall project evaluations for assigned projects and programs <sup>5</sup>
Louisiana LA 4	Assessment, program quality observations, mental health consultation, surveys
Louisiana NSECD	Assessment, program quality observations, mental health consultation, surveys
Maine	Coaching and on-site consultation
Maryland	Curriculum development and maintenance of formative assessments <sup>5</sup>
Massachusetts UPK	None
Massachusetts Chapter 70	None
Michigan	None <sup>6</sup>
Minnesota HdSt	State Head Start is monitored by the federal Office of Head Start and State Child Care licensing
Minnesota VPK/SRP	None
Mississippi	None
Missouri PP	Coaching activities, training opportunities, and ECERS observations <sup>3</sup>
Missouri Pre-K FF	None
Montana	Coaching, the ERS assessment and some data collection
Nebraska	Program evaluations <sup>2</sup>
Nevada	QRIS <sup>4</sup>
New Jersey Abbott	Some training for districts, coaching for master teachers and Preschool Intervention and Referral Teams (PIRT), and classroom quality observations <sup>4</sup>
New Jersey ECPA	Some training for districts, coaching for master teachers and Preschool Intervention and Referral Teams (PIRT), and classroom quality observations <sup>4</sup>
New Jersey ELLI	Some training for districts, coaching for master teachers and Preschool Intervention and Referral Teams (PIRT), and classroom quality observations <sup>4</sup>
New Mexico	Coaching/Consultation, Training, Quality Assurance, Monitoring
New York	None
North Carolina	Program oversight and site-level monitoring
North Dakota	None
Ohio	Licensing inspections and QRIS <sup>2</sup>
Oklahoma	None
Oregon Pre-K	Some monitoring, observations, and technical assistance
Oregon Preschool Promise	Direct preschool program services, site-level monitoring, site level assessments,
Pennsylvania RTL	coaching and other professional learning opportunities; and provider level contract administration <sup>5</sup> None
Pennsylvania HSSAP Pennsylvania K4 & SBPK	Site-level monitoring, coaching None
Pennsylvania PKC Rhode Island	Site-level monitoring, coaching, program evaluation ECERS and CLASS observations and on-site monitoring <sup>3</sup>
South Carolina	Assessments and program evaluation <sup>5</sup>
Tennessee	Assessments and program evaluation <sup>o</sup>
Texas	None
Vermont	
Virginia	PALs-PreK, CLASS observations, professional development planning and supports, and VPI monitoring <sup>4</sup>
Washington	QRIS evaluations (conducted by the University of Washington)
West Virginia	None
Wisconsin 4K	None
Wisconsin HdSt	None
Guam	None

Does the agency overseeing state pre-K engage in any kind of a self-assessment process or evaluate data to measure its efficiency and effectiveness?

STATE	data to measure its efficiency and effectivene	ess? Geographic availability of program
labama	Yes <sup>5</sup>	67 out of 67 counties/parishes (100%) <sup>6</sup>
laska	No	25 out of 54 school districts (46%)
rizona	Yes <sup>4</sup>	24 out of 28 Regional Partnership Councils (86%)⁵
rkansas	No	75 out of 75 counties (100%) <sup>4</sup>
alifornia CSPP	Yes⁵	56 of 58 counties (97%) <sup>6</sup>
alifornia TK	No	58 of 58 counties (100%)
olorado	Yes <sup>6</sup>	175 out of 179 school districts (98%) <sup>7</sup>
onnecticut CDCC	No	48 out of 169 towns/communities (28%) <sup>3</sup>
onnecticut SR	No	67 out of 169 towns/communities (40%) <sup>4</sup>
Connecticut Smart Start	No	24 out of 169 towns/communities (14%) <sup>3</sup>
elaware	Yes <sup>3</sup>	3 out of 3 counties (100%)
istrict of Columbia	No	8 out of 8 wards (100%) <sup>4</sup>
lorida	Yes <sup>5</sup>	67 out of 67 counties (100%)
ieorgia	Yes <sup>6</sup>	159 out of 159 counties (100%)
awaii	Yes⁵	1 out of 1 school district (100%)
inois	Yes <sup>5</sup>	102 out of 102 counties/parishes (100%) <sup>6</sup>
wa Shared Visions	Yes <sup>4</sup>	37 of 99 counties (37%) <sup>5</sup>
wa SWVPP	No	323 out of 330 school districts (98%) <sup>3</sup>
ansas Preschool Pilot	Yes <sup>6</sup>	70 of 286 school districts (24%) <sup>7</sup>
ansas PA AR	Yes⁵	215 of 286 school districts (75%) <sup>6</sup>
entucky	No	173 out of 173 school districts (100%)
puisiana 8(g)	Yes <sup>6</sup>	64 out of 70 school districts (91%)
ouisiana LA 4	No	64 out of 70 school districts (91%) <sup>2</sup>
ouisiana NSECD	No	15 out of 64 counties/parishes (23%) <sup>2</sup>
laine	No	150 out of 196 reporting school administrative units (77%) <sup>2</sup>
laryland	No	24 out of 24 school districts (100%) <sup>6</sup>
lassachusetts UPK	Not reported	56 out of 351 towns/communities (16%) <sup>1</sup>
lassachusetts Chapter 70	Not reported	280 out of 406 school districts (69%) <sup>2</sup>
lichigan	No	82 out of 83 counties (99%) <sup>7</sup>
linnesota HdSt	Yes <sup>4</sup>	87 out of 87 counties/parishes (100%)
1innesota VPK/SRP	Yes <sup>4</sup>	105 out of 340 school districts (31%); 19 out of 188 Charter Schools (10%) <sup>5</sup>
lississippi	No	18 out of 144 school districts (13%) <sup>3</sup>
lissouri PP	No	49 out of 516 school districts (9%) <sup>4</sup>
lissouri Pre-K FF	No	66 out of 516 school districts (13%); 8 out of 39 charter schools (21%)
lontana	Yes <sup>3</sup>	11 out of 56 counties (20%)
lebraska	No	221 out of 245 school districts (90%) <sup>3</sup>
levada	No	10 out of 17 school districts (59%) plus one community-based organization <sup>5</sup>
lew Jersey Abbott	No	112 out of 591 school districts (19%) <sup>5</sup>
ew Jersey ECPA	No	131 out of 591 school districts (22%) <sup>5</sup>
ew Jersey ELLI	No	15 out of 591 school districts (3%)⁵
ew Mexico	Yes <sup>2</sup>	70 out of 89 school districts (79%)
ew York	No	480 out of 677 school districts (71%)
orth Carolina	No	100 out of 100 counties/parishes (100%) <sup>5</sup>
orth Dakota	No	49 out of 178 school districts (28%) <sup>3</sup>
Phio	Yes <sup>3</sup>	370 out of 612 school districts (60%)⁴
klahoma	No	511 out of 512 school districts (99%)
regon Pre-K	No	36 out of 36 counties/parishes (100%)
regon Preschool Promise	No	9 out of 16 Early Learning Hub Regions (56%) <sup>6</sup>
ennsylvania RTL	No	13 out of 500 school districts (3%)
ennsylvania HSSAP	Yes <sup>5</sup>	130 out of 500 school districts (26%)
,		
ennsylvania K4 & SBPK	No Vas <sup>5</sup>	96 out of 500 school districts (19%)
ennsylvania PKC	Yes⁵	474 out of 500 school districts (95%)
node Island	Yes <sup>4</sup>	11 out of 39 communities (28%)
outh Carolina	Yes <sup>6</sup>	81 out of 81 school districts (100%) <sup>7</sup>
ennessee	No	138 out of 142 school districts (97%)
exas	Yes <sup>1</sup>	1,070 out of 1,217 school districts (88%)
ermont	No	359 out of 359 operating districts (100%) <sup>3</sup>
irginia	Yes⁵	123 of 135 school divisions (91%) <sup>6</sup>
/ashington	Yes⁵	37 out of 39 counties (95%) <sup>6</sup>
/est Virginia	No	55 out of 55 counties/parishes (100%)
/isconsin 4K	No	405 out of 411 school districts (99%)
Visconsin HdSt	Yes <sup>2</sup>	39 out of 40 federal Head Start grantees (98%) <sup>3</sup>
	100	

	ACCESS	
STATE	Are districts/counties/parishes/towns in the state required to offer this preschool program?	Total enrollment, Fall 2018
labama	Not required, but funding is awarded on a competitive basis <sup>7</sup>	18,756
laska	Not required, but funding is awarded on a competitive basis	1,304
rizona	Not required, but funds are available to any district/county/town choosing to offer the program <sup>5</sup>	5,410 <sup>6</sup>
rkansas	Not required, but funding is awarded on a competitive basis <sup>5</sup>	20,1866
alifornia CSPP	Not required, but funding is awarded on a competitive basis	140,920
alifornia TK	Required for all <sup>5</sup>	104,6946
olorado	Not required, positions are capped, and funding is awarded on a competitive basis <sup>8</sup>	21,944
onnecticut CDCC	Not required, but funding is awarded on a competitive basis <sup>3</sup>	2,4814
onnecticut SR	Not required, but funds are available to any district/county/town choosing to offer the program	11,876⁵
onnecticut Smart Start	Not required, but funding is awarded on a competitive basis <sup>4</sup>	651⁵
elaware	Not required, but funding is awarded on a competitive basis	8454
istrict of Columbia	Not required, but funds are available to any district/county/town choosing to offer the program <sup>5</sup>	13,763
lorida	Required for some <sup>6</sup>	173,6337
eorgia	Not required, but funding is awarded on a competitive basis	80,4937
awaii	Not required, but funding is awarded on a competitive basis	415
inois	Not required, but funding is awarded on a competitive basis	81,161
wa Shared Visions	Not required, but funding is awarded on a competitive basis	1,2996
wa SWVPP	Not required, but funds are available to any district/county/town choosing to offer the program	26,710
ansas Preschool Pilot	Not required, but funding is awarded on a competitive basis <sup>®</sup>	2,996
ansas PA AR	Not required, but funding is awarded on a competitive basis <sup>7</sup>	8,0647
entucky	Required for all	21,351
puisiana 8(g)	Not required, but funds are available to any district/county/town choosing to offer the program <sup>7</sup>	2,296
puisiana LA 4	Not required, but funds are available to any district/county/town choosing to offer the program <sup>3</sup>	15,313
puisiana NSECD	Not required, but funding is awarded on a competitive basis	1,232
aine	Not required, but funds are available to any district/county/town choosing to offer the program	6,115
laryland	Required for all <sup>7</sup>	32,0628
assachusetts UPK	Not required, but funding is awarded on a competitive basis	6,983
assachusetts Chapter 70	Not required, but funds are available to any district/county/town choosing to offer the program	30,263
lichigan	Not required, but funds are available to any district/county/town choosing to offer the program	37,140
linnesota HdSt	Required for all <sup>5</sup>	1,2026
linnesota VPK/SRP	Not required, but funding is awarded on a competitive basis <sup>6</sup>	7,035
lississippi	Not required, but funding is awarded on a competitive basis	1,9544
lissouri PP	Not required, but funding is awarded on a competitive basis	1,330
lissouri Pre-K FF	Not required, but funds are available to any district/county/town choosing to offer the program	4,458
lontana	Not required, but funding is awarded on a competitive basis	340
ebraska	Not required, but funding is awarded on a competitive basis <sup>4</sup>	13,957
levada	Not required, but funding is awarded on a competitive basis <sup>6</sup>	2,139
ew Jersey Abbott	Required for some <sup>5</sup>	46,419
lew Jersey ECPA	Required for some <sup>6</sup>	5,805
lew Jersey ELLI	Not required, but funding is awarded on a competitive basis	329
ew Mexico	Not required, but funding is awarded on a competitive basis	11,251
ew York	Not required, but funding is awarded on a competitive basis <sup>2</sup>	126,302
orth Carolina	Not required, but funds are available to any district/county/town choosing to offer the program <sup>5</sup>	29,509
orth Dakota	Not required, but funds are available to any district/county/town choosing to offer the program	1,062
hio	Not required, but funding is awarded on a competitive basis	17,8705
klahoma	Not required, but funds are available to any district/county/town choosing to offer the program <sup>3</sup>	42,606
regon Pre-K	Not required, but funds are available to any district county/ town choosing to one the program- Not required, but funding is awarded on a competitive basis	7,829
regon Preschool Promise	Not required, but funding is awarded on a competitive basis	1,531
ennsylvania RTL	Not required, but funds are available to any district/county/town choosing to offer the program	3,533
ennsylvania HSSAP	Not required, but funding is awarded on a competitive basis	7,192
ennsylvania K4 & SBPK	Not required, but funds are available to any district/county/town choosing to offer the program	8,891
ennsylvania PKC	Not required, but fundis are available to any district county town choosing to one the program Not required, but funding is awarded on a competitive basis	25,140
node Island	Not required, but funding is awarded on a competitive basis	1,080
outh Carolina	Required, but funding is awarded on a competitive basis	
	Not required, but funding is awarded on a competitive basis	17,879
ennessee	Required for some <sup>2</sup>	
exas	Required for some <sup>2</sup> Required for all <sup>4</sup>	238,921
ermont		8,962
irginia	Optional for eligible entities <sup>7</sup>	17,657
/ashington	Not required, but funding is awarded on a competitive basis <sup>7</sup>	13,491
/est Virginia	Required for all	13,5344
/isconsin 4K	Not required, but funds are available to any district/county/town choosing to offer the program	51,003 <sup>3</sup>
Visconsin HdSt	Required for some <sup>4</sup>	6155
iuam	Required for some <sup>1</sup>	72

	ACCESS
STATE	Program enrollment by age, Fall 2018
Alabama	18,756 4-year-olds
Alaska	203 3-year-olds; 813 4-year-olds⁵
Arizona	1,986 3-year-olds; 3,424 4-year-olds <sup>6</sup>
Arkansas	820 children under age 3; 7,071 3-year-olds; 12,256 4-year-olds; 39 5-year-olds <sup>6</sup>
California CSPP	582 children under age 3; 57,447 3-year-olds; 82,871 4-year-olds; 20 5-year-olds
California TK	104,694 4-year-olds <sup>6</sup>
Colorado	451 children under age 3; 5,877 3-year-olds; 15,616 4-year-olds
Connecticut CDCC	Age breakdown not available⁴
Connecticut SR	Age breakdown not available <sup>5</sup>
Connecticut Smart Start	Age breakdown not available <sup>5</sup>
Delaware	274 3-year-olds; 604 4-year-olds⁴
District of Columbia	72 children under age 3; 6,360 3-year-olds; 7,237 4-year-olds; 94 5-year-olds
Florida	173,633 4-year-olds <sup>7</sup>
Georgia	80,493 4-year-olds <sup>7</sup>
Hawaii	415 4-year-olds
Illinois	33,598 3-year-olds; 47,360 4-year-olds; 203 5-year-olds
Iowa Shared Visions	568 3-year-olds; 726 4-year-olds; 5 5-year-olds
Iowa SWVPP	676 3-year-olds; 25,802 4-year-olds; 232 5-year-olds <sup>4</sup>
Kansas Preschool Pilot	897 3-year-olds; 2,047 4-year-olds <sup>9</sup>
Kansas PA AR	8,064 4-year-olds <sup>7</sup>
Kentucky	4,854 3-year-olds; 16,497 4-year-olds
Louisiana 8(g)	2,296 4-year-olds
Louisiana LA 4	15,313 4-year-olds
Louisiana NSECD	1,232 4-year-olds
Maine	5,805 4-year-olds; 310 5-year-olds
Maryland	139 children under age 3; 4,000 3-year-olds; 27,780 4-year-olds; 143 5-year-olds
Massachusetts UPK	227 children under age 3; 2,133 3-year-olds; 2,982 4-year-olds; 1,641 5-year-olds
Massachusetts Chapter 70	9,658 3-year-olds; 18,660 4-year-olds; 1,945 5-year-olds
Michigan	37,140 4-year-olds
Minnesota HdSt	Age breakdown not available
Minnesota VPK/SRP	7,035 4-year-olds
Mississippi	1,954 4-year-olds <sup>4</sup>
Missouri PP	384 3-year-olds; 946 4-year-olds
Missouri Pre-K FF	713 3-year-olds; 3,680 4-year-olds; 65 5-year-olds
Montana	1 child under age 3; 2 3-year-olds; 269 4-year-olds; 67 5-year-olds⁴
Nebraska	629 children under age 3; 4,201 3-year-olds; 9,057 4-year-olds; 70 5-year-olds
Nevada	2,139 4-year-olds
New Jersey Abbott	20,446 3-year-olds; 25,973 4-year-olds
New Jersey ECPA	796 3-year-olds; 5,009 4-year-olds
New Jersey ELLI	90 3-year-olds; 239 4-year-olds <sup>6</sup>
New Mexico	1,264 3-year-olds; 9,987 4-year-olds
New York	4,692 3-year-olds; 121,610 4-year-olds
North Carolina	29,509 4-year-olds
North Dakota	1,062 4-year-olds <sup>4</sup>
Ohio	1,779 3-year-olds; 16,091 4-year-olds⁵
Oklahoma	1,567 3-year-olds; 40,625 4-year-olds; 414 5-year-olds <sup>4</sup>
Oregon Pre-K	3,210 3-year-olds; 4,619 4-year-olds
Oregon Preschool Promise	383 3-year-olds; 1,148 4-year-olds
Pennsylvania RTL	Age breakdown not available
Pennsylvania HSSAP	228 children under age 3; 2,502 3-year-olds; 4,043 4-year-olds; 419 5-year-olds
Pennsylvania K4 & SBPK	Age breakdown not available
Pennsylvania PKC	182 children under age 3; 8,467 3-year-olds; 15,555 4-year-olds; 936 5-year-olds
Rhode Island	1,080 4-year-olds
South Carolina	284 3-year-olds; 28,137 4-year-olds; 201 5-year-olds
Tennessee	67 3-year-olds; 17,812 4-year-olds <sup>3</sup>
Texas	35,271 3-year-olds; 203,650 4-year-olds
Vermont	3,830 3-year-olds; 4,818 4-year-olds; 159 5-year-olds <sup>5</sup>
Virginia	3,630 3-year-oids; 4,616 4-year-oids; 159 5-year-oids" 17,657 4-year-oids
	5,059 3-year-olds
Washington West Virginia	257 children under age 3; 1,150 3-year-olds; 11,913 4-year-olds; 214 5-year-olds <sup>4</sup>
Wisconsin 4K	Age breakdown not available
	*
Wisconsin HdSt	Age breakdown not available <sup>5</sup>
Guam	72 4-year-olds

	ACCESS
STATE	Enrollment (new seats) in state preschool funded by a 2014 Preschool Development Grant
Alabama	State had 2014 PDG funding but did not use it in 2018-2019
Alaska	State did not have 2014 PDG funding
Arizona	State used 2014 PDG funding, no new seats in state-funded preschool <sup>7</sup>
Arkansas	State used 2014 PDG funding, no new seats in state-funded preschool <sup>7</sup>
California CSPP	State did not have 2014 PDG funding
California TK	State did not have 2014 PDG funding
Colorado	State did not have 2014 PDG funding
Connecticut CDCC	State used 2014 PDG funding, no new seats in state-funded preschool
Connecticut SR	State used 2014 PDG funding, no new seats in state-funded preschool State used 2014 PDG funding, no new seats in state-funded preschool
Connecticut Smart Start	State used 2014 PDG funding, no new seats in state-funded preschool State used 2014 PDG funding, no new seats in state-funded preschool
Delaware	State did not have 2014 PDG funding
District of Columbia	State did not have 2014 PDG funding
Florida	State did not have 2014 FDG funding
-	•
Georgia	State did not have 2014 PDG funding
Hawaii	State used 2014 PDG funding, no new seats in state-funded preschool <sup>6</sup>
Illinois	2,348 children
Iowa Shared Visions	State did not have 2014 PDG funding
Iowa SWVPP	State did not have 2014 PDG funding
Kansas Preschool Pilot	State did not have 2014 PDG funding
Kansas PA AR	State did not have 2014 PDG funding
Kentucky	State did not have 2014 PDG funding
Louisiana 8(g)	State used 2014 PDG funding, no new seats in state-funded preschool <sup>8</sup>
Louisiana LA 4	State used 2014 PDG funding, no new seats in state-funded preschool <sup>4</sup>
Louisiana NSECD	State used 2014 PDG funding, no new seats in state-funded preschool <sup>3</sup>
Maine	State used 2014 PDG funding, no new seats in state-funded preschool
Maryland	1,509 children
Massachusetts UPK	State used 2014 PDG funding, no new seats in state-funded preschool
Massachusetts Chapter 70	State used 2014 PDG funding, no new seats in state-funded preschool
Michigan	State did not have 2014 PDG funding
Minnesota HdSt	State did not have 2014 PDG funding
Minnesota VPK/SRP	State did not have 2014 PDG funding
Mississippi	State did not have 2014 PDG funding
Missouri PP	State did not have 2014 PDG funding
Missouri Pre-K FF	State did not have 2014 PDG funding
Montana	State used 2014 PDG funding, no new seats in state-funded preschool
Nebraska	State did not have 2014 PDG funding
Nevada	State used 2014 PDG funding, no new seats in state-funded preschool <sup>7</sup>
New Jersey Abbott	1,295 children across NJ's three programs
New Jersey ECPA	1,295 children across NJ's three programs
New Jersey ELLI	1,295 children across NJ's three programs
New Mexico	State did not have 2014 PDG funding
	5
New York	2,465 children
North Carolina	State did not have 2014 PDG funding
North Dakota	State did not have 2014 PDG funding
Ohio	State did not have 2014 PDG funding
Oklahoma	State did not have 2014 PDG funding
Oregon Pre-K	State did not have 2014 PDG funding
Oregon Preschool Promise	State did not have 2014 PDG funding
Pennsylvania RTL	State did not have 2014 PDG funding
Pennsylvania HSSAP	State did not have 2014 PDG funding
Pennsylvania K4 & SBPK	State did not have 2014 PDG funding
Pennsylvania PKC	State did not have 2014 PDG funding
Rhode Island	State used 2014 PDG funding, no new seats in state-funded preschool <sup>5</sup>
South Carolina	State did not have 2014 PDG funding
Tennessee	State used 2014 PDG funding, no new seats in state-funded preschool
Texas	State did not have 2014 PDG funding
Vermont	State used 2014 PDG funding, no new seats in state-funded preschool
Virginia	State used 2014 PDG funding, no new seats in state-funded preschool <sup>®</sup>
Washington	State did not have 2014 PDG funding
West Virginia	State did not have 2014 PDG funding
Wisconsin 4K	State did not have 2014 PDG funding
Wisconsin HdSt	State did not have 2014 FDG funding
Guam	State did not have 2014 PDG funding

	ACCESS	
STATE	Enrollment (enhanced seats) in state preschool funded by a 2014 Preschool Development Grant	Does the State have plans to sustain PDG enrollment?
Alabama	State had 2014 PDG funding but did not use it in 2018-2019	Yes <sup>8</sup>
Alaska	State did not have 2014 PDG funding	NA
Arizona	State used 2014 PDG funding, no enhanced seats in state-funded preschool	The state is working on a plan
Arkansas	1.464 children	The state is working on a plan
California CSPP	State did not have 2014 PDG funding	NA
	3	
California TK	State did not have 2014 PDG funding	NA
Colorado	State did not have 2014 PDG funding	NA
Connecticut CDCC	State used 2014 PDG funding, no enhanced seats in state-funded preschool	Yes
Connecticut SR	740 children	Yes <sup>6</sup>
Connecticut Smart Start	State used 2014 PDG funding, no enhanced seats in state-funded preschool	Yes
Delaware	State did not have 2014 PDG funding	NA
District of Columbia	State did not have 2014 PDG funding	NA
Florida	State did not have 2014 PDG funding	NA
Georgia	State did not have 2014 PDG funding	NA
Hawaii	State used 2014 PDG funding, no enhanced seats in state-funded preschool	Yes <sup>7</sup>
Illinois	1,869 children	Yes <sup>7</sup>
Iowa Shared Visions	State did not have 2014 PDG funding	NA
Iowa SWVPP	State did not have 2014 PDG funding	NA
Kansas Preschool Pilot	State did not have 2014 PDG funding	NA
Kansas PA AR	State did not have 2014 PDG funding	NA
	State did not have 2014 FDG funding	NA
Kentucky	5	
Louisiana 8(g)	State used 2014 PDG funding, no enhanced seats in state-funded preschool <sup>8</sup>	The state is working on a plan
Louisiana LA 4	State used 2014 PDG funding, no enhanced seats in state-funded preschool <sup>4</sup>	The state is working on a plan
Louisiana NSECD	State used 2014 PDG funding, no enhanced seats in state-funded preschool <sup>3</sup>	The state is working on a plan
Maine	434 children	Yes <sup>3</sup>
Maryland	2,976 children	Yes <sup>9</sup>
Massachusetts UPK	State used 2014 PDG funding, no enhanced seats in state-funded preschool	Yes <sup>2</sup>
Massachusetts Chapter 70	State used 2014 PDG funding, no enhanced seats in state-funded preschool	Yes <sup>3</sup>
Michigan	State did not have 2014 PDG funding	NA
Minnesota HdSt	State did not have 2014 PDG funding	NA
Minnesota VPK/SRP	State did not have 2014 PDG funding	NA
Mississippi	State did not have 2014 PDG funding	NA
Missouri PP	State did not have 2014 PDG funding	NA
Missouri Pre-K FF	State did not have 2014 PDG funding	NA
Montana	State used 2014 PDG funding, no enhanced seats in state-funded preschool	No
Nebraska	State discu 2014 1 DG funding, no chinaneed seats in state-funded presented	NA
Nevada	2,139 children <sup>7</sup>	Yes <sup>8</sup>
	r r	
New Jersey Abbott	692 children across NJ's three programs	Yes <sup>6</sup>
New Jersey ECPA	692 children across NJ's three programs	Yes/
New Jersey ELLI	692 children across NJ's three programs	Yes <sup>7</sup>
New Mexico	State did not have 2014 PDG funding	NA
New York	State used 2014 PDG funding, no enhanced seats in state-funded preschool	Yes <sup>3</sup>
North Carolina	State did not have 2014 PDG funding	NA
North Dakota	State did not have 2014 PDG funding	NA
Ohio	State did not have 2014 PDG funding	NA
Oklahoma	State did not have 2014 PDG funding	NA
Oregon Pre-K	State did not have 2014 PDG funding	NA
Oregon Preschool Promise	State did not have 2014 PDG funding	NA
Pennsylvania RTL	State did not have 2014 PDG funding	NA
Pennsylvania HSSAP	State did not have 2014 PDG funding	NA
Pennsylvania K4 & SBPK		NA
	State did not have 2014 PDG funding	NA
Pennsylvania PKC	State did not have 2014 PDG funding	
Rhode Island	State used 2014 PDG funding, no enhanced seats in state-funded preschool <sup>5</sup>	Yes <sup>6</sup>
South Carolina	State did not have 2014 PDG funding	The state is working on a plan
Tennessee	2,733 children	The state is working on a plan
Texas	State did not have 2014 PDG funding	NA
Vermont	496 children	Yes <sup>6</sup>
Virginia	2,285 children <sup>8</sup>	Yes <sup>9</sup>
Washington	State did not have 2014 PDG funding	NA
West Virginia	State did not have 2014 PDG funding	NA
Wisconsin 4K	State did not have 2014 PDG funding	NA
Wisconsin HdSt	State did not have 2014 PDG funding	NA
	*	
Guam	State did not have 2014 PDG funding	NA

	ACCESS
STATE	Special education enrollment in state-funded preschool
Alabama	675 4-year-olds <sup>9</sup>
Alaska	Data not available
Arizona	156 children (60 3-year-olds; 79 4-year-olds; 17 5-year-olds) <sup>8</sup>
Arkansas	1,694 children (34 children under age 3; 476 3-year-olds; 1,181 4-year-olds; 3 5-year-olds) <sup>8</sup>
California CSPP	3,870 children (6 children under age 3; 1,485 3-year-olds; 2,379 4-year-olds) <sup>7</sup>
California TK	10,228 4-year-olds <sup>6</sup>
Colorado	776 children (176 3-year-olds; 600 4-year-olds) <sup>9</sup>
Connecticut CDCC	Data not available
Connecticut SR	1,082 children
Connecticut Smart Start	129 children
Delaware	107 3- and 4-year olds
District of Columbia	1,537 children (17 children under age 3; 626 3-year-olds; 858 4-year-olds; 36 5-year-olds)
Florida	Data not available <sup>8</sup>
Georgia	3,078 4-year-olds <sup>8</sup>
Hawaii	13 4-year-olds
Illinois	15,035 children (7,675 3-year-olds; 7,239 4-year-olds; 121 5-year-olds)
Iowa Shared Visions	172 children (89 3-year-olds; 83 4-year-olds) <sup>7</sup>
Iowa SWVPP	1,475 children (348 3-year-olds; 1,065 4-year-olds; 62 5-year-olds) <sup>4</sup>
Kansas Preschool Pilot	Data not available <sup>10</sup>
Kansas PA AR	Data not available <sup>8</sup>
Kentucky	11,090 children (4,854 3-year-olds; 6,236 4-year-olds)
Louisiana 8(g)	Data not available
Louisiana LA 4	Data not available
Louisiana NSECD	Children who receive special education services may attend state preschool classrooms, but are not counted in state preschool enrollment
Maine	833 4- and 5-year-olds
Maryland	Data not available <sup>10</sup>
Massachusetts UPK	712 children (17 children under 3; 209 3-year-olds; 311 4-year-olds; 175 5-year-olds)
Massachusetts Chapter 70	10,070 children (3,783 3-year-olds; 5,616 4-year-olds; 671 5-year-olds)
Michigan	4,029 4-year-olds
Minnesota HdSt	Data not available
Minnesota VPK/SRP	Children who receive special education services may attend state preschool classrooms, but are not counted in state preschool enrollment
Mississippi	160 4-year-olds <sup>4</sup>
Missouri PP	145 children (49 3-year-olds; 96 4-year-olds)
Missouri Pre-K FF	519 children (106 3-year-olds; 402 4-year-olds; 11 5-year-olds)
Montana	Data not available
Nebraska	3,828 children (348 children under age 3; 1,346 3-year-olds; 2,065 4-year-olds; 69 5-year-olds)
Nevada	400 4-year-olds <sup>9</sup>
New Jersey Abbott	Children who receive special education services may attend state preschool classrooms, but are not counted in state preschool enrollment
New Jersey ECPA	Children who receive special education services may attend state preschool classrooms, but are not counted in state preschool enrollment
New Jersey ELLI	Children who receive special education services may attend state preschool classrooms, but are not counted in state preschool enrollment
New Mexico	882 children (8 3-year-olds; 874 4-year-olds)
New York	14,849 3- and 4-year-olds
North Carolina	1,682 4-year-olds
North Dakota	Data not available
Ohio	1,907 children (224 3-year-olds; 1,683 4-year-olds)
Oklahoma	3,201 4-year-olds; Data not available: 3-year-olds <sup>5</sup>
Oregon Pre-K	1,718 children (707 3-year-olds; 1,011 4-year-olds)
Oregon Preschool Promise	370 children (81 3-year-olds; 289 4-year-olds)
Pennsylvania RTL	Children who receive special education services may attend state preschool classrooms, but are not counted in state preschool enrollment
Pennsylvania HSSAP	313 children (10 children under 3; 76 3-year-olds; 220 4-year-olds; 7 5-year-olds)
Pennsylvania K4 & SBPK	Data not available
Pennsylvania PKC	1,249 children (10 children under 3; 389 3-year-olds; 811 4-year-olds; 39 5-year-olds)
Rhode Island	125 4-year-olds
South Carolina	3,463 children (159 3-year-olds; 3,246 4-year-olds; 58 5-year-olds)
Tennessee	1,667 4-year-olds
Texas	Data not available
10,403	1,506 children (605 3-year-olds; 780 4-year-olds; 54 5-year-olds) <sup>7</sup>
Vermont	
Vermont Virginia	1 790 4-year-olds
Virginia	1,790 4-year-olds 1 609 children (592 3-year-olds: 1 017 4-year-olds)
Virginia Washington	1,609 children (592 3-year-olds; 1,017 4-year-olds)
Virginia Washington West Virginia	1,609 children (592 3-year-olds; 1,017 4-year-olds) 2,772 children (257 children under 3; 1,150 3-year-olds; 1,257 4-year-olds; 108 5-year-olds) <sup>4</sup>
Virginia Washington West Virginia Wisconsin 4K	1,609 children (592 3-year-olds; 1,017 4-year-olds) 2,772 children (257 children under 3; 1,150 3-year-olds; 1,257 4-year-olds; 108 5-year-olds) <sup>4</sup> 5,668 children
Virginia Washington West Virginia	1,609 children (592 3-year-olds; 1,017 4-year-olds) 2,772 children (257 children under 3; 1,150 3-year-olds; 1,257 4-year-olds; 108 5-year-olds) <sup>4</sup>

STATE	Are children enrolled in both Head Start and state-funded preschool?		
Alabama	Children are enrolled in both state-funded preschool and Head Start in one program using blended funds		
Alaska	Children are enrolled in both state-funded preschool and Head Start in one program using blended funds; Children are enrolled in part-day state-funded preschool and part-day Head Start; Children attend state-funded preschool and use Head Start for wrap around services; Children attend state-funded preschool and Head Start in other ways <sup>6</sup>		
Arizona	Unknown <sup>°</sup>		
Arkansas	Unknown <sup>o</sup>		
California CSPP	Children are enrolled in both state-funded preschool and Head Start in one program using blended funds; Children are enrolled in part-day state-funded preschool and use Head Start for wrap around services <sup>8</sup>		
California TK	Unknown		
Colorado	Children are enrolled in both state-funded preschool and Head Start in one program using blended funds; Children are enrolled in part-day state-funded preschool and part-day Head Start; Children attend state-funded preschool and use Head Start for wrap around services <sup>10</sup>		
Connecticut CDCC	Children are enrolled in part-day state-funded preschool and part-day Head Start		
Connecticut SR	Children attend Head Start and use School Readiness as a wrap around service		
Connecticut Smart Start	No dual enrollment		
Delaware	Unknown <sup>5</sup>		
District of Columbia	Children are enrolled in both state-funded preschool and Head Start in one program using blended funds		
Florida	Children are enrolled in part-day state-funded preschool and part-day Head Start		
Georgia	Children are enrolled in both state-funded preschool and Head Start in one program using blended funds		
Hawaii	No dual enrollment		
Illinois	Children are enrolled in both state-funded preschool and Head Start in one program using blended funds; Children are enrolled in part-day state-funded preschool and use Head Start for wrap around services <sup>8</sup>		
Iowa Shared Visions	Children are enrolled in part-day state-funded preschool and part-day Head Start; Children attend state-funded preschool and use Head Start for wrap around services; Some awarded grantees are Head Start programs and funds are used to offer and extended day of care/services <sup>8</sup>		
Iowa SWVPP	Children are enrolled in both state-funded preschool and Head Start in one program using blended funds; Children are enrolled in part-day state-funded preschool and part-day Head Start <sup>5</sup>		
Kansas Preschool Pilot	Children are enrolled in both state-funded preschool and Head Start in one program using blended funds; Children are enrolled in part-day state-funded preschool and part-day Head Start; Children attend state-funded preschool and use Head Start for wrap around services <sup>11</sup>		
Kansas PA AR	Children are enrolled in both state-funded preschool and Head Start in one program using blended funds; Children are enrolled in part-day state-funded preschool and use Head Start for wrap around services?		
Kentucky	Children are enrolled in both state-funded preschool and Head Start in one program using blended funds <sup>4</sup>		
Louisiana 8(g)	No dual enrollment		
Louisiana LA 4	No dual enrollment		
Louisiana NSECD	No dual enrollment		
Maine	Children are enrolled in both state-funded preschool and Head Start in one program using blended funds; Children are enrolled in part-day state-funded preschool and use Head Start for wrap around services <sup>4</sup>		
Maryland	Children are enrolled in both state-funded preschool and Head Start in one program using blended funds; Children are enrolled in part-day state-funded preschool and part-day Head Start; Children attend state-funded preschool and use Head Start for wrap around services <sup>11</sup>		
Massachusetts UPK	Children are enrolled in both state-funded preschool and Head Start in one program using blended funds; Some of the UPK grantees are also Head Start Programs		
Massachusetts Chapter 70	Unknown		
Michigan	Children are enrolled in both state-funded preschool and Head Start in one program using blended funds (GSRP/Head Start Blend) <sup>8</sup>		
Minnesota HdSt	This state-funded preschool program is Head Start		
Minnesota VPK/SRP	VPK programs are encouraged to blend funds to deliver full-day preschool programming <sup>7</sup>		
Mississippi	All of the ELCs have Head Start partners <sup>5</sup>		
Missouri PP	Unknown		
Missouri Pre-K FF	Children are enrolled in both state-funded preschool and Head Start in one program using blended funds; Children attend state-funded preschool and Head Start in other ways		
Montana	One Head Start grantee was selected to participate in Montana STARS <sup>5</sup>		
Nebraska	Children are enrolled in both state-funded preschool and Head Start in one program using blended funds		

STATE	Are children enrolled in both Head Start and state-funded preschool?		
Nevada	No dual enrollment		
New Jersey Abbott	Children are enrolled in both state-funded preschool and Head Start in one program using blended funds		
New Jersey ECPA	Children are enrolled in both state-funded preschool and Head Start in one program using blended funds		
New Jersey ELLI	Children are enrolled in both state-funded preschool and Head Start in one program using blended funds <sup>8</sup>		
New Mexico	Children are enrolled in part-day state-funded preschool and part-day Head Start <sup>3</sup>		
New York	Children are enrolled in both state-funded preschool and Head Start in one program using blended funds; Children are enrolled in part-day state-funded preschool and part-day Head Start; Children attend state-funded preschool and use Head Start for wrap around services		
North Carolina	Children are enrolled in both state-funded preschool and Head Start in one program using blended funds		
North Dakota	State funding may be used to serve children in Head Start locations only if the funding is going to support children who are not already funded by Head Start <sup>5</sup>		
Ohio	Unknown		
Oklahoma	Children are enrolled in both state-funded preschool and Head Start in one program using blended funds <sup>6</sup>		
Oregon Pre-K	No dual enrollment		
Oregon Preschool Promise	No dual enrollment <sup>7</sup>		
Pennsylvania RTL	Unknown		
Pennsylvania HSSAP	Unknown		
Pennsylvania K4 & SBPK	Unknown		
Pennsylvania PKC	Child enrolled in state-funded PreK might also be enrolled in Head Start as long as the hours of instruction do not overlap		
Rhode Island	No dual enrollment		
South Carolina	No dual enrollment <sup>9</sup>		
Tennessee	Children are enrolled in both state-funded preschool and Head Start in one program using blended funds; Children attend state-funded preschool and use Head Start for wrap around services		
Texas	Children are enrolled in both state-funded preschool and Head Start in one program using blended funds; Children are enrolled in part-day state-funded preschool and part-day Head Start; Children attend state-funded preschool and use Head Start for wrap around services <sup>3</sup>		
Vermont	Children are enrolled in both state-funded preschool and Head Start in one program using blended funds		
Virginia	No dual enrollment		
Washington	No dual enrollment <sup>8</sup>		
West Virginia	Children are enrolled in both state-funded preschool and Head Start in one program using blended funds		
Wisconsin 4K	Children are enrolled in both state-funded preschool and Head Start in one program using blended funds; Children are enrolled in part-day state-funded preschool and part-day Head Start; Children attend state-funded preschool and use Head Start for wrap around services <sup>4</sup>		
Wisconsin HdSt	Children are enrolled in both state-funded preschool and Head Start in one program using blended funds; Children are enrolled in part-day state-funded preschool and part-day Head Start; Children attend state-funded preschool and use Head Start for wrap around services		
Guam	No dual enrollment		

STATENumber of holden due be law of a variableAlakran1.7.4.4.4.gars of a variableAlakranUnknownCarlowar STAPUnknownCarlowar STAP <td< th=""><th></th><th>ACCESS</th></td<>		ACCESS
Ablam1746 Agranda inAndraUninownAdmonaUninownAdmonaUninownCaliforra IXUninownCaliforra IXUninownCaliforra IXUninownCaliforra IXUninownCaliforra IXUninownCaliforra IXUninownCaliforra IXState and subbleConnecticut SCCC2.27 childenConnecticut STAState and subbleConnecticut StateUninownConnecticut StateAdd childen (2.70 space.dhg)Connecticut StateAdd childen (2.72 space.dhg)Connecticut StateAdd childen (2.72 space.dhg)Connecticut StateAdd childen (2.72 space.dhg)Rever MarineAdd childen (2.72 space.dhg)Rever Mar	STATE	Number of children dually enrolled in both Head Start and state-funded preschool
AinsDut or vaniableAransoUktowaCalifora CSPUktowaCalifora CSPUktowaCalifora CSPUktowaCalifora CSPUktowaCalorato La ratuableUktowaConsortic TSC328 chilosaConsortic TSCNoreElaboratoUktowaBatter of Calumbia4.031 chyanoldis (310 chyanoldisConsortic TSC328 chilosaConsortic TSCNoreElaboratoUktowaGatta At 200 chilos Chyanoldis (310 chyanoldisSensort Warkso4.00 chilos ChyanoldisConsortic TSCNoreElaboratoChilosaGatta At 200 chilos Chyanoldis (310 chyanoldisConsortic TSCNoreElaboratoChilosaConsortic TSCNoreElaboratoNoreElaboratoNoreElaboratoNoreConsortic TSCNoreElaboratoNoreConsortic TSCNoreElaboratoNoreConsortic TSCNoreElaboratoNoreConsortic TSCNoreElaboratoNoreConsortic TSCNoreConsortic TSCNoreConsortic TSCNoreConsortic TSCNoreConsortic TSC<	Alabama	
AdvancesUkrownCalifornis TV.UkrownCalifornis TV.UkrownCalifornis TV.UkrownCalifornis TV.UkrownCalifornis TV.UkrownCalifornis TV.UkrownCalifornis TV.UkrownCalifornis TV.StabilityConnector Star StarStabilityConnector Star StarNoneDelayereUkrownExercise TC.A.J.33 & Jagrandis, 200 & year-olds)Encise TC.A.J.33 & Jagrandis, 3. Syster-Old, 1.Encise TC.A.J.33 & Jagrandis, 3. Syster-Old, 1.Encise TC.A.J.44 dulker (J.4.33 year-olds, 3. Syster-Old, 1.Encise TC.A.J.44 dulker, 1.48 Jagrandis, 2.37 Agrandis, 3. Syster-Old, 1.Encise TC.T.A.J.44 dulker, 1.48 Jagrandis, 2.37 Agrandis, 3. Syster-Old, 1.Encise TC.A.J.44 dulker, 1.48 Jagrandis, 2.37 Agrandis, 3. Syster-Old, 1.Encise TC.T.A.J.44 dulker, 1.48 Jagrandis, 2.37 Agrandis, 3. Syster-Old, 1.Encise TC.T.A.J.44 dulker, 1.48 Jagrandis, 2.37 Agrandis, 3. Syster-Old, 1.Encise TS.T.A.J.44 dulker, 1.48 Jagrandis, 2.37 Agrandis, 3.Encise TS.T.A.J.44 dulker, 1.48 Jagrandis, 1.59 Jagrandi		
AlariansUkarowa"Califorai LSPData not available"Califorai LSUniverseCaliforai LSData not available"Connector SQC29 / vladlenConnector SY and StartStart Start MarcoConnector SY and StartNoreDelaveraUniverseOblaveraUniverseOblaveraUniverseDelaveraUniverseOblaveraUniverseOblaveraUniverseOblaveraUniverseStart Start Start StartAlged Aldore 11.48 Jayae-Ods, 2.703 Ayae-OdsGeorga4.984 / vladlenGeorga4.984 / vladlenGeorga4.984 / vladlenGeorga4.984 / vladlenGeorgaAlged Aldore 11.48 Jayae-Ods, 2.723 Ayae-OdsGeorga4.944 / vladlenGeorga1.977 / vlatler (Na Jayae-Ods, 2.723 Ayae-Ods)Karasa Pack-Ods/PoltData not availableKarasa Pack-Ods/PoltData not availableKarasa Pack-Ods/PoltNoreLosidians RGNoreLosidians RGNoreMardord4.902 / vlatler (Na Varadlen)Mased-Uater UPNoreMased-Uater UPUniverseMased-Uater UPUniverseMased-Uater UPUniverseMased-Uater UPUniverseMased-Uater UPUniverseMased-Uater UPUniverseMased-Uater UPUniverseMased-Uater UPUniverseMased-Uater UPUniverseMased-Uater UPUniverse		
Calitoria IS CSPP Data sealable '' Calitoria IS CSPP Data sealable '' Calitoria IS Concestoria COCC 227 children ' Cancestoria		
Calforn's Tr. University Tr. Constants Calforn's Tr. Constants CDCC 0.277 Haltern Connection S Yans Seat 0.282 Haltern Connection S Yans Seat 0.282 Haltern Connection S Yans Seat 0.282 Haltern (1.973 Yanser dels, 2.700 Argen edus) Denis of Calambia 4.837 Haltern (1.973 Yanser dels, 2.700 Argen edus) Denis of Calambia 4.837 Haltern (1.973 Yanser dels, 2.700 Argen edus) Seat 0.200 Market 1.482 Yanser dels, 2.700 Argen edus) Seat 0.200 Market 1.483 Yanser dels, 2.700 Argen edus) Seat 0.200 Market 1.484 Yanser dels, 1.501 Argen edus) Seat 0.200 Market 1.501 Argen edus 1.501 Argen edus) Market 1.501 Market 1.502 Argen edus 1.501 Argen edus 1.502 Argen edus 1.501 Argen edus 1.501 Argen edus 1.502 Argen edus 1.501 Argen edus 1.502 Argen edus 1.502 Argen		
CalcaradoData nat available"Cannettati CSUC2977 childrenCannettati SNI825 childrenCannettati SNINoreDalavareUkhovanDalavareUkhovanDalavareUkhovanDalavareUkhovanDalavareUkhovanDalavareUkhovanDalavareNoreBritisData nar availableGeorgia4.337 4 dyacolds, 2574 ayaarolds, 25yaarolds, 25		
Constitut CDCC         297 children           Constitut SPM 54         8.05 children           Constitut SPM 54         None           Datasan         Unknown           Sampa         4.334 4yaar-olds           Sampa         4.334 4yaar-olds           Sampa         4.334 4yaar-olds           Sampa         4.334 4yaar-olds           Sampa         4.344 4hilden 11,483 yaar-olds           Sampa         Markan           Sampa         Sampa           Sampa         Markan           Sampa         Sampa		
Constitut SP         325 childron           Ornerdout Smart         None           Delarese         Usicopan           Ditric of Columba         4.327 childron           Storagi         Data net swaibbe           Storagi         Als de childron           Storagi Prachonel Plot         Data net swaibbe           Storagi Prachonel Plot         None           Constragi Storagi Plot         None           Marked         3004 spear-olds           Marked         3004 spear-olds           Marked         3004 spear-olds           Marked         3004 spear-olds		
Connection Simit Samt         Name           Deriver of Columbia         4,837 childram P.137 Ayrancidie. 2700 Ayrancide)           Breids         Dattor of Columbia           Breids         A338 Ayreancide. 2013 Ayran cide; 3.5 year or cide;           Breids         Dattor of Columbia		
Defense         Unknown           Dates ef Calumbia         4,837 et March 7,1173 year solidy           Election         Dates not available           Goragia         4,338 etysendds           Hawas         Name           Usoin         4,040 children 1022 Syear-olds; 274 eyear-olds, 15,950 etysendds           Isons Procedoro Floot         Data not available           Konsa Procedoro Floot         None           Lociation Bgl         None           Lociation Bgl         None           Lociation Bgl         None           Lociation BSCCO         None           Lociation BSCCO         None           Mariad         600 4yearolds           Mariado		
Danie of Columba         4.837 children (7.137 3 year olits). 2006 4 year olds)           Breds         Data ner swilable           Grongin         4.338 4 year olds. 2573 4 year olds.           Binas         4.044 children (71.485 3 year olds. 2573 4 year olds)           Binas         4.044 children (71.485 3 year olds. 2573 4 year olds)           Binas         4.044 children (72.485 3 year olds. 2573 4 year olds)           Binas         4.044 children (71.485 3 year olds. 2573 4 year olds)           Binas         Data ner available           Karnas PA.R         None           Mained         Sabas starts           Mayland         4.39 4 year olds           Mascaluesta LWR         4.002 children (73 under age 3: 1.128 2 year-olds)           Massachuests LAR         A.002 children (73 under age 3: 1.128 2 year-olds)           Massachuest Scheer 70         Unknown <td></td> <td></td>		
Florida         Data not available           Georgia         4.384 Ayean-dds           Harmal         Name           Windo         4.044 childen (1/485 3yean-dds, 257 3 4yean-dds)           Goorg Sharnd Visions         4.044 childen (1/02 3yean-dds, 278 4yean-dds)           Konsa Florich (1/68 3yean-dds, 278 4yean-dds)         1           Konsa Florich (1/68 3yean-dds, 2014 4yean-dds, 2014 5yean-dds, 2014 1yean-dds, 2014 1ye		
Georgia         4.338 4-year-olds;           Hamai         None           Hamai         4,044 children (14.68.3 year-olds; 2.57.8 4-year-olds)           Goors SWPP         1.97.7 fuldren (03.3 year-olds; 2.57.8 4-year-olds)           Kamas, Peak Mark         Data not sevaliable           Kamas, Peak Mark         None           Lausiana NA C         None           Lausiana NA C         None           Manyland         439.4 4-year-olds           Manyland         439.4 4-year-olds           Maschuestts UPK         4,002 children '1           Mascaducetts UPK         Unknown           Messaducetts UPK         Data not sevaliable           Messaducetts UPK         Anore           Nordr         Nore'     <		
HavenirNormeHavenir4,044 d-Hufer (AB43 2yare-alck); 257 d-yarar-alck)Lones Shaw Person (AB43 2yare) (AB43 2yare) (AB43 2yare) (AB43 2yare) (AB43Lones Shaw Person (AB43)Data not availableSkraas Person (AB43)Data not availableSkraas Person (AB43)Data not availableSkraas Person (AB43)NoreLouisiana B(A)NoreLouisiana B(A)NoreLouisiana B(A)NoreLouisiana B(A)NoreLouisiana B(A)NoreLouisiana B(A)NoreLouisiana B(A)NoreLouisiana B(A)NoreLouisiana B(A)NoreMarson (AB50)NoreMarson (AB50)NoreMinon0.94 year-oldsMinon0.94 year-oldsMinon0.94 year-oldsMinon0.94 year-oldsMinon0.94 year-oldsMinon1.920 childron'Minon1.920 childron'Minon1.920 childron'MinonaNore'MinonaNore'MinonaNore'MinonaNore'MinonaNore'MinonaNore'MinonaNore'MinonaNore'MinonaNore'MinonaNore'MinonaNore'MinonaNore'MinonaNore'MinonaNore'Nore'Nore'Nore'Nore'Nore'Nore'Nore'Nore'Nore'Nore'<	Florida	Data not available
Illinois         4,044 children (1.4.8 3-yeen-olds; 2.7.8 4-yeen-olds; 3           Jewes Shaved Vicions         4800 children (2.0.8 3-yeen-olds; 1.5.9.4 4-yeen-olds)           Kansa PRAR         Data not available           Kansa PRAR         None           Louisiana ROS         None           Louisiana ROSCO         None           Louisiana NECO         None           Marian         800 4 yeen-olds           Mayahod         4.994-yeen-olds           Masschwetts Chapter 70         Uninoron           Melagan         5.808 4 yeen-olds*           Minesoda HolS         1.202 children <sup>1</sup> Minesoda HolS         1.202 children <sup>2</sup>	Georgia	4,338 4-year-olds
lova Sharel Visions (900 1997 vhifer (902 3year okts 1201 4yearolds) Kinnas Prochod Pilot Data net available Kettucky 783 4yearolds Kettucky 783 4yearolds Kutucky 783 4yearolds Louisana R4 (000 None Louisana R4 (000 Ayearolds Marel 000 4yearolds Marel 0	Hawaii	
iows SWPP         1.597 childrem (% 3-year-olds; 1.501 4-year-olds)           Karsus PreA AR         Data not available           Karsus PreA AR         Data not available           Karsus PreA AR         None           Louisbana (%)         None           Mained         800 4-year-olds           Mained         400 4-year-olds           MassachuestTO Dopt 70         Unincom           Minescola VFCSP         Data not available           Minescola VFCSP         Data not available           Minescola VFCSP         Data not available           Missouri (PP         Unincovn           Missouri (PP         Data not available           Missouri (PP         Onincovn           Norad         1,947 (774 3-year-olds)           Missouri (PP         So Hildren           Norado         None           Norado         None           Norado         None           Norado         None           Norado         None           Norado         None           Norado	Illinois	4,044 children (1,468 3-year-olds; 2,573 4-year-olds; 3 5-year-olds)
Kanas PA AR         Data not available           Kanas PA AR         Data not available           Kanas PA AR         Data not available           Kontucky         783 4 year olds*           Louisiana BA A         Nore           Louisiana BA A         Nore           Louisiana IA A         Nore           Louisiana IA A         Nore           Maine         800 4 year-olds           Maryland         439 4 year-olds           Massachusetts UFK         4,002 children (73 under age 31, 123 a year-olds) (141 4 year-olds) 900 5 year-olds)           Massachusetts UFK         4,002 children (73 under age 31, 122 children*           Menscota XPK/SRP         Data not available           Monescota VFK/SRP         Data not available           Monescota VFK/SRP         Data not available           Monescota VFK/SRP         Data not available           Morana         1,947 (774 3 year-olds)           Newadar         Nore*           Nevadaro         Nore           Nevadaro         Nore           Nevadaro         Nore           Nevadaro         Nore           Nevadaro         Nore           Nevadaro         Nore           Nore         Schildren	Iowa Shared Visions	480 children (202 3-year-olds; 278 4-year-olds) <sup>8</sup>
Kanas PA AR         Data not available           Kontucky         783 4 yaar olds*           Louisbana ILA 4         None           Louisbana ILA 4         None           Louisbana ILA 4         None           Louisbana ILA 4         None           Louisbana ISECD         None           Maino         800 4 yaar olds           Mayland         439 4 yaar olds           Massachusetts UPK         4,002 children (73 under age 2) 1,128 3 yaar olds*           Massachusetts UPK         4,002 children (73 under age 2) 1,128 3 yaar olds*           Massachusetts UPK         4,002 children (73 under age 2) 1,128 3 yaar olds*           Massachusetts UPK         4,002 children (73 under age 2) 1,128 3 yaar olds*           Massachusetts UPK         4,002 children (74 under age 2) 1,128 3 yaar olds*           Manssata VPK         Undrown           Monsona VPK/SPR         Data not available           Massachusetts UPK         Data not available           Massachusett VP         Undrown           Norea         Norea           Novada         Norea           Novada Nore         Norea           New Jensky ECPA         S children           New Jensky ECPA         S children           Norea         Nonea	Iowa SWVPP	1,597 children (96 3-year-olds; 1,501 4-year-olds)
Kentacky         783 4 year-oldsi           Louisiana LA         None           Louisiana IX-4         None           Louisiana IX-4         None           Maire         800 4 year-olds           Mary         399 4 year-olds           Mary         399 4 year-olds           Massachusets UPK         4,002 children (73 under age 3; 1,128 3 year-olds; 1,811 4 year-olds; 960 5 year-olds)           Massachusets Compter 70         Unknown           Minegota MSCS         1,202 children'           Minesota MSS         1,202 children'           Minesota MSS         1,202 children'           Minesota MSS         1,202 children'           Minesota MSSS         1,202 children'           Minesota MSS         1,202 children'           Minesota MSSS         1,202 children'           Minesota MSSS         1,202 children'           Misscip PP         Data not available           Mostana         1,947 (7/4 3 year-olds', 1,173 4 year-olds')           Messata         1,947 (7/4 3 year-olds', 1,173 4 year-olds')           New Jeney LU         None           New Jeney ELU         None           New Jeney LU         None           New Jeney LU         None           Origon Presk	Kansas Preschool Pilot	Data not available
Louisana B4g)NoreLouisana B4 4NoreLouisana B54NoreLouisana B54NoreMaine800 4-year-oldsMaines800 4-year-oldsMasschuetts UPK4,002 children (73 under age; 3,1/28 3-year-olds; 1,841 4-year-olds; 960 5-year-olds)Masschuetts UPK4,002 children (73 under age; 3,1/28 3-year-olds; 1,841 4-year-olds; 960 5-year-olds)Minesola H4551,202 children (73 under age; 3,1/28 3-year-olds; 1Minesola H4551,202 children (73 under age; 3,1/28 3-year-olds; 1Minesola H4551,202 children (73 24 year-olds; 1Minesola H4551,202 children (73 24 year-olds; 1Minesola H455Data not availableMisscippi023 24 year-olds; 1Misscippi023 24 year-olds; 1Misscippi023 24 year-olds; 1Misscippi023 24 year-olds; 1Misscippi023 24 year-olds; 1Misscippi030 4-year-olds; 1Misscippi030 4-year-olds; 1Misscippi040 4-year-olds; 1Nevada1,947 (774 3-year-olds; 1,173 4-year-olds)Nevada1,947 (774 3-year-olds; 1,173 4-year-olds)Nevaday040 1-year-olds; 1,173 4-year-olds)Nevaday040 5-hildrenNevaday040 5-hildrenNevaday040 5-hildrenNevaday040 5-hildrenNevaday040 5-hildrenNevaday040 5-hildrenNev H45040 5-hildrenNevadayNoreOrgan Pre-K1040 5-hildrenOrgan Pre-K2040 5-hildren	Kansas PA AR	Data not available
Louisana B4g)NoreLouisana B4 4NoreLouisana B54NoreLouisana B54NoreMaine800 4-year-oldsMaines800 4-year-oldsMasschuetts UPK4,002 children (73 under age; 3,1/28 3-year-olds; 1,841 4-year-olds; 960 5-year-olds)Masschuetts UPK4,002 children (73 under age; 3,1/28 3-year-olds; 1,841 4-year-olds; 960 5-year-olds)Minesola H4551,202 children (73 under age; 3,1/28 3-year-olds; 1Minesola H4551,202 children (73 under age; 3,1/28 3-year-olds; 1Minesola H4551,202 children (73 24 year-olds; 1Minesola H4551,202 children (73 24 year-olds; 1Minesola H455Data not availableMisscippi023 24 year-olds; 1Misscippi023 24 year-olds; 1Misscippi023 24 year-olds; 1Misscippi023 24 year-olds; 1Misscippi023 24 year-olds; 1Misscippi030 4-year-olds; 1Misscippi030 4-year-olds; 1Misscippi040 4-year-olds; 1Nevada1,947 (774 3-year-olds; 1,173 4-year-olds)Nevada1,947 (774 3-year-olds; 1,173 4-year-olds)Nevaday040 1-year-olds; 1,173 4-year-olds)Nevaday040 5-hildrenNevaday040 5-hildrenNevaday040 5-hildrenNevaday040 5-hildrenNevaday040 5-hildrenNevaday040 5-hildrenNev H45040 5-hildrenNevadayNoreOrgan Pre-K1040 5-hildrenOrgan Pre-K2040 5-hildren	Kentucky	783 4-year-olds⁵
Louisiana IA 4         None           Louisiana INSECD         None           Maire         800 4year-olds           Maryland         A39 4year-olds           Massachusetts UPK         4,002 children (73 under gogs). 1,841 4year-olds; 960 5year-olds)           Massachusetts UPK         4,002 children (73 under gogs). 1,841 4year-olds; 960 5year-olds)           Massachusetts UPK         4,002 children (73 under gogs). 1,841 4year-olds; 960 5year-olds)           Massachusetts UPK         4,002 children (73 under gogs). 1,841 4year-olds; 960 5year-olds)           Massachusetts UPK         1,202 children (7           Mansedta VPK/SRP         Data not available           Missaingin         922 4year-olds*           Massouri PP         Unknown           Massouri PP-K         Data not available           Morarda         1,947 (74 3year-olds; 1,173 4year-olds)           Norde         1,947 (74 3year-olds; 1,173 4year-olds)           Newsdaw         1,134 children (760 3year-olds; 1,173 4year-olds)           Newsdawsey ELU         None	-	
Lauisiana NSECD         None           Maine         800 4year-olds           Mayland         6394 4year-olds           Massachusetts UFK         4.002 children (73 under age 3: 1:28 3year-olds; 1:841 4year-olds; 960 5 year-olds)           Massachusetts Capter 70         Unknown           Mindigan         5,888 4year-olds <sup>4</sup> Minnesota VFKSRP         Data not available           Minnesota VFKSRP         Data not available           Minssouri Pre-K FF         Data not available           Moreada         None <sup>4</sup> Neer Janser VFKSRP         Data not available           Missouri Pre-K FF         Data not available           Moreada         None <sup>4</sup> Neer Janser VFKSRP         Data not available           Moreada         None <sup>4</sup> Nearaa         19/37 (774 3year-olds; 1/37 4year-olds)           New Jansey Abbott         4,616 children           New Jensey CE/A         5 children           New Jensey CE/A         5 children           New Maxico         Data not available <sup>4</sup> New Jensey CE/A         5 children           New Maxico         Data not available <sup>4</sup> New Jensey CE/A         5 children           New Maxico         Data not available <sup>4</sup> <		
Maine         800 4-year-olds           Maryland         439 4-year-olds           Massachusetts UPK         4,002 children (73 under age; 31, 128 3-year-olds; 9.60 5-year-olds)           Massachusetts UPK         4,002 children (73 under age; 31, 128 3-year-olds; 9.60 5-year-olds)           Massachusetts UPK         0.00 - 00 - 00 - 00 - 00 - 00 - 00 - 00		
Mayland         439 4 year-olds           Massachusetts UPK         4,002 children (73 under age 3, 1,128 3 year-olds; 1,841 4-year-olds; 960 5-year-olds)           Massachusetts Chapter 70         Unknown           Minegota HS1         5,888 4-year-olds*           Minesota VPK/SRP         Data not available           Minesota VPK/SRP         Data not available           Missouri PP         Unknown           Missouri PP         Unknown           Missouri PR-K FF         Data not available           Montana         None <sup>a</sup> Mortada         1,947 (714 3-year-olds)           Nerse         None <sup>a</sup> Nersey ELD         None <sup>a</sup> New Jarsey ECPA         S children           New Jarsey ECPA         S children           New Masco         Data not available <sup>4</sup> New Masco         None           Ori		
Massachusetts UPK         4,002 children (73 under age 3; 1,128 3-year-olds; 1,841 4-year-olds; 960 5-year-olds)           Massachusetts Chapter 70         Unknown           Mindigan         5,888 4-year-olds*           Minnesota VPK/SRP         Data not available           Missispip         322 4-year-olds*           Missispip         322 4-year-olds*           Missispip         322 4-year-olds*           Missour PP         Unknown           Missour PP         Data not available           Missour PP         Data not available           Missour PP         Unknown           Nebraska         1,947 (774 3-year-olds; 1,173 4-year-olds)           Nevada         None*           Nevada         None           Nevada         None           New Jersey Abbott         4,616 children           New Jersey FELL         None           New York         11,136 children (7950 3-year-olds)           North Carolina         4,511 4-year-olds           North Carolina         4,511 4-year-olds           North Carolina         Data not available*           Orgon Preschool Promise         None           Orgon Preschool Promise         None           Orgon Preschool Promise         None		
Masaduwetts Chapter 70         Unknown           Michigan         5,888 4-year-olds <sup>4</sup> Minnesota VK/SRP         Data not available           Minssippi         932 4-year-olds <sup>4</sup> Mississippi         932 4-year-olds <sup>4</sup> Mississippi         932 4-year-olds <sup>4</sup> Mississippi         932 4-year-olds <sup>4</sup> Mississippi         932 4-year-olds <sup>4</sup> Missiouri PP         Unknown           Missiouri PP         Out available           Montana         None <sup>6</sup> Nevada         1,947 (74 3-year-olds)           Nevada         1,947 (74 3-year-olds)           Nevada         1,947 (74 3-year-olds)           Nevada         1,947 (74 3-year-olds)           Nevadas         1,947 (74 3-year-olds)           Nevadas         1,947 (74 3-year-olds)           Nevadas         1,947 (74 3-year-olds)           Nevadas         1,947 (74 3-year-olds)           New Jersey ELU         None           New York         11,136 children (950 3-year-olds; 10,186 4-year-olds)           North Dakota         None <sup>6</sup> Olio         Unknown           Origon Pre-K         None           Origon Pre-K         None		*
Michigan     5,888 4-year-olds <sup>4</sup> Minnesota HdSt     1,202 children <sup>7</sup> Minnesota VK/SRP     Data not available       Mississippi     932 4-year-olds <sup>4</sup> Missouri PP     Unknown       Missouri PP     Data not available       Monana     None <sup>6</sup> Nebraka     1,947 (74 3-year-olds; 1,173 4-year-olds)       Nevada     None <sup>6</sup> Nevada     1,947 (74 3-year-olds; 1,173 4-year-olds)       Nevada     None       Nevada     1,947 (74 3-year-olds; 1,173 4-year-olds)       Nevada     None       Nevada     None       Nevada     None       Nev Jersey ELLI     None       New York     11,136 children       New York     11,136 children (950 3-year-olds; 10,186 4-year-olds)       North Carolina     4,511 4-year-olds       North Carolina     4,511 4-year-olds       North Carolina     4,511 4-year-olds       Oregon Pre-K     None       Oregon Pre-K     None       Oregon Pre-K     None       Oregon Pre-K     None       Oregon Pre-K     Unknown       Pennsytvania HSAP     Unknown       Pennsytvania HSAP     Unknown       Pennsytvania HSAP     Unknown       Pennsytvania HSAP     Unknown		
Minnesota HdSt         1.202 children'           Minnesota VPK/SRP         Data not available           Mississippi         922 4year-olds'           Missouri PP         Unknown           Missouri Pre-K FF         Data not available           Montana         None*           Nevada         1,947 (714 3year-olds; 1,173 4year-olds)           Nevada         1,947 (714 3year-olds; 1,173 4year-olds)           Nevadas         1,947 (714 3year-olds; 1,173 4year-olds)           Nevadas         1,947 (714 3year-olds; 1,173 4year-olds)           New Jarsey KDM         4,616 children           New Jarsey KDM         4,616 children           New Jarsey KDM         0 None           New Marsey KDM         1,136 children (950 3year-olds; 10,186 4-year-olds)           North Carolina         4,511 4-year-olds           North Carolina         4,511 4-year-olds           North Carolina         Unknown           Okahoma         Data not available*           Oregon Pre-K         None           Oregon Pre-K         Unknown           Pennsylvania RSAP         Unknown           Pennsylvania RSAP         Unknown           Pennsylvania RSAP         Data not available           Rode Island         None	· · · · · · · · · · · · · · · · · · ·	
Minesota VPK/SRP     Data not available       Missispipi     932 4-year-olds <sup>5</sup> Missouri Pr     Unknown       Missouri Pre-K FF     Data not available       Montana     None <sup>4</sup> Mortava     1,947 (774 3-year-olds)       Nevada     4,616 children       New Jersey KDDott     4,616 children       New Jersey KDDott     4,616 children       New Jersey KDDA     Data not available*       New York     11,136 children (950 3-year-olds) (10,186 4-year-olds)       North Carolina     Qaron None*       Ohio     Unknown       Ohata not available*     Ohio       Olkahoma     Data not available*       Oregon Pre-K     None       Pennsylvania RTL     Unknown       Pennsylvania RTA     Unknown       Pennsylvania RKA & SBPK     Unknown		
Mississippi     932 4-year-olds <sup>1</sup> Missouri PP     Unknown       Missouri Prek FF     Data not available       Montana     None <sup>1</sup> Nebraska     1,947 (774 3-year-olds; 1,173 4-year-olds)       Nevada     None       Nevada     None       New Jersey Abbott     4,616 children       New Jersey ECPA     5 children       New Jersey ELL     None       New Jersey ELL     None       New Mexco     Data not available <sup>4</sup> North Carolina     4,511 4-year-olds; 10,186 4-year-olds)       North Carolina     4,616 (Horen       Oregon Pre-K     None <sup>4</sup> Oregon Pre-K     None       Oregon Pre-K     None       Pennsylvania RTL     Unknown       Pennsylvania RTL     Unknown       Pennsylvania RTL     Unknown       Pennsylvania RTA     None       Pennsylvania RTA     None       Pennsylvania RTA     Unknown       Pennsylvania RTA     Stat not available       Rhode Island     None       South Carolina     None       Tennessee     Data not available       Rhode Island     None       South Carolina     None       Tennessee     Data not available       Yoripria     None   <		·
Missouri PP     Unknown       Missouri Pre-K FF     Data nat available       Montana     None <sup>4</sup> Nebraska     1,947 (714 3-year-olds; 1,173 4-year-olds)       Nevada     None       New Jersey Abott     4,616 children       New Jersey Abott     4,616 children       New Jersey ECPA     5 children       New Jersey ELU     None       New Mexico     Data nat available <sup>4</sup> New York     11,136 children (950 3-year-olds; 10,186 4-year-olds)       North Carolina     4,511 4-year-olds       North Carolina     4,511 4-year-olds       North Carolina     4,511 4-year-olds       North Dakota     None <sup>4</sup> Ohio     Unknown       Okanoma     Data not available <sup>4</sup> Oregon Pre-K     None       Oregon Pre-K     None       Pennsylvania KTA     Unknown       Pennsylvania KTSAP     Unknown       Pennsylvania KTSAP     Unknown       Pennsylvania KA & SBPK     Data not available       Toxas     Data not available       Toxas     Data not available       Vernort     Data not available       Toxas     Data not available       Vernort     Data not available       Vernort     Data not available       Vernort <td< td=""><td></td><td></td></td<>		
Missouri Pre-K     Data not available       Montana     None <sup>a</sup> Nebraska     1,947 (74 3 year-olds; 1,173 4-year-olds)       Nevada     None       New Jersey Abbott     4,616 children       New Jersey ECPA     5 children       New Jersey ELU     None       New Mexico     Data not available <sup>4</sup> North Carolina     4,511 4-year-olds; 10,186 4-year-olds)       North Carolina     4,5114 - year-olds; 10,186 4-year-olds)       North Carolina     0,514 - year-olds; 10,186 4-year-olds)       North Carolina     0,514 - year-olds; 10,186 4-year-olds)       Order     0,186 - year-olds; 10,186 4-year-olds)       North Carolina     0,514 - year-olds; 10,186 4-year-olds)       Order     0,11,136 children (YS 3 - year-olds; 10,186 4-year-olds)       Order     0,186 - year-olds; 10,186 4-year-olds)       North Carolina     None <sup>e</sup> Oregon Pre-K     None       Oregon Pre-K     None       Oregon Pre-K     None       Pennsylvania HSA P     Unknown       Pennsylvania K4 & SBPK     Unknown       Pennsylvania K4 & SBPK     Data not available		•
Montana     None <sup>4</sup> Nebraska     1,947 (774 3-year-olds; 1,173 4-year-olds;)       New Jarsey Abbott     1,947 (774 3-year-olds;)       New Jarsey Abbott     4,616 children       New Jarsey ECPA     5 children       New Jarsey ECPA     5 children       New Merso     Data not available <sup>4</sup> New Merso     Data not available <sup>4</sup> New Merso     Data not available <sup>4</sup> North Carolina     4,511 4-year-olds       North Dakota     None <sup>4</sup> Ohio     Unknown       Okaloma     Data not available <sup>6</sup> Oregon Pre-K     None       Oregon Pre-KO     None       Pennsylvania RTL     Unknown       Pennsylvania K4 & SBPK     Unknown       Pennsylvania PKC     Data not available       Rhode Island     None       South Carolina     None       Tennessee     Data not available       Virginia     None       Wersonin MK     None       Wesconsin MK     Data not available		
Nebraska       1,947 (774 3-year-olds; 1,173 4-year-olds)         Nevada       None         New Jersey Abbott       4,616 children         New Jersey ECPA       5 children         New Jersey ELU       None         New Vorsey ECPA       5 children         New Jersey ELU       None         New York       10,136 children (950 3-year-olds; 10,186 4-year-olds)         North Carolina       4,511 4-year-olds         North Dakota       None <sup>4</sup> Ohio       Unknown         Oklahoma       Data not available <sup>4</sup> Oregon Pre-K       None         Oregon Pre-K       None         Pennsylvania RTL       Unknown         Pennsylvania RTSAP       Unknown         Pennsylvania RTSAP       Unknown         Pennsylvania RTC       Data not available         Rhode Island       None         South Carolina       None         Ternessee       Data not available         Ternessee       Data not available         Verginia       None         Verginia       None         Verginia       None         Verginia       None         Verginia       None         Wesconsin 4K		
Nevada     None       New Jersey ECPA     5 children       New Jersey ECPA     5 children       New Jersey ELLI     None       New Mexico     Data not available <sup>4</sup> New York     11,136 children (950 3-year-olds; 10,186 4-year-olds)       North Carolina     4,511 4-year-olds       North Carolina     4,511 4-year-olds       North Carolina     4,511 4-year-olds       North Dakota     None <sup>4</sup> Ohio     Unknown       Oklahoma     Data not available <sup>4</sup> Oregon Pre-K     None       Oregon Preschool Promise     None       Pennsylvania RTL     Unknown       Pennsylvania RTL     Unknown       Pennsylvania RTL     Unknown       Pennsylvania RTL     Unknown       Pennsylvania PKC     Data not available       Rhode Island     None       South Carolina     None       South Carolina     None       Yernont     Data not available       Vermont     Data not available       Vermont     Data not available       Virginia     None       Wast Virginia     4,443 children (42 2-year-oldrs; 40,55 4-year-olds; 43 5-year-olds)       Wisconsin 4K     Data not available       Virginia     None       Wast Nirginia     4		
New Jersey Abbott     4,616 children       New Jersey ECPA     5 children       New Jersey ELU     None       New Mexico     Data not availablet*       New York     11,136 children (950 3-year-olds; 10,186 4-year-olds)       North Carolina     4,511 4-year-olds       North Dakota     None*       Ohio     Unknown       Oklahoma     Data not available*       Oregon Pre-K     None       Oregon Preschool Promise     None       Pennsylvania RTL     Unknown       Pennsylvania RSAP     Unknown       Pennsylvania K4 & SBPK     Unknown       Pennsylvania PKC     Data not available       Rhode Island     None       South Carolina     None       Vermont     Data not available       Vermont     Data not available       Virginia     None       Verginia     None       West Virginia     4,443 children (42 2-year-olds; 40,55 4-year-olds; 43 5-year-olds)       Wisconsin HdSt     615 children		
New Jersey ECPA       5 children         New Jersey ELLI       None         New Mexico       Data not available <sup>4</sup> New York       11,136 children (950 3-year-olds; 10,186 4-year-olds)         North Carolina       4,511 4-year-olds         North Carolina       4,511 4-year-olds         North Dakota       None <sup>6</sup> Ohio       Unknown         Oklahoma       Data not available <sup>6</sup> Oregon Pre-K       None         Oregon Pre-K       None         Oregon Pre-K       None         Pennsylvania RTL       Unknown         Pennsylvania RTSAP       Unknown         Pennsylvania RK & SBPK       Unknown         Pennsylvania PKC       Data not available         Rhode Island       None         South Carolina       None         Tennessee       Data not available         Vermont       Data not available         Vermont       Data not available         Vermont       Anone         Wisconsin 4K       None         Wisconsin 4K       Data not available         Vermont       Data not available         Vermont       None         Wisconsin 4K       Data not available <t< td=""><td></td><td></td></t<>		
New Jersey ELLI         None           New Mexico         Data not available4           New York         11,136 children (950 3-year-olds; 10,186 4-year-olds)           North Carolina         4,511 4-year-olds           North Dakota         None <sup>6</sup> Ohio         Unknown           Okadoma         Data not available6           Oregon Pre-K         None           Oregon Pre-K         None           Pennsylvania RTL         Unknown           Pennsylvania RTL         Unknown           Pennsylvania HSSAP         Unknown           Pennsylvania HSSAP         Unknown           Pennsylvania ISRC         Data not available           Rhode Island         None           South Carolina         None           Tennessee         Data not available           Vermont         Data not available           Vermont         Data not available           Vermont         Antot available           Verginia         None           West Virginia         None           West Virginia         None           West Virginia         Af43 children (42 2-year-olds; 40 55 4-year-olds; 43 5-year-olds)           Wisconsin HdSt         615 children		
New Mexico     Data not available <sup>4</sup> New York     11,136 children (950 3-year-olds; 10,186 4-year-olds)       North Carolina     4,511 4-year-olds       North Dakota     None <sup>6</sup> Ohio     Unknown       Oklahoma     Data not available <sup>6</sup> Oregon Pre-K     None       Pennsylvania RTL     Unknown       Pennsylvania HSSAP     Unknown       Pennsylvania K4& SBPK     Unknown       Pennsylvania RSC     Data not available       Rhode Island     None       South Carolina     None       Pennsylvania HSSAP     Unknown       Pennsylvania PKC     Data not available       Rhode Island     None       South Carolina     None       South Carolina     None       Work     Data not available       Texas     Data not available       Virginia     None       West Virginia     4,443 children (42 2-year-olds; 4035 4-year-olds; 43 5-year-olds)       Wisconsin HdSt     615 children		
New York11,136 children (950 3-year-olds; 10,186 4-year-olds)North Carolina4,511 4-year-oldsNorth DakotaNone*OhioUnknownOklahomaData not available*Oregon Pre-KNoneOregon Preschool PromiseNonePennsylvania RTLUnknownPennsylvania RTLUnknownPennsylvania HSSAPUnknownPennsylvania HSSAPUnknownPennsylvania PKCData not availableRhode IslandNoneSouth CarolinaNoneTennesseeData not availableTennesseeData not availableVermontData not availableVirginiaNoneWashingtonNoneWisconsin HdSt615 children		
North Carolina       4,511 4-year-olds         North Dakota       None <sup>6</sup> Ohio       Unknown         Oklahoma       Data not available <sup>6</sup> Oregon Pre-K       None         Oregon Preschool Promise       None         Pennsylvania RTL       Unknown         Pennsylvania K1       Unknown         Pennsylvania K4 & SBPK       Unknown         Pennsylvania K4 & SBPK       Unknown         Pennsylvania PKC       Data not available         Rhode Island       None         South Carolina       None         Tennessee       Data not available         Texas       Data not available         Vermont       Data not available         Virginia       None         West Virginia       4,443 children (42 2-year-olds; 30 3-year-olds; 40,55 4-year-olds; 43 5-year-olds)         Wisconsin HdSt       615 children		
North Dakota       None <sup>4</sup> Ohio       Unknown         Oklahoma       Data not available <sup>4</sup> Oregon Pre-K       None         Oregon Preschool Promise       None         Pennsylvania RTL       Unknown         Pennsylvania RTSAP       Unknown         Pennsylvania K4 & SBPK       Unknown         Pennsylvania PKC       Data not available         Rhode Island       None         South Carolina       None         Texas       Data not available         Vermont       Data not available         Virginia       None         Washington       None         West Virginia       4,443 children (42 2-year-olds; 4055 4-year-olds; 43 5-year-olds)         Wisconsin HdSt       615 children	New York	11,136 children (950 3-year-olds; 10,186 4-year-olds)
Ohio       Unknown         Oklahoma       Data not available <sup>4</sup> Oregon Pre-K       None         Oregon Preschool Promise       None         Pennsylvania RTL       Unknown         Pennsylvania HSSAP       Unknown         Pennsylvania HSSAP       Unknown         Pennsylvania PKC       Data not available         Rhode Island       None         South Carolina       None         Tennessee       Data not available         Vermont       Data not available         Virginia       None         Virginia       None         Washington       None         West Virginia       4,443 children (42 2-year-olds; 4,055 4-year-olds; 43 5-year-olds;         Wisconsin HdSt       615 children	North Carolina	4,511 4-year-olds
OklahomaData not available*Oregon Pre-KNoneOregon Preschool PromiseNonePennsylvania RTLUnknownPennsylvania HSSAPUnknownPennsylvania K4 & SBPKUnknownPennsylvania PKCData not availableRhode IslandNoneSouth CarolinaNoneTennesseeData not availableVermontData not availableVirginiaNoneWashingtonNoneWest Virginia4,443 children (42 2-year-olds; 4,055 4-year-olds; 43 5-year-olds)Wisconsin HdSt615 children	North Dakota	None <sup>6</sup>
Oregon Pre-KNoneOregon Preschool PromiseNonePennsylvania RTLUnknownPennsylvania HSSAPUnknownPennsylvania K4 & SBPKUnknownPennsylvania PKCData not availableRhode IslandNoneSouth CarolinaNoneTennesseeData not availableTexasData not availableVermontData not availableVirginiaNoneWashingtonNoneWashingtonNoneWest Virginia4,443 children (42 2-year-olds; 4,055 4-year-olds; 43 5-year-olds)Wisconsin HdSt615 children	Ohio	Unknown
Oregon Preschool PromiseNonePennsylvania RTLUnknownPennsylvania HSSAPUnknownPennsylvania K4 & SBPKUnknownPennsylvania PKCData not availableRhode IslandNoneSouth CarolinaNoneTennesseeData not availableTexasData not availableVermontData not availableVirginiaNoneWashingtonNoneWest Virginia4,443 children (42 2-year-olds; 4,055 4-year-olds; 43 5-year-olds)Wisconsin HdSt615 children	Oklahoma	Data not available <sup>6</sup>
Pennsylvania RTLUnknownPennsylvania HSSAPUnknownPennsylvania K4 & SBPKUnknownPennsylvania PKCData not availableRhode IslandNoneSouth CarolinaNoneTennesseeData not availableTexasData not availableVermontData not availableVirginiaNoneWashingtonNoneWest Virginia4,443 children (42 2-year-olds; 4,055 4-year-olds; 43 5-year-olds)Wisconsin 4KData not availableWisconsin HdSt615 children	Oregon Pre-K	None
Pennsylvania HSSAPUnknownPennsylvania K4 & SBPKUnknownPennsylvania PKCData not availableRhode IslandNoneSouth CarolinaNoneTennesseeData not availableTexasData not availableVermontData not availableVirginiaNoneWashingtonNoneWest Virginia4,443 children (42 2-year-olds; 4,055 4-year-olds; 43 5-year-olds)Wisconsin 4KData not availableWisconsin HdSt615 children	Oregon Preschool Promise	None
Pennsylvania HSSAPUnknownPennsylvania K4 & SBPKUnknownPennsylvania PKCData not availableRhode IslandNoneSouth CarolinaNoneTennesseeData not availableTexasData not availableVermontData not availableVirginiaNoneWashingtonNoneWest Virginia4,443 children (42 2-year-olds; 4,055 4-year-olds; 43 5-year-olds)Wisconsin 4KData not availableWisconsin HdSt615 children	· · · · · · · · · · · · · · · · · · ·	Unknown
Pennsylvania K4 & SBPKUnknownPennsylvania PKCData not availableRhode IslandNoneSouth CarolinaNoneTennesseeData not availableTexasData not availableVermontData not availableVirginiaNoneWashingtonNoneWest Virginia4,443 children (42 2-year-olds; 4,055 4-year-olds; 43 5-year-olds)Wisconsin 4KData not availableWisconsin HdSt615 children	Pennsylvania HSSAP	Unknown
Pennsylvania PKC     Data not available       Rhode Island     None       South Carolina     None       Tennessee     Data not available       Texas     Data not available       Vermont     Data not available       Virginia     None       Washington     None       West Virginia     4,443 children (42 2-year-olds; 4,055 4-year-olds; 43 5-year-olds)       Wisconsin 4K     Data not available       Wisconsin HdSt     615 children		
Rhode IslandNoneSouth CarolinaNoneTennesseeData not availableTexasData not availableVermontData not availableVirginiaNoneWashingtonNoneWest Virginia4,443 children (42 2-year-olds; 303 3-year-olds; 4,055 4-year-olds; 43 5-year-olds)Wisconsin 4KData not availableWisconsin HdSt615 children	· · · · · · · · · · · · · · · · · · ·	
South CarolinaNoneTennesseeData not availableTexasData not availableVermontData not availableVirginiaNoneWashingtonNoneWest Virginia4,443 children (42 2-year-olds; 40,55 4-year-olds; 43 5-year-olds)Wisconsin 4KData not availableWisconsin HdSt615 children		
TennesseeData not availableTexasData not availableVermontData not availableVirginiaNoneWashingtonNoneWest Virginia4,443 children (42 2-year-olds; 303 3-year-olds; 4,055 4-year-olds; 43 5-year-olds)Wisconsin 4KData not availableWisconsin HdSt615 children		
Texas     Data not available       Vermont     Data not available       Virginia     None       Washington     None       West Virginia     4,443 children (42 2-year-olds; 303 3-year-olds; 4,055 4-year-olds; 43 5-year-olds)       Wisconsin 4K     Data not available       Wisconsin HdSt     615 children		
Vermont         Data not available           Virginia         None           Washington         None           West Virginia         4,443 children (42 2-year-olds; 303 3-year-olds; 4,055 4-year-olds; 43 5-year-olds)           Wisconsin 4K         Data not available           Wisconsin HdSt         615 children		
Virginia     None       Washington     None       West Virginia     4,443 children (42 2-year-olds; 303 3-year-olds; 4,055 4-year-olds; 43 5-year-olds)       Wisconsin 4K     Data not available       Wisconsin HdSt     615 children		
WashingtonNoneWest Virginia4,443 children (42 2-year-olds; 303 3-year-olds; 4,055 4-year-olds; 43 5-year-olds)Wisconsin 4KData not availableWisconsin HdSt615 children		
West Virginia       4,443 children (42 2-year-olds; 303 3-year-olds; 4,055 4-year-olds; 43 5-year-olds)         Wisconsin 4K       Data not available         Wisconsin HdSt       615 children		
Wisconsin 4K     Data not available       Wisconsin HdSt     615 children		
Wisconsin HdSt 615 children	· · · · · · · · · · · · · · · · · · ·	
Guam None		
	Guam	None

STATE	Preschool enrollment by program location		
Alabama	Public schools: 13,258; Head Start: 1,746; Other public settings: 710; Other private settings: 1,506 <sup>10</sup>		
Alaska	Data not available		
Arizona	Data not available <sup>10</sup>		
Arkansas	Public schools: 12,383; Head Start: 738; Other public settings: 577; Other private settings: 6,488		
California CSPP	Public schools: 97,413; Other public settings: 3,392; Other private settings: 40,115		
California TK	Public schools: 104,694		
Colorado	Public schools: 17,006; Head Start: 2,019; Other public settings: 482; Other private settings: 2,437		
Connecticut CDCC	Head Start: 297; Other private settings: 2,184		
Connecticut SR	Public schools: 3,572; Head Start: 825; Other private settings: 7,566 <sup>7</sup>		
Connecticut Smart Start	Public schools: 651		
Delaware	Public schools: 420; Head Start: 295; Other public settings: 15; Other private settings: 115		
District of Columbia	Public schools (DCPS): 5,961; Public charter schools: 6,890; Community-based organizations: 912		
Florida	Data not available		
Georgia	Public schools: 39,549; Head Start: 4,338; Other public settings: 937; Other private settings: 35,669		
Hawaii	Public schools: 415		
Illinois	Public schools: 70,259; Other public settings: 8,397; Other private settings: 2,505		
Iowa Shared Visions	Public schools: 685; Head Start: 464; Other public settings: 70; Other private settings: 80		
Iowa SWVPP	Public schools: 18,954; Head Start: 395; Other private settings: 7,361 <sup>6</sup>		
Kansas Preschool Pilot	Data not available <sup>12</sup>		
Kansas PA AR	Data not available <sup>10</sup>		
Kentucky	Data not available		
Louisiana 8(q)	Public schools: 2,296		
Louisiana LA 4	Public schools: 15,243; Other private settings: 70		
Louisiana NSECD	Other private settings: 1,232		
Maine	Data not available		
Maryland	Public schools: 30,947; Head Start: 439; Other private settings: 676		
Maryland Massachusetts UPK	Public schools: 214; Head Start: 4,002; Other private settings: 2,767 <sup>3</sup>		
Massachusetts Chapter 70	Public schools: 214, Head Start: 4,002, Other private settings: 2,707		
Michigan	Public schools: 21,913; Head Start: 6,314; Other public settings: 4,828; Other private settings: 4,085		
Minnesota HdSt	Data not available		
Minnesota VPK/SRP	Data not available		
	Public schools: 1,021; Head Start: 1,110; Other private settings: 95 <sup>4</sup>		
Mississippi Missouri PP	Public schools: 1,192; Other public settings: 16; Other private settings: 122		
Missouri Pre-K FF	Public schools: 4,458		
Montana	Public schools: 186; Head Start: 34; Other private settings: 120		
Nebraska	Data not available		
Nevada	Public schools: 2,634; Head Start: 120; Higher Ed: 42; United Way: 723 <sup>10</sup>		
New Jersey Abbott	Public schools: 22,375; Head Start: 120, Higher Ed. 42, Onteed Way. 723		
New Jersey ECPA			
New Jersey ELLI	Public schools: 5,757; Head Start and other private settings: 48 Public schools: 329		
New Mexico	Public schools: 6,792; Head Start: 346; Other public settings: 605; Other private settings: 3,508		
New York	Public schools: 54,854; Head Start: 11,136; Other public settings: 2,527; Other private settings: 57,785		
North Carolina	Public schools: 13,856; Head Start: 4,511; Other private settings: 11,142		
North Dakota	Data not available		
Ohio	Public schools: 13,047; Other private settings: 4,823		
Oklahoma	Data not available		
Oregon Pre-K	Public schools: 797; Head Start: 5,481; Other public settings: 1,551		
Oregon Preschool Promise	Public schools: 751; Head Start: 253; Other public settings: 337; Other private settings: 390		
Pennsylvania RTL	Data not available		
Pennsylvania HSSAP	Public schools: 904; Head Start: 4,305; Other private settings: 1,983		
Pennsylvania K4 & SBPK	Data not available		
Pennsylvania PKC	Public schools: 5,894; Head Start: 6,378; Other private settings: 12,831; Unknown: 37		
Rhode Island	Public schools: 306; Head Start: 396; Other private settings: 12,031; Otherwin: 37 Public schools: 306; Head Start: 396; Other private settings: 378		
South Carolina	Public schools: 26,249; Head Start: 99; Other private settings: 2,274		
Tennessee	Data not available		
Texas	Data not available Data not available		
Vermont	Data not available		
	Public schools: 17,113; Other private settings: 544		
Virginia			
Washington Wost Virginia	Public schools: 7,539; Head Start: 1,646; Other public settings: 365; Other private settings: 3,941 <sup>9</sup>		
West Virginia Wisconsin 4K	Public schools: 13,534 <sup>4</sup>		
Wisconsin 4K Wisconsin HdSt	Data not available		
	Enrollment by grantee type: 3 Cooperative Educational Services Agency, 22 Private or public agencies, 5 Public Schools, 9 Tribal grantees <sup>6</sup> Public schools: 72		
Guam			

	ACCESS		
STATE	Preschool enrollment by operating schedule		
Alabama	Extended-day: 18,756		
Alaska	Data not available		
Arizona	Data not available <sup>11</sup>		
Arkansas	Extended-day: 20,186		
California CSPP	Extended-day: 44,014; Part-day: 96,906 <sup>10</sup>		
California TK	Data not available <sup>7</sup>		
Colorado	Data not available <sup>12</sup>		
Connecticut CDCC	Extended-day: 2,184; Part-day: 297		
Connecticut SR	Extended-day: 8,237; School-day: 2,099; Part-day: 1,627 <sup>7</sup>		
Connecticut Smart Start	School-day: 651		
Delaware	Data not available		
District of Columbia	Extended-day: 13,763		
Florida	Data not available		
Georgia	Extended-day: 80,493		
Hawaii	School-day: 415		
Illinois	School-day: 23,878; Part-day: 57,283		
Iowa Shared Visions	Extended-day: 1,000; School-day: 75; Part-day: 224°		
Iowa SWVPP	Data not available <sup>7</sup>		
Kansas Preschool Pilot	Extended-day: 171; School-day: 137; Part-day: 2,676 <sup>13</sup>		
Kansas PA AR	Extended-day: 652; School-day: 137; Part-day: 7,275 <sup>11</sup>		
Kentucky	Data not available		
Louisiana 8(g)	School-day: 2,296		
Louisiana LA 4	School-day: 15,313		
Louisiana NSECD	School-day: 1,232		
Maine	Data not available		
Maryland	Extended-day: 14,684; Part-day: 17,378		
Massachusetts UPK	Extended-day: 5,693; School-day: 1,186; Part-day: 104		
Massachusetts Chapter 70	Data not available		
Michigan	Extended-day: 33,872; Part-day: 3,268°		
Minnesota HdSt	Data not available		
Minnesota VPK/SRP	Extended-day: 815; School-day: 2,985; Part-day: 3,235		
Mississippi	Extended-day: 815; School-day: 2,985; Part-day: 3,235 School-day: 1,954 <sup>6</sup>		
Missouri PP	School-day: 1,311; Part-day: 19		
Missouri Pre-K FF	School-day: 3,596; Part-day: 862		
Montana	Extended-day: 103; School-day: 237		
Nebraska	Data not available		
Nevada	School-day: 2,139 <sup>11</sup>		
New Jersey Abbott	School-day: 46,419		
New Jersey ECPA	School-day: 2,474; Part-day: 3,331		
New Jersey ELLI	School-day: 99; Part-day: 230		
New Mexico	Extended-day: 3,209; School-day: 3,166; Part-day: 4,876		
New York	School-day: 98,096; Part-day: 28,206		
North Carolina	Extended-day: 29,509		
North Dakota	Data not available		
Ohio	Part-day: 17,870 <sup>6</sup>		
Oklahoma	School-day: 34,249; Part-day: 5,587; Determined locally: 2,770 <sup>7</sup>		
Oregon Pre-K	Extended-day: 343; Part-day: 7,570 <sup>3</sup>		
Oregon Preschool Promise	Extended-day: 423; School-day: 1,108		
Pennsylvania RTL	Data not available		
Pennsylvania HSSAP	Data not available		
Pennsylvania K4 & SBPK	School-day: 6,585; Part-day: 2,306		
Pennsylvania PKC	School-day: 23,491; Part-day: 1,649		
Rhode Island	School-day: 1,080		
South Carolina	Extended-day: 12,946; School-day: 15,676 <sup>10</sup>		
Tennessee	School-day: 17,879 <sup>4</sup>		
Texas	School-day: 138,554; Part-day: 100,367		
Vermont	Data not available		
Virginia	School-day: 17,122; Part-day: 535		
Washington	Extended-day: 506; School-day: 2,598; Part-day: 10,387		
West Virginia	School-day: 13,033; Part-day: 501 <sup>5</sup>		
Wisconsin 4K	Data not available <sup>5</sup>		
Wisconsin HdSt	Data not available		
Guam	School-day: 72		

#### OPERATING SCHEDULE

Natara 6 19 Story per veck1 Maria Determined locit/ Waters 34 hours per rocit/ Waters 77 Waters 77 Water		OPERATING SCHE	DULE
NameDetermined locally?Determined locally?Waters of Mouse per work?Mouse per work?Marker of Mouse per work?5 days per work?Advance Server of Mouse per work?5 days per work?Advance Server of Mouse per work?5 days per work?Californa TK3*5 days per work?Californa TK3*5 days per work?Concellated Start Server5 days per work?	STATE		
Variants34 hours get month?34 hours get month?Callerine CSPP3°5 days per versitCallerine CSP10°5 days per versitCallerine CSP3°3 days per versitCallerine CSP3 days per versit3 days per versitConnection CSPP5 days per versit5 days per versitConnection CSPP5 days per versit5 days per versitTotal Department locally?Determined locally?Determined Locally?Determined locally?State of Connection Start ACA5 days per versitState of Connection Start ACA5 days per versitState of Connection Start ACA5 days per versitState of Connection Start ACA6 days per versitState of Varient2 days per versitState of Connection Start ACA6 days per versitState of Varient2 days per versitState of Connection Start ACA6 days per versitState of Connection Start ACA6 days per versitState of Varient2 days per versitState of Connection Start ACA6 days per versitState of Connection S	Alabama	6.511	5 days per week <sup>11</sup>
Vetansa7°S day per verekCaldomia CSP3°S day per verekCaldomia TN3°S day per verekCaldomia CDCC10°S day per verekConsected CDCC10°S day per verekConsected CDCC10°S day per verekConsected Start StartAS day per verekConsected Start StartAS day per verekConsected Start StartAS day per verekConsected Start StartS day per verekConsected Start StartS day per verekConsected Start Start AS day per verekConsected Start Start Start Start AS day per verekConsected Start Start Start AS day per verekConsected Start	Alaska	Determined locally <sup>7</sup>	Determined locally <sup>7</sup>
Californi K         3*         5 days per week*           Colorado         2.5*         Determined locally*           Consolution CCC         10*         5 days per week           Consolution SNet         6         5 days per week           Consolution SNet         6         5 days per week           Consolution SNet         6.5         5 days per week           Con	Arizona	34 hours per month <sup>12</sup>	34 hours per month <sup>12</sup>
Carlorsolo         2.3 <sup>19</sup> Determines (bcal) <sup>10</sup> Consolo         2.3 <sup>19</sup> Determines (bcal) <sup>10</sup> Consolo Shurt Stat         2.9 <sup>10</sup> 5 days per work-           Consolo Shurt Stat         6         5 days per work-           Sindia         Determined localy <sup>10</sup> Determined localy           Consolo Shurt Stat         5 days per work-           Sindia         2.5         5 days per work-           Sindia Sindia Sindia         2.5         5 days per work-           Sindia Sindia Sindia         2.5         5 days per work-           Sindia Sindia Sindia <td>Arkansas</td> <td>710</td> <td>5 days per week</td>	Arkansas	710	5 days per week
Solvado         2.5°         Determined locally*           Sonrection SDCC         10°         5 days per week           Sonrection SSR         2.5°         5 days per week           Sonrection SSR         5.5         5 days per week           Trict of Columbia         6.5         5 days per week           Stand Mores         Net Hawaii Department of Einsensors varbolid any schoold any         5 days per week           Stand Mores         Net Hawaii Department of Einsensors varbolid any schoold any         5 days per week           Stand Mores         Net Hawaii Department of Einsensors varbolid any schoold any         5 days per week           Stand Mores         Net Hawaii Department of Einsensors varbolid any         5 days per week           Stand Mores         2.5°         Determined Hoully           Stand Mores         6.4         5 days per week           Stand Mores         6.7         5 days per week           Stand Mores         6.7         5 days per week           Stand Mores         6.7         5 days per week           Stand Mores         6.7 </td <td>California CSPP</td> <td>310</td> <td>5 days per week<sup>10</sup></td>	California CSPP	310	5 days per week <sup>10</sup>
Convention CDCC10°5 days per weekConvention CDCC3.0°5 days per weekConvention Smart Start45 days per weekConvention Smart Start6.55 days per weekDatest of Columbia6.55 days per weekConvention Smart Start6.55 days per weekConvention Start Start6.55 days per weekConvention Start Start6.55 days per weekConvention Start St	California TK	38	5 days per week <sup>8</sup>
Connector SR2.5%5. days per weekDetermined locally?5. days per weekDetermined locally?Determined locally?Stretch of Columbia6.5Soldsy per week5. days per weekStretch of Columbia6.5Soldsy per week5. days per weekWasiaPer Hawii Department of Educations school-day	Colorado	2.512	Determined locally <sup>12</sup>
Consisted Smart Start65 days per week2595 days per weekVisited Columbia6.55 days per weekiterationObtermined locallyDetermined locallyiterationRet Hunil Department of factation's schoolday schoolda5 days per weekiteration8.05 boars per week?5 days per weekconsisted VisionsNor minimum requirement?Determined locally?cons Shard VisionsAdv Shours per yearDetermined locally?consister ARA445 hours per yearDetermined locally?consister ARA445 hours per yearDetermined locally?consister ARA445 hours per yearDetermined locally?consister ARA45 hours per yearDetermined locally?consister ARA65 days per week?consister ARA2.5°5 days per week?consister ARA2.5°3 days per week?dataschuctus UPKDetermined locally?Determined locally?dataschuctus UPKS days per week?Gataschuctusdataschuctu	Connecticut CDCC	105	5 days per week
Conception Smart Start65 Gigs per weekDelevine3.5?5 days per weekSind Columbia6.55 days per weekSind Columbia0.25 days per weekSind Columbia0.55 days per weekSind Columbia <td>Connecticut SR</td> <td>2.58</td> <td>5 days per week</td>	Connecticut SR	2.58	5 days per week
Delawate         3.5°         5 days per week           Strict of Columbia         6.5         5 days per week           Strict of Columbia         6.5         5 days per week           Wasil         Per Hawil Department of Educations school-day school-d	Connecticut Smart Start	6	
Janti of Columbia6.55 digs per weekiordiaDetermined locally?Determined locally?iarogia6.55 digs per weeklowaiiPer Hawai Department of Calurator's schooldady schooldad5 digs per weeklowaii0.5 lowar per week?Determined locally?was Skorter VisionsNo minimum requirement?Determined locally?amate Practical Visions per yearDetermined locally?amate Practical Visions per yearDetermined locally?amate Practical Visions per yearDetermined locally?amate Visions Visions Per yearDetermined locally?amate Visions Visions Per yearDetermined locally?amate Visions Visions Visions Per yearDetermined locally?amate Visions Visions Per year Visions5 digs per week?farer2Determined locally?farer2Determined locally?farer2Determined locally?farer2Determined locally?farer2Determined locally?farer2Determined locally?farer2Determined locally?farer2Determined locally?farer2Determined locally?farer3 disp per week?farer3 disp per week?farer2Determined locall	Delaware	3.56	
Determined locally <sup>1</sup> Observation           isergia         6.5         5 days per veek           isergia         6.5         5 days per veek           isergia         2.5         5 days per veek           isses Shared Valors         No minimum requirement <sup>(1)</sup> Determined locally           vas Shared Valors         No minimum requirement <sup>(1)</sup> Determined locally           vas Shared Valors         At least 10 hours per year         Determined locally           vanase PhoreAool Plot         465 hours per year         Determined locally           vanase Shared Valors         64         5 days per veek           vanase NoreAool Plot         64         5 days per veek           vanase NoreAool Plot         64         5 days per veek           vanase NoreAool Plot         64         5 days per veek <sup>1</sup> vanase NoreAool Plot         64         5 days per veek <sup>2</sup> vanase NoreAool Plot         64         5 days per veek <sup>2</sup> vanase NoreAool Plot         64         5 days per veek <sup>2</sup> vanase NoreAool Plot         5 days per veek <sup>2</sup> 0           vanase NoreAool Plot         5 days per veek <sup>2</sup> 0           vanase NoreAool Plot         5 days per veek <sup>2</sup> 0	District of Columbia	6.5	
introji         6.5         5 days per verki           Itwaii         Per Haviii Department of Education's schoolday schoolday         5 days per verki           Inois         2.5         5 days per verki           swa Shared Visions         Ne minimum requirement'         Determined locally'           amas Preschool Plot         465 hours per year         Determined locally'           amas Preschool Plot         465 hours per year         Determined locally'           amas Preschool Plot         465 hours per year         Determined locally'           amas Preschool Plot         6'         5 days per verki           amas Preschool Plot         6'         5 days per verki           audiana NA         6'         5 days per verki           audiana NA         6'         5 days per verki           date         2'         Determined locally'           data for 2'         Determined locally'         Determined locally'           data for per day for part-day per granet'         4 days per verki'           data for per verki per granet'         Determined locally'           datachuetts UR         Determined locally'         Determined locally'           data for per data for per data per verki'         Determined locally'           dataschuetts UR         Determined locally'	lorida	Determined locally <sup>9</sup>	* 1
Per Havail Department of Education's school-day schoulie (BQ 5 Dours per veek)         5 days per veek           minis         2.5         5 days per veek           mes Shard Wiken         No minimum regurement?         Determined locably           mes Shard Wiken         At least 10 hours per veek?         Determined locably           mass PA.A         465 hours per year         Determined locably           mass PA.A         465         S days per veek           voising BQ         6 <sup>4</sup> S days per veek           outsing AQ         6 <sup>4</sup> S days per veek           outsing AQ         6 <sup>4</sup> S days per veek           outsing AQ         6 <sup>4</sup> S days per veek <sup>1</sup> outsing AQ         6 <sup>4</sup> S days per veek <sup>1</sup> outsing AQ         6 <sup>4</sup> S days per veek <sup>1</sup> outsing AQ         6 <sup>4</sup> S days per veek <sup>1</sup> fared         2 <sup>51</sup> S days per veek <sup>1</sup> fared         2 <sup>51</sup> S days per veek <sup>1</sup> fared         2 <sup>51</sup> S days per veek <sup>1</sup> fared totably         Determined locally <sup>1</sup> fared totably         Determined locally <sup>1</sup> fared dotably         Determined locally <sup>1</sup> fare	ieorgia	*	,
lineis     2.5     5 days per week       sex Stard Vicens     No minum requirement"     Determined locally'       sex Stard Vicens     At least 10 hours per year     Determined locally       anas P.A.R     465 hours per year     Determined locally       circulary     2.5°     Determined locally       circulary     2.5°     Determined locally       circulary     2.5°     Determined locally       circulary     2.5°     S days per week       daries     2°     Determined locally'       Assachuests Chapter 70     Determined locally'     Determined locally'       daries de VPCKPP     30 hours per day for part day programs''     4 days per week'       difficion     3 hours per day for part day programs''     4 days per week'       difficion PP     3°     Determined locally'       fiftescort PPC     30 hours per day for part day programs''     4 days per week'       difficion PP     3°     Determined locally'       fiftescort PPC     No minimum requrement     Determined locally'<		Per Hawaii Department of Education's school-day schedule	
Sear Stand         No minimum requirement"         Determined locally'           anass Preschool Pilot         465 hours per year         Determined locally           anass Preschool Pilot         465 hours per year         Determined locally           anass Preschool Pilot         465 hours per year         Determined locally           anass Preschool Pilot         461         5 days per week           ouisiana BQ         6 <sup>4</sup> 5 days per week           ouisiana NSECD         6 <sup>41</sup> 5 days per week           fande         2 <sup>10</sup> Determined locally'           fasse churets UPK         Determined locally'           fasse churets Chapter 70         Determined locally'         Determined locally'           fasse churets Chapter 70         Determined locally'         Determined locally'           fasse date the Chapter 70         Determined locally'         Determined locally'           fasse date the Chapter 70         Determined locally'         Determined locally'           fasses the VEKSRP         320 instructional hours per day for part-day programs ''a         4 days per week'           fasses the VEKSRP         320 instructional hours per days and the chapter days and the ch	linois		5 davs per week
Svers SWPP     At least 10 hours per veok <sup>2</sup> Determined locally <sup>2</sup> arasas Pickhool Plot     465 hours per year     Determined locally       arasas VA AR     466 hours per year     Determined locally <sup>2</sup> arintudy     2.51     Determined locally <sup>2</sup> outisian SQ     647     5 days per week       outisian SKCD     647     5 days per week       doublen ASECD     647     5 days per week       dariant SKCD     647     5 days per week <sup>1</sup> dariant SKCD     647     5 days per week <sup>1</sup> dariant SKCD     647     5 days per week <sup>1</sup> darsachutetts UPK     Determined locally <sup>4</sup> Determined locally <sup>4</sup> darsachutets UPK     Determined locally <sup>4</sup> Determined locally <sup>4</sup> darsachutets UPK     Determined locally <sup>4</sup> Determined locally <sup>4</sup> diresota VFK/SRP     350 instructional hours per school year <sup>4</sup> 5 days per week <sup>4</sup> dissourd PP     3 <sup>4</sup> 5 days per week <sup>4</sup> dissourd PP     3 <sup>4</sup> 5 days per week <sup>4</sup> dissourd PP     3 <sup>4</sup> 5 days per week <sup>4</sup> dissourd PP     3 <sup>4</sup> 5 days per week <sup></sup>			
anas PA AR     465 hours per year     Determined locally       anas PA AR     465 hours per year     Determined locally       anas PA AR     465 hours per year     Determined locally       outsians BA AR     61     5 days per week       outsians BA AR     61     5 days per week       outsians DA AR     61     5 days per week       ana     21     Determined locally'       darked     25'     5 days per week       anas DSECD     64     5 days per week'       darked     25'     5 days per week'       darked     25'     5 days per week''       darked     25'     5 days per week''       darked     25'     5 days per week''       darked     25'     Determined locally'       darked to the Start per dark for part-day programs''     4 days per week''       darked to the Start per week'     5 days per week'       darked to the Start per week'     5 days per week'       dissouid PR     3' isourd per week'       dissouid PR     3' bors per week'       dissouid PR     5'     Determined locally'       descuid PR     3'     Determined locally'       descuid PR     5'     Determined locally'       descuid PR     3'     Determined locally'       descuid			
anass PA AR     465 hours per year     Determined locally       entucky     2.5°     Obtermined locally       ouisian IA 4     6°     5 days per week       ouisian IA 4     6°     5 days per week       ouisian IA 4     6°     5 days per week       daine     2°     Determined locally <sup>1</sup> daine     2°     S days per week       daine     2°     S days per week       dassachusetts UPK     Determined locally <sup>1</sup> Determined locally <sup>1</sup> dassachusetts UPK     Determined locally <sup>1</sup> Determined locally <sup>1</sup> dassachusetts UPK     Determined locally <sup>1</sup> Otermined locally <sup>1</sup> dassachusetts UPK     Determined locally <sup>1</sup> Otermined locally <sup>1</sup> dissassippi     4 days per week <sup>1</sup> Otermined locally <sup>1</sup> dinnessto UPK/SPP     30 instructional hours per school yean <sup>4</sup> Otermined locally <sup>1</sup> dissassippi     4 <sup>4</sup> 5 days per week <sup>1</sup> dissassippi     5 <sup>5</sup> Determined locally <sup>1</sup> dissassippi     5 <sup>4</sup> Sdays per week <sup>1</sup>			
entucky     2.5 <sup>4</sup> Determined locally <sup>2</sup> ouisana R(g)     6 <sup>9</sup> 5 days per week       ouisana NSECD     6 <sup>4</sup> 5 days per week       dale     2     Determined locally <sup>4</sup> fane     2     Determined locally <sup>4</sup> fangland     2.5 <sup>12</sup> 5 days per week       dassachuetts Chapter 70     Determined locally <sup>4</sup> Determined locally <sup>4</sup> fassachuetts Chapter 70     Determined locally <sup>4</sup> Determined locally <sup>4</sup> filessachuetts Chapter 70     Determined locally <sup>4</sup> Determined locally <sup>4</sup> filessachuetts Chapter 70     Determined locally <sup>4</sup> Determined locally <sup>4</sup> filessachuetts Chapter 70     Determined locally <sup>4</sup> Determined locally <sup>4</sup> filessachuetts Chapter 70     Determined locally <sup>4</sup> Determined locally <sup>4</sup> filessachuetts Chapter 70     Determined locally <sup>4</sup> Determined locally <sup>4</sup> filessachuetts Chapter 70     Determined locally <sup>4</sup> Determined locally <sup>4</sup> filessachuetts Chapter 70     Determined locally <sup>4</sup> Determined locally <sup>4</sup> filessachuetts Chapter 70     Determined locally     Determined locally       filessachuetts Chapter 70     Salay per week     Determined locally       filessachuetts Chapter 70     Determined locally     Determined locally       filessachuetts Chapter 70     Salay p			
outsine NSCD     6'     5 days per week       outsisan NSCD     6'     5 days per week       taine     2's     5 days per week       taine     2's     5 days per week       taines     2's     5 days per week       tassachuetts UK     Determined locally <sup>1</sup> Determined locally <sup>1</sup> tassachuetts Chapter 70     Determined locally <sup>1</sup> Determined locally <sup>1</sup> tassachuetts Chapter 70     Determined locally <sup>1</sup> Determined locally <sup>1</sup> timescot VKSRP     350 instructional hours per school year <sup>1</sup> Determined locally <sup>1</sup> timescot VKSRP     350 instructional hours per school year <sup>1</sup> Determined locally <sup>1</sup> tissuspip     4'     5 days per week <sup>1</sup> tissuspip     3'     Determined locally <sup>1</sup> tissuspip     3'     A'       tissuspip     3'     Determined locally <sup>1</sup> tissuspip     5'     5 days per wee			,
ouisiana LÁ 4     6 <sup>1</sup> 5 days per week       ouisiana NSECD     6 <sup>1</sup> 5 days per week       tariyand     2.5 <sup>13</sup> 5 days per week <sup>10</sup> targland     2.5 <sup>13</sup> 5 days per week <sup>10</sup> tasachusetts VK     Determined locally <sup>4</sup> Determined locally <sup>4</sup> tasachusetts Chapter 70     Determined locally <sup>4</sup> Determined locally <sup>4</sup> tasachusetts Chapter 70     Determined locally <sup>4</sup> Determined locally <sup>4</sup> tasachusetts Chapter 70     Determined locally <sup>4</sup> Determined locally <sup>4</sup> tasachusetts Chapter 70     Determined locally <sup>4</sup> Determined locally <sup>4</sup> tinnestot HS1     Determined locally <sup>4</sup> Determined locally <sup>4</sup> tinnestot VFKSRP     350 instructional hours per school year <sup>8</sup> Determined locally       tissouri PP     3 <sup>3</sup> Determined locally       tissouri PP     3 <sup>3</sup> Determined locally       tissouri PP     5     Determined locally       tissouri PP     5     Determined locally       tissouri PP     5     Determined locally       tissouri PP     2.5 <sup>1</sup> Determined locally       tissouri PP     2.5 <sup>1</sup> S days per week       tissouri PP     2.5 <sup>1</sup> S days per week       tissouri PP     2.5 <sup>1</sup> S days per week       tisw Jensey Abbott <td>, ,</td> <td></td> <td></td>	, ,		
ouisiana NSECD     6 <sup>4</sup> 5 days per week       taine     2 <sup>5</sup> 5 days per week <sup>13</sup> taspalnad     2.5 <sup>12</sup> 5 days per week <sup>13</sup> tassachusetts UPK     Determined locally <sup>4</sup> tassachusetts Chapter 70     Determined locally <sup>6</sup> timestot VK/SRP     330 instructional hours per scholy earl <sup>8</sup> timestot VK/SRP     330 instructional hours per scholy earl <sup>8</sup> tississippi     4 <sup>4</sup> 5 days per week <sup>4</sup> tississippi     5 <sup>5</sup> Determined locally <sup>4</sup> tississippi     6 <sup>4</sup> 5 days per week <sup>4</sup> tississippi     6 <sup>4</sup> 5 days per week       tississippi     6 <sup>4</sup> 5 days per week       tississippi     5 <sup>5</sup> Determined locally <sup>6</sup> tississippi     5 days per week   <	.0.		
faine         2'         Determined locally <sup>6</sup> laryland         2.5 <sup>12</sup> 5 days per week <sup>10</sup> Basachusetts UPK         Determined locally <sup>6</sup> Determined locally <sup>6</sup> Massachusetts Chapter 70         Determined locally <sup>6</sup> Determined locally <sup>6</sup> Minesota HdSt         Determined locally <sup>6</sup> Determined locally <sup>6</sup> Minesota VPK/SRP         350 instructional hours per school year <sup>8</sup> Determined locally <sup>6</sup> Minesota VPK/SRP         350 instructional hours per school year <sup>8</sup> Determined locally <sup>6</sup> Missuid PP         3'         Determined locally           Missuid PP         3'         Determined locally           Missuid Pre-K FF         No minitum requirement         Determined locally           Martinal         5.5'         Determined locally           Versage ZDFA         2.5'         Determined locally           Levada         5         Determined locally           Levada         5         Determined locally           Leva Jersey ZDFA         2.5'         5 days per week           Leva Jersey ZDFA         2.5'         5 days per week           Leva Jersey ZDFA         2.5'         5 days per week           Leva Jersey ZDFA         2.5'			
faryland       2.51°       S days per week <sup>13</sup> dasachustst SPK       Determined locally <sup>4</sup> Determined locally         Masachustst Chapter 70       Determined locally       Determined locally         fileligan       3 hours per day for part-day programs <sup>10</sup> 4 days per week <sup>13</sup> filenesota HdSt       Determined locally       Determined locally         finnesota HdSt       Determined locally       Determined locally         fississippi       4°       5 days per week <sup>13</sup> fississippi       4°       5 days per week <sup>14</sup> forstana       5.57       Determined locally <sup>14</sup> forstana       5.57       Determined locally <sup>14</sup> leva Jersey ELU       2.59       5 days per week         leva Jersey ELU       2.59       5 days per week         leve Moxico       2.51       5 days per week         loft Carolina       6.5       5 days per week         loft Carolina       2.57       5 days per week         loft Ca			3
Jassachusetts UPK         Determined locally <sup>4</sup> Determined locally <sup>4</sup> Jassachusetts Chapter 70         Determined locally <sup>3</sup> Determined locally <sup>4</sup> Jassachusetts Chapter 70         Determined locally <sup>3</sup> Determined locally <sup>4</sup> Innesota VPK/SRP         350 instructional hours per school year <sup>4</sup> Determined locally <sup>4</sup> Issuid PP         3 <sup>3</sup> Determined locally <sup>4</sup> Issuid PP         3 <sup>3</sup> Determined locally <sup>4</sup> Issuid Pro-K FF         No minimum requirement         Determined locally <sup>4</sup> Issuid Pro-K FF         No minimum requirement         Determined locally <sup>4</sup> Issuid Pro-K FF         No minimum requirement         Determined locally <sup>4</sup> Issuid Pro-K FF         No minimum requirement         Determined locally <sup>4</sup> Issuid Pro-K FF         No minimum requirement         Determined locally <sup>4</sup> Issuid Pro-K FF         No minimum requirement         Determined locally <sup>4</sup> Issuid Pro-K FF         No minimum requirement         Determined locally <sup>4</sup> Issuid Pro-K         5         days per week           Issuid Pro-K         5         days per week           Issuid Pro-S         5 days per week         Determined locally <sup>4</sup> Issuid Pro-	laine		, ,
Iteraschusetts Chapter 70         Determined locally <sup>A</sup> Determined locally <sup>A</sup> Itchigan         3 hours per day for part-day programs <sup>10</sup> 4 days per week <sup>11</sup> Innesota MCS         Determined locally <sup>A</sup> Determined locally <sup>A</sup> Innesota VPK/SRP         350 instructional hours per school year <sup>A</sup> Determined locally <sup>A</sup> Itersstippi         4 <sup>A</sup> S days per week           Itersstippi         6 <sup>A</sup> S days per week           Itersstippi         6 <sup>A</sup> S days per week           Iters y ELLI         2.5 <sup>A</sup> S days per week           Iter y Tersstippi         2.5 <sup>A</sup> S days per week           Iter y Tersstippi         3.5 <sup>A</sup> Determined locally <sup>A</sup>	1aryland	2.5 <sup>12</sup>	5 days per week <sup>13</sup>
itchigan       3 hours per day for part-day programs <sup>10</sup> 4 days per week <sup>1</sup> innesota HdSt       Determined locally <sup>k</sup> Determined locally <sup>k</sup> innesota VRVSRP       350 instructional hours per school year <sup>a</sup> Determined locally <sup>k</sup> itsissippi       4 <sup>k</sup> 5 days per week <sup>k</sup> itsissouri PP       3 <sup>k</sup> Determined locally         itsissippi       4 <sup>k</sup> 5 days per week <sup>k</sup> itsissouri Pre-K FF       No minimum requirement       Determined locally         tottana       5.5 <sup>k</sup> Determined locally         tottana       5       Determined locally         tevada       5       Determined locally <sup>10</sup> tevada       5       S days per week         teva Jersey ZELL       2.5 <sup>k</sup> S days per week         teva Vork       2.5 <sup>k</sup> S days per week         torth Carolina       6.	lassachusetts UPK	Determined locally <sup>4</sup>	Determined locally <sup>4</sup>
tinnesota HdStDetermined locally <sup>a</sup> Determined locally <sup>a</sup> tinnesota VPK/SRP350 instructional hours per school year <sup>A</sup> Determined locally <sup>a</sup> tississippi4 45 days per week <sup>A</sup> tissouri PP3 <sup>a</sup> Determined locally <sup>a</sup> tissouri PR3 <sup>a</sup> Determined locallytissouri Pre-K FFNo minimum requirementDetermined locallytebraska12 hours per week <sup>a</sup> Determined locally <sup>a</sup> tebraska12 hours per week <sup>a</sup> Determined locally <sup>a</sup> tevada5Determined locally <sup>a</sup> tevadas5S days per weekteva Jersey ECPA2.5 <sup>a</sup> 5 days per weektew Jersey ELU2.5 <sup>a</sup> 5 days per weektew Mexico2.5 <sup>b</sup> 5 days per weektew Mexico2.5 <sup>b</sup> 5 days per weektew Mexico2.5 <sup>b</sup> 5 days per weektorth DakotaDetermined locallybion2.5 <sup>b</sup> 5 days per weekoth DakotaDetermined locallybion2.5 <sup>b</sup> 5 days per weekbion2.5 <sup>b</sup> 5 days per	lassachusetts Chapter 70	Determined locally <sup>5</sup>	Determined locally <sup>5</sup>
Hinnesota VPK/SRP     350 instructional hours per school year <sup>A</sup> Determined locally <sup>A</sup> Hississippi     4 <sup>a</sup> 5 days per week <sup>A</sup> Hissouri PP     3 <sup>5</sup> Determined locally <sup>A</sup> Itssouri Pre-K FF     No minimum requirement     Determined locally <sup>A</sup> Ideraka     12 hours per week <sup>A</sup> Determined locally <sup>A</sup> Ideraka     12 hours per week <sup>A</sup> Determined locally <sup>A</sup> Ideraka     12 hours per week <sup>A</sup> Determined locally <sup>A</sup> Idew Jersey Abbott     6 <sup>A</sup> 5 days per week       Idew Jersey ECPA     2.5 <sup>a</sup> 5 days per week       Idew Jersey ELU     2.5 <sup>a</sup> 5 days per week       Idew Vork     2.5 <sup>a</sup> 5 days per week       Ider Macia     6.5     5 days per week       Ider Macia     0.5     5 days per week <sup>A</sup> Ider Macia     0.5     5 days per week <sup>A</sup> Ider Macia     0.5     5 days per w	lichigan	3 hours per day for part-day programs <sup>10</sup>	4 days per week <sup>11</sup>
Hississippi       4 <sup>4</sup> 5 days per week <sup>4</sup> Hissouri PP       3 <sup>9</sup> Determined locally <sup>6</sup> Hissouri Pre-K FF       No minimum requirement       Determined locally         Aontana       5.57       Determined locally <sup>6</sup> Ievada       5       Determined locally <sup>12</sup> Ievada       5       Determined locally <sup>12</sup> Iew Jersey Abbott       6 <sup>7</sup> 5 days per week         Iew Jersey ECPA       2.5 <sup>9</sup> 5 days per week         Iew Jersey ECPA       2.5 <sup>9</sup> 5 days per week         Iew Mexico       2.5 <sup>9</sup> 5 days per week         Iew Mexico       2.5 <sup>9</sup> 5 days per week         Iorth Dakota       Determined locally       Determined locally         Iorth Dakota       Determined locally       Determined locally         Dregon Pre-K       3.5 <sup>4</sup> Determined locally         Dregon Pre-K       3.5 <sup>4</sup> Determined locally <sup>6</sup> Dregon Pre-K       5	1innesota HdSt	Determined locally <sup>8</sup>	Determined locally <sup>8</sup>
Hissispipi         4 <sup>4</sup> 5 days per week <sup>4</sup> Missouri PP         3 <sup>3</sup> Determined locally <sup>4</sup> Missouri PP         No minimum requirement         Determined locally           Montana         5.5 <sup>7</sup> Determined locally           Ideraska         12 hours per week <sup>5</sup> Determined locally           Ideraska         12 hours per week <sup>5</sup> Determined locally           Idew Jensey Abbott         6 <sup>7</sup> 5 days per week           Idew Jensey CPA         2.5 <sup>9</sup> 5 days per week           Idew Jensey ECPA         2.5 <sup>9</sup> 5 days per week           Idew Jensey ELU         2.5 <sup>9</sup> 5 days per week           Idew Mexico         2.5 <sup>9</sup> 5 days per week           Idew The Colally <sup>4</sup> 5.5 <sup>14</sup> 5 d	linnesota VPK/SRP	350 instructional hours per school year <sup>8</sup>	Determined locally <sup>8</sup>
Alasouri PP       3'       Determined locally <sup>6</sup> Alssouri PP-K FF       No minimum requirement       Determined locally         Antana       5.5'       Determined locally <sup>5</sup> lebraska       12 hours per week <sup>5</sup> Determined locally <sup>12</sup> levada       5       Determined locally <sup>12</sup> levada       5       Determined locally <sup>12</sup> lew Jersey CPA       2.5 <sup>1</sup> 5 days per week         lew Jersey CPA       2.5 <sup>1</sup> 5 days per week         lew Vork       2.5 <sup>1</sup> 5 days per week         lew Mexico       2.5 <sup>1</sup> 5 days per week         lew York       2.5 <sup>1</sup> 5 days per week         loarth Carolina       6.5       5 days per week         loarth Carolina       6.5       5 days per week         loarth Carolina       2.5 <sup>4</sup> Determined locally         bhio       2.5 <sup>6</sup> Determined locally         Viscon Pre-K       3.5 <sup>6</sup> Determined locally <sup>6</sup> pregon Preschool Promise       Determined locally <sup>6</sup> <td< td=""><td>lississippi</td><td></td><td>5 days per week<sup>6</sup></td></td<>	lississippi		5 days per week <sup>6</sup>
Anntana       5.5 <sup>1</sup> Determined locally         Jebraska       12 hours per week <sup>3</sup> Determined locally <sup>2</sup> Jeevada       5       Determined locally <sup>2</sup> Jeevada       6 <sup>1</sup> 5 days per week         Jeew Jersey Abbott       6 <sup>1</sup> 5 days per week         Jeew Jersey ECPA       2.5 <sup>9</sup> 5 days per week         Jeew Mexico       2.5 <sup>5</sup> Determined locally         Jeew Moxico       2.5 <sup>5</sup> Determined locally         Jeew York       2.5 <sup>4</sup> 5 days per week         Jorth Carolina       6.5       5 days per week         Jorth Dakota       Determined locally       Determined locally         Difo       2.5 <sup>6</sup> Determined locally         Dregon Pre-K       3.5 <sup>4</sup> Determined locally         Dregon Pre-K       3.5 <sup>4</sup> Determined locally <sup>4</sup> Vergon Preschool Promise       Determined locally <sup>6</sup> Determined locally <sup>4</sup> Vergon Preschool Promise       Determined locally <sup>6</sup> Determined locally <sup>6</sup> Vergon Preschool Promise       Determined locally <sup>6</sup> Determined locally <sup>6</sup> Vergon Preschool Promise       Determined locally <sup>6</sup> Gays per week         Ionnsylvania KSA       2.5       5 days per	/issouri PP	35	Determined locally <sup>6</sup>
Anntana       5.5 <sup>1</sup> Determined locally         Jebraska       12 hours per week <sup>3</sup> Determined locally <sup>2</sup> Jeevada       5       Determined locally <sup>2</sup> Jeevada       6 <sup>1</sup> 5 days per week         Jeew Jersey Abbott       6 <sup>1</sup> 5 days per week         Jeew Jersey ECPA       2.5 <sup>9</sup> 5 days per week         Jeew Mexico       2.5 <sup>5</sup> Determined locally         Jeew Moxico       2.5 <sup>5</sup> Determined locally         Jeew York       2.5 <sup>4</sup> 5 days per week         Jorth Carolina       6.5       5 days per week         Jorth Dakota       Determined locally       Determined locally         Difo       2.5 <sup>6</sup> Determined locally         Dregon Pre-K       3.5 <sup>4</sup> Determined locally         Dregon Pre-K       3.5 <sup>4</sup> Determined locally <sup>4</sup> Vergon Preschool Promise       Determined locally <sup>6</sup> Determined locally <sup>4</sup> Vergon Preschool Promise       Determined locally <sup>6</sup> Determined locally <sup>6</sup> Vergon Preschool Promise       Determined locally <sup>6</sup> Determined locally <sup>6</sup> Vergon Preschool Promise       Determined locally <sup>6</sup> Gays per week         Ionnsylvania KSA       2.5       5 days per	/issouri Pre-K FF	No minimum requirement	Determined locally
Iebraska     12 hours per week <sup>5</sup> Determined locally <sup>5</sup> levada     5     Determined locally <sup>12</sup> lew Jersey Abbott     67     5 days per week       lew Jersey ECPA     2.5°     5 days per week       lew Jersey ECPA     2.5°     5 days per week       lew Jersey ELLI     2.5°     5 days per week       lew Mexico     2.5°     5 days per week       lew York     2.5°     5 days per week       lorth Carolina     6.5     5 days per week       lorth Dakota     Determined locally     Determined locally       Dhio     2.5°     Determined locally       Wahoma     2.5°     5 days per week <sup>1</sup> Oregon Pre-K     3.5°     Determined locally <sup>6</sup> Determined locally <sup>6</sup> Determined locally <sup>6</sup> Dregon Pre-K     3.5°     Determined locally <sup>6</sup> rensylvania RTL     2.5     5 days per week       ennsylvania RTSAP     3.5°     Determined locally <sup>6</sup> ennsylvania RKC     2.5     5 days per week       outh Carolina     CERDEP: 6.5; EIA 4K: 4°°     5 days per week       ennessee     5.54     5 days per week       ennessee     5.54     5 days per week       erinessee     5.5 <sup>6</sup> 5 days per week       vashington     2		1	Determined locally
iew Jersey Abbott       6'       5 days per week         lew Jersey Abbott       6'       5 days per week         lew Jersey ECPA       2.5"       5 days per week         lew Mersey ELLI       2.5"       5 days per week         lew Mexico       2.5"       Determined locally         lew York       2.5"       5 days per week         lorth Carolina       6.5       5 days per week         lorth Dakota       Determined locally       Determined locally         Dhio       2.5"       Determined locally         Xahoma       2.5"       5 days per week         Jorth Dakota       Determined locally       Determined locally         Determined locally       Determined locally       Determined locally         Xahoma       2.5"       5 days per week         Oregon Preschool Promise       Determined locally <sup>a</sup> Determined locally <sup>a</sup> Person Preschool Promise       Determined locally <sup>a</sup> Determined locally <sup>a</sup> Iennsylvania RTL       2.5       5 days per week       S         Iennsylvania RTQ       2.5°       5 days per week       S         Iennsylvania RTQ       2.5°       5 days per week       S         Iennsylvania K& & SBPK       2.5       5 days per w			5
iew Jersey Abbott       67       5 days per week         lew Jersey ECPA       2.5%       5 days per week         lew Jersey ELLI       2.5%       5 days per week         lew Mexico       2.5%       Determined locally         lew York       2.5%       5 days per week         loth Carolina       6.5       5 days per week         loth Carolina       6.5       5 days per week         loth Dakota       Determined locally       Determined locally         bhio       2.5%       Determined locally         Xkahoma       2.5%       Determined locally         Notes       3.5%       Determined locally         Vergon Pre-K       3.5%       Determined locally%         Pregon Preschool Promise       Determined locally%       Determined locally%         ennsylvania RTL       2.5       5 days per week         ennsylvania KL & SBPK       2.5       5 days per week         outh Carolina       CERDEP: 6.5; ELA 4K: 4***       5 days per week         outh Carolina       CERDEP: 6.5; ELA 4K: 4***       5 days per week         ermont       10 hours per week       5 days per week         ermont       10 hours per week       5 days per week         firginia       3**			,
lew Jersey ECPA       2.5 <sup>a</sup> 5 days per week         lew Jersey ELL       2.5 <sup>a</sup> 5 days per week         lew Verk       2.5 <sup>a</sup> Determined locally         lew York       2.5 <sup>a</sup> 5 days per week         lorth Carolina       6.5       5 days per week         lorth Dakota       Determined locally       Determined locally         yhio       2.5 <sup>a</sup> 5 days per week         lorth Dakota       Determined locally       Determined locally         yhio       2.5 <sup>a</sup> 5 days per week <sup>a</sup> lorth Dakota       Determined locally       Determined locally         yhio       2.5 <sup>a</sup> Determined locally         pregon Pre-K       3.5 <sup>a</sup> Determined locally <sup>a</sup> orgen Preschool Promise       Determined locally <sup>a</sup> Determined locally <sup>a</sup> ennsylvania RTL       2.5       5 days per week         ennsylvania K4 & SBPK       2.5       5 days per week         nouth Carolina       CERDEP: 6.5; EIA 4K: 4 <sup>10</sup> 5 days per week         ennsylvania PKC       2.5 <sup>a</sup> 5 days per week         ennessee       5.5 <sup>d</sup> 5 days per week         ennsylvania PKC       2.5 <sup>a</sup> 5 days per week         ermont <td< td=""><td></td><td></td><td>,</td></td<>			,
lew Jersey ELLI2.5°5 days per weeklew Mexico2.5°Determined locallylew Work2.545 days per weeklow York2.545 days per weeklow Tork0.55 days per weeklow Tor DakotaDetermined locallyDetermined locallybio2.5%Determined locallybio2.5%5 days per week*low Segon Pre-K3.54Determined locally*pregon Pre-K3.54Determined locally*ennsylvania RTL2.55 days per weekennsylvania RTL2.55 days per weekennsylvania HSSAP3.5%Determined locally*ennsylvania PKC2.5%5 days per weekhode Island65 days per weekouth CarolinaCERDEP: 6.5; EIA 4K: 41°5 days per weekennsee5.545 days per weekermont10 hours per weekDetermined locally*rignia31°5 days per weekvasa345 days per			* 1
lew Mexico       2.5 <sup>5</sup> Determined locally         lew York       2.5 <sup>4</sup> 5 days per week         lorth Carolina       6.5       5 days per week         lorth Dakota       Determined locally       Determined locally         bhio       2.5 <sup>6</sup> Determined locally         bhio       2.5 <sup>6</sup> Determined locally         Vegon Pre-K       3.5 <sup>4</sup> Determined locally <sup>6</sup> Dregon Pre-K       3.5 <sup>4</sup> Determined locally <sup>8</sup> oregon Pre-K       3.5 <sup>4</sup> Determined locally <sup>8</sup> ennsylvania RTL       2.5       5 days per week         ennsylvania RTL       2.5       5 days per week         ennsylvania K4 & SBPK       2.5       5 days per week         ennsylvania K4 & SBPK       2.5       5 days per week         ennsylvania PKC       2.5 <sup>6</sup> 5 days per week         outh Carolina       CERDEP: 6.5; EIA 4K: 4 <sup>10</sup> 5 days per week         ennessee       5.5 <sup>4</sup> 5 days per week         ermont       10 hours per week       Determined locally <sup>4</sup> ermont       2.5 <sup>6</sup> Determined locally <sup>4</sup> Visconsin 4K       2.5 <sup>6</sup> 5 days per week <sup>5</sup> Visty figinia       3 <sup>10</sup> 5			
iew York       2.54       5 days per week         lorth Carolina       6.5       5 days per week         lorth Dakota       Determined locally       Determined locally         Dhio       2.5%       Determined locally         Dklahoma       2.5%       5 days per week <sup>8</sup> Dregon Pre-K       3.54       Determined locally <sup>5</sup> Dregon Pre-K       3.54       Determined locally <sup>6</sup> ennsylvania RTL       2.5       5 days per week         ennsylvania RTC       2.54       5 days per week         ennsylvania RTC       2.54       5 days per week         onth Carolina       CERDEP: 6.5; EIA 4K: 4 <sup>10</sup> 5 days per week         ennessee       5.54       5 days per week         exas       3 <sup>4</sup> 5 days per week         ermont       10 hours per week       Determined locally <sup>8</sup> irignia       3 <sup>10</sup> 5 days per week <sup>3</sup> Vashington       2.5 <sup>10</sup> Determined locally <sup>11</sup> Vashington       2.5 <sup>10</sup> Determined locally <sup>11</sup>	,		
Jorth Carolina       6.5       5 days per week         Jorth Dakota       Determined locally       Determined locally         Jhio       2.5°       Determined locally         Jordy Data       2.5°       Determined locally         Jordy Data       2.5°       Determined locally         Dregon Pre-K       3.5°       Determined locally <sup>6</sup> Dregon Pre-K       3.5°       Determined locally <sup>6</sup> pregon Preschool Promise       Determined locally <sup>8</sup> Determined locally <sup>6</sup> ennsylvania RTL       2.5       5 days per week         ennsylvania RTL       2.5       5 days per week         ennsylvania RTK       2.5       5 days per week         ennsylvania RK4 & SBPK       2.5       5 days per week         ennsylvania PKC       2.5°       5 days per week         outh Carolina       CERDEP: 6.5; EIA 4K: 4 <sup>10</sup> 5 days per week         ennessee       5.5°       5 days per week         ermont       10 hours per week       Determined locally <sup>6</sup> irignia       3 <sup>10</sup> 5 days per week         Vashington       2.5 <sup>10</sup> Determined locally <sup>11</sup> Vest Virginia       1,500 minutes (25 hours) per week <sup>5</sup> At least 4 days per week <sup>6</sup>			
Jorth DakotaDetermined locallyDetermined locallyDhio2.5°Determined locallyDklahoma2.5°5 days per week°Dregon Pre-K3.5°Determined locally°Determined Iocally®Determined locally°Pregon Preschool PromiseDetermined locally°ennsylvania RTL2.55 days per weekennsylvania RTL2.55 days per weekennsylvania KSAP3.5°Determined locally°ennsylvania KSAP2.55 days per weekennsylvania KSAP2.5°5 days per weekennsylvania FKC2.5°5 days per weekhode Island65 days per weekouth CarolinaCERDEP: 6.5; EIA 4K: 41°5 days per weekexas3°5 days per weekermont10 hours per weekDetermined locally°iriginia3°5 days per weekvashington2.5°Determined locally°Vest Virginia1,500 minutes (25 hours) per week <sup>5</sup> At least 4 days per week <sup>6</sup> Visconsin HdSt3.5°Determined locally°			
Join of the second s	· · · · · · · · · · · · · · · · · · ·		* 1
Dicklahoma2.5 <sup>8</sup> 5 days per weekDregon Pre-K3.5 <sup>4</sup> Determined locally5Dregon Preschool PromiseDetermined locally8Determined locally8Dregon Preschool PromiseDetermined locally8Determined locally8ennsylvania RTL2.55 days per weekennsylvania HSSAP3.5 <sup>6</sup> Determined locally6ennsylvania K4 & SBPK2.55 days per weekennsylvania K4 & SBPK2.55 days per weekennsylvania PKC2.5 <sup>6</sup> 5 days per weekhode Island65 days per weekouth CarolinaCERDEP: 6.5; EIA 4K: 4 <sup>10</sup> 5 days per weekennessee5.5 <sup>4</sup> 5 days per weekexas3 <sup>4</sup> 5 days per weekernot10 hours per weekDetermined locally6firginia3 <sup>10</sup> 5 days per weekVashington2.5 <sup>10</sup> Determined locally11Vest Virginia1,500 minutes (25 hours) per week <sup>5</sup> At least 4 days per week <sup>5</sup> Visconsin HdSt3.5 <sup>7</sup> Determined locally7			,
Dregon Pre-K3.54Determined locally8Dregon Preschool PromiseDetermined locally8Determined locally9ennsylvania RTL2.55 days per weekennsylvania HSSAP3.56Determined locally6ennsylvania K4 & SBPK2.55 days per weekennsylvania PKC2.565 days per weekhode Island65 days per weekouth CarolinaCERDEP: 6.5; EIA 4K: 4105 days per weekennessee5.545 days per weekexas345 days per weekermont10 hours per weekDetermined locally8iriginia3105 days per weekAshington2.510Determined locally11Vest Virginia1,500 minutes (25 hours) per week5At least 4 days per week5Visconsin HdSt3.57Determined locally1			, , , , , , , , , , , , , , , , , , ,
Jorgen Preschool PromiseDetermined locally®Determined locally®ennsylvania RTL2.55 days per weekennsylvania HSSAP3.5%Determined locally®ennsylvania K4 & SBPK2.55 days per weekennsylvania K4 & SBPK2.55 days per weekennsylvania PKC2.5%5 days per weekhode Island65 days per weekouth CarolinaCERDEP: 6.5; EIA 4K: 4 <sup>10</sup> 5 days per weekennessee5.5%5 days per weekexas345 days per weekermont10 hours per weekDetermined locally®iriginia3 <sup>10</sup> 5 days per weekAshington2.5 <sup>10</sup> Determined locally <sup>11</sup> Vest Virginia1,500 minutes (25 hours) per weeks <sup>5</sup> At least 4 days per weeks <sup>5</sup> Visconsin HdSt3.57Determined locally <sup>6</sup>			
Image: Constraint of the constra	0		
ennsylvania HSSAP3.5°Determined locally°ennsylvania K4 & SBPK2.55 days per weekennsylvania PKC2.5°5 days per weekhode Island65 days per weekouth CarolinaCERDEP: 6.5; EIA 4K: 4¹°5 days per weekennessee5.545 days per weekexas345 days per weekermont10 hours per weekDetermined locally®ringinia31°5 days per weekVashington2.5°Determined locally11Vest Virginia1,500 minutes (25 hours) per week5At least 4 days per week5Visconsin HdSt3.57Determined locally7	Dregon Preschool Promise	Determined locally <sup>8</sup>	Determined locally <sup>8</sup>
ensylvania K4 & SBPK2.55 days per weekennsylvania PKC2.5°5 days per weekhode Island65 days per weekouth CarolinaCERDEP: 6.5; EIA 4K: 4 <sup>10</sup> 5 days per weekennessee5.545 days per weekexas3 <sup>4</sup> 5 days per weekermont10 hours per weekDetermined locally <sup>8</sup> érmont3 <sup>10</sup> 5 days per weekVashington2.5 <sup>10</sup> Determined locally <sup>11</sup> Vest Virginia1,500 minutes (25 hours) per week <sup>5</sup> At least 4 days per week <sup>5</sup> Visconsin 4K2.5°Determined locally <sup>6</sup> Visconsin HdSt3.57Determined locally <sup>7</sup>	ennsylvania RTL	2.5	5 days per week
ennsylvania PKC2.5°5 days per weekhode Island65 days per weekouth CarolinaCERDEP: 6.5; EIA 4K: 4¹°5 days per weekennessee5.545 days per weekexas345 days per weekermont10 hours per weekDetermined locally8iriginia3¹°5 days per weekVashington2.5°Determined locally11Vest Virginia1,500 minutes (25 hours) per week5At least 4 days per week5Visconsin 4K2.5°Determined locally6Visconsin HdSt3.57Determined locally7	ennsylvania HSSAP	3.56	Determined locally <sup>6</sup>
ennsylvania PKC2.5°5 days per weekhode Island65 days per weekouth CarolinaCERDEP: 6.5; EIA 4K: 4¹°5 days per weekennessee5.545 days per weekexas345 days per weekermont10 hours per weekDetermined locally8iriginia3¹°5 days per weekVashington2.5°Determined locally11Vest Virginia1,500 minutes (25 hours) per week5At least 4 days per week5Visconsin 4K2.5°Determined locally6Visconsin HdSt3.57Determined locally7	ennsylvania K4 & SBPK	2.5	5 days per week
hode Island65 days per weekouth CarolinaCERDEP: 6.5; EIA 4K: 4 <sup>10</sup> 5 days per weekennessee5.545 days per weekexas345 days per weekermont10 hours per weekDetermined locally8iriginia3 <sup>10</sup> 5 days per week/ashington2.5 <sup>10</sup> Determined locally11/ext Virginia1,500 minutes (25 hours) per week <sup>5</sup> At least 4 days per week <sup>5</sup> /isconsin 4K2.5 <sup>6</sup> Determined locally <sup>6</sup> /isconsin HdSt3.5 <sup>7</sup> Determined locally <sup>7</sup>			
Outh CarolinaCERDEP: 6.5; EIA 4K: 4105 days per weekennessee5.545 days per weekexas345 days per weekermont10 hours per weekDetermined locally8irginia3105 days per weekVashington2.510Determined locally11/est Virginia1,500 minutes (25 hours) per weeks5At least 4 days per week5Visconsin 4K2.56Determined locally6Visconsin HdSt3.57Determined locally7		6	
ennessee5.545 days per weekexas345 days per weekermont10 hours per weekDetermined locally8irginia3105 days per weekVashington2.510Determined locally11/est Virginia1,500 minutes (25 hours) per week5At least 4 days per week5Visconsin 4K2.56Determined locally6Visconsin HdSt3.57Determined locally7	· · · · · · · · · · · · · · · · · · ·		· · ·
exas345 days per weekermont10 hours per weekDetermined locally³irginia3105 days per weekVashington2.510Determined locally11Vest Virginia1,500 minutes (25 hours) per week <sup>5</sup> At least 4 days per week <sup>5</sup> Visconsin 4K2.56Determined locally6Visconsin HdSt3.57Determined locally7			
Image: constraint of the service o			· · ·
firginia     3 <sup>10</sup> 5 days per week       Vashington     2.5 <sup>10</sup> Determined locally <sup>11</sup> Vest Virginia     1,500 minutes (25 hours) per week <sup>5</sup> At least 4 days per week <sup>5</sup> Visconsin 4K     2.5 <sup>6</sup> Determined locally <sup>6</sup> Visconsin HdSt     3.5 <sup>7</sup> Determined locally <sup>7</sup>			* 1
Vashington         2.5 <sup>10</sup> Determined locally <sup>11</sup> Vest Virginia         1,500 minutes (25 hours) per week <sup>5</sup> At least 4 days per week <sup>5</sup> Visconsin 4K         2.5 <sup>6</sup> Determined locally <sup>6</sup> Visconsin HdSt         3.5 <sup>7</sup> Determined locally <sup>7</sup>			•
Vest Virginia     1,500 minutes (25 hours) per week <sup>5</sup> At least 4 days per week <sup>5</sup> Visconsin 4K     2.5 <sup>6</sup> Determined locally <sup>6</sup> Visconsin HdSt     3.5 <sup>7</sup> Determined locally <sup>7</sup>	· · ·	-	
Visconsin 4K     2.5 <sup>6</sup> Determined locally <sup>6</sup> Visconsin HdSt     3.5 <sup>7</sup> Determined locally <sup>7</sup>			
Visconsin HdSt 3.57 Determined locally7	*		
			,
Guam 6 5 days per week			
	Guam	6	5 days per week

#### OPERATING SCHEDULE

		SCHEDULE
STATE	Hours per year funded to operate using state funds	State-funded annual operating schedule
Alabama	1,17011	School year or academic year <sup>11</sup>
Alaska	Determined locally <sup>7</sup>	Determined locally <sup>7</sup>
Arizona	Part-day: 400; Full-day: 1,120 <sup>12</sup>	Determined locally <sup>12</sup>
Arkansas	1,246	School year or academic year <sup>10</sup>
California CSPP	Part Day/Part Year: minimum of 175 days/year; Full Day/Full Year: minimum of 246 days/year	Determined locally
California TK	600	School year or academic year
Colorado	Part-day: 360; Full-day: 72012	School year or academic year <sup>12</sup>
Connecticut CDCC	Minimum of 1,560 hours/year	Full calendar year <sup>6</sup>
Connecticut SR	Full-day/full-year: 2,500; School-day: 1,080; Part-day: 450 <sup>8</sup>	Determined locally <sup>8</sup>
Connecticut Smart Start	1,080	School year or academic year <sup>6</sup>
Delaware	At least 560 <sup>7</sup>	Minimum 160 days/year <sup>7</sup>
District of Columbia	1,170	School year or academic year
Florida	School-year programs: 540; Summer programs: 300°	Determined locally <sup>9</sup>
Georgia	1,170	School year or academic year
Hawaii	1,080 <sup>8</sup>	School year or academic year <sup>8</sup>
Illinois	2.5 to 6 hours/day, 5 days/week for approximately 180 days/year	School year or academic year
Iowa Shared Visions	Determined locally <sup>9</sup>	Determined locally <sup>9</sup>
Iowa SWVPP	Approximately 350 <sup>8</sup>	School year or academic year <sup>8</sup>
Kansas Preschool Pilot	46514	School year or academic year
Kansas PA AR	465 <sup>12</sup>	School year or academic year
Kentucky	Unknown	School year or academic year <sup>8</sup>
Louisiana 8(g)	1,062	School year or academic year
Louisiana LA 4	1,062	School year or academic year
Louisiana NSECD	1,050	School year or academic year
Maine	Minimally 350 hours per year⁵	School year or academic year
Maryland	Extended-Day: 1,255.34; Part-Day: 839.79	School year or academic year
Massachusetts UPK	Determined locally <sup>4</sup>	Determined locally <sup>4</sup>
Massachusetts Chapter 70	Determined locally	Determined locally
Michigan	Part-day: 360; School-day: 78011	Determined locally <sup>11</sup>
Minnesota HdSt	Per Federal Head Start Performance Standards <sup>8</sup>	Determined locally <sup>8</sup>
Minnesota VPK/SRP	Minimum of 350 hours; Funded up to 510 hours <sup>8</sup>	School year or academic year <sup>9</sup>
Mississippi	Part-time: 540; Full-time: 1,080	School year or academic year
Missouri PP	Determined locally <sup>6</sup>	School or academic year (schools/government entities only); Full calendar year <sup>7</sup>
Missouri Pre-K FF	1,044 hours/year (school-day), 522 hours/year (part-day)	School year or academic year
Montana	28 hours/week <sup>7</sup>	School year or academic year
A 1 1 1		School year of deddernie year
Nebraska	450 if receiving a grant or qualified to have State Aid calculated⁵	School year or academic year
	450 if receiving a grant or qualified to have State Aid calculated <sup>5</sup> Determined locally	
Nebraska Nevada New Jersey Abbott		School year or academic year
Nevada New Jersey Abbott	Determined locally	School year or academic year Determined locally <sup>13</sup>
Nevada New Jersey Abbott New Jersey ECPA	Determined locally 1,080	School year or academic year Determined locally <sup>13</sup> School year or academic year <sup>7</sup>
Nevada New Jersey Abbott New Jersey ECPA New Jersey ELLI	Determined locally 1,080 450 to 1,080	School year or academic year Determined locally <sup>13</sup> School year or academic year <sup>7</sup> School year or academic year <sup>8</sup>
Nevada New Jersey Abbott New Jersey ECPA New Jersey ELLI New Mexico	Determined locally           1,080           450 to 1,080           450 to 1,080	School year or academic year Determined locally <sup>13</sup> School year or academic year <sup>7</sup> School year or academic year <sup>8</sup> School year or academic year <sup>9</sup>
Nevada New Jersey Abbott New Jersey ECPA New Jersey ELLI New Mexico New York	Determined locally 1,080 450 to 1,080 450 to 1,080 Part-day: 450; Extended-day or School-day: 900 <sup>5</sup>	School year or academic year         Determined locally13         School year or academic year7         School year or academic year8         School year or academic year9         Determined locally
Nevada New Jersey Abbott New Jersey ECPA New Jersey ELLI New Mexico New York North Carolina	Determined locally           1,080           450 to 1,080           450 to 1,080           Part-day: 450; Extended-day or School-day: 900 <sup>5</sup> Part-day: 450; Full-day: 900	School year or academic year         Determined locally13         School year or academic year?         School year or academic year8         School year or academic year9         Determined locally         Determined locally         School year or academic year9
Nevada New Jersey Abbott New Jersey ECPA New Jersey ELLI New Mexico New York North Carolina North Dakota Ohio	Determined locally           1,080           450 to 1,080           450 to 1,080           Part-day: 450; Extended-day or School-day: 900 <sup>5</sup> Part-day: 450; Full-day: 900           1,170	School year or academic year         Determined locally13         School year or academic year?         School year or academic year8         School year or academic year9         Determined locally         School year or academic year9
Nevada New Jersey Abbott New Jersey ECPA New Jersey ELLI New Mexico New York North Carolina North Dakota Ohio	Determined locally           1,080           450 to 1,080           450 to 1,080           Part-day: 450; Extended-day or School-day: 900 <sup>5</sup> Part-day: 450; Full-day: 900           1,170           400 <sup>7</sup>	School year or academic year         Determined locally13         School year or academic year <sup>7</sup> School year or academic year <sup>8</sup> School year or academic year <sup>9</sup> Determined locally         School year or academic year <sup>9</sup> Determined locally         School year or academic year
Nevada New Jersey Abbott New Jersey ECPA New Jersey ELLI New Mexico New York North Carolina North Dakota Ohio Oklahoma Oregon Pre-K	Determined locally 1,080 450 to 1,080 450 to 1,080 Part-day: 450; Extended-day or School-day: 900 <sup>5</sup> Part-day: 450; Full-day: 900 1,170 400 <sup>7</sup> 455 1,080 hours or 175 school days <sup>8</sup> Per Federal Head Start Program Performance Standards <sup>5</sup>	School year or academic year         Determined locally <sup>13</sup> School year or academic year <sup>7</sup> School year or academic year <sup>8</sup> School year or academic year <sup>9</sup> Determined locally         School year or academic year         School year or academic year <sup>8</sup> School year or academic year <sup>8</sup>
Nevada New Jersey Abbott New Jersey ECPA New Jersey ELLI New Mexico New York North Carolina North Dakota Ohio Oklahoma Oregon Pre-K	Determined locally           1,080           450 to 1,080           450 to 1,080           Part-day: 450; Extended-day or School-day: 900 <sup>5</sup> Part-day: 450; Full-day: 900           1,170           400 <sup>7</sup> 455           1,080 hours or 175 school days <sup>8</sup>	School year or academic year         Determined locally <sup>13</sup> School year or academic year <sup>7</sup> School year or academic year <sup>8</sup> School year or academic year <sup>9</sup> Determined locally         School year or academic year <sup>9</sup> Determined locally         School year or academic year
Nevada New Jersey Abbott New Jersey ECPA New Jersey ELLI New Mexico New York North Carolina North Dakota Ohio Oklahoma Oregon Pre-K Oregon Preschool Promise Pennsylvania RTL	Determined locally 1,080 450 to 1,080 450 to 1,080 Part-day: 450; Extended-day or School-day: 900 <sup>5</sup> Part-day: 450; Full-day: 900 1,170 400 <sup>7</sup> 455 1,080 hours or 175 school days <sup>8</sup> Per Federal Head Start Program Performance Standards <sup>5</sup> 900 <sup>8</sup> 450 to 990	School year or academic year         Determined locally13         School year or academic year?         School year or academic year8         School year or academic year9         Determined locally         School year or academic year9         Determined locally         School year or academic year9         Determined locally8         School year or academic year1
Nevada New Jersey Abbott New Jersey ECPA New Jersey ELLI New Mexico New York North Carolina North Dakota Ohio Oklahoma Oregon Pre-K Oregon Pre-K Oregon Preschool Promise Pennsylvania RTL Pennsylvania HSSAP	Determined locally         1,080         450 to 1,080         450 to 1,080         Part-day: 450; Extended-day or School-day: 900 <sup>5</sup> Part-day: 450; Full-day: 900         1,170         400 <sup>7</sup> 455         1,080 hours or 175 school days <sup>8</sup> Per Federal Head Start Program Performance Standards <sup>5</sup> 900 <sup>8</sup> 450 to 990         360 <sup>6</sup>	School year or academic year         Determined locally <sup>13</sup> School year or academic year <sup>2</sup> School year or academic year <sup>8</sup> School year or academic year <sup>9</sup> Determined locally         School year or academic year         School year or academic year <sup>6</sup> School year or academic year <sup>6</sup> School year or academic year <sup>6</sup>
Nevada New Jersey Abbott New Jersey ECPA New Jersey ELLI New Mexico New York North Carolina North Dakota Ohio Oklahoma Oregon Pre-K Oregon Pre-K Oregon Preschool Promise Pennsylvania RTL Pennsylvania K4 & SBPK	Determined locally           1,080           450 to 1,080           450 to 1,080           Part-day: 450; Extended-day or School-day: 900 <sup>5</sup> Part-day: 450; Full-day: 900           1,170           400 <sup>7</sup> 455           1,080 hours or 175 school days <sup>8</sup> Per Federal Head Start Program Performance Standards <sup>5</sup> 900 <sup>8</sup> 450 to 990           360 <sup>6</sup> 450 to 990	School year or academic year         Determined locally13         School year or academic year?         School year or academic year?         School year or academic year?         Determined locally         School year or academic year?         Determined locally         School year or academic year?         School year or academic year         Determined locally <sup>8</sup> School year or academic year1         Determined locally <sup>6</sup> School year or academic year3
Nevada New Jersey Abbott New Jersey ECPA New Jersey ELLI New Mexico New York North Carolina North Dakota Ohio Oklahoma Oregon Pre-K Oregon Pre-K Oregon Preschool Promise Pennsylvania RTL Pennsylvania HSSAP Pennsylvania K4 & SBPK Pennsylvania PKC	Determined locally         1,080         450 to 1,080         450 to 1,080         Part-day: 450; Extended-day or School-day: 900 <sup>5</sup> Part-day: 450; Full-day: 900         1,170         400 <sup>7</sup> 455         1,080 hours or 175 school days <sup>8</sup> Per Federal Head Start Program Performance Standards <sup>5</sup> 900 <sup>8</sup> 450 to 990         360 <sup>6</sup> 450 to 990         Determined locally	School year or academic year         Determined locally13         School year or academic year?         School year or academic year8         School year or academic year9         Determined locally         School year or academic year9         Determined locally         School year or academic year9         Determined locally9         School year or academic year1         Determined locally6
Nevada New Jersey Abbott New Jersey ECPA New Jersey ELLI New Mexico New York North Carolina North Dakota Ohio Oklahoma Oregon Pre-K Oregon Pre-K Oregon Pre-K Oregon Pre-K Oregon Preschool Promise Pennsylvania RTL Pennsylvania HSSAP Pennsylvania K4 & SBPK Pennsylvania PKC Rhode Island	Determined locally           1,080           450 to 1,080           450 to 1,080           Part-day: 450; Extended-day or School-day: 900 <sup>5</sup> Part-day: 450; Full-day: 900           1,170           400 <sup>7</sup> 455           1,080 hours or 175 school days <sup>8</sup> Per Federal Head Start Program Performance Standards <sup>5</sup> 900 <sup>8</sup> 450 to 990           360 <sup>6</sup> 450 to 990           Determined locally           1,080	School year or academic year         Determined locally13         School year or academic year?         School year or academic year8         School year or academic year9         Determined locally         School year or academic year9         Determined locally         School year or academic year9         School year or academic year1         Determined locally8         School year or academic year1         Determined locally6         School year or academic year3         School year or academic year3         School year or academic year1         Determined locally6         School year or academic year3
Nevada New Jersey Abbott New Jersey ECPA New Jersey ELLI New Mexico New York North Carolina North Dakota Ohio Oklahoma Oregon Pre-K Oregon Pre-K Oregon Pre-K Oregon Preschool Promise Pennsylvania RTL Pennsylvania HSSAP Pennsylvania K4 & SBPK Pennsylvania PKC Rhode Island	Determined locally           1,080           450 to 1,080           450 to 1,080           Part-day: 450; Extended-day or School-day: 900 <sup>5</sup> Part-day: 450; Full-day: 900           1,170           400 <sup>7</sup> 455           1,080 hours or 175 school days <sup>8</sup> Per Federal Head Start Program Performance Standards <sup>5</sup> 900 <sup>8</sup> 450 to 990           360 <sup>6</sup> 450 to 990           Determined locally           1,080           CERDEP: 1,170 (public), 1,870 hours (First Steps); EIA 4K: 720 <sup>10</sup>	School year or academic year         Determined locally13         School year or academic year?         School year or academic year?         School year or academic year?         Determined locally         School year or academic year?         Determined locally         School year or academic year         School year or academic year <sup>5</sup> Determined locally <sup>8</sup> School year or academic year <sup>1</sup> Determined locally <sup>6</sup> School year or academic year <sup>3</sup>
Nevada New Jersey Abbott New Jersey ECPA New Jersey ELLI New Mexico New York North Carolina North Dakota Ohio Oklahoma Oregon Pre-K Oregon Pre-K Oregon Pre-K Oregon Preschool Promise Pennsylvania RTL Pennsylvania HSSAP Pennsylvania K4 & SBPK Pennsylvania PKC Rhode Island South Carolina Tennessee	Determined locally           1,080           450 to 1,080           450 to 1,080           Part-day: 450; Extended-day or School-day: 900 <sup>5</sup> Part-day: 450; Full-day: 900           1,170           400 <sup>7</sup> 455           1,080 hours or 175 school days <sup>8</sup> Per Federal Head Start Program Performance Standards <sup>5</sup> 900 <sup>8</sup> 450 to 990           360 <sup>6</sup> 450 to 990           Determined locally           1,080           CERDEP: 1,170 (public), 1,870 hours (First Steps); EIA 4K: 720 <sup>10</sup> 990	School year or academic year         Determined locally13         School year or academic year         School year or academic year <sup>5</sup> Determined locally <sup>8</sup> School year or academic year <sup>1</sup> Determined locally <sup>6</sup> School year or academic year <sup>3</sup> School year or academic year <sup>10</sup> School year or academic year <sup>10</sup> School year or academic year <sup>10</sup>
Nevada New Jersey Abbott New Jersey ECPA New Jersey ELLI New Mexico New York North Carolina North Dakota Ohio Oklahoma Oregon Pre-K Oregon Pre-K Oregon Pre-K Oregon Preschool Promise Pennsylvania RTL Pennsylvania HSSAP Pennsylvania K4 & SBPK Pennsylvania PKC Rhode Island South Carolina Tennessee	Determined locally           1,080           450 to 1,080           450 to 1,080           Part-day: 450; Extended-day or School-day: 900 <sup>5</sup> Part-day: 450; Full-day: 900           1,170           400 <sup>7</sup> 455           1,080 hours or 175 school days <sup>8</sup> Per Federal Head Start Program Performance Standards <sup>5</sup> 900 <sup>8</sup> 450 to 990           360 <sup>6</sup> 450 to 990           Determined locally           1,080           CERDEP: 1,170 (public), 1,870 hours (First Steps); EIA 4K: 720 <sup>10</sup> 990           540 <sup>4</sup>	School year or academic year         Determined locally13         School year or academic year?         School year or academic year?         School year or academic year?         Determined locally         School year or academic year?         Determined locally         School year or academic year         School year or academic year <sup>6</sup> School year or academic year <sup>6</sup> School year or academic year <sup>6</sup> School year or academic year <sup>7</sup> Determined locally <sup>6</sup> School year or academic year <sup>7</sup> School year or academic year <sup>7</sup> School year or academic year <sup>7</sup> School year or academic year <sup>70</sup> School year or academic year <sup>70</sup> School year or academic year <sup>70</sup> School year or academic year <sup>10</sup> School year or academic year <sup>50</sup> School year or academic year <sup>50</sup>
Nevada New Jersey Abbott New Jersey ECPA New Jersey ELLI New Mexico New York North Carolina North Dakota Ohio Oklahoma Oregon Pre-K Oregon Pre-K Oregon Pre-K Oregon Preschool Promise Pennsylvania RTL Pennsylvania HSSAP Pennsylvania K4 & SBPK Pennsylvania PKC Rhode Island South Carolina Tennessee Texas	Determined locally           1,080           450 to 1,080           450 to 1,080           Part-day: 450; Extended-day or School-day: 900 <sup>5</sup> Part-day: 450; Full-day: 900           1,170           400 <sup>7</sup> 455           1,080 hours or 175 school days <sup>8</sup> Per Federal Head Start Program Performance Standards <sup>5</sup> 900 <sup>8</sup> 450 to 990           360 <sup>6</sup> 450 to 990           Determined locally           1,080           CERDEP: 1,170 (public), 1,870 hours (First Steps); EIA 4K: 720 <sup>10</sup> 990           540 <sup>4</sup> 350	School year or academic year         Determined locally13         School year or academic year?         School year or academic year?         School year or academic year?         Determined locally         School year or academic year?         Determined locally         School year or academic year         School year or academic year <sup>6</sup> Determined locally <sup>6</sup> School year or academic year <sup>1</sup> Determined locally <sup>6</sup> School year or academic year <sup>3</sup> School year or academic year <sup>3</sup> School year or academic year         School year or academic year <sup>10</sup> School year
Nevada New Jersey Abbott New Jersey ECPA New Jersey ELLI New Mexico New York North Carolina North Dakota Ohio Oklahoma Oregon Pre-K Oregon Pre-K Oregon Preschool Promise Pennsylvania RTL Pennsylvania HSSAP Pennsylvania HSSAP Pennsylvania K4 & SBPK Pennsylvania PKC Rhode Island South Carolina Tennessee Texas Vermont	Determined locally           1,080           450 to 1,080           450 to 1,080           Part-day: 450; Extended-day or School-day: 900 <sup>5</sup> Part-day: 450; Full-day: 900           1,170           400 <sup>7</sup> 455           1,080 hours or 175 school days <sup>8</sup> Per Federal Head Start Program Performance Standards <sup>5</sup> 900 <sup>8</sup> 450 to 990           360 <sup>6</sup> 450 to 990           Determined locally           1,080           CERDEP: 1,170 (public), 1,870 hours (First Steps); EIA 4K: 720 <sup>10</sup> 990           540 <sup>4</sup> 350           990 hours or 180 days	School year or academic year         Determined locally13         School year or academic year         School year or academic year <sup>5</sup> Determined locally <sup>6</sup> School year or academic year <sup>1</sup> Determined locally <sup>6</sup> School year or academic year <sup>3</sup> School year or academic year <sup>10</sup> School year or academic year <sup>5</sup> School year or academic year
Nevada New Jersey Abbott New Jersey ECPA New Jersey ELLI New Mexico New York North Carolina North Carolina North Dakota Ohio Oklahoma Oregon Pre-K Oregon Pre-K Oregon Preschool Promise Pennsylvania RTL Pennsylvania HSSAP	Determined locally           1,080           450 to 1,080           450 to 1,080           Part-day: 450; Extended-day or School-day: 900 <sup>5</sup> Part-day: 450; Full-day: 900           1,170           400 <sup>7</sup> 455           1,080 hours or 175 school days <sup>8</sup> Per Federal Head Start Program Performance Standards <sup>5</sup> 900 <sup>8</sup> 450 to 990           360 <sup>6</sup> 450 to 990           Determined locally           1,080           CERDEP: 1,170 (public), 1,870 hours (First Steps); EIA 4K: 720 <sup>10</sup> 990           540 <sup>4</sup> 350	School year or academic year         Determined locally13         School year or academic year         School year or academic year <sup>5</sup> Determined locally <sup>8</sup> School year or academic year <sup>1</sup> Determined locally <sup>6</sup> School year or academic year <sup>3</sup> School year or academic year <sup>30</sup> School year or academic year <sup>10</sup> School year or academic year         School year or academic year         School year or academic year         School year or academic year
Nevada New Jersey Abbott New Jersey ECPA New Jersey ELLI New Mexico New York North Carolina North Dakota Ohio Oklahoma Oregon Pre-K Oregon Pre-K Oregon Preschool Promise Pennsylvania RTL Pennsylvania HSSAP Pennsylvania HSSAP Pennsylvania HSSAP Pennsylvania HSSAP Pennsylvania K4 & SBPK Pennsylvania PKC Rhode Island South Carolina Tennessee Texas Vermont Virginia	Determined locally           1,080           450 to 1,080           450 to 1,080           Part-day: 450; Extended-day or School-day: 900 <sup>5</sup> Part-day: 450; Full-day: 900           1,170           400 <sup>7</sup> 455           1,080 hours or 175 school days <sup>8</sup> Per Federal Head Start Program Performance Standards <sup>5</sup> 900 <sup>8</sup> 450 to 990           360 <sup>6</sup> 450 to 990           Determined locally           1,080           CERDEP: 1,170 (public), 1,870 hours (First Steps); EIA 4K: 720 <sup>10</sup> 990           540 <sup>4</sup> 350           990 hours or 180 days           Part-day 320 or 360; Full School-day: 1,000;	School year or academic year         Determined locally13         School year or academic year3         School year or academic year4         School year or academic year5         School year or academic year3         School year or academic year4         School year or academic year5         Determined locally3         School year or academic year4         School year or academic year5         Determined locally6         School year or academic year3         <
Nevada New Jersey Abbott New Jersey ECPA New Jersey ELLI New Mexico New York North Carolina North Dakota Ohio Oklahoma Oregon Pre-K Oregon Pre-K Oregon Pre-K Oregon Preschool Promise Pennsylvania RTL Pennsylvania RTL Pennsylvania HSSAP Pennsylvania HSSAP Pennsylvania HSSAP Pennsylvania FKC Rhode Island South Carolina Tennessee Texas Vermont Virginia	Determined locally           1,080           450 to 1,080           450 to 1,080           Part-day: 450; Extended-day or School-day: 900 <sup>5</sup> Part-day: 450; Full-day: 900           1,170           400 <sup>7</sup> 455           1,080 hours or 175 school days <sup>8</sup> Per Federal Head Start Program Performance Standards <sup>5</sup> 900 <sup>8</sup> 450 to 990           360 <sup>6</sup> 450 to 990           Determined locally           1,080           CERDEP: 1,170 (public), 1,870 hours (First Steps); EIA 4K: 720 <sup>10</sup> 990           540 <sup>4</sup> 350           990 hours or 180 days           Part-day 320 or 360; Full School-day: 1,000; Extended-day: 2,370 <sup>10</sup>	School year or academic year         Determined locally13         School year or academic year         Determined locally <sup>6</sup> School year or academic year         Determined locally <sup>6</sup> School year or academic year <sup>1</sup> Determined locally <sup>6</sup> School year or academic year <sup>3</sup> School year or academic year <sup>3</sup> School year or academic year         School year or acad
Nevada New Jersey Abbott New Jersey ECPA New Jersey ELLI New Mexico New York North Carolina North Dakota Ohio Oklahoma Oregon Pre-K Oregon Pre-K Oregon Pre-K Oregon Preschool Promise Pennsylvania RTL Pennsylvania RTL Pennsylvania HSSAP Pennsylvania HSSAP Pennsylvania HSSAP Pennsylvania FKC Rhode Island South Carolina Tennessee Texas Vermont Virginia Washington West Virginia	Determined locally           1,080           450 to 1,080           450 to 1,080           Part-day: 450; Extended-day or School-day: 900 <sup>5</sup> Part-day: 450; Full-day: 900           1,170           400 <sup>7</sup> 455           1,080 hours or 175 school days <sup>8</sup> Per Federal Head Start Program Performance Standards <sup>5</sup> 900 <sup>8</sup> 450 to 990           360 <sup>6</sup> 450 to 990           Determined locally           1,080           CERDEP: 1,170 (public), 1,870 hours (First Steps); EIA 4K: 720 <sup>10</sup> 990           540 <sup>4</sup> 350           990 hours or 180 days           Part-day 320 or 360; Full School-day: 1,000; Extended-day: 2,370 <sup>10</sup> 800 hours (48,000 minutes) per year <sup>5</sup>	School year or academic year         Determined locally13         School year or academic year         School year or academic year <sup>3</sup> School year or academic year <sup>10</sup> Determined locally <sup>6</sup> School year or academic year <sup>10</sup> Determined locally <sup>6</sup> School year or academic year <sup>10</sup> School year or academic year
Nevada New Jersey Abbott New Jersey ECPA New Jersey ELLI New Mexico New York North Carolina North Dakota Ohio Oklahoma Oregon Pre-K Oregon Pre-K Oregon Pre-K Oregon Preschool Promise Pennsylvania RTL Pennsylvania HSSAP Pennsylvania HSSAP Pennsylvania HSSAP Pennsylvania HSSAP Pennsylvania FKC Rhode Island South Carolina Tennessee Texas Vermont Virginia Washington West Virginia	Determined locally           1,080           450 to 1,080           450 to 1,080           Part-day: 450; Extended-day or School-day: 9005           Part-day: 450; Full-day: 900           1,170           4007           455           1,080 hours or 175 school days <sup>8</sup> Per Federal Head Start Program Performance Standards <sup>5</sup> 900 <sup>8</sup> 450 to 990           360 <sup>6</sup> 450 to 990           Determined locally           1,080           CERDEP: 1,170 (public), 1,870 hours (First Steps); EIA 4K: 720 <sup>10</sup> 990           540 <sup>4</sup> 350           990 hours or 180 days           Part-day 320 or 360; Full School-day: 1,000; Extended-day: 2,370 <sup>10</sup> 800 hours (48,000 minutes) per year <sup>5</sup> 437 <sup>6</sup>	School year or academic year         Determined locally13         School year or academic year3         School year or academic year4         School year or academic year3         School year or academic year4 </td

#### AGE ELIGIBILITY

STATE	AGE ELIG Minimum age for preschool eligibility	Minimum age for kindergarten eligibility
Alabama	4 by September 1 <sup>12</sup>	5 by September 1 <sup>12</sup>
laska	Determined locally <sup>8</sup>	5 years by September 1
rizona	No minimum age	5 by September 1
rkansas	3 by August 1	5 by August 1
alifornia CSPP	3 by September 1 <sup>11</sup>	5 by September 1 <sup>11</sup>
alifornia TK	5 by December 2°	5 by September 1 <sup>9</sup>
olorado	3 on or before October 1	5 on or before October 1 <sup>13</sup>
onnecticut CDCC	3 by January 1 <sup>7</sup>	5 on or before January 1
ionnecticut SR	2 years, 9 months by September 1 <sup>9</sup>	5 on or before January 1 <sup>9</sup>
onnecticut Smart Start	2 years, 9 months by September 1 <sup>7</sup>	5 on or before January 1
elaware	3 by August 31 <sup>8</sup>	5 by August 31
istrict of Columbia	3 by September 30 <sup>6</sup>	5 by September 30 <sup>6</sup>
lorida	4 by September 1 <sup>10</sup>	5 by September 1 <sup>10</sup>
eorgia	4 by September 1 <sup>9</sup>	5 by September 1 <sup>9</sup>
awaii	4 on or before July 31	5 on or before July 31
inois	3 by September 1 <sup>9</sup>	5 by September 1 <sup>9</sup>
wa Shared Visions	3 by September 15 <sup>10</sup>	5 by September 15
wa SWVPP	4 on or before September 15°	5 on or before September 15
ansas Preschool Pilot	3 by August 31 <sup>16</sup>	5 years by August 31
ansas PA AR	3 by August 31 <sup>13</sup>	
	3 by August 31 <sup>10</sup> 3 by August 1 <sup>9</sup>	5 years by August 31
entucky		5 by August 1
ouisiana 8(g)	4 by September 30	5 by September 30
ouisiana LA 4	4 by September 30	5 by September 30
ouisiana NSECD	4 by September 30	5 by September 30
laine	4 by October 15	5 by October 15
laryland	4 by September 1 <sup>14</sup>	5 by September 1 <sup>14</sup>
lassachusetts UPK	2 years, 9 months by locally determined date <sup>5</sup>	Determined locally <sup>5</sup>
lassachusetts Chapter 70	3 by locally determined date <sup>6</sup>	5 by locally determined date <sup>6</sup>
lichigan	4 by September 1 <sup>12</sup>	5 by September 1 <sup>12</sup>
linnesota HdSt	3 per federal Head Start Performance Standards <sup>9</sup>	5 by September 1
1innesota VPK/SRP	4 by September 1	5 by September 1
lississippi	4 by September 1	5 by September 1
lissouri PP	3 by July 31 <sup>8</sup>	5 by July 31
lissouri Pre-K FF	3 by July 31	5 by July 31
lontana	4 years by September 10	5 years by September 10 <sup>8</sup>
ebraska	Determined locally <sup>6</sup>	5 by August 1 <sup>6</sup>
levada	3 by September 30 <sup>14</sup>	5 by September 30
ew Jersey Abbott	3 by locally determined date	5 by locally determined date
ew Jersey ECPA	3 by locally determined date	5 by locally determined date
ew Jersey ELLI	4 by locally determined date <sup>6</sup>	5 by locally determined date
ew Mexico	3 by August 31 <sup>6</sup>	5 by August 31
ew York	3 by December 1	5 by December 1 <sup>5</sup>
orth Carolina	4 by August 31	5 by August 31 <sup>7</sup>
orth Dakota	4 by August 1 <sup>8</sup>	5 by August 1
hio	4 by August 1 or September 30 <sup>7</sup>	5 by August 1 or September 30
klahoma	4 by September 1 <sup>9</sup>	5 by September 1
Pregon Pre-K	3 by September 1	5 by September 1
regon Preschool Promise	3 by September 1	5 by September 1
ennsylvania RTL	Determined locally	Determined locally
ennsylvania HSSAP	Determined locally <sup>7</sup>	Determined locally <sup>7</sup>
ennsylvania K4 & SBPK	Determined locally	Determined locally
		*
ennsylvania PKC	Determined locally <sup>8</sup>	Determined locally <sup>8</sup>
hode Island	4 by September 1	5 by September 1
outh Carolina	4 by September 1 <sup>11</sup>	5 by September 1
ennessee	3 by August 15 <sup>6</sup>	5 by August 15
exas	3 by September 1	5 by September 1
ermont	3 by locally determined date <sup>9</sup>	5 by locally determined date <sup>9</sup>
irginia	4 by September 30	5 by September 30
Vashington	3 by August 31 <sup>12</sup>	5 by August 31
Vest Virginia	4 before July 1 <sup>6</sup>	5 before September 1 <sup>6</sup>
Visconsin 4K	4 by September 1 <sup>7</sup>	5 by September 1
	, , , , , , , , , , , , , , , , , , ,	
Wisconsin HdSt	3 by September 1 <sup>7</sup>	5 by September 1

	OTHER ELIGIBILITY POLICIES
STATE	Besides age, how is eligibility for state-funded preschool determined for individual children?
Alabama	All age-eligible children in districts offering the program, or in the entire state, may enroll <sup>12</sup>
Alaska	Eligibility is determined by individual child or family characteristics in addition to age
Arizona	Eligibility is determined by individual child or family characteristics in addition to age <sup>13</sup>
Arkansas	Eligibility is determined by individual child or family characteristics in addition to age <sup>11</sup>
California CSPP	Eligibility is determined by individual child or family characteristics in addition to age <sup>12</sup>
California TK	All age-eligible children in districts offering the program, or in the entire state, may enroll <sup>10</sup>
Colorado	Eligibility is determined by individual child or family characteristics in addition to age <sup>14</sup>
Connecticut CDCC	Eligibility is determined by individual child or family characteristics in addition to age
Connecticut SR	All age-eligible children in districts offering the program, or in the entire state, may enroll <sup>10</sup>
Connecticut Smart Start	All age-eligible children in districts offering the program, or in the entire state, may enroll <sup>8</sup>
Delaware	
District of Columbia	Eligibility is determined by individual child or family characteristics in addition to age?
	All age-eligible children in districts offering the program, or in the entire state, may enroll
ilorida	All age-eligible children in districts offering the program, or in the entire state, may enroll
Beorgia	All age-eligible children in districts offering the program, or in the entire state, may enroll
ławaii	Eligibility is determined by individual child or family characteristics in addition to age?
linois	Eligibility is determined by individual child or family characteristics in addition to age <sup>10</sup>
owa Shared Visions	Eligibility is determined by individual child or family characteristics in addition to age <sup>11</sup>
owa SWVPP	All age-eligible children in districts offering the program, or in the entire state, may enroll <sup>10</sup>
ansas Preschool Pilot	Eligibility is determined by individual child or family characteristics in addition to age <sup>16</sup>
ansas PA AR	Eligibility is determined by individual child or family characteristics in addition to age <sup>14</sup>
entucky	Eligibility is determined by individual child or family characteristics in addition to age <sup>10</sup>
ouisiana 8(g)	Eligibility is determined by individual child or family characteristics in addition to age <sup>10</sup>
ouisiana LA 4	Eligibility is determined by individual child or family characteristics in addition to age
ouisiana NSECD	Eligibility is determined by individual child or family characteristics in addition to age
laine	Eligibility is determined by individual child or family characteristics in addition to age <sup>6</sup>
1aryland	Eligibility is determined by individual child or family characteristics in addition to age <sup>15</sup>
lassachusetts UPK	All age-eligible children in districts offering the program, or in the entire state, may enroll <sup>6</sup>
lassachusetts Chapter 70	All age-eligible children in districts offering the program, or in the entire state, may enroll <sup>6</sup>
lichigan	Eligibility is determined by individual child or family characteristics in addition to age <sup>13</sup>
1innesota HdSt	Eligibility is determined by individual child or family characteristics in addition to age <sup>10</sup>
linnesota VPK/SRP	All age-eligible children in districts offering the program, or in the entire state, may enroll <sup>10</sup>
lississippi	Eligibility at some of the Collaborative partner sites is determined by individual child or family characteristics in addition to age <sup>7</sup>
1issouri PP	All age-eligible children in districts offering the program, or in the entire state, may enroll?
lissouri Pre-K FF	Eligibility is determined by individual child or family characteristics in addition to age <sup>2</sup>
lontana	All age-eligible children in districts offering the program, or in the entire state, may enroll <sup>9</sup>
lebraska	Eligibility is determined by individual child or family characteristics in addition to age <sup>7</sup>
levada	Eligibility is determined by individual child or family characteristics in addition to age <sup>15</sup>
lew Jersey Abbott	All age-eligible resident children in districts offering the program may enroll
lew Jersey ECPA	
lew Jeisey LCIA	
and Lawrence El 11	All age-eligible resident children in districts offering the program may enroll <sup>9</sup>
	All age-eligible resident children in districts offering the program may enroll <sup>9</sup> Eligibility is determined by individual child or family characteristics in addition to age <sup>10</sup>
ew Mexico	All age-eligible resident children in districts offering the program may enroll <sup>9</sup> Eligibility is determined by individual child or family characteristics in addition to age <sup>10</sup> All age-eligible children in districts offering the program, or in the entire state, may enroll <sup>7</sup>
ew Mexico ew York	All age-eligible resident children in districts offering the program may enroll?         Eligibility is determined by individual child or family characteristics in addition to age <sup>10</sup> All age-eligible children in districts offering the program, or in the entire state, may enroll?         All age-eligible children in districts offering the program, or in the entire state, may enroll?         All age-eligible children in districts offering the program, or in the entire state, may enroll <sup>6</sup>
ew Mexico ew York orth Carolina	All age-eligible resident children in districts offering the program may enroll?         Eligibility is determined by individual child or family characteristics in addition to age <sup>10</sup> All age-eligible children in districts offering the program, or in the entire state, may enroll?         All age-eligible children in districts offering the program, or in the entire state, may enroll?         All age-eligible children in districts offering the program, or in the entire state, may enroll <sup>6</sup> Eligibility is determined by individual child or family characteristics in addition to age <sup>8</sup>
ew Mexico ew York orth Carolina orth Dakota	All age-eligible resident children in districts offering the program may enroll <sup>9</sup> Eligibility is determined by individual child or family characteristics in addition to age <sup>10</sup> All age-eligible children in districts offering the program, or in the entire state, may enroll <sup>7</sup> All age-eligible children in districts offering the program, or in the entire state, may enroll <sup>6</sup> Eligibility is determined by individual child or family characteristics in addition to age <sup>8</sup> Eligibility is determined by individual child or family characteristics in addition to age
ew Mexico ew York orth Carolina orth Dakota hio	All age-eligible resident children in districts offering the program may enroll?         Eligibility is determined by individual child or family characteristics in addition to age <sup>10</sup> All age-eligible children in districts offering the program, or in the entire state, may enroll?         All age-eligible children in districts offering the program, or in the entire state, may enroll?         All age-eligible children in districts offering the program, or in the entire state, may enroll?         All age-eligible children in districts offering the program, or in the entire state, may enroll*         Eligibility is determined by individual child or family characteristics in addition to age         Eligibility is determined by individual child or family characteristics in addition to age         Eligibility is determined by individual child or family characteristics in addition to age         Eligibility is determined by individual child or family characteristics in addition to age <sup>8</sup>
ew Mexico ew York orth Carolina orth Dakota hio klahoma	All age-eligible resident children in districts offering the program may enroll?         Eligibility is determined by individual child or family characteristics in addition to age <sup>10</sup> All age-eligible children in districts offering the program, or in the entire state, may enroll?         All age-eligible children in districts offering the program, or in the entire state, may enroll?         All age-eligible children in districts offering the program, or in the entire state, may enroll <sup>6</sup> Eligibility is determined by individual child or family characteristics in addition to age <sup>8</sup> Eligibility is determined by individual child or family characteristics in addition to age         Eligibility is determined by individual child or family characteristics in addition to age <sup>8</sup> Eligibility is determined by individual child or family characteristics in addition to age <sup>8</sup> Eligibility is determined by individual child or family characteristics in addition to age <sup>8</sup> All age-eligible children in districts offering the program, or in the entire state, may enroll <sup>10</sup>
ew Mexico ew York orth Carolina orth Dakota hio klahoma regon Pre-K	All age-eligible resident children in districts offering the program may enroll?         Eligibility is determined by individual child or family characteristics in addition to age <sup>10</sup> All age-eligible children in districts offering the program, or in the entire state, may enroll?         All age-eligible children in districts offering the program, or in the entire state, may enroll?         All age-eligible children in districts offering the program, or in the entire state, may enroll <sup>6</sup> Eligibility is determined by individual child or family characteristics in addition to age <sup>8</sup> Eligibility is determined by individual child or family characteristics in addition to age         Eligibility is determined by individual child or family characteristics in addition to age <sup>8</sup> Eligibility is determined by individual child or family characteristics in addition to age <sup>8</sup> All age-eligible children in districts offering the program, or in the entire state, may enroll <sup>10</sup> Eligibility is determined by individual child or family characteristics in addition to age <sup>6</sup>
ew Mexico ew York orth Carolina orth Dakota hio klahoma regon Pre-K	All age-eligible resident children in districts offering the program may enroll?         Eligibility is determined by individual child or family characteristics in addition to age <sup>10</sup> All age-eligible children in districts offering the program, or in the entire state, may enroll?         All age-eligible children in districts offering the program, or in the entire state, may enroll?         All age-eligible children in districts offering the program, or in the entire state, may enroll <sup>6</sup> Eligibility is determined by individual child or family characteristics in addition to age <sup>8</sup> Eligibility is determined by individual child or family characteristics in addition to age         Eligibility is determined by individual child or family characteristics in addition to age <sup>8</sup> Eligibility is determined by individual child or family characteristics in addition to age <sup>8</sup> All age-eligible children in districts offering the program, or in the entire state, may enroll <sup>10</sup> Eligibility is determined by individual child or family characteristics in addition to age <sup>6</sup> Eligibility is determined by individual child or family characteristics in addition to age <sup>6</sup> Eligibility is determined by individual child or family characteristics in addition to age <sup>6</sup> Eligibility is determined by individual child or family characteristics in addition to age <sup>9</sup>
ew Mexico ew York orth Carolina orth Dakota hio klahoma regon Pre-K regon Preschool Promise	All age-eligible resident children in districts offering the program may enroll?         Eligibility is determined by individual child or family characteristics in addition to age <sup>10</sup> All age-eligible children in districts offering the program, or in the entire state, may enroll?         All age-eligible children in districts offering the program, or in the entire state, may enroll?         All age-eligible children in districts offering the program, or in the entire state, may enroll <sup>6</sup> Eligibility is determined by individual child or family characteristics in addition to age <sup>8</sup> Eligibility is determined by individual child or family characteristics in addition to age         Eligibility is determined by individual child or family characteristics in addition to age <sup>8</sup> Eligibility is determined by individual child or family characteristics in addition to age <sup>8</sup> All age-eligible children in districts offering the program, or in the entire state, may enroll <sup>10</sup> Eligibility is determined by individual child or family characteristics in addition to age <sup>6</sup>
ew Mexico ew York orth Carolina orth Dakota hio klahoma regon Pre-K regon Preschool Promise ennsylvania RTL	All age-eligible resident children in districts offering the program may enroll?         Eligibility is determined by individual child or family characteristics in addition to age <sup>10</sup> All age-eligible children in districts offering the program, or in the entire state, may enroll?         All age-eligible children in districts offering the program, or in the entire state, may enroll?         All age-eligible children in districts offering the program, or in the entire state, may enroll <sup>6</sup> Eligibility is determined by individual child or family characteristics in addition to age <sup>8</sup> Eligibility is determined by individual child or family characteristics in addition to age         Eligibility is determined by individual child or family characteristics in addition to age <sup>8</sup> Eligibility is determined by individual child or family characteristics in addition to age <sup>8</sup> All age-eligible children in districts offering the program, or in the entire state, may enroll <sup>10</sup> Eligibility is determined by individual child or family characteristics in addition to age <sup>6</sup> Eligibility is determined by individual child or family characteristics in addition to age <sup>6</sup> Eligibility is determined by individual child or family characteristics in addition to age <sup>6</sup> Eligibility is determined by individual child or family characteristics in addition to age <sup>9</sup>
ew Mexico ew York orth Carolina orth Dakota hio klahoma rregon Pre-K rregon Preschool Promise ennsylvania RTL ennsylvania HSSAP	All age-eligible resident children in districts offering the program may enroll?         Eligibility is determined by individual child or family characteristics in addition to age <sup>10</sup> All age-eligible children in districts offering the program, or in the entire state, may enroll?         All age-eligible children in districts offering the program, or in the entire state, may enroll?         All age-eligible children in districts offering the program, or in the entire state, may enroll <sup>6</sup> Eligibility is determined by individual child or family characteristics in addition to age <sup>8</sup> Eligibility is determined by individual child or family characteristics in addition to age         Eligibility is determined by individual child or family characteristics in addition to age <sup>8</sup> Eligibility is determined by individual child or family characteristics in addition to age <sup>8</sup> All age-eligible children in districts offering the program, or in the entire state, may enroll <sup>10</sup> Eligibility is determined by individual child or family characteristics in addition to age <sup>6</sup> Eligibility is determined by individual child or family characteristics in addition to age <sup>9</sup> Eligibility is determined by individual child or family characteristics in addition to age <sup>9</sup> Eligibility is determined by individual child or family characteristics in addition to age <sup>9</sup> Eligibility is determined by individual child or family characteristics in addition to age <sup>2</sup>
ew Mexico ew York orth Carolina orth Dakota hio klahoma regon Pre-K regon Preschool Promise ennsylvania RTL ennsylvania K4 & SBPK	All age-eligible resident children in districts offering the program may enroll?         Eligibility is determined by individual child or family characteristics in addition to age <sup>10</sup> All age-eligible children in districts offering the program, or in the entire state, may enroll?         All age-eligible children in districts offering the program, or in the entire state, may enroll?         All age-eligible children in districts offering the program, or in the entire state, may enroll <sup>6</sup> Eligibility is determined by individual child or family characteristics in addition to age <sup>8</sup> Eligibility is determined by individual child or family characteristics in addition to age         Eligibility is determined by individual child or family characteristics in addition to age <sup>8</sup> All age-eligible children in districts offering the program, or in the entire state, may enroll <sup>10</sup> Eligibility is determined by individual child or family characteristics in addition to age <sup>6</sup> All age-eligible children in districts offering the program, or in the entire state, may enroll <sup>10</sup> Eligibility is determined by individual child or family characteristics in addition to age <sup>6</sup> Eligibility is determined by individual child or family characteristics in addition to age <sup>9</sup> Eligibility is determined by individual child or family characteristics in addition to age <sup>9</sup> Eligibility is determined by individual child or family characteristics in addition to age <sup>8</sup> Eligibility is determined by individual child or family characteristics in addition to
ew Mexico ew York orth Carolina orth Dakota hio klahoma rregon Pre-K rregon Preschool Promise ennsylvania RTL ennsylvania HSSAP ennsylvania K4 & SBPK ennsylvania PKC	All age-eligible resident children in districts offering the program may enroll? Eligibility is determined by individual child or family characteristics in addition to age <sup>10</sup> All age-eligible children in districts offering the program, or in the entire state, may enroll? All age-eligible children in districts offering the program, or in the entire state, may enroll <sup>6</sup> Eligibility is determined by individual child or family characteristics in addition to age <sup>8</sup> Eligibility is determined by individual child or family characteristics in addition to age Eligibility is determined by individual child or family characteristics in addition to age Eligibility is determined by individual child or family characteristics in addition to age <sup>8</sup> All age-eligible children in districts offering the program, or in the entire state, may enroll <sup>10</sup> Eligibility is determined by individual child or family characteristics in addition to age <sup>6</sup> Eligibility is determined by individual child or family characteristics in addition to age <sup>6</sup> Eligibility is determined by individual child or family characteristics in addition to age <sup>6</sup> Eligibility is determined by individual child or family characteristics in addition to age <sup>9</sup> Eligibility is determined by individual child or family characteristics in addition to age <sup>9</sup> Eligibility is determined by individual child or family characteristics in addition to age <sup>8</sup> K4: All age-eligible children in districts offering the program, or in the entire state, may enroll; SBPK: Eligibility is determined by individual child or family characteristics in addition to age
ew Mexico ew York orth Carolina orth Dakota hio klahoma regon Pre-K regon Preschool Promise ennsylvania RTL ennsylvania K4 & SBPK ennsylvania K4 & SBPK ennsylvania PKC node Island	All age-eligible resident children in districts offering the program may enroll?         Eligibility is determined by individual child or family characteristics in addition to age <sup>10</sup> All age-eligible children in districts offering the program, or in the entire state, may enroll?         All age-eligible children in districts offering the program, or in the entire state, may enroll <sup>6</sup> Eligibility is determined by individual child or family characteristics in addition to age <sup>8</sup> Eligibility is determined by individual child or family characteristics in addition to age         Eligibility is determined by individual child or family characteristics in addition to age <sup>8</sup> Eligibility is determined by individual child or family characteristics in addition to age <sup>8</sup> All age-eligible children in districts offering the program, or in the entire state, may enroll <sup>10</sup> Eligibility is determined by individual child or family characteristics in addition to age <sup>6</sup> Eligibility is determined by individual child or family characteristics in addition to age <sup>6</sup> Eligibility is determined by individual child or family characteristics in addition to age <sup>9</sup> Eligibility is determined by individual child or family characteristics in addition to age <sup>8</sup> Eligibility is determined by individual child or family characteristics in addition to age <sup>9</sup> Eligibility is determined by individual child or family characteristics in addition to age <sup>8</sup> K4: All age-eligible children in districts offering the program, or in the entire state, may enr
ew Mexico ew York orth Carolina orth Dakota hio klahoma regon Pre-K regon Preschool Promise ennsylvania RTL ennsylvania RTL ennsylvania HSSAP ennsylvania K4 & SBPK ennsylvania PKC node Island outh Carolina	All age-eligible resident children in districts offering the program may enroll? Eligibility is determined by individual child or family characteristics in addition to age <sup>10</sup> All age-eligible children in districts offering the program, or in the entire state, may enroll? All age-eligible children in districts offering the program, or in the entire state, may enroll <sup>6</sup> Eligibility is determined by individual child or family characteristics in addition to age <sup>8</sup> Eligibility is determined by individual child or family characteristics in addition to age Eligibility is determined by individual child or family characteristics in addition to age <sup>8</sup> All age-eligible children in districts offering the program, or in the entire state, may enroll <sup>10</sup> Eligibility is determined by individual child or family characteristics in addition to age <sup>8</sup> All age-eligible children in districts offering the program, or in the entire state, may enroll <sup>10</sup> Eligibility is determined by individual child or family characteristics in addition to age <sup>6</sup> Eligibility is determined by individual child or family characteristics in addition to age <sup>6</sup> Eligibility is determined by individual child or family characteristics in addition to age <sup>8</sup> K4: All age-eligible children in districts offering the program, or in the entire state, may enroll; SBPK: Eligibility is determined by individual child or family characteristics in addition to age <sup>8</sup> Eligibility is determined by individual child or family characteristics in addition to age <sup>8</sup> K4: All age-eligible children in districts offering the program, or in the entire state, may enroll; SBPK: Eligibility is determined by individual child or family characteristics in addition to age <sup>9</sup> Eligibility is determined by individual child or family characteristics in addition to age <sup>9</sup> Eligibility is determined by individual child or family characteristics in addition to age <sup>9</sup> Eligibility is determined by individual child or family characteristics in addition to age <sup>9</sup> Eligibility is determined by individual c
ew Mexico ew York orth Carolina orth Dakota hio klahoma rregon Pre-K rregon Preschool Promise ennsylvania RTL ennsylvania RTL ennsylvania K4 & SBPK ennsylvania PKC hode Island outh Carolina ennessee	All age-eligible resident children in districts offering the program may enroll?         Eligibility is determined by individual child or family characteristics in addition to age <sup>10</sup> All age-eligible children in districts offering the program, or in the entire state, may enroll?         All age-eligible children in districts offering the program, or in the entire state, may enroll?         All age-eligible children in districts offering the program, or in the entire state, may enroll?         All age-eligible children in districts offering the program, or in the entire state, may enroll?         Eligibility is determined by individual child or family characteristics in addition to age <sup>8</sup> Eligibility is determined by individual child or family characteristics in addition to age <sup>8</sup> All age-eligible children in districts offering the program, or in the entire state, may enroll <sup>10</sup> Eligibility is determined by individual child or family characteristics in addition to age <sup>8</sup> All age-eligible children in districts offering the program, or in the entire state, may enroll <sup>10</sup> Eligibility is determined by individual child or family characteristics in addition to age <sup>9</sup> Eligibility is determined by individual child or family characteristics in addition to age <sup>8</sup> K4: All age-eligible children in districts offering the program, or in the entire state, may enroll; SBPK: Eligibility is determined by individual child or family characteristics in addition to age <sup>9</sup> Eligibility is determined by individual child or family characteristics in addition to age <sup>9</sup>
ew Mexico ew York orth Carolina orth Dakota hio klahoma rregon Pre-K rregon Preschool Promise ennsylvania RTL ennsylvania RTL ennsylvania K4 & SBPK ennsylvania PKC hode Island outh Carolina ennessee exas	All age-eligible resident children in districts offering the program may enroll? Eligibility is determined by individual child or family characteristics in addition to age <sup>10</sup> All age-eligible children in districts offering the program, or in the entire state, may enroll? All age-eligible children in districts offering the program, or in the entire state, may enroll <sup>6</sup> Eligibility is determined by individual child or family characteristics in addition to age <sup>8</sup> Eligibility is determined by individual child or family characteristics in addition to age <sup>8</sup> Eligibility is determined by individual child or family characteristics in addition to age <sup>8</sup> All age-eligible children in districts offering the program, or in the entire state, may enroll <sup>10</sup> Eligibility is determined by individual child or family characteristics in addition to age <sup>8</sup> All age-eligible children in districts offering the program, or in the entire state, may enroll <sup>10</sup> Eligibility is determined by individual child or family characteristics in addition to age <sup>6</sup> Eligibility is determined by individual child or family characteristics in addition to age <sup>9</sup> Eligibility is determined by individual child or family characteristics in addition to age <sup>9</sup> Eligibility is determined by individual child or family characteristics in addition to age <sup>9</sup> Eligibility is determined by individual child or family characteristics in addition to age <sup>8</sup> K4: All age-eligible children in districts offering the program, or in the entire state, may enroll; SBPK: Eligibility is determined by individual child or family characteristics in addition to age <sup>9</sup> All age-eligible children in districts offering the program, or in the entire state, may enroll; SBPK: Eligibility is determined by individual child or family characteristics in addition to age <sup>9</sup> All age-eligible children in districts offering the program, or in the entire state, may enroll <sup>7</sup> Eligibility is determined by individual child or family characteristics in addition to age <sup>12</sup> Eligibility is
ew Mexico ew York orth Carolina orth Dakota hio klahoma irregon Pre-K irregon Preschool Promise ennsylvania RTL ennsylvania RTL ennsylvania K4 & SBPK ennsylvania PKC hode Island outh Carolina ennessee exas ermont	All age-eligible resident children in districts offering the program may enroll? Eligibility is determined by individual child or family characteristics in addition to age <sup>10</sup> All age-eligible children in districts offering the program, or in the entire state, may enroll? All age-eligible children in districts offering the program, or in the entire state, may enroll <sup>6</sup> Eligibility is determined by individual child or family characteristics in addition to age <sup>8</sup> Eligibility is determined by individual child or family characteristics in addition to age <sup>8</sup> Eligibility is determined by individual child or family characteristics in addition to age <sup>8</sup> All age-eligible children in districts offering the program, or in the entire state, may enroll <sup>10</sup> Eligibility is determined by individual child or family characteristics in addition to age <sup>8</sup> All age-eligible children in districts offering the program, or in the entire state, may enroll <sup>10</sup> Eligibility is determined by individual child or family characteristics in addition to age <sup>6</sup> Eligibility is determined by individual child or family characteristics in addition to age <sup>9</sup> Eligibility is determined by individual child or family characteristics in addition to age <sup>9</sup> Eligibility is determined by individual child or family characteristics in addition to age <sup>8</sup> K4: All age-eligible children in districts offering the program, or in the entire state, may enroll; SBPK: Eligibility is determined by individual child or family characteristics in addition to age <sup>9</sup> Eligibility is determined by individual child or family characteristics in addition to age <sup>9</sup> Eligibility is determined by individual child or family characteristics in addition to age <sup>9</sup> Eligibility is determined by individual child or family characteristics in addition to age <sup>9</sup> Eligibility is determined by individual child or family characteristics in addition to age <sup>12</sup> Eligibility is determined by individual child or family characteristics in addition to age <sup>12</sup> Eligibility is determined by
lew Mexico lew York lorth Carolina lorth Dakota bhio Dregon Pre-K Dregon Pre-K Dregon Preschool Promise ennsylvania RTL ennsylvania RTL ennsylvania K4 & SBPK ennsylvania PKC hode Island outh Carolina ennessee exas ermont irginia	All age-eligible resident children in districts offering the program may enroll? Eligibility is determined by individual child or family characteristics in addition to age <sup>10</sup> All age-eligible children in districts offering the program, or in the entire state, may enroll? All age-eligible children in districts offering the program, or in the entire state, may enroll <sup>4</sup> Eligibility is determined by individual child or family characteristics in addition to age <sup>8</sup> Eligibility is determined by individual child or family characteristics in addition to age <sup>8</sup> Eligibility is determined by individual child or family characteristics in addition to age <sup>8</sup> All age-eligible children in districts offering the program, or in the entire state, may enroll <sup>10</sup> Eligibility is determined by individual child or family characteristics in addition to age <sup>8</sup> All age-eligible children in districts offering the program, or in the entire state, may enroll <sup>10</sup> Eligibility is determined by individual child or family characteristics in addition to age <sup>9</sup> Eligibility is determined by individual child or family characteristics in addition to age <sup>9</sup> Eligibility is determined by individual child or family characteristics in addition to age <sup>9</sup> K4: All age-eligible children in districts offering the program, or in the entire state, may enroll; SBPK: Eligibility is determined by individual child or family characteristics in addition to age <sup>9</sup> Eligibility is determined by individual child or family characteristics in addition to age <sup>9</sup> All age-eligible children in districts offering the program, or in the entire state, may enroll; SBPK: Eligibility is determined by individual child or family characteristics in addition to age <sup>9</sup> Eligibility is determined by individual child or family characteristics in addition to age <sup>9</sup> Eligibility is determined by individual child or family characteristics in addition to age <sup>9</sup> Eligibility is determined by individual child or family characteristics in addition to age <sup>1</sup> Eligibility is determ
ew Mexico ew York orth Carolina orth Dakota hio klahoma rregon Pre-K rregon Preschool Promise ennsylvania RTL ennsylvania RTL ennsylvania K4 & SBPK ennsylvania PKC hode Island outh Carolina ennessee exxas ermont irginia /ashington	All age-eligible resident children in districts offering the program may enroll? Eligibility is determined by individual child or family characteristics in addition to age <sup>10</sup> All age-eligible children in districts offering the program, or in the entire state, may enroll <sup>4</sup> Eligibility is determined by individual child or family characteristics in addition to age <sup>8</sup> Eligibility is determined by individual child or family characteristics in addition to age <sup>8</sup> Eligibility is determined by individual child or family characteristics in addition to age <sup>8</sup> All age-eligible children in districts offering the program, or in the entire state, may enroll <sup>6</sup> Eligibility is determined by individual child or family characteristics in addition to age <sup>8</sup> All age-eligible children in districts offering the program, or in the entire state, may enroll <sup>10</sup> Eligibility is determined by individual child or family characteristics in addition to age <sup>6</sup> Eligibility is determined by individual child or family characteristics in addition to age <sup>9</sup> Eligibility is determined by individual child or family characteristics in addition to age <sup>9</sup> Eligibility is determined by individual child or family characteristics in addition to age <sup>9</sup> Eligibility is determined by individual child or family characteristics in addition to age <sup>9</sup> Eligibility is determined by individual child or family characteristics in addition to age <sup>9</sup> Eligibility is determined by individual child or family characteristics in addition to age <sup>9</sup> All age-eligible children in districts offering the program, or in the entire state, may enroll <sup>7</sup> Eligibility is determined by individual child or family characteristics in addition to age <sup>9</sup> Eligibility is determined by individual child or family characteristics in addition to age <sup>9</sup> Eligibility is determined by individual child or family characteristics in addition to age <sup>7</sup> Eligibility is determined by individual child or family characteristics in addition to age <sup>7</sup> Eligibility is determined by individual child or family charact
ew Mexico lew York lorth Carolina lorth Dakota bhio lklahoma regon Pre-K bregon Preschool Promise ennsylvania RTL ennsylvania RTL ennsylvania K4 & SBPK ennsylvania PKC hode Island outh Carolina ennessee exas ermont irginia /ashington /est Virginia	All age-eligible resident children in districts offering the program may enroll? Eligibility is determined by individual child or family characteristics in addition to age <sup>10</sup> All age-eligible children in districts offering the program, or in the entire state, may enroll? All age-eligible children in districts offering the program, or in the entire state, may enroll? All age-eligible children in districts offering the program, or in the entire state, may enroll? All age-eligible children in districts offering the program, or in the entire state, may enroll? Eligibility is determined by individual child or family characteristics in addition to age <sup>8</sup> Eligibility is determined by individual child or family characteristics in addition to age <sup>8</sup> All age-eligible children in districts offering the program, or in the entire state, may enroll <sup>10</sup> Eligibility is determined by individual child or family characteristics in addition to age <sup>6</sup> Eligibility is determined by individual child or family characteristics in addition to age <sup>9</sup> Eligibility is determined by individual child or family characteristics in addition to age <sup>9</sup> Eligibility is determined by individual child or family characteristics in addition to age <sup>9</sup> Eligibility is determined by individual child or family characteristics in addition to age <sup>9</sup> Eligibility is determined by individual child or family characteristics in addition to age <sup>9</sup> Eligibility is determined by individual child or family characteristics in addition to age <sup>9</sup> Eligibility is determined by individual child or family characteristics in addition to age <sup>9</sup> Eligibility is determined by individual child or family characteristics in addition to age <sup>9</sup> Eligibility is determined by individual child or family characteristics in addition to age <sup>9</sup> Eligibility is determined by individual child or family characteristics in addition to age <sup>9</sup> Eligibility is determined by individual child or family characteristics in addition to age <sup>9</sup> Eligibility is determined by individual child or family characteri
Jew Mexico Jew York Jorth Carolina Jorth Dakota Dhio Dklahoma Dregon Pre-K Dregon Preschool Promise Pennsylvania RTL Pennsylvania HSSAP Pennsylvania K4 & SBPK Pennsylvania PKC Pennsylvania PKC Pennessee Pexas Pernessee Pexas Pexas Pernessee Pexas Pex	All age-eligible resident children in districts offering the program may enroll? Eligibility is determined by individual child or family characteristics in addition to age <sup>10</sup> All age-eligible children in districts offering the program, or in the entire state, may enroll? All age-eligible children in districts offering the program, or in the entire state, may enroll? Eligibility is determined by individual child or family characteristics in addition to age <sup>8</sup> Eligibility is determined by individual child or family characteristics in addition to age <sup>8</sup> All age-eligible children in districts offering the program, or in the entire state, may enroll <sup>10</sup> Eligibility is determined by individual child or family characteristics in addition to age <sup>8</sup> All age-eligible children in districts offering the program, or in the entire state, may enroll <sup>10</sup> Eligibility is determined by individual child or family characteristics in addition to age <sup>6</sup> Eligibility is determined by individual child or family characteristics in addition to age <sup>8</sup> Eligibility is determined by individual child or family characteristics in addition to age <sup>9</sup> Eligibility is determined by individual child or family characteristics in addition to age <sup>8</sup> K4: All age-eligible children in districts offering the program, or in the entire state, may enroll; SPFK: Eligibility is determined by individual child or family characteristics in addition to age <sup>9</sup> Eligibility is determined by individual child or family characteristics in addition to age <sup>9</sup> All age-eligible children in districts offering the program, or in the entire state, may enroll? Eligibility is determined by individual child or family characteristics in addition to age <sup>12</sup> Eligibility is determined by individual child or family characteristics in addition to age <sup>12</sup> Eligibility is determined by individual child or family characteristics in addition to age <sup>13</sup> Eligibility is determined by individual child or family characteristics in addition to age <sup>13</sup> Eligibility is determined by individual child
Jew Jersey ELLI Jew Mexico Jew York Jorth Carolina Jorth Dakota Joregon Pre-K Dregon Preschool Promise Pennsylvania RTL Pennsylvania RTL Pennsylvania HSSAP Pennsylvania PKC Pennsylvania PKC Pennssee Pennesee Peras Pennesee Peras Pennesee Peras Pennessee Pennessee Peras Pennessee Penness Pennessee Penness Penness Penness Penness Pennes	All age-eligible resident children in districts offering the program may enroll? Eligibility is determined by individual child or family characteristics in addition to age <sup>10</sup> All age-eligible children in districts offering the program, or in the entire state, may enroll? All age-eligible children in districts offering the program, or in the entire state, may enroll? All age-eligible children in districts offering the program, or in the entire state, may enroll? All age-eligible children in districts offering the program, or in the entire state, may enroll? Eligibility is determined by individual child or family characteristics in addition to age <sup>8</sup> Eligibility is determined by individual child or family characteristics in addition to age <sup>8</sup> All age-eligible children in districts offering the program, or in the entire state, may enroll <sup>10</sup> Eligibility is determined by individual child or family characteristics in addition to age <sup>6</sup> Eligibility is determined by individual child or family characteristics in addition to age <sup>9</sup> Eligibility is determined by individual child or family characteristics in addition to age <sup>9</sup> Eligibility is determined by individual child or family characteristics in addition to age <sup>9</sup> Eligibility is determined by individual child or family characteristics in addition to age <sup>9</sup> Eligibility is determined by individual child or family characteristics in addition to age <sup>9</sup> Eligibility is determined by individual child or family characteristics in addition to age <sup>9</sup> Eligibility is determined by individual child or family characteristics in addition to age <sup>9</sup> Eligibility is determined by individual child or family characteristics in addition to age <sup>9</sup> Eligibility is determined by individual child or family characteristics in addition to age <sup>9</sup> Eligibility is determined by individual child or family characteristics in addition to age <sup>9</sup> Eligibility is determined by individual child or family characteristics in addition to age <sup>9</sup> Eligibility is determined by individual child or family characteri

STATE	Income requirement		
Alabama	None		
Alaska	None		
Arizona	At or below 200% of FPL.		
Arkansas	200% of FPL <sup>11</sup>		
California CSPP	70% of SMI at initial enrollment; 85% of SMI when recertified for enrollment <sup>12</sup>		
California TK	None		
Colorado	Eligible for free or reduced-price lunch <sup>14</sup>		
Connecticut CDCC	75% of SMI		
Connecticut SR	None		
Connecticut Smart Start	None		
Delaware	100% of FPL <sup>9</sup>		
District of Columbia	None		
Florida	None		
Georgia	None		
Hawaii	300% of FPL <sup>9</sup>		
Illinois			
Iowa Shared Visions	None		
	Eligible for free lunch, or 130% of FPL <sup>11</sup>		
Iowa SWVPP	None		
Kansas Preschool Pilot	Eligible for free or reduced-price lunch, or 185% of FPL <sup>16</sup>		
Kansas PA AR	Eligible for free lunch, or 130% of FPL <sup>14</sup>		
Kentucky	160% of FPL <sup>10</sup>		
Louisiana 8(g)	200% of FPL <sup>10</sup>		
Louisiana LA 4	200% of FPL <sup>6</sup>		
Louisiana NSECD	200% of FPL <sup>5</sup>		
Maine	None		
Maryland	Eligible for free or reduced-price lunch, or 185% of FPL <sup>15</sup>		
Massachusetts UPK	None		
Massachusetts Chapter 70	None		
Michigan	250% of FPL, with some exception for up to 300% of FPL <sup>13</sup>		
Minnesota HdSt	Per Federal Head Start requirements: 100% of FPL <sup>10</sup>		
Minnesota VPK/SRP	None		
Mississippi	None		
Missouri PP	None		
Missouri Pre-K FF	Eligible for free or reduced-price lunch, or 185% of FPL		
Montana	None		
Nebraska	Eligible for free or reduced-price lunch, or 185% of FPL <sup>7</sup>		
Nevada	None		
New Jersey Abbott	None		
New Jersey ADDOLL	None		
New Jersey ELLI	Eligible for free or reduced-price lunch, or 185% of FPL <sup>10</sup>		
New Mexico	None		
New York	None		
North Carolina	75% of SMI®		
North Dakota	Eligible for free or reduced-price lunch, or 185% of FPL		
Ohio	At or below 200% of FPL®		
Oklahoma	None		
Oregon Pre-K	100% of FPL <sup>6</sup>		
Oregon Preschool Promise	200% of FPL <sup>10</sup>		
Pennsylvania RTL	None		
Pennsylvania HSSAP	100% of FPL <sup>8</sup>		
Pennsylvania K4 & SBPK	None		
Pennsylvania PKC	300% of FPL		
Rhode Island	None		
South Carolina	Eligible for free or reduced-price lunch or Medicaid, or 185% of FPL <sup>12</sup>		
Tennessee	Eligible for free or reduced-price lunch, or 185% of FPL		
Texas	Eligible for free or reduced-price lunch, or 185% of FPL		
Vermont	None		
Virginia	200% of FPL; 350% of FPL for students with disabilities <sup>11</sup>		
Washington	110% EDI		
Washington	110% FPL		
West Virginia	None		
West Virginia Wisconsin 4K	None None		
West Virginia	None		

	OTHER ELIGIBILITY POLICIES
STATE	How is the income requirement applied to determine eligibility?
Alabama	NA
Alaska	NA
Arizona	100% of children must meet the income requirement
A 1	90% or more of the children meet the income criteria.
Arkansas	Other children may qualify with other characteristics and/or pay according to a sliding fee scale <sup>11</sup> Part-day CSPP: once all eligible children are enrolled, contractors may enroll up to 10% of children whose families
California CSPP	exceed the income eligibility threshold by no more than 15%12
California TK	NA
Colorado	Income is one of several eligibility criteria for children <sup>14</sup>
Connecticut CDCC	100% of children must meet the income requirement <sup>8</sup>
Connecticut SR	NA
Connecticut Smart Start	NA
Delaware	Per the Federal Head Start Program Performance Standards <sup>9</sup>
District of Columbia	NA
Florida	NA
Georgia	NA
Hawaii	Priority is given to families at or below 300% FPL <sup>9</sup>
Illinois	NA
owa Shared Visions	At least 80% of children must meet the income criteria <sup>11</sup>
owa SWVPP	NA
Kansas Preschool Pilot	At least 50% of the children enrolled must meet one or more of the risk factors, which include income <sup>16</sup>
Kansas PA AR	All children enrolled must meet one or more of the risk factors, which include income <sup>14</sup>
Kentucky	Once all at-risk 4-year-olds (160% FPL) and 3- & 4-year-olds with disabilities are served, other children may enroll if space is available <sup>10</sup>
Louisiana 8(g)	Priority is given to students at or below 200% FPL <sup>10</sup>
Louisiana LA 4	100% of children must meet the income requirement
Louisiana NSECD	100% of children must meet the income requirement
Vlaine	NA
Maryland	All Maryland Prekindergarten Program children are at 185% FPL or below, except for PDG (200% FPL) and State PreK Expansion children (300% FPL) <sup>15</sup>
Massachusetts UPK	ΝΑ
Massachusetts Chapter 70	NA
Michigan	90% of children must meet income eligibility of 250% FPL, with exceptions for up to 300% FPL if sufficient numbers of children cannot be recruited at 250% FPL <sup>13</sup>
Minnesota HdSt	Per the Federal Head Start Program Performance Standards <sup>10</sup>
Minnesota VPK/SRP	NA
Mississippi	NA
Missouri PP	NA
Missouri Pre-K FF	100% of children must meet the income requirement
Montana	NA
Nebraska	70% of children must have one risk factor <sup>7</sup>
Nevada	NA
New Jersey Abbott	NA
New Jersey ECPA	NA
New Jersey ELLI	100% of children must meet the income requirement <sup>10</sup>
New Mexico	NA
New York	NA
New York North Carolina	INA 20% of a county's NC Pre-K slots allocation may be used to serve children above 75% of SMI, if they have another designated risk factor
North Dakota	
Ohio	100% of children must meet the income requirement
	100% of children must meet the income requirement <sup>®</sup>
Oklahoma	NA Box the Enderel Head Start Program Beformance Standards(
Oregon Pre-K	Per the Federal Head Start Program Performance Standards <sup>6</sup>
Oregon Preschool Promise	100% of children must meet the income requirement <sup>10</sup>
Pennsylvania RTL	NA
Pennsylvania HSSAP	Per the Federal Head Start Program Performance Standards: at least 90% of children
Pennsylvania K4 & SBPK	NA
Pennsylvania PKC	100% of children must meet the income requirement <sup>9</sup>
Rhode Island	NA
	CERDEP: once all income-eligible children are served, students with other risk factors may enroll; EIA 4K: districts may prioritize other risk factors
Tennessee	100% of children must meet the income requirement <sup>7</sup>
Texas	Eligibility for free and reduced price lunch is one of seven ways to qualify <sup>s</sup>
/ermont	NA
lirginia	85% of children must meet the income requirement <sup>11</sup>
virginia	90% of children must meet the income requirement <sup>13</sup>
÷	
Washington	NA
Washington West Virginia	
Virginia Washington West Virginia Wisconsin 4K Wisconsin HdSt	NA

STATE	Risk factors besides income that can be used to determine eligibility		
Alabama	NA		
Alaska	Determined locally		
Arizona	None		
Arkansas	Child disability or developmental delay; Low parent education; History of abuse, neglect, or family violence; Homelessness or unstable housing; Home language other than English; Parental substance abuse; Teen parent; Low birth weight or other child health risk; Child history of foster care; Parent on active military duty; Child with an incarcerated parent; Child in custody or/living with a family member other than mother or father <sup>11</sup>		
California CSPP	Child disability or developmental delay; Homelessness or unstable housing; Child history of foster care; Families whose children are receiving CPS or are at risk of abuse, neglect or exploitation; Families receiving cash aid <sup>12</sup>		
California TK	NA		
Colorado	Child disability or developmental delay; Low parent education; History of abuse, neglect, or family violence; Homelessness or unstable housing; Home language other than English; Parental substance abuse; Teen parent; Child history of foster care; Other locally determined risk factors <sup>14</sup>		
Connecticut CDCC	None		
Connecticut SR	NA		
Connecticut Smart Start	NA		
Delaware	Child disability or developmental delay; Low parent education; History of abuse, neglect, or family violence; Homelessness or unstable housing; Home language other than English; Parental substance abuse; Risk child will not be ready for kindergarten; Teen parent; Low birth weight or other child health risk; Child history of foster care; Parent on active military duty; Other risk factor(s) <sup>10</sup>		
District of Columbia	NA		
Florida	NA		
Georgia	NA		
Hawaii	Child disability or developmental delay; History of abuse, neglect, or family violence; Homelessness or unstable housing; Home language other than English; Parental substance abuse; Teen parent; Child history of foster care <sup>9</sup>		
Illinois	Child disability or developmental delay; Low parent education; History of abuse, neglect, or family violence; Homelessness or unstable housing; Home language other than English; Parental substance abuse; Risk child will not be ready for kindergarten; Teen parent; Low birth weight or other child health risk; Child history of foster care; Parent on active military duty; Low income <sup>10</sup>		
Iowa Shared Visions	Child disability or developmental delay; Low parent education; History of abuse, neglect, or family violence; Homelessness or unstable housi Home language other than English; Parental substance abuse; Teen parent; Low birth weight or other child health risk; Child history of fosta care; Other risk factors <sup>11</sup>		
Iowa SWVPP	NA		
Kansas Preschool Pilot	Child disability or developmental delay; Low parent education; History of abuse, neglect, or family violence; Homelessness or unstable housing; Home language other than English; Parental substance abuse; Teen parent; Child history of foster care; Other risk factors <sup>16</sup>		
Kansas PA AR	Child disability or developmental delay; Low parent education; History of abuse, neglect, or family violence; Homelessness or unstable housing; Home language other than English; Parental substance abuse; Teen parent; Child history of foster care <sup>14</sup>		
Kentucky	Child disability or developmental delay; Homelessness or unstable housing; Child history of foster care <sup>10</sup>		
Louisiana 8(g)	Child disability or developmental delay; Low parent education; History of abuse, neglect, or family violence; Homelessness or unstable hous Home language other than English; Parental substance abuse; Risk child will not be ready for kindergarten; Teen parent; Low birth weight or other child health risk; Child history of foster care; Parent on active military duty; Other risk factors <sup>10</sup>		
Louisiana LA 4	Homelessness or unstable housing; Child history of foster care		
Louisiana NSECD	Homelessness or unstable housing; Child history of foster care		
Maine	Child disability or developmental delay; Low parent education; History of abuse, neglect, or family violence; Homelessness or unstable housing; Home language other than English; Parental substance abuse; Risk child will not be ready for kindergarten; Teen parent; Low birth weight or other child health risk; Child history of foster care; Parent on active military duty <sup>6</sup>		
Maryland	Child disability or developmental delay; Low parent education; History of abuse, neglect, or family violence; Homelessness or unstable housing; Home language other than English; Parental substance abuse; Risk child will not be ready for kindergarten; Teen parent; Low birth weight or other child health risk; Child history of foster care; Parent on active military duty <sup>15</sup>		
Massachusetts UPK	NA		
Massachusetts Chapter 70	NA		
Michigan	Child disability or developmental delay; Low parent education; History of abuse, neglect, or family violence; Homelessness or unstable housing; Home language other than English; Parental substance abuse; Teen parent; Low birth weight or other child health risk; Child history of foster care; Parent on active military duty <sup>13</sup>		
Minnesota HdSt	Child disability or developmental delay; Low parent education; History of abuse, neglect, or family violence; Homelessness or unstable hous Home language other than English; Parental substance abuse; Risk child will not be ready for kindergarten; Teen parent; Low birth weight or other child health risk; Child history of foster care; Parent on active military duty <sup>10</sup>		
Minnesota VPK/SRP	NA		
Mississippi	Child disability or developmental delay; Homelessness or unstable housing <sup>7</sup>		
Missouri PP	NA		
Missouri Pre-K FF	None		
Montana	NA		
Nebraska	Child disability or developmental delay; Low parent education; Home language other than English; Teen parent; Low birth weight or other child health risk <sup>7</sup>		
Nevada	Child disability or developmental delay; Homelessness or unstable housing; Home language other than English; Child history of foster care; Parent on active military duty <sup>16</sup>		

NA		
English; oster care;		
ness or unstable housing; Teen parent; uty <sup>8</sup>		
ness or unstable housing; Teen parent; uty <sup>9</sup>		
ess or unstable housing; Teen parent; risk factors <sup>12</sup>		
ness or unstable housing; Teen parent; r risk factors <sup>8</sup>		
ctive military duty;		
ness or unstable housing; Teen parent; risk factors <sup>11</sup>		
ness or unstable housing; Teen parent;		
er risk factors <sup>8</sup>		

STATE	Sliding scale based on income	Is child eligibility ever reassessed after a child has been enrolled?
Alabama	Yes <sup>13</sup>	No
Alaska	Determined locally	No
Arizona	No <sup>14</sup>	Yes <sup>15</sup>
Arkansas	Yes <sup>11</sup>	No
California CSPP	Yes <sup>13</sup>	Yes <sup>14</sup>
California TK	No	No
Colorado	No <sup>15</sup>	No
Connecticut CDCC	Yes	Yes <sup>8</sup>
Connecticut SR	Yes	Yes <sup>11</sup>
Connecticut Smart Start	Determined locally <sup>9</sup>	No
Delaware	No	Yes <sup>11</sup>
District of Columbia	No	No
Florida	No	No
Georgia	No	No
Hawaii	No	No
Illinois	No	No
Iowa Shared Visions	Determined locally <sup>11</sup>	No
Iowa SWVPP	No	No
Kansas Preschool Pilot	No	Yes <sup>17</sup>
Kansas PA AR	No	Yes <sup>15</sup>
Kentucky	Determined locally <sup>11</sup>	No
Louisiana 8(g)	Determined locally <sup>11</sup>	No
Louisiana LA 4	Determined locally <sup>7</sup>	No
Louisiana NSECD	Determined locally <sup>6</sup>	No
Maine	No	Yes <sup>7</sup>
Maryland	No	No
Massachusetts UPK	Determined locally <sup>7</sup>	No
Massachusetts Chapter 70	Determined locally	No
Michigan	Yes <sup>13</sup>	No
Minnesota HdSt	No	Yes <sup>11</sup>
Minnesota VPK/SRP	No	Yes <sup>11</sup>
Mississippi	No	No
Missouri PP	Determined locally <sup>10</sup>	No
Missouri Pre-K FF	No	No
Montana	No	No
Nebraska	Determined locally <sup>8</sup>	No
Nevada	No	Yes <sup>17</sup>
New Jersey Abbott	No	Yes <sup>8</sup>
New Jersey ECPA	No	Yes <sup>10</sup>
New Jersey ELLI	No	Yes <sup>11</sup>
New Mexico	No	No
New York	No <sup>7</sup>	No
North Carolina	No	No
North Dakota	Determined locally <sup>9</sup>	No
Ohio	Determined locally <sup>8</sup>	No
Oklahoma	No	No
Oregon Pre-K	No	No
Oregon Preschool Promise	No	No
Pennsylvania RTL	No	No
Pennsylvania HSSAP	No	No
Pennsylvania K4 & SBPK	No	No
Pennsylvania PKC	No	No
Rhode Island	No	No
South Carolina	No	No
	N0 <sup>9</sup>	No
Tennessee		
Texas	No	No
Vermont	No	No
Virginia	No	No
Washington	No	No
West Virginia	No	No
Wisconsin 4K	No	No
Wisconsin HdSt	No	No
Guam	No	No

	PROGRAM STANDARDS		
STATE	Maximum class size		
Alabama	4-year-olds: 2014		
Alaska	3- and 4-year-olds: Determined locally		
Arizona	3-year-olds: 26; 4-year-olds: 30; mixed-age: 26 <sup>16</sup>		
Arkansas	3- and 4-year-olds: 20 <sup>12</sup>		
California CSPP	3- and 4-year-olds: No limit <sup>15</sup>		
California TK	4-year-olds: 33; mixed-age: 24		
Colorado	3- and 4-year-olds: 16		
Connecticut CDCC	3- and 4-year-olds: 16 3- and 4-year-olds: 20		
Connecticut SR			
	3- and 4-year-olds: 20		
Connecticut Smart Start	3- and 4-year-olds: 18		
Delaware	3-year-olds: 17; 4-year-olds: 20 <sup>11</sup>		
District of Columbia	3-year-olds: 16; 4-year-olds: 20 (DCPS & CBO only); mixed-age: 17 (DCPS), 16 (CBO) <sup>7</sup>		
Florida	4-year-olds: 12 (summer); 20 (school year)		
Georgia	4-year-olds: 22 <sup>10</sup>		
Hawaii	4-year-olds: 20		
Illinois	3- and 4-year-olds: 20		
Iowa Shared Visions	3- and 4-year-olds: 2012		
Iowa SWVPP	3-year-olds: 18; 4-year-olds: 20; mixed-age: 18 or 20 depending on majority age group		
Kansas Preschool Pilot	3- and 4-year-olds: 25		
Kansas PA AR	3- and 4-year-olds: 25		
Kentucky	3- and 4-year-olds: 20		
Louisiana 8(g)	4-year-olds: 20		
Louisiana LA 4	4-year-olds: 20		
Louisiana NSECD	4-year-olds: 20		
Maine	4-year-olds: 16		
Maryland	3- and 4-year-olds: 2016		
Massachusetts UPK	3- and 4-year-olds: 20; mixed-age: Depends on the ages of the children		
Massachusetts Chapter 70	3- and 4-year-olds: No limit <sup>7</sup>		
Michigan	4-year-olds: 18		
Minnesota HdSt	3-year-olds: 15; 4-year-olds: 20; mixed-age: 20 <sup>12</sup>		
Minnesota VPK/SRP	4-year-olds: 20 <sup>12</sup>		
	4-year-olds: 20 4-year-olds: 20		
Mississippi Missouri PP	•		
Missouri PP Missouri Pre-K FF	3- and 4-year-olds: 20		
	3- and 4-year-olds: No limit		
Montana	4-year-olds and mixed-age: 18 <sup>10</sup>		
Nebraska	3- and 4-year-olds: 20		
Nevada	3-year-olds: 16; 4-year-olds: 20; mixed-age: 20 <sup>18</sup>		
New Jersey Abbott	3- and 4-year-olds: 15		
New Jersey ECPA	3- and 4-year-olds: 18		
New Jersey ELLI	3- and 4-year-olds: 20		
New Mexico	3-year-olds: 16; 4-year-olds: 20 <sup>®</sup>		
New York	3- and 4-year-olds: 20		
North Carolina	4-year-olds: 18		
North Dakota	4-year-olds: No limit		
Ohio	3-year-olds: 24; 4-year-olds: 28; mixed-age: 24 <sup>9</sup>		
Oklahoma	3-year-olds: 18; 4-year-olds: 20		
Oregon Pre-K	3-year-olds: 17; 4-year-olds: 20		
Oregon Preschool Promise	3- and 4-year-olds: 2011		
Pennsylvania RTL	3- and 4-year-olds: 20		
Pennsylvania HSSAP	3- and 4-year-olds: 20		
Pennsylvania K4 & SBPK	3- and 4-year-olds: 20 (SBPK); No limit (K4)		
Pennsylvania PKC	3- and 4-year-olds: 20 <sup>10</sup>		
Rhode Island	4-year-olds: 18		
South Carolina	4-year-olds: 20 <sup>14</sup>		
Tennessee	3- and 4-year-olds: 20		
Texas	3- and 4-year-olds: No limit <sup>7</sup>		
Vermont	3- and 4-year-olds: 120 <sup>10</sup>		
Virginia	4-year-olds: 18		
Washington	3- and 4-year-olds: 20		
West Virginia	3- and 4-year-olds: 20 <sup>7</sup>		
Wisconsin 4K	4-year-olds: Determined locally?		
Wisconsin HdSt	3-year-olds: 17; 4-year-olds: 20; mixed-age: 17 <sup>7</sup>		
Guam	4-year-olds: 18		

Abaha         4-year-068: 1-10*           Anala         3-and Ayear-068: 1-13: 4-year-068: 1-13*           Advances         3-and 4-year-068: 1-10           Californis IC         4-year-068: 1-10           Californis IC         4-year-068: 1-10           Californis IC         4-year-068: 1-10           Consolution         4-year-068: 1-10           Consolution         3-and 4-year-068: 1-10           Consolution         3-and 4-year-068: 1-10           Consolution         3-year-068: 1-10           Consolution SB         3-and 4-year-068: 1-10           Consolution SB         3-year-068: 1-10           Consolution SB         3-year-068: 1-10           Exercise         4-year-068: 1-10           Exercise         3-and 4-year-068: 1-10           Exe		PROGRAM STANDARDS
Anom3 - and 4 parcedetAnom3 - grane detAdvanas3 - and 4 parcedetAdvanas3 - and 4 parcedetCaliforna CSP3 - and 4 parcedetCaliforna TK4 year detCaliforna TK4 year detConnection STM3 - and 4 year detDelawee3 - year detConnection STM3 - and 4 year detDelawee3 - and 4 year detConnection Stant Stant4 year detDelawee3 - and 4 year detConnection Stant Stant3 - and 4 year detDelawee3 - and 4 year detConnection Stant Stant3 - and 4 year detDelawee3 - and 4 year detConnection Stant Stant3 - and 4 year detDelawee3 - and 4 year detDe	STATE	Staff to child ratio requirement
Anom3 - and 4 parcedetAnom3 - grane detAdvanas3 - and 4 parcedetAdvanas3 - and 4 parcedetCaliforna CSP3 - and 4 parcedetCaliforna TK4 year detCaliforna TK4 year detConnection STM3 - and 4 year detDelawee3 - year detConnection STM3 - and 4 year detDelawee3 - and 4 year detConnection Stant Stant4 year detDelawee3 - and 4 year detConnection Stant Stant3 - and 4 year detDelawee3 - and 4 year detConnection Stant Stant3 - and 4 year detDelawee3 - and 4 year detConnection Stant Stant3 - and 4 year detDelawee3 - and 4 year detDe	Alabama	4-vear-olds: 1:10 <sup>14</sup>
Arons3-paracks 113, Aparacks 113, Point 213Arons3- and Aparacks 110Caliform IC4-paracks 118 for dissource crusting of orly CSP encolled thilters"Caliform IC4-paracks 118 for dissource crusting of orly CSP encolled thilters"Caliform IC3- and Aparacks 110Caliform IC3- and Aparacks 110Cameration ISM3- and Aparacks 110Cameration ISM3- and Aparacks 110Cameration ISM3- and Aparacks 110Cameration ISM3- and Aparacks 110Delaware3- and Aparacks 110Barcel ISM4- aparacks 110Handi4-paracks 110Handi3- and Aparacks 110Handian4-paracks 110Handian4-paracks 110Handian ISA3- and Aparacks 110Handian ISA4-paracks 110Handian	Alaska	, ,
Advances33 </td <td>Arizona</td> <td></td>	Arizona	
Californa IK         4-year-olds: 132, mode-age: 124".           Connection CDCC.         3- and 4-year-olds: 140           Connection CDCC.         3- and 4-year-olds: 140           Connection STA         3- and 4-year-olds: 140           Connection STA         3- and 4-year-olds: 140           Connection STA         3- and 4-year-olds: 140           Delavace         3-year-olds: 140           Delavace         3-year-olds: 140           Delavace         3-year-olds: 110           Delavace         3-year-olds	Arkansas	
Glorado       3. and 4.yaar.obles 1:8         Connecticut DCDC       3. and 4.yaar.obles 1:10         Connecticut SR       3. and 4.yaar.obles 1:10         Connecticut SR       3. and 4.yaar.obles 1:10*         Delawer       4.yaar.obles 1:10*         Delawer       4.yaar.obles 1:10*         Delawer       4.yaar.obles 1:10*         Named       4.yaar.obles 1:10*         Named       4.yaar.obles 1:10*         Named       4.yaar.obles 1:10*         Named Neicos       3. and 4.yaar.obles 1:10*         Name Shechcool Rive       3. and 4.yaar.obles 1:10*         Named Neicos       4.yaar.obles 1:10*	California CSPP	3- and 4-year-olds: 1:8; mixed-age: 1:8 for classrooms consisting of only CSPP-enrolled children <sup>16</sup>
Glorado       3. and 4.yaar.obles 1:8         Connecticut DCDC       3. and 4.yaar.obles 1:10         Connecticut SR       3. and 4.yaar.obles 1:10         Connecticut SR       3. and 4.yaar.obles 1:10*         Delawer       4.yaar.obles 1:10*         Delawer       4.yaar.obles 1:10*         Delawer       4.yaar.obles 1:10*         Named       4.yaar.obles 1:10*         Named       4.yaar.obles 1:10*         Named       4.yaar.obles 1:10*         Named Neicos       3. and 4.yaar.obles 1:10*         Name Shechcool Rive       3. and 4.yaar.obles 1:10*         Named Neicos       4.yaar.obles 1:10*	California TK	
Connection CDCC3-and 4-year-olds: 110Connection SPA3-and 4-year-olds: 110Connection SPA3-and 4-year-olds: 110Denier of Columbia3-year-olds: 110 (PCPS & CRD only, mixed age: 71 (PCPS) 10 (RDG)Denier of Columbia3-year-olds: 110 (PCPS & CRD only, mixed age: 71 (PCPS) 10 (RDG)Benier of Columbia4-year-olds: 110 (PCPS & CRD only, mixed age: 71 (PCPS) 10 (RDG)Georga4-year-olds: 110 (PCPS & CRD only, mixed age: 71 PCPS) 10 (RDG)Benier of Columbia3-and 4-year-olds: 110Benier Of Columbia3-and 4-year-olds: 100Benier Of	Colorado	
Convestion Stamt Stamt         3: and 4 gene olds: 19           Darking of Columbia         3-year-olds: 18, 4-year-olds: 110 for 21:22 (bit-loc) year           Field of Columbia         3-year-olds: 112 bit-mixed-year 217 (DCPS), 18 (CBOY           Field of Columbia         4-year-olds: 110 for 21:22 (bit-loc) year)           Georgia         4-year-olds: 110           Manail         4-year-olds: 110           Manail         4-year-olds: 110           Georgia         3: and 4-year-olds: 110           Georgia         4-year-olds: 110           Maine         4-year-olds: 110           Meschauests Uppt         3: and	Connecticut CDCC	*
Construct Smirt Sare         3-yaard 4-yaarolds 1.9           Derker of Columbia         3-yaarolds 1.14, 4-yaarolds 1.110 (DCPS & CDO only most age 2.17 (DCPS, 1.81 (CDO)'           Period Columbia         3-yaarolds 1.14, 2-yaarolds 1.10           Bringia         4-yaarolds 1.10           Bringia         4-yaarolds 1.10           Bringia         4-yaarolds 1.10           Bringia         3-and 4-yaarolds 1.10           Bringia         4-yaarolds 1.10           Bri	Connecticut SR	3- and 4-year-olds: 1:10
Delexam         3-year olds: 110           Delexite of Columbia         3-year olds: 111 (2014) Scoppiny meet-age: 217 (DCS), 118 (DCOY           Herick         4-year olds: 1112 (yearmony), 1111 or 21.2 02 (pchool year)           Grangia         4-year olds: 1110           Kowai         4-year olds: 1110           Kowai         4-year olds: 110           Kowai Markan         3- and 4-year olds: 110           Kowai Markan         3- and 4-year olds: 110           Kowai Shand Vision         3- and 4-year olds: 110           Kowai Markan         3- and 4-year olds: 110           Korase Prachol Plot         3- and 4-year-olds: 110           Korase Plot         3- and 4-year-old	Connecticut Smart Start	3- and 4-vear-olds: 1:9
Damie of Columbia         3yous odds: 18, 4yous odds: 110 (CPS & CDS only, mixed-ago: 27.17 (CPS, 18 (CDS))           Georgia         4yeas odds: 111 for 21-228 (Exclo) yea)           Georgia         4yeas odds: 111 for 21-228 (Exclo) yea)           Georgia         4yeas odds: 110 of 111 for 21-228 (Exclo) yea)           Georgia         4yeas odds: 110 of 110	Delaware	
Finds       4-yaarolds: 112 gummel; 131 or 21:20 gebodyew)         Georgia       4-yaarolds: 110         Havail       4-yaarolds: 110         Gios Shared Visione       3 and 4-yaarolds: 110         Louisiane Ref.       4-yaarolds: 110         Louisiane Ref.       4-yaarolds: 110         Louisiane Ref.       4-yaarolds: 110         Louisiane NSECD       4-yaarolds: 110         Masachuestis Chapter ZO       3 and 4-yaarolds: 110         Masachuestis Chapter Chapter ZO       3 a	District of Columbia	
Georgia         4-year-olds: 1119           Hamaii         4-year-olds: 1110           Illinois         3- and 4-year-olds: 1100           Kansas Peak-Nat         4-year-olds: 1100           Kansas Peak-Nat         4-year-olds: 1100           Locisiann Rég0         4-year-olds: 1100           Locisiann NECD         4-year-olds: 1101           Marin         4-year-olds: 1101           Masschuestis UPK         3- and 4-year-olds: 1101           Masschuestis UPK         3- and 4-year-olds: 1101           Masschuestis UPK         4-year-olds: 1101           Masschuestis UPK         3- and 4-year-olds: 1101           Masschuestis 100         3-year		
Hawai         4-year olds: 1.10           Illioi         3 and 4-year-olds: 1.63 <sup>11</sup> Iows SWrPP         3-year-olds: 1.9, 4-year-olds: 1.10 <sup>10</sup> Kansa PRAChool Plot         3 and 4-year-olds: 1.10 <sup>10</sup> Kansa PRAR         3 and 4-year-olds: 1.10 <sup>10</sup> Kansa PRAR         3 and 4-year-olds: 1.10 <sup>10</sup> Louistan RA         4 year-olds: 1.10           Louistan SQI         4 year-olds: 1.10           Louistan SNECD         4 year-olds: 1.10           Marin         4 year-olds: 1.10           Marin         4 year-olds: 1.10           Masch-outs Chapter 20         3 and 4-year-olds: 1.10           Masch-Perk FF         3 and 4-year-olds: 1.10           Mortan         4-year-olds: 1.10           Mortan         4-year-olds: 1.19		
Illenis         3. and 4 year-olds: 1:0           tows Shrouf Views         3. and 4 year-olds: 1:0           Kamas Preschool Pliot         3. and 4 year-olds: 1:10           Kamas Preschool Pliot         4. apac-olds: 1:10           Locisiana BQ         4. apac-olds: 1:10           Locisiana K4         4. apac-olds: 1:10           Locisiana K5CD         4. apac-olds: 1:10           Marind         3. and 4. apac-olds: 1:10           Marind         3. and 4. apac-olds: 1:10           Masschusetts Chapter 70         3. and 4. apac-olds: 1:10           Maschupperolds: 1:10		
Jose Shared Visions         3- and 4-year-lobe: 18 <sup>10</sup> Jose SWAPP         3- year-lobe: 10,0 mixed age: 19.0 m 10 depending on majority age group           Kanasa Precholo Plitet         3- and 4-year-lobe: 110 <sup>10</sup> Kanasa Precholo Plitet         3- and 4-year-lobe: 110 <sup>10</sup> Loadisana LA         4-year-lobe: 110           Loadisana B(g)         4-year-lobe: 110           Loadisana RA         4-year-lobe: 110           Loadisana NSECD         4-year-lobe: 118 <sup>10</sup> Mary         3- and 4-year-lobe: 110 <sup>10</sup> Menson         4-year-lobe: 110 <sup>10</sup> Menson WPCSP         4-year-lobe: 110           Menson WPCSP         3- and 4-year-lobe: 110           Mesorid PC         3- and 4-year-lobe: 110 <sup>10</sup> New Varex Chet		
tows WVP         3-year-olds: 1:9, 4-year-olds: 1:10, mixed-age: 1:9 or 10 depending on majority age group           Kansas Prachola Pilot         3 and 4-year-olds: 1:10           Kansas Prachola Pilot         3 and 4-year-olds: 1:10           Kenturky         3 and 4-year-olds: 1:10           Loaislans BQ         4-year-olds: 1:10           Loaislans LA         4 year-olds: 1:10           Loaislans LA         4 year-olds: 1:10           Maing         4-year-olds: 1:10           Maing         3- and 4-year-olds: 1:6           Maryland         3- and 4-year-olds: 1:6           Masschuets UPK         3- and 4-year-olds: 1:10           Masschuets UPK         3- and 4-year-olds: 1:10           Masschuets UPK         3- and 4-year-olds: 1:10           Masschuets UPK         3- year-olds: 1:10           Masschuets UPK         3- and 4-year-olds: 1:10           Masschuets UPK         3- and 4-year-olds: 1:10           Masschuet PP         3- and 4-year-olds: 1:10           Masschuet PR         3- and 4-year-olds: 1:10           Masschuet PR         3- and 4-year-olds: 1:10           Novada         3- year-olds: 1:10           New Jarey Abott         3- and 4-year-olds: 1:10           New Jarey Abott         3- and 4-year-olds: 1:10           <		· · · · · · · · · · · · · · · · · · ·
Konse Prochad         3. and 4-year olds: 110*           Kanses PA AR         3. and 4-year olds: 110           Kanses PA AR         3. and 4-year olds: 110           Louisiana B(d)         4-year olds: 110           Louisian B(d)         4-year olds: 110           Maine         4-year olds: 118           Mary Mark         3. and 4-year olds: 118           May Mark         3. and 4-year olds: 118           Masschustris UPK         3. and 4-year olds: 118           Masschustris VFK         3. and 4-year olds: 110           Mississippi         3. and 4-year olds: 110           Mississippi         4-year olds: 110           Missipi         3. and 4-year olds: 110		
Kansa PA AR         3. and 4-year-olds: 1:10           Kentucky         3. and 4-year-olds: 1:10           Louisiana ILA 4         4-year-olds: 1:10           Louisiana ILA 4         4-year-olds: 1:10           Louisiana ILA 4         4-year-olds: 1:10           Maine         4-year-olds: 1:10           Maine         4-year-olds: 1:0           Maine         4-year-olds: 1:0           Massachusetts UPK         3- and 4-year-olds: 1:0*           Massachusetts Chapter 70         3- and 4-year-olds: 1:0*           Minnesota VPKSRP         4-year-olds: 1:10*           Minnesota VPKSRP         4-year-olds: 1:10*           Minnesota VPKSRP         4-year-olds: 1:10           New Marey A		
Kenncky       3: and 4-year-olds: 1:10         Louisiana B(g)       4-year-olds: 1:10         Louisiana NSECD       4-year-olds: 1:10         Maina       4-year-olds: 1:8°         Maryand       3: and 4-year-olds: 1:8°         Maryand       3: and 4-year-olds: 1:8°         Massachusets UPK       3: and 4-year-olds: 1:8°         Massachusets Chapter 70       3: and 4-year-olds: 1:10°         Minesota HdS       3-year-olds: 1:10°         Minesota HdS       3-year-olds: 1:10°         Minesota HdS       3-year-olds: 1:10°         Minesota VPK/SRP       4-year-olds: 1:10°         Minesota PP       3: and 4-year-olds: 1:10°         Missoippi       4-year-olds: 1:10°         Missoip PP       3: and 4-year-olds: 1:10°         Missoip PP       3: and 4-year-olds: 1:10°         Missoip P       3: and 4-year-olds: 1:10°         Missoip P       3: and 4-year-olds: 1:10°         Notrasa       3: and 4-year-olds: 1:10°         Notara       4-year-olds: 1:10°         Nev Jeney ELU       3: and 4-year-olds: 1:10°         New Jeney ELU       3: and 4-year-olds: 1:10°         New Jeney ELU       3: and 4-year-olds: 1:10°         North Dakota       4-year-olds: 1:10         O		•
Lauisana B(g)         4-yaar-ldis: 1:10           Lauisana EA 4         4-yaar-ldis: 1:10           Lauisana SECD         4-yaar-ldis: 1:10           Maine         4-yaar-ldis: 1:10           Maine         4-yaar-ldis: 1:10           Massachusetts UFK         3- and 4-yaar-ldis: 1:6/10           Massachusetts Chapter 70         3- and 4-yaar-ldis: 1:6/1           Massachusetts Chapter 70         3- and 4-yaar-ldis: 1:10/1           Massachusetts Chapter 70         3- and 4-yaar-ldis: 1:10/1           Mansota VKSRP         4-yaar-ldis: 1:10/1           Mansota VKSRP         4-yaar-ldis: 1:10           Massachusett PF         3- and 4-yaar-ldis: 1:10           New Jamap ZEPA         3- and 4-yaar-ldis: 1:10           Ne		
Louisiana NSECD       4-year-olds: 1:10         Louisiana NSECD       4-year-olds: 1:8"         Marian       3- and 4-year-olds: 1:6"         Massachusetts UPK       3- and 4-year-olds: 1:61         Massachusetts UPK       3- and 4-year-olds: 1:10         Massachusetts UPK       3- and 4-year-olds: 1:10"         Minesota HdSt       2-year-olds: 2:15 or 1:10"         Minesota HdSt       2-year-olds: 2:110"         Minesota VPX/SRP       4-year-olds: 1:10         Minesota PP       3- and 4-year-olds: 1:10         Minesota VPX/SRP       4-year-olds: 1:10         Minesota VPX/SRP       3- and 4-year-olds: 1:10         Minesota VPX/SRP       3- and 4-year-olds: 1:10         Minesota VPX/SRP       3- and 4-year-olds: 1:10         Missouri PP       3- and 4-year-olds: 1:10         Missouri PP       3- and 4-year-olds: 1:10         Newada       3- and 4-year-olds: 1:10         Newada       3- and 4-year-olds: 1:10         Newada       3- and 4-year-olds: 1:10         New Jersey FELI       3- and 4-year-olds: 1:10         New Jersey FELI       3- and 4-year-olds: 1:10         New York       3- and 4-year-olds: 1:10         Ohio       3-year-olds: 1:10         Ohio       3-year-olds: 1:10 <td></td> <td>· · · · · · · · · · · · · · · · · · ·</td>		· · · · · · · · · · · · · · · · · · ·
Louisiana NSECD     4-year-olds: 1:10       Maine     4-year-olds: 1:8*       Mayland     3: and 4-year-olds: 1:6       Massachusetts UPK     3: and 4-year-olds: 1:50       Massachusetts Clapter 70     3: and 4-year-olds: 2:15 or 1:10°       Michigan     4-year-olds: 1:10       Minnesota VPKSRP     4-year-olds: 1:10°       Minnesota VPKSRP     4-year-olds: 1:10°       Missouri PP     3: and 4-year-olds: 1:10°       Missouri PP     3: and 4-year-olds: 1:10°       Missouri PP     3: and 4-year-olds: 1:10       Monsout VPKSRP     4-year-olds: 1:10       Mussouri PP     3: and 4-year-olds: 1:10       Moscouri Pre-K FF     3: and 4-year-olds: 1:10       Nevada     3-year-olds: 1:10       Nevada     3: year-olds: 1:10       Nevada     3: and 4-year-olds: 1:10       Nevada     3: and 4-year-olds: 1:10       Nev Jersey FLU     3: and 4-year-olds: 1:10       New Moresy FLU     3: and 4-year-olds: 1:10       Oregon Pre-	· · · · · · · · · · · · · · · · · · ·	
Maine     4 year-olds: 18 <sup>4</sup> Maryland     3- and 4 year-olds: 16       Massachusetts UPK     3- and 4 year-olds: 16 to 10 denoining on program type       Massachusetts UPK     3- and 4 year-olds: 110 related to 10 <sup>2</sup> Minnesota HdSt     3-year-olds: 215, 97-110 <sup>2</sup> Minnesota VPK/SRP     4-year-olds: 1:10 <sup>12</sup> Minnesota VPK/SRP     4-year-olds: 1:10       Mississippi     4-year-olds: 1:10       Missouri PP     3- and 4-year-olds: 1:10       Missouri PP     3- and 4-year-olds: 1:10       Missouri PC-K FF     3- and 4-year-olds: 1:10       Nobrasa     3- and 4-year-olds: 1:10       Nevada     3- year-olds: 2:15       Nevada     3- and 4-year-olds: 1:10       Nev Jercey ELU     3- and 4-year-olds: 1:10       New Terk     3- year-olds: 1:27       Ohio     3-year-olds: 1:12, mixed-age: 1:127       Ohio     3-year-olds: 1:12, mixed-age: 1:127    <		5
Maryland         3 - and 4-year-olds: 16           Massachusetts UPK         3 - and 4-year-olds: 2:15 or 110'           Massachusetts Chapter 70         3 - and 4-year-olds: 2:15 or 110'           Miningan         4-year-olds: 1:10''           Minnesota VPK/SRP         4-year-olds: 1:10''           Mississippi         4-year-olds: 1:10''           Mississippi         4-year-olds: 1:10''           Mississippi         4-year-olds: 1:10''           Mississippi         3- and 4-year-olds: 1:10''           Mississippi         4-year-olds: 1:10''           Mississippi         3- and 4-year-olds: 1:10''           Mississippi         3- and 4-year-olds: 1:10''           Mostana         4-year-olds: 1:10''           Mostana         3- and 4-year-olds: 1:10''           Nevada         3-and 4-year-olds: 1:10''           Nevadas         3-and 4-year-olds: 1:10''           Nev Jarsey ELD         3- and 4-year-olds: 1:10''           Nev Mexico         3-arad 4-year-olds: 1:10''           Neve Mexico         3-arad 4-year-olds: 1:10''		,
Massachusetts UPK         3- and 4-year-olds: 2:16 or 110°           Massachusetts Chapter 70         3- and 4-year-olds: 2:15 or 110°           Minchigan         4-year-olds: 1:10°           Minnesota HGS         3-year-olds: 1:10°           Minnesota VPK/SRP         4-year-olds: 1:10°           Mississippi         4-year-olds: 1:10°           Missour PP         3- and 4-year-olds: 1:10           Nevada         3-year-olds: 1:10           Nev Jersey ELL         3- and 4-year-olds: 1:10           North Carolina         4-year-olds: 1:10      <		
Massachusetts Chapter 70         3 - and 4-year-olds: 2:15 or 1:10 <sup>2</sup> Minhgan         4-year-olds: 1:10 <sup>2</sup> Minnesota HdSt         3-year-olds: 1:10 <sup>2</sup> Minnesota VPK/SRP         4-year-olds: 1:10 <sup>2</sup> Missouri PP         3 - and 4-year-olds: 1:10           Mostana         4-year-olds: 1:10           Mostana         4-year-olds: 1:10           Mortana         4-year-olds: 1:10           Nevada         3-year-olds: 1:10           Nevada         3-year-olds: 1:10           Nevada         3-year-olds: 1:10           Nev Jersey ECDA         3 - and 4-year-olds: 1:10           New Mexey ECPA         3 - and 4-year-olds: 1:10           New Moxico         3-year-olds: 1:10, mixed-age: 1:8 <sup>a</sup> New York         3 - and 4-year-olds: 1:10           New York         3 - and 4-year-olds: 1:10           Ohio         3-year-olds: 1:10, mixed-age: 1:12 <sup>a</sup> Ohio         3-year-olds: 1:10, mixed-age: 1:12 <sup>a</sup> Olio         3-year-olds: 1:10           Oregon Prexik         3 - and 4-year-olds: 1:10		· · ·
Michigan         4-year-olds: 1:8'4           Minnesota HdSt         3-year-olds: 2:15, 4-year-olds: 1:10''           Minnesota VK/SRP         4-year-olds: 1:10''           Missispipi         4-year-olds: 1:10           Missouri PP         3- and 4-year-olds: 1:10           Missouri PP         3- and 4-year-olds: 1:10           Mostana         4-year-olds: 1:10           Montana         4-year-olds: 1:10           Nevada         3-year-olds: 1:10           Nev Jersey Abbott         3- and 4-year-olds: 1:9           New Jersey ECPA         3- and 4-year-olds: 1:9           New Vark         3- and 4-year-olds: 1:9           North Carolina         4-year-olds: 1:9''           North Dakota         4-year-olds: 1:9''           Olio         2-year-olds: 1:9''           Oregon Preck         3-year-olds: 1:10''           Oregon Preck         3-year-olds: 1:10''           Oregon Preck         3-year-olds: 1:10'' <t< td=""><td></td><td></td></t<>		
Minnesota HdSt         3-year-olds: 1:10; mixed-age: 1:10 <sup>12</sup> Minnesota VPK/SRP         4-year-olds: 1:10           Mississippi         4-year-olds: 1:10           Missouri PP         3- and 4-year-olds: 1:10           Missouri PP         3- and 4-year-olds: 1:10           Missouri Pre-K FF         3- and 4-year-olds: 1:10           Netraska         3- and 4-year-olds: 1:10           Nevada         3-year-olds: 1:4; 4-year-olds: 1:10           Nevada         3- year-olds: 1:10           Nevada         3- and 4-year-olds: 1:10           New Jersey ECPA         3- and 4-year-olds: 1:10           New Missoo         3-year-olds: 1:10           New Mersey FELI         3- and 4-year-olds: 1:10           New Morko         3- and 4-year-olds: 1:10           New Morko         3- and 4-year-olds: 1:10           New Morko         3- year-olds: 1:10           New Morko         3- and 4-year-olds: 1:10           New Morko         3- year-olds: 1:10           Oldoma         3-year-olds: 1:10           Oregon Pre-K         3- year-olds: 1:10           Oregon Pre-K </td <td></td> <td>· · · · · · · · · · · · · · · · · · ·</td>		· · · · · · · · · · · · · · · · · · ·
Minneaota VPK/SRP         4-year-olds: 1:10°           Mississippi         4-year-olds: 1:10           Missouri PP         3- and 4-year-olds: 1:10           Missouri PA         3- and 4-year-olds: 1:10           Montana         4-year-olds: 1:10           Nebraska         3- and 4-year-olds: 1:10           Nevada         3-year-olds: 1:10, mixed-age: 1:10           Nevada         3-year-olds: 1:10, mixed-age: 1:10°           New Jersey Abbott         3- and 4-year-olds: 1:10           New Jersey KDPA         3- and 4-year-olds: 1:10           New Jersey ELL         3- and 4-year-olds: 1:10           New Jersey ELL         3- and 4-year-olds: 1:10           New Morko         3- year-olds: 1:8, 4-year-olds: 1:10           New York         3- and 4-year-olds: 1:10           New York         3- and 4-year-olds: 1:10           North Dakota         4-year-olds: 1:10           Ohio         3-year-olds: 1:12, 4-year-olds: 1:10           Oregon Pre-K         3-year-olds: 1:10           Oregon Pre-K         3-year-olds: 1:10           Pennsylvania RTL         3- and 4-year-olds: 1:10           Pennsylvania RTL         3- and 4-year-olds: 1:10           Pennsylvania RK & SBPK         3- and 4-year-olds: 1:10           Pennsylvania RK		
Mississippi         4-year-olds: 1:10           Missouri PP         3- and 4-year-olds: 1:10           Missouri Pre-K FF         3- and 4-year-olds: 1:10           Montana         4-year-olds: 1:10           Nebraska         3- and 4-year-olds: 1:10           Nevada         3-year-olds: 1:10, mixed-age: 1:10*           New Jersey Abbott         3- and 4-year-olds: 1:10, mixed-age: 1:10*           New Jersey ECPA         3- and 4-year-olds: 1:10           New Jersey ECPA         3- and 4-year-olds: 1:10           New Jersey ELU         3- and 4-year-olds: 1:10           New Jersey ELU         3- and 4-year-olds: 1:10           New Mexico         3- and 4-year-olds: 1:10           New Mexico         3- and 4-year-olds: 1:10           North Caolina         4-year-olds: 1:10           Oregon Pre-K         3- year-olds: 1:12; 4-year-olds: 1:10           Oregon Pre-K         3- year-olds: 1:12; 4-year-olds: 1:10           Oregon Pre-K         3- year-olds: 1:10           Oregon Pre-K         3- and 4-year-olds: 1:10           Pennsylvania K1         3- and 4-year-olds: 1:10           Pennsylvania K2         3- and 4-year-olds: 1:10           Pennsylvania K4 & SBPK         3- and 4-year-olds: 1:10           Pennsylvania K4 & SBPK         3- and 4-year-olds: 1:10 <td></td> <td></td>		
Missouri PP         3- and 4-year-olds: 1:10           Missouri Pre-K FF         3- and 4-year-olds: 1:10           Montana         4-year-olds: 1:10           Nebraska         3- and 4-year-olds: 1:10           Nevada         3-year-olds: 1:10, mixed-age: 1:10"           New Jersey Abbott         3- and 4-year-olds: 1:10           New Jersey ECPA         3- and 4-year-olds: 1:19           New Jersey ECPA         3- and 4-year-olds: 1:10           New Jersey ECPA         3- and 4-year-olds: 1:10           New Jersey ELU         3- and 4-year-olds: 1:10           New Yarsey ELU         3- and 4-year-olds: 1:10           New York         3- and 4-year-olds: 1:10           New York         3- and 4-year-olds: 1:10           North Carolina         4-year-olds: 1:10           North Carolina         4-year-olds: 1:10           Oldo         3-year-olds: 1:12           Oldo         3-year-olds: 1:12, mixed-age: 1:12"           Oldahoma         3-year-olds: 1:10           Oregon Pre-K         3-year-olds: 1:10           Oregon Pre-K         3-and 4-year-olds: 1:10           Pennsylvania KTA         3- and 4-year-olds: 1:10           Pennsylvania KTA         3- and 4-year-olds: 1:10           Pennsylvania KKA         SBPK <td></td> <td>, ,</td>		, ,
Missouri Pre-K FF         3- and 4-year-olds: 1:10           Montana         4-year-olds and mixed-age: 1:10           Nebraska         3- and 4-year-olds: 1:10           Nevada         3-year-olds: 1:10, mixed-age: 1:10 <sup>-10</sup> New Jersey Abbott         3- and 4-year-olds: 1:10, mixed-age: 1:10 <sup>-10</sup> New Jersey ECPA         3- and 4-year-olds: 1:10           New Jersey ECPA         3- and 4-year-olds: 1:10           New Jersey ELL         3- and 4-year-olds: 1:10           New Mexico         3-year-olds: 1:4; 4-year-olds: 1:10           New Mexico         3- and 4-year-olds: 1:10           New Mexico         3- and 4-year-olds: 1:10           New Mork         3- and 4-year-olds: 1:10           North Carolina         4-year-olds: 1:10, mixed-age: 1:12°           Okthoma         3-year-olds: 1:12, 4-year-olds: 1:10           Oregon Pre-K         3-year-olds: 1:12, 4-year-olds: 1:10           Oregon Pre-K         3- and 4-year-olds: 1:10           Oregon Pre-K         3- and 4-year-olds: 1:10           Pennsylvania RTL         3- and 4-year-olds: 1:10           Pennsylvania RTL         3- and 4-year-olds: 1:10           Pennsylvania KSAP         3- and 4-year-olds: 1:10           Pennsylvania RKC         3- and 4-year-olds: 1:10           Rhode Island <td></td> <td>· ·</td>		· ·
Montana         4-year-olds and mixed-age: 1:10           Nebraska         3- and 4-year-olds: 1:10           New Jersey Abbott         3- and 4-year-olds: 2:15°           New Jersey Abbott         3- and 4-year-olds: 2:15°           New Jersey ECPA         3- and 4-year-olds: 1:9           New Jersey ECPA         3- and 4-year-olds: 1:9           New Jersey ECPA         3- and 4-year-olds: 1:9           New Merko         3-year-olds: 1:10, mixed-age: 1:8°           New Morko         3- and 4-year-olds: 1:10           New York         3- and 4-year-olds: 1:9°           North Carolina         4-year-olds: 1:10, mixed-age: 1:8°           New York         3- and 4-year-olds: 1:10, mixed-age: 1:12°           Olio         3-year-olds: 1:2, 4-year-olds: 1:10           Oregon Pre-K         3-year-olds: 1:2, 4-year-olds: 1:10           Oregon Pre-K         3-year-olds: 1:10, mixed-age: 1:12°           Oleo Orgon Pre-K         3- and 4-year-olds: 1:10           Oregon Pre-K         3- and 4-year-olds: 1:10           Pennsylvania RTL         3- and 4-year-olds: 1:10           Pennsylvania KSAP         3- and 4-year-olds: 1:10           Pennsylvania KSAP         3- and 4-year-olds: 1:10           Pennsylvania KA & SBPK         3- and 4-year-olds: 1:10           South Carolina <td></td> <td>*</td>		*
Nebraska       3 - and 4-year-olds: 1:10         Nevada       3-year-olds: 1:8; 4-year-olds: 1:10; mixed-age: 1:10 <sup>18</sup> New Jersey Abbott       3 - and 4-year-olds: 1:10; mixed-age: 1:10 <sup>18</sup> New Jersey ECPA       3 - and 4-year-olds: 1:10         New Jersey ELLI       3 - and 4-year-olds: 1:10         New Versey ECPA       3 - and 4-year-olds: 1:10         New Jorsey ELLI       3 - and 4-year-olds: 1:10         New York       3 - and 4-year-olds: 1:9 <sup>a</sup> North Carolina       4-year-olds: 1:9 <sup>a</sup> North Dakota       4-year-olds: 1:10         Ohio       3-year-olds: 1:12; 4-year-olds: 1:10         Oregon Pre-K       3-year-olds: 1:10         Oregon Pre-K       3- and 4-year-olds: 1:10         Oregon Pre-K       3- and 4-year-olds: 1:10         Pennsylvania RTL       3 - and 4-year-olds: 1:10         Pennsylvania RTC       3 - and 4-year-olds: 1:10         Pennsylvania RTC       3 - and 4-year-olds: 1:10         Pennsylvania RTC       3 - and 4-year-olds: 1:10         Pennsylva		· · · · · · · · · · · · · · · · · · ·
Nevada         3-year-olds: 1:10; mixed-age: 1:10 <sup>19</sup> New Jersey Abbott         3- and 4-year-olds: 2:15 <sup>7</sup> New Jersey ECPA         3- and 4-year-olds: 1:9           New Jersey ELU         3- and 4-year-olds: 1:10           New Mexey ELU         3- and 4-year-olds: 1:10           New Mexey ELU         3- and 4-year-olds: 1:10           New Mexico         3- year-olds: 1:4; 4-year-olds: 1:9 <sup>10</sup> New Mexico         3- and 4-year-olds: 1:9 <sup>10</sup> North Carolina         4-year-olds: 1:9 <sup>10</sup> North Dakota         4-year-olds: 1:9 <sup>10</sup> Ohio         3-year-olds: 1:12; 4-year-olds: 1:10           Okahoma         3-year-olds: 1:10           Oregon Pre-K         3-year-olds: 1:10           Oregon Preschool Promise         3- and 4-year-olds: 1:10 <sup>11</sup> Pennsylvania RTL         3- and 4-year-olds: 1:10 <sup>11</sup> Pennsylvania RTL         3- and 4-year-olds: 1:10 <sup>11</sup> Pennsylvania RTL         3- and 4-year-olds: 1:10 <sup>10</sup> Pennsylvania RTL         3- and 4-year-olds: 1:10 <sup>10</sup> Pennsylvania RTC         3- and 4-year-olds: 1:10 <sup>10</sup> Pennsylvania RTC         3- and 4-year-olds: 1:10 <sup>10</sup> Pennsylvania RTC         3- and 4-year-olds: 1:10 <sup>10</sup> South Carolina		
New Jersey Abbott3- and 4-year-olds: 2:15°New Jersey ECPA3- and 4-year-olds: 1:9New Jersey ELU3- and 4-year-olds: 1:10New Mexico3-year-olds: 1:10New Mork3- and 4-year-olds: 1:10New Tork3- and 4-year-olds: 1:9°North Carolina4-year-olds: 1:9°North Dakota4-year-olds: 1:14; mixed-age: 1:12°Okio3-year-olds: 1:12, 4-year-olds: 1:14; mixed-age: 1:12°Okiana3-year-olds: 1:12, 4-year-olds: 1:10Oregon Pre-K3-year-olds: 1:10Oregon Pre-K3-year-olds: 1:10Oregon Pre-K3- and 4-year-olds: 1:10Oregon Pre-K3- and 4-year-olds: 1:10Pennsylvania RTL3- and 4-year-olds: 1:10Pennsylvania RTL3- and 4-year-olds: 1:10Pennsylvania RTL3- and 4-year-olds: 1:10Pennsylvania RTL3- and 4-year-olds: 1:10Pennsylvania RKC3- and 4-year-olds: 1:10Pennsylvania PKC3- and 4-year-olds: 1:10°Pennsylvania PKC3- and 4-year-olds: 1:10°South Carolina4-year-olds: 1:10°Tennessee3- and 4-year-olds: 1:10°Vermont3- and 4-year-olds: 1:10Vermont3- and 4-year-olds: 1:10Vermint3- and 4-year-olds: 1:10°Versinia4-ye		
New Jersey ECPA         3- and 4-year-olds: 1:9           New Jersey ELLI         3- and 4-year-olds: 1:10           New Koico         3-year-olds: 1:10, mixed-age: 1:8°           New York         3- and 4-year-olds: 1:9°           North Carolina         4-year-olds: 1:9°           North Dakota         4-year-olds: 1:10           Ohio         3-year-olds: 1:12, 4-year-olds: 1:14           Ohio         3-year-olds: 1:12, 4-year-olds: 1:12           Oregon Pre-K         3-year-olds: 1:12, 4-year-olds: 1:10           Oregon Pre-K         3-year-olds: 1:10           Oregon Pre-K         3- and 4-year-olds: 1:10           Oregon Pre-K         3- and 4-year-olds: 1:10           Oregon Pre-K         3- and 4-year-olds: 1:10           Pennsylvania RTL         3- and 4-year-olds: 1:10           Pennsylvania RTSAP         3- and 4-year-olds: 1:10           Pennsylvania RK         3- and 4-year-olds: 1:10           Pennsylvania RKC         3- and 4-year-olds: 1:10           Rhode Island         4-year-olds: 1:10           Rote Carolina         4-year-olds: 1:10           Rese         3- and 4-year-olds: 1:10           South Carolina         4-year-olds: 1:10           Vermont         3- and 4-year-olds: 1:10           Vermont         3		
New Jersey ELLI         3 - and 4-year-olds: 1:10           New Mexico         3-year-olds: 1:8; 4-year-olds: 1:10; mixed-age: 1:8°           New York         3 - and 4-year-olds: 1:9°           North Carolina         4-year-olds: 1:9°           North Dakota         4-year-olds: 1:10; mixed-age: 1:12°           Oklahoma         3-year-olds: 1:12, 4-year-olds: 1:10           Oregon Pre-K         3-year-olds: 1:17, 4-year-olds: 1:10           Oregon Pre-K         3-year-olds: 1:10           Oregon Preschool Promise         3 - and 4-year-olds: 1:10           Pennsylvania RTL         3 - and 4-year-olds: 1:10           Pennsylvania HSSAP         3 - and 4-year-olds: 1:10           Pennsylvania K4 & SBPK         3 - and 4-year-olds: 1:10           Pennsylvania K5AP         3 - and 4-year-olds: 1:10           Pennsylvania K5AP         3 - and 4-year-olds: 1:10           Pennsylvania K4 & SBPK         3 - and 4-year-olds: 1:10           Pennsylvania K4         3 - and 4-year-olds: 1:10 <sup>10</sup> Rhode Island         4-year-olds: 1:10           Rhode Island         4-year-olds: 1:10           Rhode Island         4-year-olds: 1:10           Vermont         3 - and 4-year-olds: 1:10           Texas         3 - and 4-year-olds: 1:10           Vermont         3 - a		•
New Mexico         3-year-olds: 1:8; 4-year-olds: 1:10; mixed-age: 1:8 <sup>a</sup> New York         3- and 4-year-olds: 1:9 <sup>a</sup> North Carolina         4-year-olds: 1:9 <sup>a</sup> North Dakota         4-year-olds: 1:19 <sup>a</sup> North Dakota         4-year-olds: 1:19 <sup>a</sup> Ohio         3-year-olds: 1:112; 4-year-olds: 1:12 <sup>a</sup> Okianma         3-year-olds: 1:12, 4-year-olds: 1:10           Oregon Pre-K         3-year-olds: 2:17; 4-year-olds: 1:10           Oregon Preschool Promise         3- and 4-year-olds: 1:10           Pennsylvania RTL         3- and 4-year-olds: 1:10           Pennsylvania HSAP         3- and 4-year-olds: 1:10           Pennsylvania K4 & SBPK         3- and 4-year-olds: 1:10           Pennsylvania K4 & SBPK         3- and 4-year-olds: 1:10           Pennsylvania KC         3- and 4-year-olds: 1:10           Pennsylvania PKC         3- and 4-year-olds: 1:10           Rhode Island         4-year-olds: 1:10           Vermont         3- and 4-year-olds: 1:10           Texas         3- and 4-year-olds: 1:10           Vermont         3- and 4-year-olds: 1:10           Virginia         4-year-olds: 1:10           Verginia         3- and 4-year-olds: 1:10           West Virginia         3- and 4-year-olds: 1:10		· · · · · · · · · · · · · · · · · · ·
New York3- and 4-year-olds: 1:9°North Carolina4-year-olds: 1:9°North Dakota4-year-olds: No limitOhio3-year-olds: 1:12; 4-year-olds: 1:14; mixed-age: 1:12°Oklahoma3-year-olds: 1:12; 4-year-olds: 1:10Oregon Pre-K3-year-olds: 1:7; 4-year-olds: 1:10Oregon Preschool Promise3- and 4-year-olds: 1:10Pennsylvania RTL3- and 4-year-olds: 1:10Pennsylvania RTL3- and 4-year-olds: 1:10Pennsylvania RTL3- and 4-year-olds: 1:10Pennsylvania K4 & SBPK3- and 4-year-olds: 1:10Pennsylvania PKC3- and 4-year-olds: 1:10Rhode Island4-year-olds: 1:10 <sup>10</sup> Rhode Island4-year-olds: 1:10 <sup>4</sup> Tennessee3- and 4-year-olds: 1:10Vermont3- and 4-year-olds: 1:10Virginia4-year-olds: 1:10Washington3- and 4-year-olds: 1:10Wisconsin HdSt3- and 4-year-olds: 1:10		
North Carolina4-year-olds: 1:9°North Dakota4-year-olds: No limitOhio3-year-olds: 1:12; 4-year-olds: 1:14; mixed-age: 1:12°Oklahoma3-year-olds: 1:9; 4-year-olds: 1:10Oregon Pre-K3-year-olds: 2:17; 4-year-olds: 1:10Oregon Preschool Promise3- and 4-year-olds: 1:10"Pennsylvania RTL3- and 4-year-olds: 1:10Pennsylvania K4 & SBPK3- and 4-year-olds: 1:10Pennsylvania K4 & SBPK3- and 4-year-olds: 1:10"Rhode Island4-year-olds: 1:10"Rhode Island4-year-olds: 1:10"Romese3- and 4-year-olds: 1:10"Rhode Island4-year-olds: 1:10"Vermont3- and 4-year-olds: 1:10Texas3- and 4-year-olds: 1:10Vermont3- and 4-year-olds: 1:10Virginia4-year-olds: 1:10Washington3- and 4-year-olds: 1:10West Virginia3- and 4-year-olds: 1:10Wisconsin HdSt3- year-olds: 1:10'Wisconsin HdSt3- year-olds: 1:10'		
North Dakota         4-year-olds: No limit           Ohio         3-year-olds: 1:12; 4-year-olds: 1:14; mixed-age: 1:12°           Oklahoma         3-year-olds: 1:9; 4-year-olds: 1:10           Oregon Pre-K         3-year-olds: 2:17; 4-year-olds: 1:10           Oregon Preschool Promise         3- and 4-year-olds: 1:10 <sup>11</sup> Pennsylvania RTL         3- and 4-year-olds: 1:10 <sup>11</sup> Pennsylvania RTL         3- and 4-year-olds: 1:10           Pennsylvania RTL         3- and 4-year-olds: 1:10           Pennsylvania KSAP         3- and 4-year-olds: 1:10           Pennsylvania KSAP         3- and 4-year-olds: 1:10           Pennsylvania KK         3- and 4-year-olds: 1:10           Pennsylvania KK         3- and 4-year-olds: 1:10           Pennsylvania PKC         3- and 4-year-olds: 1:10 <sup>16</sup> Rhode Island         4-year-olds: 1:10 <sup>16</sup> Rhode Island         4-year-olds: 1:10 <sup>16</sup> Tennessee         3- and 4-year-olds: 1:10           Texas         3- and 4-year-olds: 1:10           Vermont         3- and 4-year-olds: 1:10           Virginia         4-year-olds: 1:10           Washington         3- and 4-year-olds: 1:10           West Virginia         3- and 4-year-olds: 1:10 <sup>7</sup> Wisconsin HdSt         3-year-olds: 2:1		,
Ohio         3-year-olds: 1:12; 4-year-olds: 1:14; mixed-age: 1:12°           Oklahoma         3-year-olds: 1:9; 4-year-olds: 1:10           Oregon Pre-K         3-year-olds: 2:17; 4-year-olds: 1:10           Oregon Preschool Promise         3- and 4-year-olds: 1:10           Pennsylvania RTL         3- and 4-year-olds: 1:10           Pennsylvania RTL         3- and 4-year-olds: 1:10           Pennsylvania K4 & SBPK         3- and 4-year-olds: 1:10           Pennsylvania K4 & SBPK         3- and 4-year-olds: 1:10           Pennsylvania K4 & SBPK         3- and 4-year-olds: 1:10           Pennsylvania KC         3- and 4-year-olds: 1:10           Rhode Island         4-year-olds: 1:10           South Carolina         4-year-olds: 1:10           Tennessee         3- and 4-year-olds: 1:10           Texas         3- and 4-year-olds: 1:10           Vermont         3- and 4-year-olds: 1:10           Virginia         4-year-olds: 1:10           Virginia         3- and 4-year-olds: 1:10           Washington         3- and 4-year-olds: 1:10           Wisconsin HdSt         3-year-olds: 2:17; 4-year-olds: 1:10?		*
Oklahoma3-year-olds: 1:9; 4-year-olds: 1:10Oregon Pre-K3-year-olds: 2:17; 4-year-olds: 1:10Oregon Preschool Promise3- and 4-year-olds: 1:10 <sup>11</sup> Pennsylvania RTL3- and 4-year-olds: 1:10Pennsylvania HSSAP3- and 4-year-olds: 1:10Pennsylvania K4 & SBPK3- and 4-year-olds: 1:10Pennsylvania FKC3- and 4-year-olds: 1:10 <sup>10</sup> Rhode Island4-year-olds: 1:10 <sup>10</sup> Rhode Island4-year-olds: 1:10 <sup>14</sup> Tennessee3- and 4-year-olds: 1:10Tennessee3- and 4-year-olds: 1:10Vermont3- and 4-year-olds: 1:10Vermont3- and 4-year-olds: 1:10Virginia4-year-olds: 1:10Washington3- and 4-year-olds: 1:10Wisconsin 4K4-year-olds: 1:10Wisconsin HdSt3- year-olds: 1:10Wisconsin HdSt3- year-olds: 1:10		
Oregon Pre-K3-year-olds: 2:17; 4-year-olds: 1:10Oregon Preschool Promise3- and 4-year-olds: 1:10 <sup>11</sup> Pennsylvania RTL3- and 4-year-olds: 1:10Pennsylvania HSSAP3- and 4-year-olds: 1:10Pennsylvania K4 & SBPK3- and 4-year-olds: 1:10 (SBPK); No limit (K4)Pennsylvania PKC3- and 4-year-olds: 1:10 <sup>10</sup> Rhode Island4-year-olds: 1:9South Carolina4-year-olds: 1:10Tennessee3- and 4-year-olds: 1:10Texas3- and 4-year-olds: 1:10Virginia4-year-olds: 1:10Virginia3- and 4-year-olds: 1:10Washington3- and 4-year-olds: 1:10West Virginia3- and 4-year-olds: 1:10Wisconsin 4K4-year-olds: 1:10 <sup>7</sup> Wisconsin HdSt3-year-olds: 2:17; 4-year-olds: 1:10; mixed-age: 2:17 <sup>7</sup>		
Oregon Preschool Promise3- and 4-year-olds: 1:1011Pennsylvania RTL3- and 4-year-olds: 1:10Pennsylvania HSSAP3- and 4-year-olds: 1:10Pennsylvania K4 & SBPK3- and 4-year-olds: 1:10Pennsylvania K4 & SBPK3- and 4-year-olds: 1:10Pennsylvania PKC3- and 4-year-olds: 1:1010Rhode Island4-year-olds: 1:9South Carolina4-year-olds: 1:1014Tennessee3- and 4-year-olds: 1:10Texas3- and 4-year-olds: 1:10Vermont3- and 4-year-olds: 1:10Virginia4-year-olds: 1:10Washington3- and 4-year-olds: 1:10West Virginia3- and 4-year-olds: 1:10Wisconsin 4K4-year-olds: 1:107Wisconsin HdSt3-year-olds: 1:107		
Pensylvania RTL3- and 4-year-olds: 1:10Pennsylvania HSSAP3- and 4-year-olds: 1:10Pennsylvania K4 & SBPK3- and 4-year-olds: 1:10 (SBPK); No limit (K4)Pennsylvania PKC3- and 4-year-olds: 1:10 <sup>10</sup> Rhode Island4-year-olds: 1:9South Carolina4-year-olds: 1:10 <sup>14</sup> Tennessee3- and 4-year-olds: 1:10Texas3- and 4-year-olds: No limit?Vermont3- and 4-year-olds: 1:10Virginia4-year-olds: 1:10Washington3- and 4-year-olds: 1:10West Virginia3- and 4-year-olds: 1:10Wisconsin 4K4-year-olds: 1:10?Wisconsin HdSt3-year-olds: 1:10; mixed-age: 2:17?		
Pennsylvania HSSAP3- and 4-year-olds: 1:10Pennsylvania K4 & SBPK3- and 4-year-olds: 1:10 (SBPK); No limit (K4)Pennsylvania PKC3- and 4-year-olds: 1:10 <sup>10</sup> Rhode Island4-year-olds: 1:9South Carolina4-year-olds: 1:10 <sup>14</sup> Tennessee3- and 4-year-olds: 1:10Texas3- and 4-year-olds: 1:10Vermont3- and 4-year-olds: 1:10Virginia4-year-olds: 1:10Washington3- and 4-year-olds: 1:10West Virginia3- and 4-year-olds: 1:10Wisconsin 4K4-year-olds: 1:107Wisconsin HdSt3-year-olds: 1:107Wisconsin HdSt3-year-olds: 1:10; mixed-age: 2:177	· · · · · · · · · · · · · · · · · · ·	•
Pennsylvania K4 & SBPK3- and 4-year-olds: 1:10 (SBPK); No limit (K4)Pennsylvania PKC3- and 4-year-olds: 1:1010Rhode Island4-year-olds: 1:9South Carolina4-year-olds: 1:1014Tennessee3- and 4-year-olds: 1:10Texas3- and 4-year-olds: No limit7Vermont3- and 4-year-olds: 1:10Virginia4-year-olds: 1:9Washington3- and 4-year-olds: 1:10West Virginia3- and 4-year-olds: 1:10Wisconsin 4K4-year-olds: 1:107Wisconsin HdSt3-year-olds: 1:10; mixed-age: 2:177		
Pennsylvania PKC3- and 4-year-olds: 1:1010Rhode Island4-year-olds: 1:9South Carolina4-year-olds: 1:1014Tennessee3- and 4-year-olds: 1:10Texas3- and 4-year-olds: No limit7Vermont3- and 4-year-olds: 1:10Virginia4-year-olds: 1:9Washington3- and 4-year-olds: 1:10West Virginia3- and 4-year-olds: 1:10Wisconsin 4K4-year-olds: 1:107Wisconsin HdSt3-year-olds: 2:17; 4-year-olds: 1:10; mixed-age: 2:177		· · · · · · · · · · · · · · · · · · ·
Rhode Island4-year-olds: 1:9South Carolina4-year-olds: 1:1014Tennessee3- and 4-year-olds: 1:10Texas3- and 4-year-olds: No limit7Vermont3- and 4-year-olds: 1:10Virginia4-year-olds: 1:9Washington3- and 4-year-olds: 1:10West Virginia3- and 4-year-olds: 1:10Wisconsin 4K4-year-olds: 1:107Wisconsin HdSt3-year-olds: 1:10; mixed-age: 2:177		
South Carolina4-year-olds: 1:1014Tennessee3- and 4-year-olds: 1:10Texas3- and 4-year-olds: No limit7Vermont3- and 4-year-olds: 1:10Virginia4-year-olds: 1:9Washington3- and 4-year-olds: 1:10West Virginia3- and 4-year-olds: 1:10Wisconsin 4K4-year-olds: 1:10?Wisconsin HdSt3-year-olds: 2:17; 4-year-olds: 1:10; mixed-age: 2:177		•
Tennessee3- and 4-year-olds: 1:10Texas3- and 4-year-olds: No limit?Vermont3- and 4-year-olds: 1:10Virginia4-year-olds: 1:9Washington3- and 4-year-olds: 1:10West Virginia3- and 4-year-olds: 1:10?Wisconsin 4K4-year-olds: 1:10?Wisconsin HdSt3-year-olds: 2:17; 4-year-olds: 1:10; mixed-age: 2:17?		
Texas3- and 4-year-olds: No limit?Vermont3- and 4-year-olds: 1:10Virginia4-year-olds: 1:79Washington3- and 4-year-olds: 1:10West Virginia3- and 4-year-olds: 1:10?Wisconsin 4K4-year-olds: Determined locally?Wisconsin HdSt3-year-olds: 2:17; 4-year-olds: 1:10; mixed-age: 2:17?		
Vermont3- and 4-year-olds: 1:10Virginia4-year-olds: 1:9Washington3- and 4-year-olds: 1:10West Virginia3- and 4-year-olds: 1:107Wisconsin 4K4-year-olds: Determined locally?Wisconsin HdSt3-year-olds: 2:17; 4-year-olds: 1:10; mixed-age: 2:177		
Virginia4-year-olds: 1:9Washington3- and 4-year-olds: 1:10West Virginia3- and 4-year-olds: 1:107Wisconsin 4K4-year-olds: Determined locally?Wisconsin HdSt3-year-olds: 2:17; 4-year-olds: 1:10; mixed-age: 2:177		
Washington       3- and 4-year-olds: 1:10         West Virginia       3- and 4-year-olds: 1:10 <sup>7</sup> Wisconsin 4K       4-year-olds: Determined locally <sup>9</sup> Wisconsin HdSt       3-year-olds: 2:17; 4-year-olds: 1:10; mixed-age: 2:17 <sup>7</sup>		
West Virginia       3- and 4-year-olds: 1:107         Wisconsin 4K       4-year-olds: Determined locally9         Wisconsin HdSt       3-year-olds: 2:17; 4-year-olds: 1:10; mixed-age: 2:177		
Wisconsin 4K     4-year-olds: Determined locally <sup>9</sup> Wisconsin HdSt     3-year-olds: 2:17; 4-year-olds: 1:10; mixed-age: 2:17 <sup>7</sup>	· · · · · · · · · · · · · · · · · · ·	*
Wisconsin HdSt     3-year-olds: 2:17; 4-year-olds: 1:10; mixed-age: 2:17 <sup>7</sup>	West Virginia	
	Wisconsin 4K	
Guam 4-year-olds: 1:9	Wisconsin HdSt	
	Guam	4-year-olds: 1:9

	PROGRAM STANDARDS
STATE	Meal requirements
Alabama	Lunch <sup>15</sup>
Alaska	No meals are required, determined locally
Arizona	Requirements depend on length of program day <sup>17</sup>
Arkansas	Breakfast, Lunch, Snack
California CSPP	Requirements depend on length of program day <sup>17</sup>
California TK	At least one meal to children who qualify for FRPL <sup>12</sup>
Colorado	Requirements depend on length of program day <sup>16</sup>
Connecticut CDCC	Breakfast, Lunch, Snack
Connecticut SR	Requirements depend on length of program day <sup>12</sup>
Connecticut Smart Start	No meals are required
Delaware	At least one meal <sup>12</sup>
District of Columbia	Breakfast, Lunch, Snack
Florida	Requirements depend on length of program day <sup>11</sup>
Georgia	Lunch <sup>11</sup>
Hawaii	Lunch <sup>10</sup>
Illinois	Lunch and snack (school-day); Snack (part-day)
Iowa Shared Visions	At least one meal, requirements depend on hours of operation <sup>13</sup>
Iowa SWVPP	Snack <sup>11</sup>
Kansas Preschool Pilot	No meals are required
Kansas PA AR	No meals are required
Kentucky	Breakfast and/or Lunch <sup>12</sup>
Louisiana 8(g)	Breakfast, Lunch, Snack <sup>12</sup>
Louisiana LA 4 Louisiana NSECD	Breakfast, Lunch, Snack Breakfast, Lunch, Snack
Maine	At least snack; Other meals depend on length of program day
Maryland	Breakfast, Lunch
Massachusetts UPK	Requirements depend on length of program day <sup>8</sup>
Massachusetts Chapter 70	No meals are required
Michigan	Requirements depend on length of program day <sup>15</sup>
Minnesota HdSt	At least one meal <sup>13</sup>
Minnesota VPK/SRP	No meals are required <sup>13</sup>
Mississippi	At least one meal <sup>8</sup>
Missouri PP	Requirements depend on length of program day <sup>11</sup>
Missouri Pre-K FF	No meals are required
Montana	No meals are required <sup>11</sup>
Nebraska	One meal and/or snack <sup>o</sup>
Nevada	Lunch <sup>19</sup>
New Jersey Abbott	Breakfast, Lunch, Snack
New Jersey ECPA	Requirements depend on length of program day <sup>11</sup>
New Jersey ELLI	Requirements depend on length of program day <sup>12</sup>
New Mexico	At least one meal <sup>9</sup>
New York	Requirements depend on length of program day <sup>9</sup>
North Carolina	Lunch and either breakfast and a snack or two snacks
North Dakota	No meals are required <sup>10</sup>
Ohio	Requirements depend on length of program day <sup>10</sup>
Oklahoma	Breakfast and/or lunch <sup>11</sup>
Oregon Pre-K	At least lunch and either breakfast or snack <sup>7</sup>
Oregon Preschool Promise	At least one meal and one snack or two meals <sup>12</sup>
Pennsylvania RTL	No meals are required
Pennsylvania HSSAP	Lunch and either breakfast or snack
Pennsylvania K4 & SBPK	No meals are required
Pennsylvania PKC	At least one meal (half-day); At least one meal and snack (full-day)11
Rhode Island	Lunch, Snack <sup>8</sup>
South Carolina	At least one meal <sup>15</sup>
Tennessee	Breakfast, Lunch <sup>10</sup>
Texas	Requirements depend on length of program day <sup>8</sup>
Vermont	Snack <sup>11</sup>
Virginia	No meals are required <sup>12</sup>
Washington	At least one meal <sup>14</sup>
West Virginia	Lunch and either breakfast or snack <sup>®</sup>
Wisconsin 4K	Requirements depend on length of program day <sup>10</sup>
Wisconsin HdSt	At least one meal <sup>9</sup>
Guam	Breakfast, Lunch

STATE	Required screenings
Alabama	Vision; Hearing; Height/weight/BMI; Blood pressure; Immunizations; Psychosocial/behavioral; Dental; Developmental <sup>16</sup>
Alaska	None <sup>9</sup>
Arizona	Immunizations <sup>18</sup>
Arkansas	Vision; Hearing; Height/weight/BMI; Blood pressure; Immunizations; Psychosocial/behavioral; Developmental; Full physical exam <sup>13</sup>
California CSPP	Vision; Hearing; Immunizations; Full physical exam <sup>18</sup>
California TK	Vision; Hearing; Immunizations; Dental; Full physical exam <sup>13</sup>
Colorado	None <sup>17</sup>
Connecticut CDCC	Immunizations; Full physical exam
Connecticut SR	Vision; Hearing; Height/weight/BMI; Blood pressure; Immunizations; Psychosocial/behavioral; Dental; Developmental; Full physical exam
Connecticut Smart Start	None
Delaware	Vision; Hearing; Height/weight/BMI; Blood pressure; Immunizations; Psychosocial/behavioral; Dental; Developmental; Full physical exam
District of Columbia	Vision; Hearing; Height/weight/BMI; Blood pressure; Immunizations; Psychosocial/behavioral; Dental; Developmental; Full physical exam
Florida	None <sup>12</sup>
Georgia	Vision; Hearing; Height/weight/BMI; Immunizations; Dental <sup>12</sup>
Hawaii	Full physical exam (includes vision and hearing screenings) <sup>11</sup>
llinois	Vision; Hearing; Height/weight/BMI; Blood pressure; Immunizations; Psychosocial/behavioral; Developmental; Full physical exam <sup>11</sup>
owa Shared Visions	Vision; Hearing; Height/weight/BMI; Blood pressure; Immunizations; Psychosocial/behavioral; Developmental; Full physical exam <sup>14</sup>
owa SWVPP	Vision; Hearing; Immunizations; Full physical exam <sup>12</sup>
Kansas Preschool Pilot	Vision; Hearing; Immunizations; Psychosocial/behavioral; Developmental <sup>19</sup>
Kansas PA AR	Vision; Hearing; Immunizations; Psychosocial/behavioral; Developmental <sup>16</sup>
Kentucky	Vision; Hearing; Height/weight/BMI; Blood pressure; Immunizations; Psychosocial/behavioral; Developmental; Full physical exam <sup>13</sup>
ouisiana 8(g)	None <sup>13</sup>
ouisiana LA 4	Vision; Hearing; Immunizations <sup>8</sup>
ouisiana NSECD	Vision; Hearing; Immunizations <sup>7</sup>
Maine	Vision; Hearing; Immunizations; Psychosocial/behavioral; Developmental <sup>9</sup>
Maryland	Vision; Hearing; Height/weight/BMI; Blood pressure; Immunizations; Psychosocial/behavioral; Full physical exam <sup>17</sup>
Massachusetts UPK	Varies based on where children are served <sup>9</sup>
Massachusetts Chapter 70	Vision; Hearing; Full physical exam <sup>8</sup>
Michigan	Vision; Hearing; Height/weight/BMI; Blood pressure; Immunizations; Dental; Developmental; Full physical exam <sup>16</sup>
Minnesota HdSt	Vision; Hearing; Height/weight/BMI; Blood pressure; Immunizations; Psychosocial/behavioral; Dental; Developmental; Full physical exam
Vinnesota VPK/SRP	Vision; Hearing; Height/weight/BMI; Immunizations; Psychosocial/behavioral; Developmental14
Vississippi	Vision; Hearing; Height/weight/BMI; Immunizations; Developmental <sup>9</sup>
Missouri PP	Vision; Hearing; Height/weight/BMI; Blood pressure; Immunizations; Psychosocial/behavioral; Dental; Developmental; Full physical exam
Aissouri Pre-K FF	None
Montana	Immunizations; Psychosocial/behavioral; Developmental <sup>12</sup>
Vebraska	
Nevada	Determined locally
New Jersev Abbott	Determined locally <sup>20</sup>
,	Determined locally <sup>20</sup> Vision; Hearing; Height/weight/BMI; Immunizations; Dental; Developmental <sup>10</sup>
New Jersey ECPA	Determined locally <sup>20</sup> Vision; Hearing; Height/weight/BMI; Immunizations; Dental; Developmental <sup>10</sup> Vision; Hearing; Height/weight/BMI; Immunizations; Dental; Developmental <sup>12</sup>
New Jersey ECPA New Jersey ELLI	Determined locally <sup>20</sup> Vision; Hearing; Height/weight/BMI; Immunizations; Dental; Developmental <sup>10</sup> Vision; Hearing; Height/weight/BMI; Immunizations; Dental; Developmental <sup>12</sup> Vision; Hearing; Height/weight/BMI; Immunizations; Dental; Developmental <sup>13</sup>
New Jersey ECPA New Jersey ELLI New Mexico	Determined locally <sup>20</sup> Vision; Hearing; Height/weight/BMI; Immunizations; Dental; Developmental <sup>10</sup> Vision; Hearing; Height/weight/BMI; Immunizations; Dental; Developmental <sup>12</sup> Vision; Hearing; Height/weight/BMI; Immunizations; Dental; Developmental <sup>13</sup> Vision; Hearing; Height/weight/BMI; Blood pressure; Immunizations; Psychosocial/behavioral; Dental; Developmental; Full physical exam
New Jersey ECPA New Jersey ELLI New Mexico New York	Determined locally <sup>20</sup> Vision; Hearing; Height/weight/BMI; Immunizations; Dental; Developmental <sup>10</sup> Vision; Hearing; Height/weight/BMI; Immunizations; Dental; Developmental <sup>12</sup> Vision; Hearing; Height/weight/BMI; Immunizations; Dental; Developmental <sup>13</sup> Vision; Hearing; Height/Weight/BMI; Blood pressure; Immunizations; Psychosocial/behavioral; Dental; Developmental; Full physical exam Vision; Hearing; Height/weight/BMI; Blood pressure; Immunizations; Psychosocial/behavioral; Dental; Developmental; Full physical exam
New Jersey ECPA New Jersey ELLI New Mexico New York North Carolina	Determined locally <sup>20</sup> Vision; Hearing; Height/weight/BMI; Immunizations; Dental; Developmental <sup>10</sup> Vision; Hearing; Height/weight/BMI; Immunizations; Dental; Developmental <sup>12</sup> Vision; Hearing; Height/weight/BMI; Immunizations; Dental; Developmental <sup>13</sup> Vision; Hearing; Height/Weight/BMI; Blood pressure; Immunizations; Psychosocial/behavioral; Dental; Developmental; Full physical exam Vision; Hearing; Height/weight/BMI; Blood pressure; Immunizations; Psychosocial/behavioral; Dental; Developmental; Full physical exam Vision; Hearing; Height/weight/BMI; Blood pressure; Immunizations; Psychosocial/behavioral; Dental; Developmental; Full physical exam
New Jersey ECPA New Jersey ELLI New Mexico New York North Carolina North Dakota	Determined locally <sup>20</sup> Vision; Hearing; Height/weight/BMI; Immunizations; Dental; Developmental <sup>10</sup> Vision; Hearing; Height/weight/BMI; Immunizations; Dental; Developmental <sup>12</sup> Vision; Hearing; Height/weight/BMI; Immunizations; Dental; Developmental <sup>13</sup> Vision; Hearing; Height/Weight/BMI; Blood pressure; Immunizations; Psychosocial/behavioral; Dental; Developmental; Full physical exam Vision; Hearing; Height/weight/BMI; Blood pressure; Immunizations; Psychosocial/behavioral; Dental; Developmental; Full physical exam Vision; Hearing; Height/weight/BMI; Blood pressure; Immunizations; Psychosocial/behavioral; Dental; Developmental; Full physical exam Vision; Hearing; Height/weight/BMI; Blood pressure; Immunizations; Psychosocial/behavioral; Dental; Developmental; Full physical exam None
New Jersey ECPA New Jersey ELLI New Mexico New York North Carolina North Dakota Dhio	Determined locally <sup>20</sup> Vision; Hearing; Height/weight/BMI; Immunizations; Dental; Developmental <sup>10</sup> Vision; Hearing; Height/weight/BMI; Immunizations; Dental; Developmental <sup>12</sup> Vision; Hearing; Height/weight/BMI; Immunizations; Dental; Developmental <sup>13</sup> Vision; Hearing; Height/Weight/BMI; Blood pressure; Immunizations; Psychosocial/behavioral; Dental; Developmental; Full physical exam Vision; Hearing; Height/weight/BMI; Blood pressure; Immunizations; Psychosocial/behavioral; Dental; Developmental; Full physical exam Vision; Hearing; Height/weight/BMI; Blood pressure; Immunizations; Psychosocial/behavioral; Dental; Developmental; Full physical exam Vision; Hearing; Height/weight/BMI; Blood pressure; Immunizations; Psychosocial/behavioral; Dental; Developmental; Full physical exam None Vision; Hearing; Height/weight/BMI; Immunizations; Psychosocial/behavioral; Dental; Developmental; Full physical exam
New Jersey ECPA New Jersey ELLI New Mexico New York North Carolina North Dakota Dhio Dklahoma	Determined locally <sup>20</sup> Vision; Hearing; Height/weight/BMI; Immunizations; Dental; Developmental <sup>10</sup> Vision; Hearing; Height/weight/BMI; Immunizations; Dental; Developmental <sup>12</sup> Vision; Hearing; Height/weight/BMI; Immunizations; Dental; Developmental <sup>13</sup> Vision; Hearing; Height/Weight/BMI; Blood pressure; Immunizations; Psychosocial/behavioral; Dental; Developmental; Full physical exam Vision; Hearing; Height/weight/BMI; Blood pressure; Immunizations; Psychosocial/behavioral; Dental; Developmental; Full physical exam Vision; Hearing; Height/weight/BMI; Blood pressure; Immunizations; Psychosocial/behavioral; Dental; Developmental; Full physical exam None Vision; Hearing; Height/weight/BMI; Immunizations; Psychosocial/behavioral; Dental; Developmental; Full physical exam Vision; Hearing; Height/weight/BMI; Immunizations; Psychosocial/behavioral; Dental; Developmental; Full physical exam None
New Jersey ECPA New Jersey ELLI New Mexico New York North Carolina North Dakota Dhio Dklahoma Dregon Pre-K	Determined locally <sup>20</sup> Vision; Hearing; Height/weight/BMI; Immunizations; Dental; Developmental <sup>10</sup> Vision; Hearing; Height/weight/BMI; Immunizations; Dental; Developmental <sup>12</sup> Vision; Hearing; Height/weight/BMI; Immunizations; Dental; Developmental <sup>13</sup> Vision; Hearing; Height/weight/BMI; Blood pressure; Immunizations; Psychosocial/behavioral; Dental; Developmental; Full physical exam Vision; Hearing; Height/weight/BMI; Blood pressure; Immunizations; Psychosocial/behavioral; Dental; Developmental; Full physical exam Vision; Hearing; Height/weight/BMI; Blood pressure; Immunizations; Psychosocial/behavioral; Dental; Developmental; Full physical exam Vision; Hearing; Height/weight/BMI; Blood pressure; Immunizations; Psychosocial/behavioral; Dental; Developmental; Full physical exam Vision; Hearing; Height/weight/BMI; Blood pressure; Immunizations; Psychosocial/behavioral; Dental; Developmental; Full physical exam Vision; Hearing; Height/weight/BMI; Immunizations; Psychosocial/behavioral; Dental; Developmental; Full physical exam Vision; Hearing; Height/weight/BMI; Immunizations; Psychosocial/behavioral; Dental; Developmental; Full physical exam Vision; Hearing; Height/weight/BMI; Blood pressure; Immunizations; Psychosocial/behavioral; Dental; Developmental; Full physical exam Vision; Hearing; Height/weight/BMI; Blood pressure; Immunizations; Psychosocial/behavioral; Dental; Developmental; Full physical exam
New Jersey ECPA New Jersey ELLI New Mexico New York North Carolina North Dakota Dhio Dklahoma Dregon Pre-K Dregon Preschool Promise	Determined locally <sup>20</sup> Vision; Hearing; Height/weight/BMI; Immunizations; Dental; Developmental <sup>10</sup> Vision; Hearing; Height/weight/BMI; Immunizations; Dental; Developmental <sup>12</sup> Vision; Hearing; Height/weight/BMI; Immunizations; Dental; Developmental <sup>13</sup> Vision; Hearing; Height/weight/BMI; Blood pressure; Immunizations; Psychosocial/behavioral; Dental; Developmental; Full physical exam Vision; Hearing; Height/weight/BMI; Blood pressure; Immunizations; Psychosocial/behavioral; Dental; Developmental; Full physical exam Vision; Hearing; Height/weight/BMI; Blood pressure; Immunizations; Psychosocial/behavioral; Dental; Developmental; Full physical exam Vision; Hearing; Height/weight/BMI; Blood pressure; Immunizations; Psychosocial/behavioral; Dental; Developmental; Full physical exam Vision; Hearing; Height/weight/BMI; Blood pressure; Immunizations; Psychosocial/behavioral; Dental; Developmental; Full physical exam Vision; Hearing; Height/weight/BMI; Immunizations; Psychosocial/behavioral; Dental; Developmental; Full physical exam Vision; Hearing; Height/weight/BMI; Immunizations; Psychosocial/behavioral; Dental; Developmental; Full physical exam Vision; Hearing; Height/weight/BMI; Immunizations; Psychosocial/behavioral; Dental; Developmental; Full physical exam Immunizations; Psychosocial/behavioral; Dental; Developmental; Full physical exam Immunizations; Developmental <sup>13</sup>
New Jersey ECPA New Jersey ELLI New Mexico New York North Carolina North Dakota Dhio Dklahoma Dregon Pre-K Dregon Preschool Promise Pennsylvania RTL	Determined locally <sup>20</sup> Vision; Hearing; Height/weight/BMI; Immunizations; Dental; Developmental <sup>10</sup> Vision; Hearing; Height/weight/BMI; Immunizations; Dental; Developmental <sup>12</sup> Vision; Hearing; Height/weight/BMI; Immunizations; Dental; Developmental <sup>13</sup> Vision; Hearing; Height/weight/BMI; Blood pressure; Immunizations; Psychosocial/behavioral; Dental; Developmental; Full physical exam Vision; Hearing; Height/weight/BMI; Blood pressure; Immunizations; Psychosocial/behavioral; Dental; Developmental; Full physical exam Vision; Hearing; Height/weight/BMI; Blood pressure; Immunizations; Psychosocial/behavioral; Dental; Developmental; Full physical exam Vision; Hearing; Height/weight/BMI; Blood pressure; Immunizations; Psychosocial/behavioral; Dental; Developmental; Full physical exam Vision; Hearing; Height/weight/BMI; Blood pressure; Immunizations; Psychosocial/behavioral; Dental; Developmental; Full physical exam Vision; Hearing; Height/weight/BMI; Immunizations; Psychosocial/behavioral; Dental; Developmental; Full physical exam Vision; Hearing; Height/weight/BMI; Immunizations; Psychosocial/behavioral; Dental; Developmental; Full physical exam Vision; Hearing; Height/weight/BMI; Blood pressure; Immunizations; Psychosocial/behavioral; Dental; Developmental; Full physical exam Vision; Hearing; Height/weight/BMI; Blood pressure; Immunizations; Psychosocial/behavioral; Dental; Developmental; Full physical exam Distion; Hearing; Height/weight/BMI; Blood pressure; Immunizations; Psychosocial/behavioral; Dental; Developmental; Full physical exam Immunizations; Developmental <sup>13</sup> Determined locally
New Jersey ECPA New Jersey ELLI New Mexico New York North Carolina North Dakota Dhio Dklahoma Dregon Pre-K Dregon Preschool Promise Pennsylvania RTL Pennsylvania HSSAP	Determined locally <sup>20</sup> Vision; Hearing; Height/weight/BMI; Immunizations; Dental; Developmental <sup>10</sup> Vision; Hearing; Height/weight/BMI; Immunizations; Dental; Developmental <sup>12</sup> Vision; Hearing; Height/weight/BMI; Immunizations; Dental; Developmental; Full physical exam Vision; Hearing; Height/weight/BMI; Blood pressure; Immunizations; Psychosocial/behavioral; Dental; Developmental; Full physical exam Vision; Hearing; Height/weight/BMI; Blood pressure; Immunizations; Psychosocial/behavioral; Dental; Developmental; Full physical exam Vision; Hearing; Height/weight/BMI; Blood pressure; Immunizations; Psychosocial/behavioral; Dental; Developmental; Full physical exam Vision; Hearing; Height/weight/BMI; Blood pressure; Immunizations; Psychosocial/behavioral; Dental; Developmental; Full physical exam None Vision; Hearing; Height/weight/BMI; Immunizations; Psychosocial/behavioral; Dental; Developmental; Full physical exam Vision; Hearing; Height/weight/BMI; Blood pressure; Immunizations; Psychosocial/behavioral; Dental; Developmental; Full physical exam Vision; Hearing; Height/weight/BMI; Blood pressure; Immunizations; Psychosocial/behavioral; Dental; Developmental; Full physical exam Uision; Hearing; Height/weight/BMI; Blood pressure; Immunizations; Psychosocial/behavioral; Dental; Developmental; Full physical exam Immunizations; Developmental <sup>13</sup> Determined locally Vision; Hearing; Height/weight/BMI; Blood pressure; Immunizations; Psychosocial/behavioral; Dental; Developmental; Full physical exam
Vew Jersey ECPA Vew Jersey ELLI Vew Mexico Vew York North Carolina North Dakota Dhio Dklahoma Dregon Pre-K Dregon Preschool Promise Pennsylvania RTL Pennsylvania K4 & SBPK	Determined locally <sup>20</sup> Vision; Hearing; Height/weight/BMI; Immunizations; Dental; Developmental <sup>10</sup> Vision; Hearing; Height/weight/BMI; Immunizations; Dental; Developmental <sup>12</sup> Vision; Hearing; Height/weight/BMI; Immunizations; Dental; Developmental <sup>13</sup> Vision; Hearing; Height/weight/BMI; Blood pressure; Immunizations; Psychosocial/behavioral; Dental; Developmental; Full physical exam Vision; Hearing; Height/weight/BMI; Blood pressure; Immunizations; Psychosocial/behavioral; Dental; Developmental; Full physical exam Vision; Hearing; Height/weight/BMI; Blood pressure; Immunizations; Psychosocial/behavioral; Dental; Developmental; Full physical exam Vision; Hearing; Height/weight/BMI; Blood pressure; Immunizations; Psychosocial/behavioral; Dental; Developmental; Full physical exam None Vision; Hearing; Height/weight/BMI; Immunizations; Psychosocial/behavioral; Dental; Developmental; Full physical exam Vision; Hearing; Height/weight/BMI; Blood pressure; Immunizations; Psychosocial/behavioral; Dental; Developmental; Full physical exam Vision; Hearing; Height/weight/BMI; Blood pressure; Immunizations; Psychosocial/behavioral; Dental; Developmental; Full physical exam Usion; Hearing; Height/weight/BMI; Blood pressure; Immunizations; Psychosocial/behavioral; Dental; Developmental; Full physical exam Immunizations; Developmental <sup>13</sup> Determined locally Vision; Hearing; Height/weight/BMI; Blood pressure; Immunizations; Psychosocial/behavioral; Dental; Developmental; Full physical exar Vision; Hearing; Height/weight/BMI; Blood pressure; Immunizations; Psychosocial/behavioral; Dental; Developmental; Full physical exar Vision; Hearing; Height/weight/BMI; Blood pressure; Immunizations; Psychosocial/behavioral; Dental; Developmental; Full physical exar Vision; Hearing; Height/Weight/BMI; Blood pressure; Immunizations; Psychosocial/behavioral; Dental; Developmental; Full physical exar
Jew Jersey ECPA Jew Jersey ELLI Jew Mexico Jew York Jorth Carolina Jorth Dakota Dhio Dklahoma Dregon Pre-K Dregon Preschool Promise Pennsylvania RTL Pennsylvania HSSAP Pennsylvania K4 & SBPK Pennsylvania PKC	Determined locally <sup>20</sup> Vision; Hearing; Height/weight/BMI; Immunizations; Dental; Developmental <sup>10</sup> Vision; Hearing; Height/weight/BMI; Immunizations; Dental; Developmental <sup>12</sup> Vision; Hearing; Height/weight/BMI; Blood pressure; Immunizations; Psychosocial/behavioral; Dental; Developmental; Full physical exam Vision; Hearing; Height/weight/BMI; Blood pressure; Immunizations; Psychosocial/behavioral; Dental; Developmental; Full physical exam Vision; Hearing; Height/weight/BMI; Blood pressure; Immunizations; Psychosocial/behavioral; Dental; Developmental; Full physical exam Vision; Hearing; Height/weight/BMI; Blood pressure; Immunizations; Psychosocial/behavioral; Dental; Developmental; Full physical exam Vision; Hearing; Height/weight/BMI; Blood pressure; Immunizations; Psychosocial/behavioral; Dental; Developmental; Full physical exam Vision; Hearing; Height/weight/BMI; Immunizations; Psychosocial/behavioral; Dental; Developmental; Full physical exam Vision; Hearing; Height/weight/BMI; Immunizations; Psychosocial/behavioral; Dental; Developmental; Full physical exam Vision; Hearing; Height/weight/BMI; Blood pressure; Immunizations; Psychosocial/behavioral; Dental; Developmental; Full physical exam Vision; Hearing; Height/weight/BMI; Blood pressure; Immunizations; Psychosocial/behavioral; Dental; Developmental; Full physical exam Immunizations; Developmental <sup>13</sup> Determined locally Vision; Hearing; Height/weight/BMI; Blood pressure; Immunizations; Psychosocial/behavioral; Dental; Developmental; Full physical exam Vision; Hearing; Height/weight/BMI; Blood pressure; Immunizations; Psychosocial/behavioral; Dental; Developmental; Full physical exam Vision; Hearing; Height/Weight/BMI; Blood pressure; Immunizations; Psychosocial/behavioral; Dental; Developmental; Full physical exam Vision; Hearing; Height/Weight/BMI; Blood pressure; Immunizations; Psychosocial/behavioral; Dental; Developmental; Full physical exam
Jew Jersey ECPA Jew Jersey ELLI Jew Mexico Jew York Jorth Carolina Jorth Dakota Dhio Dklahoma Dregon Pre-K Dregon Preschool Promise Pennsylvania RTL Pennsylvania HSSAP Pennsylvania K4 & SBPK Pennsylvania PKC	Determined locally <sup>20</sup> Vision; Hearing; Height/weight/BMI; Immunizations; Dental; Developmental <sup>10</sup> Vision; Hearing; Height/weight/BMI; Immunizations; Dental; Developmental <sup>12</sup> Vision; Hearing; Height/weight/BMI; Blood pressure; Immunizations; Psychosocial/behavioral; Dental; Developmental; Full physical exam Vision; Hearing; Height/weight/BMI; Blood pressure; Immunizations; Psychosocial/behavioral; Dental; Developmental; Full physical exam Vision; Hearing; Height/weight/BMI; Blood pressure; Immunizations; Psychosocial/behavioral; Dental; Developmental; Full physical exam Vision; Hearing; Height/weight/BMI; Blood pressure; Immunizations; Psychosocial/behavioral; Dental; Developmental; Full physical exam Vision; Hearing; Height/weight/BMI; Blood pressure; Immunizations; Psychosocial/behavioral; Dental; Developmental; Full physical exam Vision; Hearing; Height/weight/BMI; Immunizations; Psychosocial/behavioral; Dental; Developmental; Full physical exam Vision; Hearing; Height/weight/BMI; Immunizations; Psychosocial/behavioral; Dental; Developmental; Full physical exam Vision; Hearing; Height/weight/BMI; Blood pressure; Immunizations; Psychosocial/behavioral; Dental; Developmental; Full physical exam Vision; Hearing; Height/weight/BMI; Blood pressure; Immunizations; Psychosocial/behavioral; Dental; Developmental; Full physical exam Immunizations; Developmental <sup>13</sup> Determined locally Vision; Hearing; Height/weight/BMI; Blood pressure; Immunizations; Psychosocial/behavioral; Dental; Developmental; Full physical exam Vision; Hearing; Height/weight/BMI; Blood pressure; Immunizations; Psychosocial/behavioral; Dental; Developmental; Full physical exam Vision; Hearing; Height/Weight/BMI; Blood pressure; Immunizations; Psychosocial/behavioral; Dental; Developmental; Full physical exam Vision; Hearing; Height/Weight/BMI; Blood pressure; Immunizations; Psychosocial/behavioral; Dental; Developmental; Full physical exam
Jew Jersey ECPA Jew Jersey ELLI Jew Mexico Jew York Jorth Carolina Jorth Dakota Dhio Dklahoma Dregon Pre-K Dregon Preschool Promise Pennsylvania RTL Pennsylvania RTL Pennsylvania K4 & SBPK Pennsylvania PKC Phode Island	Determined locally <sup>20</sup> Vision; Hearing; Height/weight/BMI; Immunizations; Dental; Developmental <sup>10</sup> Vision; Hearing; Height/weight/BMI; Immunizations; Dental; Developmental <sup>12</sup> Vision; Hearing; Height/weight/BMI; Blood pressure; Immunizations; Psychosocial/behavioral; Dental; Developmental; Full physical exam Vision; Hearing; Height/weight/BMI; Blood pressure; Immunizations; Psychosocial/behavioral; Dental; Developmental; Full physical exam Vision; Hearing; Height/weight/BMI; Blood pressure; Immunizations; Psychosocial/behavioral; Dental; Developmental; Full physical exam Vision; Hearing; Height/weight/BMI; Blood pressure; Immunizations; Psychosocial/behavioral; Dental; Developmental; Full physical exam Vision; Hearing; Height/weight/BMI; Blood pressure; Immunizations; Psychosocial/behavioral; Dental; Developmental; Full physical exam Vision; Hearing; Height/weight/BMI; Immunizations; Psychosocial/behavioral; Dental; Developmental; Full physical exam Vision; Hearing; Height/weight/BMI; Immunizations; Psychosocial/behavioral; Dental; Developmental; Full physical exam Vision; Hearing; Height/weight/BMI; Blood pressure; Immunizations; Psychosocial/behavioral; Dental; Developmental; Full physical exam Vision; Hearing; Height/weight/BMI; Blood pressure; Immunizations; Psychosocial/behavioral; Dental; Developmental; Full physical exam Immunizations; Developmental <sup>13</sup> Determined locally Vision; Hearing; Height/weight/BMI; Blood pressure; Immunizations; Psychosocial/behavioral; Dental; Developmental; Full physical exam Vision; Hearing; Height/weight/BMI; Blood pressure; Immunizations; Psychosocial/behavioral; Dental; Developmental; Full physical exam Vision; Hearing; Height/Weight/BMI; Blood pressure; Immunizations; Psychosocial/behavioral; Dental; Developmental; Full physical exam Vision; Hearing; Height/Weight/BMI; Blood pressure; Immunizations; Psychosocial/behavioral; Dental; Developmental; Full physical exam
Iew Jersey ECPA Iew Jersey ELLI Iew Mexico Jew York Jorth Carolina Jorth Dakota Dhio Dklahoma Dregon Pre-K Dregon Preschool Promise ennsylvania RTL ennsylvania RTL ennsylvania K4 & SBPK rennsylvania PKC chode Island outh Carolina	Determined locally <sup>20</sup> Vision; Hearing; Height/weight/BMI; Immunizations; Dental; Developmental <sup>10</sup> Vision; Hearing; Height/weight/BMI; Immunizations; Dental; Developmental <sup>12</sup> Vision; Hearing; Height/weight/BMI; Immunizations; Dental; Developmental; Full physical exam Vision; Hearing; Height/weight/BMI; Blood pressure; Immunizations; Psychosocial/behavioral; Dental; Developmental; Full physical exam Vision; Hearing; Height/weight/BMI; Blood pressure; Immunizations; Psychosocial/behavioral; Dental; Developmental; Full physical exam Vision; Hearing; Height/weight/BMI; Blood pressure; Immunizations; Psychosocial/behavioral; Dental; Developmental; Full physical exam Vision; Hearing; Height/weight/BMI; Blood pressure; Immunizations; Psychosocial/behavioral; Dental; Developmental; Full physical exam Vision; Hearing; Height/weight/BMI; Immunizations; Psychosocial/behavioral; Dental; Developmental; Full physical exam Vision; Hearing; Height/weight/BMI; Immunizations; Psychosocial/behavioral; Dental; Developmental; Full physical exam Vision; Hearing; Height/weight/BMI; Blood pressure; Immunizations; Psychosocial/behavioral; Dental; Developmental; Full physical exam Immunizations; Developmental <sup>13</sup> Determined locally Vision; Hearing; Height/weight/BMI; Blood pressure; Immunizations; Psychosocial/behavioral; Dental; Developmental; Full physical exam Vision; Hearing; Height/weight/BMI; Blood pressure; Immunizations; Psychosocial/behavioral; Dental; Developmental; Full physical exam Vision; Hearing; Height/weight/BMI; Blood pressure; Immunizations; Psychosocial/behavioral; Dental; Developmental; Full physical exam Vision; Hearing; Height/weight/BMI; Blood pressure; Immunizations; Psychosocial/behavioral; Dental; Developmental; Full physical exam Vision; Hearing; Height/weight/BMI; Blood pressure; Immunizations; Psychosocial/behavioral; Dental; Developmental; Full physical exam Vision; Hearing; Height/weight/BMI; Blood pressure; Immunizations; Psychosocial/behavioral; Dental; Developmental; Full physical exam
Jew Jersey ECPA Jew Jersey ELLI Jew Mexico Jew York Jorth Carolina Jorth Dakota Dhio Dklahoma Dregon Pre-K Dregon Pre-K Dregon Preschool Promise Pennsylvania RTL Pennsylvania HSSAP Pennsylvania K4 & SBPK Pennsylvania PKC Pennsylvania PKC Pennessee	Determined locally <sup>20</sup> Vision; Hearing; Height/weight/BMI; Immunizations; Dental; Developmental <sup>10</sup> Vision; Hearing; Height/weight/BMI; Immunizations; Dental; Developmental <sup>12</sup> Vision; Hearing; Height/weight/BMI; Immunizations; Dental; Developmental; Full physical exam Vision; Hearing; Height/weight/BMI; Blood pressure; Immunizations; Psychosocial/behavioral; Dental; Developmental; Full physical exam Vision; Hearing; Height/weight/BMI; Blood pressure; Immunizations; Psychosocial/behavioral; Dental; Developmental; Full physical exam Vision; Hearing; Height/weight/BMI; Blood pressure; Immunizations; Psychosocial/behavioral; Dental; Developmental; Full physical exam Vision; Hearing; Height/weight/BMI; Blood pressure; Immunizations; Psychosocial/behavioral; Dental; Developmental; Full physical exam None Vision; Hearing; Height/weight/BMI; Immunizations; Psychosocial/behavioral; Dental; Developmental; Full physical exam Vision; Hearing; Height/weight/BMI; Immunizations; Psychosocial/behavioral; Dental; Developmental; Full physical exam Vision; Hearing; Height/weight/BMI; Blood pressure; Immunizations; Psychosocial/behavioral; Dental; Developmental; Full physical exam Vision; Hearing; Height/weight/BMI; Blood pressure; Immunizations; Psychosocial/behavioral; Dental; Developmental; Full physical exam Immunizations; Developmental <sup>13</sup> Determined locally Vision; Hearing; Height/Weight/BMI; Blood pressure; Immunizations; Psychosocial/behavioral; Dental; Developmental; Full physical exam Vision; Hearing; Height/weight/BMI; Blood pressure; Immunizations; Psychosocial/behavioral; Dental; Developmental; Full physical exam Vision; Hearing; Height/weight/BMI; Blood pressure; Immunizations; Psychosocial/behavioral; Dental; Developmental; Full physical exam Vision; Hearing; Height/weight/BMI; Blood pressure; Immunizations; Psychosocial/behavioral; Dental; Developmental; Full physical exam Vision; Hearing; Height/weight/BMI; Blood pressure; Immunizations; Psychosocial/behavioral; Dental; Developmental; Full physical exam Vision; H
New Jersey ECPA New Jersey ELLI New Mexico New York North Carolina North Dakota Dhio Dklahoma Dregon Pre-K Dregon Pre-K Dregon Preschool Promise Pennsylvania RTL Pennsylvania HSSAP Pennsylvania HSSAP Pennsylvania K4 & SBPK Pennsylvania PKC Rhode Island South Carolina Tennessee Texas	Determined locally <sup>20</sup> Vision; Hearing; Height/weight/BMI; Immunizations; Dental; Developmental <sup>10</sup> Vision; Hearing; Height/weight/BMI; Immunizations; Dental; Developmental <sup>12</sup> Vision; Hearing; Height/weight/BMI; Blood pressure; Immunizations; Psychosocial/behavioral; Dental; Developmental; Full physical exam Vision; Hearing; Height/weight/BMI; Blood pressure; Immunizations; Psychosocial/behavioral; Dental; Developmental; Full physical exam Vision; Hearing; Height/weight/BMI; Blood pressure; Immunizations; Psychosocial/behavioral; Dental; Developmental; Full physical exam Vision; Hearing; Height/weight/BMI; Blood pressure; Immunizations; Psychosocial/behavioral; Dental; Developmental; Full physical exam Vision; Hearing; Height/weight/BMI; Immunizations; Psychosocial/behavioral; Dental; Developmental; Full physical exam Vision; Hearing; Height/weight/BMI; Immunizations; Psychosocial/behavioral; Dental; Developmental; Full physical exam Vision; Hearing; Height/weight/BMI; Blood pressure; Immunizations; Psychosocial/behavioral; Dental; Developmental; Full physical exam Vision; Hearing; Height/weight/BMI; Blood pressure; Immunizations; Psychosocial/behavioral; Dental; Developmental; Full physical exam Vision; Hearing; Height/weight/BMI; Blood pressure; Immunizations; Psychosocial/behavioral; Dental; Developmental; Full physical exam Vision; Hearing; Height/weight/BMI; Blood pressure; Immunizations; Psychosocial/behavioral; Dental; Developmental; Full physical exam Vision; Hearing; Height/weight/BMI; Blood pressure; Immunizations; Psychosocial/behavioral; Dental; Developmental; Full physical exam Vision; Hearing; Height/weight/BMI; Blood pressure; Immunizations; Psychosocial/behavioral; Dental; Developmental; Full physical exam Vision; Hearing; Height/weight/BMI; Blood pressure; Immunizations; Psychosocial/behavioral; Dental; Developmental; Full physical exam Vision; Hearing; Height/weight/BMI; Blood pressure; Immunizations; Psychosocial/behavioral; Dental; Developmental; Full physical exam Vision;
New Jersey ECPA New Jersey ELLI New Mexico New York North Carolina North Dakota Dhio Dklahoma Dregon Pre-K Dregon Pre-K Dregon Preschool Promise Pennsylvania RTL Pennsylvania HSSAP Pennsylvania HSSAP Pennsylvania K4 & SBPK Pennsylvania PKC Rhode Island South Carolina Tennessee Texas fermont	Determined locally <sup>20</sup> Vision; Hearing; Height/weight/BMI; Immunizations; Dental; Developmental <sup>10</sup> Vision; Hearing; Height/weight/BMI; Immunizations; Dental; Developmental <sup>12</sup> Vision; Hearing; Height/weight/BMI; Immunizations; Dental; Developmental <sup>13</sup> Vision; Hearing; Height/weight/BMI; Blood pressure; Immunizations; Psychosocial/behavioral; Dental; Developmental; Full physical exam Vision; Hearing; Height/weight/BMI; Blood pressure; Immunizations; Psychosocial/behavioral; Dental; Developmental; Full physical exam Vision; Hearing; Height/weight/BMI; Blood pressure; Immunizations; Psychosocial/behavioral; Dental; Developmental; Full physical exam None Vision; Hearing; Height/weight/BMI; Immunizations; Psychosocial/behavioral; Dental; Developmental; Full physical exam Vision; Hearing; Height/weight/BMI; Immunizations; Psychosocial/behavioral; Dental; Developmental; Full physical exam Vision; Hearing; Height/weight/BMI; Immunizations; Psychosocial/behavioral; Dental; Developmental; Full physical exam Vision; Hearing; Height/weight/BMI; Blood pressure; Immunizations; Psychosocial/behavioral; Dental; Developmental; Full physical exam Usion; Hearing; Height/weight/BMI; Blood pressure; Immunizations; Psychosocial/behavioral; Dental; Developmental; Full physical exam Immunizations; Developmental <sup>13</sup> Determined locally Vision; Hearing; Height/weight/BMI; Blood pressure; Immunizations; Psychosocial/behavioral; Dental; Developmental; Full physical exam Vision; Hearing; Height/weight/BMI; Blood pressure; Immunizations; Psychosocial/behavioral; Dental; Developmental; Full physical exam Vision; Hearing; Height/weight/BMI; Blood pressure; Immunizations; Psychosocial/behavioral; Dental; Developmental; Full physical exam Vision; Hearing; Height/weight/BMI; Blood pressure; Immunizations; Psychosocial/behavioral; Dental; Developmental; Full physical exam Vision; Hearing; Height/weight/BMI; Blood pressure; Immunizations; Psychosocial/behavioral; Dental; Developmental; Full physical exam Vision; Hearing; Height/weight/BMI; Blood
New Jersey ECPA New Jersey ELLI New Mexico New York North Carolina North Dakota Dhio Dklahoma Dregon Pre-K Dregon Pre-K Dregon Preschool Promise Pennsylvania RTL Pennsylvania HSSAP Pennsylvania K4 & SBPK Pennsylvania PKC Rhode Island South Carolina Fennessee Fexas /ermont /irginia	Determined locally <sup>20</sup> Vision; Hearing; Height/weight/BMI; Immunizations; Dental; Developmental <sup>10</sup> Vision; Hearing; Height/weight/BMI; Immunizations; Dental; Developmental <sup>12</sup> Vision; Hearing; Height/weight/BMI; Blood pressure; Immunizations; Psychosocial/behavioral; Dental; Developmental; Full physical exam Vision; Hearing; Height/weight/BMI; Blood pressure; Immunizations; Psychosocial/behavioral; Dental; Developmental; Full physical exam Vision; Hearing; Height/weight/BMI; Blood pressure; Immunizations; Psychosocial/behavioral; Dental; Developmental; Full physical exam Vision; Hearing; Height/weight/BMI; Blood pressure; Immunizations; Psychosocial/behavioral; Dental; Developmental; Full physical exam None Vision; Hearing; Height/weight/BMI; Immunizations; Psychosocial/behavioral; Dental; Developmental; Full physical exam Vision; Hearing; Height/weight/BMI; Immunizations; Psychosocial/behavioral; Dental; Developmental; Full physical exam Vision; Hearing; Height/weight/BMI; Blood pressure; Immunizations; Psychosocial/behavioral; Dental; Developmental; Full physical exam Vision; Hearing; Height/weight/BMI; Blood pressure; Immunizations; Psychosocial/behavioral; Dental; Developmental; Full physical exam Usion; Hearing; Height/weight/BMI; Blood pressure; Immunizations; Psychosocial/behavioral; Dental; Developmental; Full physical exam Vision; Hearing; Height/weight/BMI; Blood pressure; Immunizations; Psychosocial/behavioral; Dental; Developmental; Full physical exam Vision; Hearing; Height/weight/BMI; Blood pressure; Immunizations; Psychosocial/behavioral; Dental; Developmental; Full physical exam Vision; Hearing; Height/weight/BMI; Blood pressure; Immunizations; Psychosocial/behavioral; Dental; Developmental; Full physical exam Vision; Hearing; Height/weight/BMI; Blood pressure; Immunizations; Psychosocial/behavioral; Dental; Developmental; Full physical exam Vision; Hearing; Height/weight/BMI; Blood pressure; Immunizations; Psychosocial/behavioral; Dental; Developmental; Full physical exam Immunizations; Develo
New Jersey ECPA New Jersey ELLI New Mexico New York North Carolina North Dakota Ohio Oklahoma Oregon Pre-K Oregon Pre-K Oregon Preschool Promise Pennsylvania RTL Pennsylvania HSSAP Pennsylvania HSSAP Pennsylvania K4 & SBPK Pennsylvania K4 & SBPK Pennsylvania PKC Rhode Island South Carolina Tennessee Texas Vermont Virginia Washington	Determined locally <sup>30</sup> Vision; Hearing; Height/weight/BMI; Immunizations; Dental; Developmental <sup>110</sup> Vision; Hearing; Height/weight/BMI; Immunizations; Dental; Developmental <sup>122</sup> Vision; Hearing; Height/weight/BMI; Immunizations; Dental; Developmental <sup>123</sup> Vision; Hearing; Height/weight/BMI; Blood pressure; Immunizations; Psychosocial/behavioral; Dental; Developmental; Full physical exam Vision; Hearing; Height/weight/BMI; Blood pressure; Immunizations; Psychosocial/behavioral; Dental; Developmental; Full physical exam Vision; Hearing; Height/weight/BMI; Blood pressure; Immunizations; Psychosocial/behavioral; Dental; Developmental; Full physical exam Vision; Hearing; Height/weight/BMI; Blood pressure; Immunizations; Psychosocial/behavioral; Dental; Developmental; Full physical exam Vision; Hearing; Height/weight/BMI; Blood pressure; Immunizations; Psychosocial/behavioral; Dental; Developmental; Full physical exam Vision; Hearing; Height/weight/BMI; Blood pressure; Immunizations; Psychosocial/behavioral; Dental; Developmental; Full physical exam Immunizations; Psychosocial/behavioral; Dental; Developmental; Full physical exam Vision; Hearing; Height/weight/BMI; Blood pressure; Immunizations; Psychosocial/behavioral; Dental; Developmental; Full physical exam Vision; Hearing; Height/weight/BMI; Blood pressure; Immunizations; Psychosocial/behavioral; Dental; Developmental; Full physical exam Vision; Hearing; Height/weight/BMI; Blood pressure; Immunizations; Psychosocial/behavioral; Dental; Developmental; Full physical exam Vision; Hearing; Height/weight/BMI; Blood pressure; Immunizations; Psychosocial/behavioral; Dental; Developmental; Full physical exam Vision; Hearing; Height/BMI; Blood pressure; Immunizations; Psychosocial/behavioral; Dental; Developmental; Full physical exam <sup>1</sup> Vision; Hearing; Height/BMI; Blood pressure; Immunizations; Psychosocial/behavioral; Developmental; Full physical exam <sup>11</sup> Vision; Hearing; Height/BMI; Blood pressure; Immunizations; Psychosocial/behavioral; Developmental; Full physical
New Jersey Abbott New Jersey ECPA New Jersey ELLI New Mexico New York North Carolina North Dakota Ohio Oklahoma Oregon Pre-K Oregon Pre-K Oregon Pre-K Oregon Preschool Promise Pennsylvania RTL Pennsylvania RTL Pennsylvania HSSAP Pennsylvania K4 & SBPK Pennsylvania K4 & SBPK Pennsylvania PKC Rhode Island South Carolina Tennessee Texas Vermont Virginia Washington West Virginia	Determined locally <sup>20</sup> Vision; Hearing; Height/weight/BMI; Immunizations; Dental; Developmental <sup>10</sup> Vision; Hearing; Height/weight/BMI; Immunizations; Dental; Developmental <sup>12</sup> Vision; Hearing; Height/weight/BMI; Immunizations; Dental; Developmental <sup>12</sup> Vision; Hearing; Height/weight/BMI; Blood pressure; Immunizations; Psychosocial/behavioral; Dental; Developmental; Full physical exam Vision; Hearing; Height/weight/BMI; Blood pressure; Immunizations; Psychosocial/behavioral; Dental; Developmental; Full physical exam Vision; Hearing; Height/weight/BMI; Blood pressure; Immunizations; Psychosocial/behavioral; Dental; Developmental; Full physical exam None Vision; Hearing; Height/weight/BMI; Blood pressure; Immunizations; Psychosocial/behavioral; Dental; Developmental; Full physical exam Vision; Hearing; Height/weight/BMI; Blood pressure; Immunizations; Psychosocial/behavioral; Dental; Developmental; Full physical exam Vision; Hearing; Height/weight/BMI; Blood pressure; Immunizations; Psychosocial/behavioral; Dental; Developmental; Full physical exam Vision; Hearing; Height/weight/BMI; Blood pressure; Immunizations; Psychosocial/behavioral; Dental; Developmental; Full physical exam Immunizations; Developmental <sup>13</sup> Determined locally Vision; Hearing; Height/weight/BMI; Blood pressure; Immunizations; Psychosocial/behavioral; Dental; Developmental; Full physical exam Vision; Hearing; Height/weight/BMI; Blood pressure; Immunizations; Psychosocial/behavioral; Dental; Developmental; Full physical exam Vision; Hearing; Height/Weight/BMI; Blood pressure; Immunizations; Psychosocial/behavioral; Dental; Developmental; Full physical exam Vision; Hearing; Height/Weight/BMI; Blood pressure; Immunizations; Psychosocial/behavioral; Dental; Developmental; Full physical exam <sup>1</sup> Vision; Hearing; Height/Weight/BMI; Blood pressure; Immunizations? Vision; Hearing; Height/Weight/BMI; Blood pressure; Immunizations? <sup>2</sup> Vision; Hearing; Immunizations; Psychosocial/behavioral; Developmental; Full physical exam <sup>11</sup> Vision; Hearing; Immuniz
New Jersey ECPA New Jersey ELLI New Mexico New York North Carolina North Dakota Dhio Dklahoma Dregon Pre-K Dregon Pre-K Dregon Preschool Promise Pennsylvania RTL Pennsylvania HSSAP Pennsylvania HSSAP Pennsylvania K4 & SBPK Pennsylvania PKC Rhode Island South Carolina Fennessee Fexas Vermont Virginia Nashington	Determined locally <sup>20</sup> Vision; Hearing; Height/weight/BMI; Immunizations; Dental; Developmental <sup>10</sup> Vision; Hearing; Height/weight/BMI; Immunizations; Dental; Developmental <sup>12</sup> Vision; Hearing; Height/weight/BMI; Blood pressure; Immunizations; Psychosocial/behavioral; Dental; Developmental; Full physical exam Vision; Hearing; Height/weight/BMI; Blood pressure; Immunizations; Psychosocial/behavioral; Dental; Developmental; Full physical exam Vision; Hearing; Height/weight/BMI; Blood pressure; Immunizations; Psychosocial/behavioral; Dental; Developmental; Full physical exam Vision; Hearing; Height/weight/BMI; Blood pressure; Immunizations; Psychosocial/behavioral; Dental; Developmental; Full physical exam Vision; Hearing; Height/weight/BMI; Immunizations; Psychosocial/behavioral; Dental; Developmental; Full physical exam Vision; Hearing; Height/weight/BMI; Immunizations; Psychosocial/behavioral; Dental; Developmental; Full physical exam Vision; Hearing; Height/weight/BMI; Blood pressure; Immunizations; Psychosocial/behavioral; Dental; Developmental; Full physical exam Vision; Hearing; Height/weight/BMI; Blood pressure; Immunizations; Psychosocial/behavioral; Dental; Developmental; Full physical exam Immunizations; Developmental <sup>13</sup> Determined locally Vision; Hearing; Height/weight/BMI; Blood pressure; Immunizations; Psychosocial/behavioral; Dental; Developmental; Full physical exam Vision; Hearing; Height/weight/BMI; Blood pressure; Immunizations; Psychosocial/behavioral; Dental; Developmental; Full physical exam Vision; Hearing; Height/weight/BMI; Blood pressure; Immunizations; Psychosocial/behavioral; Dental; Developmental; Full physical exam Vision; Hearing; Height/weight/BMI; Blood pressure; Immunizations; Psychosocial/behavioral; Dental; Developmental; Full physical exam Immunizations; Developmental <sup>14</sup> Vision; Hearing; Height/weight/BMI; Blood pressure; Immunizations; Psychosocial/behavioral; Dental; Developmental; Full physical exam Immunizations; Developmental <sup>14</sup> Vision; Hearing; Immu

STATE	Are referrals required for children who screen positive?	Are all programs required to offer, either directly or through active referral, any comprehensive services?
Alabama	Yes <sup>16</sup>	Yes
Alaska	No <sup>10</sup>	No <sup>11</sup>
Arizona	Yes <sup>18</sup>	Yes <sup>19</sup>
Arkansas	Yes	Yes
California CSPP	Yes	Yes
California TK	No	Yes
Colorado	No <sup>17</sup>	Yes <sup>18</sup>
Connecticut CDCC	No <sup>9</sup>	Yes
Connecticut SR	No <sup>14</sup>	Yes
Connecticut Smart Start	No	No <sup>10</sup>
Delaware	Yes	Yes <sup>14</sup>
District of Columbia	Yes <sup>9</sup>	Yes (CBOs & DCPS Title 1) <sup>10</sup>
Florida	Yes <sup>12</sup>	No
Georgia	Yes <sup>12</sup>	Yes <sup>12</sup>
Hawaii	Yes	Yes
Illinois	Yes	Yes
Iowa Shared Visions	Yes	Yes
Iowa SWVPP		
	Yes <sup>12</sup>	Yes Vor <sup>20</sup>
Kansas Preschool Pilot	No	Yes <sup>20</sup>
Kansas PA AR	No Var <sup>13</sup>	Yes <sup>17</sup>
Kentucky	Yes <sup>13</sup>	Yes
Louisiana 8(g)	Yes	No <sup>14</sup>
Louisiana LA 4	Yes	Yes
Louisiana NSECD	Yes	Yes
Maine	Yes	Yes
Maryland	Yes	Yes
Massachusetts UPK	No	Yes
Massachusetts Chapter 70	No <sup>9</sup>	Determined locally
Michigan	Yes <sup>17</sup>	Yes
Minnesota HdSt	Yes <sup>15</sup>	Yes <sup>15</sup>
Minnesota VPK/SRP	Yes <sup>15</sup>	Yes
Mississippi	Yes <sup>9</sup>	Yes
Missouri PP	Yes <sup>12</sup>	Yes <sup>12</sup>
Missouri Pre-K FF	No	No
Montana	No	No
Nebraska	Determined locally	Yes
Nevada	Yes <sup>21</sup>	Yes <sup>22</sup>
New Jersey Abbott	Yes	Yes <sup>11</sup>
New Jersey ECPA	Yes	Yes
New Jersey ELLI	Yes	Yes
New Mexico	Yes	Yes
New York	Yes	Yes <sup>10</sup>
North Carolina	Yes <sup>10</sup>	Yes <sup>11</sup>
North Dakota	No	Yes
Ohio	Yes	Yes
Oklahoma	Yes	Yes <sup>13</sup>
Oregon Pre-K	Yes	Yes
Oregon Preschool Promise	Yes	Yes
Pennsylvania RTL	Determined locally	Determined locally
Pennsylvania HSSAP	Yes	Yes
Pennsylvania K4 & SBPK	Yes	No
Pennsylvania PKC	Yes <sup>12</sup>	Yes
Rhode Island	Yes	Yes <sup>9</sup>
South Carolina	Yes	Yes <sup>17</sup>
Tennessee	Yes	Yes
Техаз	Yes	Determined locally
Vermont	Yes	Yes
Virginia	No <sup>14</sup>	Yes <sup>15</sup>
Washington	Yes	Yes
West Virginia	Yes	Yes
Wisconsin 4K	Determined locally <sup>12</sup>	Determined locally <sup>13</sup>
Wisconsin HdSt	Yes <sup>10</sup>	Yes <sup>7</sup>
Guam	Yes	Yes

		PROGRAM STANDARDS				
STATE	Education services or job training for parents	SUPPORT SERVICES REQU Parenting support or training	IRED FOR ALL PROGRAMS Parent involvement activities	Health services for parents		
Alabama	No	Yes	Yes <sup>17</sup>	Yes		
Alaska	NA	NA	NA	NA		
Arizona	No	No	Yes <sup>20</sup>	No		
Arkansas	No	Yes	Yes <sup>14</sup>	No		
California CSPP	Yes	Yes	Yes <sup>19</sup>	Yes		
California TK	No	No	No	No		
Colorado	No	No	Yes <sup>18</sup>	No		
Connecticut CDCC	No	No	Yes <sup>10</sup>	No		
Connecticut SR	Yes	Yes	Yes	Yes		
Connecticut Smart Start	NA	NA	NA	NA		
Delaware	Yes	Yes	Yes <sup>15</sup>	Yes		
District of Columbia	Yes	No	Yes <sup>11</sup>	No		
Florida	NA	NA	NA	NA		
	No	Yes	Yes <sup>13</sup>	No		
Georgia	No	No		No		
Hawaii	No		Yes <sup>12</sup>	No		
Illinois		Yes	Yes <sup>15</sup>			
Iowa Shared Visions	No	Yes		Yes		
Iowa SWVPP	No	Yes	Yes <sup>13</sup>	No		
Kansas Preschool Pilot	No	Yes	Yes <sup>21</sup>	No		
Kansas PA AR	No	Yes	Yes <sup>18</sup>	No		
Kentucky	Yes	Yes	Yes <sup>14</sup>	Yes		
Louisiana 8(g)	NA	NA	NA	NA		
Louisiana LA 4	Yes	Yes	Yes <sup>9</sup>	Yes		
Louisiana NSECD	Yes	Yes	Yes <sup>8</sup>	Yes		
Maine	No	No	Yes <sup>10</sup>	No		
Maryland	No	No	No	No		
Massachusetts UPK	No	No	Yes <sup>10</sup>	No		
Massachusetts Chapter 70	NA	NA	NA	NA		
Michigan	No	Yes	Yes <sup>18</sup>	No		
Minnesota HdSt	Yes	Yes	Yes <sup>16</sup>	Yes		
Minnesota VPK/SRP	Yes	Yes	Yes <sup>16</sup>	No		
Mississippi	No	No	Yes <sup>10</sup>	No		
Missouri PP	No	Yes	Yes <sup>13</sup>	No		
Missouri Pre-K FF	NA	NA	NA	NA		
Montana	NA	NA	NA	NA		
Nebraska	No	No	Yes <sup>10</sup>	No		
Nevada	No	Yes	Yes <sup>23</sup>	No		
New Jersey Abbott	Yes	Yes	Yes <sup>12</sup>	No		
New Jersey ECPA	No	Yes	Yes <sup>13</sup>	Yes		
New Jersey ELLI	No	Yes	Yes <sup>14</sup>	Yes		
New Mexico	No	Yes	Yes <sup>11</sup>	No		
New York	No	Yes	Yes <sup>11</sup>	Yes		
North Carolina	No	No	Yes <sup>12</sup>	No		
North Dakota	No	No	Yes <sup>7</sup>	No		
Ohio	No	No	Yes <sup>11</sup>	No		
Oklahoma	No	No	Yes <sup>14</sup>	No		
Oregon Pre-K	Yes	Yes	Yes <sup>9</sup>	No		
Oregon Preschool Promise	No	No	Yes <sup>14</sup>	No		
Pennsylvania RTL	NA	NA	NA	NA		
Pennsylvania HSSAP	Yes	Yes	Yes <sup>9</sup>	Yes		
Pennsylvania K4 & SBPK	NA	NA	NA	NA		
Pennsylvania PKC	No	No	Yes <sup>13</sup>	No		
Rhode Island	Yes	Yes	Yes <sup>10</sup>	Yes		
South Carolina	No	Yes	Yes <sup>18</sup>	No		
Tennessee	No	No	Yes <sup>12</sup>	Yes		
Texas	NA	NA	NA	NA		
Vermont	No	No	Yes <sup>13</sup>	No		
Virginia	No	No	Yes <sup>16</sup>	No		
Washington	No	Yes	Yes <sup>15</sup>	No		
	No	No	Yes <sup>10</sup>	No		
West Virginia	NA	NA	NA	NA		
Wisconsin 4K	Yes	Yes	Yes <sup>7</sup>	Yes		
Wisconsin HdSt						
Guam	No	Yes	Yes <sup>6</sup>	No		

STATE	Health services for children	SUPPORT SERVICES REQUII Information about nutrition	RED FOR ALL PROGRAMS Referral to social services	Transition to kindergarten activities
Alabama	Yes	Yes	Yes	Yes <sup>18</sup>
Alaska	NA	NA	NA	NA
Arizona	No	No	No	Yes <sup>21</sup>
Arkansas	Yes	Yes	Yes	Yes <sup>14</sup>
California CSPP	Yes	Yes	Yes	Yes <sup>20</sup>
California TK	No	No	No	No
Colorado	No	No	No	No <sup>18</sup>
Connecticut CDCC	No	No	No	No
Connecticut SR	Yes	Yes	Yes	Yes
Connecticut Smart Start	NA	NA	NA	NA
Delaware	Yes	Yes	Yes	Yes <sup>16</sup>
District of Columbia	No	Yes	Yes	Yes <sup>12</sup>
Florida	NA	NA	NA	NA
Georgia	No	No	No	Yes <sup>14</sup>
Hawaii	No	No	No	No <sup>12</sup>
Illinois	No	No	Yes	Yes <sup>13</sup>
Iowa Shared Visions	Yes	Yes	Yes	Yes <sup>16</sup>
Iowa SWVPP	Yes	Yes	Yes	Yes <sup>14</sup>
Kansas Preschool Pilot	No	No	Yes	Yes <sup>22</sup>
	No	No	Yes	Yes <sup>19</sup>
Kansas PA AR		Yes		No <sup>15</sup>
Kentucky	Yes	Yes NA	Yes NA	
Louisiana 8(g)				NA NA
Louisiana LA 4	Yes	Yes	Yes	Yes <sup>10</sup>
Louisiana NSECD	Yes	No	Yes	Yes <sup>9</sup>
Maine	No	No	Yes	Yes <sup>11</sup>
Maryland	No	No	No	Yes <sup>18</sup>
Massachusetts UPK	No	No	No	Yes <sup>11</sup>
Massachusetts Chapter 70	NA	NA	NA	NA
Michigan	Yes	No	Yes	Yes <sup>19</sup>
Minnesota HdSt	Yes	Yes	Yes	Yes <sup>17</sup>
Minnesota VPK/SRP	Yes	No	Yes	Yes <sup>17</sup>
Mississippi	No	No	Yes	Yes <sup>11</sup>
Missouri PP	No	No	No	Yes <sup>14</sup>
Missouri Pre-K FF	NA	NA	NA	NA
Montana	NA	NA	NA	NA
Nebraska	No	No	No	Yes <sup>11</sup>
Nevada	No	No	No	No
New Jersey Abbott	Yes	Yes	Yes	Yes <sup>13</sup>
New Jersey ECPA	Yes	Yes	Yes	Yes <sup>14</sup>
New Jersey ELLI	Yes	Yes	Yes	Yes <sup>15</sup>
New Mexico	No <sup>12</sup>	No	Yes	Yes <sup>13</sup>
New York	Yes	Yes	Yes	Yes <sup>12</sup>
North Carolina	Yes	Yes	Yes	Yes <sup>13</sup>
North Dakota	No	No	No	No
Ohio	Yes	Yes	Yes	Yes <sup>12</sup>
Oklahoma	No	No	Yes	No
Oregon Pre-K	Yes	Yes	Yes	Yes <sup>9</sup>
Oregon Preschool Promise	No	Yes	Yes	Yes <sup>14</sup>
Pennsylvania RTL	NA	NA	NA	NA
Pennsylvania HSSAP	Yes	Yes	Yes	Yes <sup>10</sup>
Pennsylvania K4 & SBPK	NA	NA	NA	NA
Pennsylvania PKC	Yes	No	Yes	Yes <sup>14</sup>
Rhode Island	Yes	Yes	Yes	Yes <sup>11</sup>
South Carolina	No	No	Yes	Yes <sup>19</sup>
Tennessee	No	No	No	Yes <sup>13</sup>
	NA	NA	NA	NA
Texas	No	No	No	Yes <sup>14</sup>
Vermont	Yes			Yes <sup>14</sup> Yes <sup>17</sup>
Virginia		No	Yes	Yes" Yes <sup>16</sup>
Washington	Yes	Yes	Yes	
West Virginia	Yes <sup>11</sup>	No	No	Yes <sup>12</sup>
Wisconsin 4K	NA	NA	NA	NA
Wisconsin HdSt	Yes	Yes	Yes	Yes <sup>7</sup>
Guam	No	No	No	No

STATE	Parent conferences and/or home visits	SUPPORT SERVICES REQUIRED FOR ALL PROGRAMS Locally determined	Other comprehensive
	Yes	comprehensive services Yes	services are required Yes <sup>19</sup>
Alabama Alaska	NA	NA	NA
Arizona	Yes <sup>20</sup>	No	No
Arkansas	Yes	Yes	No
California CSPP	Yes	Yes	Yes
California TK	Yes	No	No
Colorado	No	Yes	No
Connecticut CDCC	No	No	No
Connecticut SR	Yes	Yes	No
Connecticut Smart Start	NA	NA	NA
Delaware	Yes	Yes	No
District of Columbia	Yes	Yes	No
Florida	NA	NA	NA
Georgia	Yes	Yes	Yes <sup>15</sup>
Hawaii	Yes <sup>12</sup>	No	No
Illinois	Yes	Yes	No
Iowa Shared Visions	Yes	Yes	No
Iowa SWVPP	Yes	Yes	No
Kansas Preschool Pilot	No	No	No
Kansas PA AR	No	No	No
Kentucky	Yes <sup>16</sup>	No	Yes <sup>16</sup>
Louisiana 8(g)	NA	NA	NA
Louisiana LA 4	Yes	Yes	No
Louisiana NSECD	Yes	Yes	No
Maine	Yes <sup>10</sup>	Yes	No
Maryland	No	No	No
Massachusetts UPK	Yes	No	No
Massachusetts Chapter 70	NA	NA	NA
Michigan	Yes <sup>18</sup>	No	No
Minnesota HdSt	Yes	Yes	Yes
Minnesota VPK/SRP	Yes	Yes	Yes
Mississippi	Yes	Yes	No
Missouri PP	Yes	No	No
Missouri Pre-K FF	NA	NA NA	NA NA
Montana	NA Yes <sup>10</sup>	Yes	No
Nebraska Nevada	No	Yes	No
New Jersey Abbott	Yes	No	Yes
New Jersey ECPA	Yes	No	Yes
New Jersey ELLI	Yes	Yes	No
New Mexico	Yes <sup>11</sup>	Yes	No
New York	Yes	Yes	Yes
North Carolina	Yes	No	No
North Dakota	No	No	No
Ohio	Yes	No	No
Oklahoma	Yes	Yes	No
Oregon Pre-K	Yes	No	Yes
Oregon Preschool Promise	Yes <sup>14</sup>	Yes	No
Pennsylvania RTL	NA	NA	NA
Pennsylvania HSSAP	Yes	No	No
Pennsylvania K4 & SBPK	NA	NA	NA
Pennsylvania PKC	Yes	Yes	No
Rhode Island	Yes	No	No
South Carolina	Yes	Yes	No
Tennessee	Yes	No	No <sup>14</sup>
Texas	NA	NA	NA
Vermont	Yes	No	No
Virginia	Yes <sup>16</sup>	Yes	Yes
Washington	Yes <sup>15</sup>	No	No
West Virginia	Yes <sup>10</sup>	No	No
Wisconsin 4K	NA	NA	NA
Wisconsin HdSt	Yes	Yes	Yes
Guam	Yes	No	No

STATE	The state has policies to regulate services for preschool DLLs	The state has policies/guidance requiring daily gross motor/physical activity/outdoor time
Alabama	Yes <sup>20</sup>	Yes: 1 hour <sup>21</sup>
Alaska	No	No
Arizona	No	Yes: 1 hour (full-day); Varies (part-day) <sup>22</sup>
Arkansas	No <sup>15</sup>	Yes: 30 minutes physical activity and 1 hour outdoor play <sup>16</sup>
California CSPP	Yes <sup>21</sup>	Yes: Number of hours per day not specified <sup>22</sup>
California TK	Yes <sup>14</sup>	No
Colorado	Yes <sup>19</sup>	Yes: 1 hour (full-day); 30 minutes (half-day) <sup>20</sup>
Connecticut CDCC	No <sup>11</sup>	Yes: Number of hours per day not specified <sup>12</sup>
Connecticut SR	No <sup>15</sup>	Yes: Number of hours per day not specified <sup>16</sup>
Connecticut Smart Start	No <sup>11</sup>	Yes: Number of hours per day not specified <sup>12</sup>
Delaware	Yes <sup>11</sup>	Yes: Number of hours per day not specified
District of Columbia	Yes <sup>13</sup>	Yes: 30 minutes (DCPS); 45 minutes (CBO); Determined locally (PCS)
Florida	No	Yes: Varies by length of program <sup>13</sup>
Georgia	Yes <sup>16</sup>	Yes: Per program licensing regulations <sup>17</sup>
Hawaii	Yes <sup>13</sup>	Yes: 30-45 minutes <sup>14</sup>
Illinois	Yes <sup>14</sup>	Yes: 60 (full-day) minutes; 30 minutes (half-day)
Iowa Shared Visions	Yes <sup>17</sup>	Yes: Per preschool program standards, locally adopted curriculum, & NAEYC standards <sup>18</sup>
Iowa SWVPP	Yes <sup>15</sup>	Yes: Per preschool program standards and locally adopted curriculum <sup>1</sup>
Kansas Preschool Pilot	Yes <sup>23</sup>	Yes: 30 minutes <sup>24</sup>
Kansas PA AR	Yes <sup>20</sup>	Yes: 30 minutes <sup>21</sup>
Kentucky	No	Yes: Number of hours per day not specified <sup>17</sup>
Louisiana 8(g)	No	No
Louisiana LA 4	No	No
Louisiana NSECD	No	No
Maine	Yes	Yes: Locally determined based on the length of the program day
Maryland	No <sup>19</sup>	No <sup>20</sup>
Massachusetts UPK	Yes <sup>12</sup>	Yes: 60 minutes (full-day) <sup>13</sup>
Massachusetts Chapter 70	Yes <sup>10</sup>	Yes: Number of hours per day not specified <sup>11</sup>
Vichigan	Yes <sup>20</sup>	Yes: 30 minutes <sup>21</sup>
Minnesota HdSt	Yes <sup>18</sup>	Yes: Number of hours per day not specified <sup>19</sup>
Minnesota VPK/SRP	Yes <sup>18</sup>	Yes: Number of hours per day not specified, but must be included in daily program
Mississippi	No	Yes: 40 minutes (full-day); 30 minutes (part-day)
Missouri PP	No	Yes: 1 hour (full-day) <sup>15</sup>
Missouri Pre-K FF	No	No
Montana	No	Yes: Number of hours per day not specified
Nebraska	Yes <sup>12</sup>	Yes: Number of hours per day not specified <sup>13</sup>
Nevada	Yes <sup>24</sup>	No
New Jersey Abbott	Yes <sup>14</sup>	No <sup>15</sup>
New Jersey ECPA	Yes <sup>15</sup>	No <sup>16</sup>
New Jersey ELLI	Yes <sup>16</sup>	No <sup>17</sup>
	Yes <sup>14</sup>	
New York		Yes: 30 minutes (part-day); 1 hour (school- or extended-day)
	Yes <sup>13</sup>	Yes: Number of hours per day not specified <sup>14</sup>
North Carolina	Yes <sup>14</sup>	Yes: 45 minutes <sup>15</sup>
North Dakota	No	No
Ohio	Yes <sup>13</sup>	Yes: Number of hours per day not specified
Oklahoma	Yes <sup>15</sup>	No <sup>16</sup>
Oregon Pre-K	Yes <sup>10</sup>	Yes: Number of hours per day not specified <sup>11</sup>
Oregon Preschool Promise	Yes <sup>15</sup>	No <sup>16</sup>
Pennsylvania RTL	Yes <sup>3</sup>	No
Pennsylvania HSSAP	No	No
Pennsylvania K4 & SBPK	Yes <sup>4</sup>	No
Pennsylvania PKC	No	No <sup>15</sup>
Rhode Island	No	Yes: 1 hour <sup>12</sup>
South Carolina	Yes <sup>20</sup>	Yes: 20 minutes (public); 60 minutes (nonpublic)
Tennessee	Yes <sup>15</sup>	Yes: 1 hour
Texas	Yes	Yes: 30 minutes of moderate to vigorous daily physical activity
Vermont	No <sup>15</sup>	Yes: 60 minutes <sup>16</sup>
Virginia	No <sup>18</sup>	No
	Yes <sup>17</sup>	Yes: Number of hours per day not specified <sup>18</sup>
Washington	100	
	Yes <sup>13</sup>	Yes: 1 hour <sup>14</sup>
Washington West Virginia Wisconsin 4K		Yes: 1 hour <sup>14</sup> Yes: Number of hours per day not specified <sup>15</sup>
West Virginia	Yes <sup>13</sup>	

STATE	The state has policies that allow or require programs to provide transportation for preschoolers
Alabama	Yes, transportation services are allowed within state policy <sup>22</sup>
Alaska	Determined locally
Arizona	Yes, transportation services are allowed within state policy <sup>23</sup>
urkansas	Yes, transportation services are allowed within state policy <sup>17</sup>
California CSPP	Yes, transportation services are allowed within state policy
California TK	Yes, transportation services are allowed within state policy
Colorado	Yes, transportation services are allowed within state policy <sup>21</sup>
Connecticut CDCC	No
Connecticut SR	No
Connecticut Smart Start	No
	Yes, transportation services are allowed within state policy
District of Columbia	Yes, other <sup>14</sup>
ilorida	Yes, transportation services are allowed within state policy
Beorgia	Yes, transportation services are allowed within state policy <sup>18</sup>
ławaii	No Vez trazen etation izan ellevezh e ser anditure vezdentka Eseko Childhand Dhah erret
linois owa Shared Visions	Yes, transportation is an allowable expenditure under the Early Childhood Block grant
	Yes, transportation services are allowed within state policy <sup>19</sup>
ansas Preschool Pilot	Yes, transportation services are allowed within state policy <sup>17</sup> Yes, transportation services are allowed within state policy <sup>25</sup>
ansas Preschool Pilot	
	Yes, transportation services are allowed within state policy <sup>22</sup>
Centucky	Yes, transportation services are allowed within state policy <sup>18</sup>
ouisiana 8(g) ouisiana LA 4	No Determined lecally11
ouisiana LA 4 ouisiana NSECD	Determined locally <sup>11</sup>
1aine	Yes, transportation services are allowed within state policy <sup>12</sup>
1aryland	Yes, transportation services are allowed within state policy <sup>21</sup>
Iassachusetts UPK	Yes, other <sup>14</sup>
lassachusetts Chapter 70	No <sup>12</sup>
Aichigan	Yes, transportation services are allowed within state policy <sup>22</sup>
Ainnesota HdSt	Yes, other <sup>20</sup>
Ainnesota VPK/SRP	Yes, transportation services are required by state policy <sup>19</sup>
Aississippi	Yes, transportation services are allowed within state policy <sup>12</sup>
Aissouri PP	Yes, transportation services are allowed within state policy
Aissouri Pre-K FF	Yes, transportation services are allowed within state policy <sup>3</sup>
/lontana	No
lebraska	Yes, transportation services are allowed within state policy
Vevada	No
Jew Jersey Abbott	Yes, transportation services are allowed within state policy
New Jersey ECPA	Yes, transportation services are allowed within state policy
lew Jersey ELLI	Yes, transportation services are allowed within state policy
Jew Mexico	Yes, transportation services are allowed within state policy
lew York	Yes, transportation services are allowed within state policy <sup>15</sup>
Iorth Carolina	Yes, transportation services are allowed within state policy
Jorth Dakota	No Vac. transportation convices are allowed within state policy
Dhio Dulah ama	Yes, transportation services are allowed within state policy
Dklahoma Dregon Pre-K	Yes, transportation services are allowed within state policy <sup>17</sup>
0	Yes, transportation services are allowed within state policy <sup>12</sup>
Dregon Preschool Promise	Yes, transportation services are allowed within state policy
Pennsylvania RTL	Yes, transportation services are allowed within state policy
Pennsylvania HSSAP	Yes, transportation services are allowed within state policy
Pennsylvania K4 & SBPK	Yes, transportation services are allowed within state policy
ennsylvania PKC	Yes, transportation services are allowed within state policy
hode Island	
outh Carolina	Determined locally <sup>21</sup>
ennessee	Yes, transportation services are allowed within state policy
exas	Yes, transportation services are allowed within state policy <sup>10</sup>
/ermont	Yes, transportation services are required by state policy
/irginia	Yes, transportation services are required by state policy
Vashington	Yes, transportation services are allowed within state policy <sup>19</sup>
Vest Virginia	Yes, transportation services are allowed within state policy <sup>15</sup>
Visconsin 4K	Yes, other <sup>16</sup>
Visconsin HdSt	No
Guam	Yes, transportation services are required by state policy

### EARLY LEARNING & DEVELOPMENT STANDARDS

	EARLI LEARNING & DEVELOPMENT STANDARDS
STATE	Title of state's ELDS document
Alabama	Alabama Developmental Standards for Preschool Children
Alaska	Alaska Early Learning Guidelines
Arizona	Arizona Early Learning Standards, Infant Toddler Developmental Guidelines
Arkansas	Arkansas Child Development and Early Learning Standards: Birth through 60 Months
California CSPP	California Preschool Learning Foundations
California TK	California Preschool Learning Foundations
Colorado	Colorado Early Learning and Development Guidelines
Connecticut CDCC	Connecticut Early Learning and Development Standards
Connecticut SR	Connecticut Early Learning and Development Standards
Connecticut Smart Start	Connecticut Early Learning and Development Standards
Delaware	Delaware Early Learning Foundations
District of Columbia	District of Columbia Early Learning Standards
Florida	Florida Early Learning and Developmental Standards: 4 Years Old to Kindergarten (2017)
Georgia	Georgia Early Learning and Development Standards
Hawaii	Hawaii Early Learning and Development Standards
Illinois	Illinois Early Learning and Development Standards
Iowa Shared Visions	Iowa Early Learning Standards - 3rd Edition
Iowa SWVPP	Iowa Early Learning Standards - 3rd Edition
Kansas Preschool Pilot	Kansas Early Learning Standards
Kansas PA AR	Kansas Early Learning Standards
Kentucky	Kentucky Early Childhood Standards
Louisiana 8(g)	Louisiana's Birth to Five Early Learning and Development Standards
Louisiana 8(g)	Louisiana's Birth to Five Early Learning and Development Standards
Louisiana NSECD	Louisiana's Birth to Five Early Learning and Development Standards
Maine	Maine's Early Learning & Development Standards
Maryland	Supporting Every Young Learner: Maryland's Guide to Early Childhood Pedagogy
	Guidelines of Preschool Learning Experiences; Early English Language Learner Standards: Massachusetts Guidelines;
Massachusetts UPK	Pre-K Science and Technology/Engineering Standards; and Pre-School and Kindergarten Standards in the
	Domains of Social-Emotional Development and Approaches to Play and Learning
Massachusetts Chapter 70	Massachusetts Curriculum Frameworks
Michigan	Early Childhood Standards of Quality for Prekindergarten
Minnesota HdSt	Early Childhood Indicators of Progress: Minnesota's Early Learning Standards
Minnesota VPK/SRP	Early Childhood Indicators of Progress: Minnesota's Early Learning Standards
Mississippi	Early Learning Standards for Classrooms Serving Infants through Four-Year-Old Children
Missouri PP	Missouri Early Learning Goals
Missouri Pre-K FF	Missouri Early Learning Goals
Montana	Montana Early Learning Standards
Nebraska	Early Learning Guidelines: Nebraska's Birth to Five Learning and Development Standards
Nevada	Nevada Pre-Kindergarten Standards
New Jersey Abbott	New Jersey Preschool Teaching and Learning Standards
New Jersey ECPA	New Jersey Preschool Teaching and Learning Standards
New Jersey ELLI	New Jersey Preschool Teaching and Learning Standards
New Mexico	New Mexico Early Learning Guidelines, Birth to Kindergarten
New York	NYS Prekindergaten Foundation for the Common Core
North Carolina	North Carolina Foundations for Early Learning and Development <sup>16</sup>
North Dakota	North Dakota Birth - Kindergarten Standards
Ohio	Ohio's Early Learning & Development Standards; Ohio's Early Learning Program Standards
Oklahoma	Oklahoma Academic Standards
Oregon Pre-K	Oregon Early Learning and Kindergarten Guidelines
Oregon Preschool Promise	
	Oregon Early Learning and Kingergarten Guidelines
Pennsylvania RTI	Oregon Early Learning and Kindergarten Guidelines Pennsylvania Learning Standards for Early Childhood
Pennsylvania RTL Pennsylvania HSSAP	Pennsylvania Learning Standards for Early Childhood
Pennsylvania HSSAP	Pennsylvania Learning Standards for Early Childhood Pennsylvania Learning Standards for Early Childhood
Pennsylvania HSSAP Pennsylvania K4 & SBPK	Pennsylvania Learning Standards for Early Childhood Pennsylvania Learning Standards for Early Childhood Pennsylvania Learning Standards for Early Childhood
Pennsylvania HSSAP Pennsylvania K4 & SBPK Pennsylvania PKC	Pennsylvania Learning Standards for Early Childhood Pennsylvania Learning Standards for Early Childhood Pennsylvania Learning Standards for Early Childhood Pennsylvania Learning Standards for Early Childhood
Pennsylvania HSSAP Pennsylvania K4 & SBPK Pennsylvania PKC Rhode Island	Pennsylvania Learning Standards for Early Childhood Pennsylvania Learning and Development Standards
Pennsylvania HSSAP Pennsylvania K4 & SBPK Pennsylvania PKC Rhode Island South Carolina	Pennsylvania Learning Standards for Early Childhood Pennsylvania Learning and Development Standards South Carolina Early Learning Standards (SC-ELS)
Pennsylvania HSSAP Pennsylvania K4 & SBPK Pennsylvania PKC Rhode Island South Carolina Tennessee	Pennsylvania Learning Standards for Early Childhood Pennsylvania Learning and Development Standards South Carolina Early Learning Standards (SC-ELS) Tennessee Early Learning Developmental Standards
Pennsylvania HSSAP Pennsylvania K4 & SBPK Pennsylvania PKC Rhode Island South Carolina Tennessee Texas	Pennsylvania Learning Standards for Early Childhood         Rhode Island Early Learning and Development Standards         South Carolina Early Learning Standards (SC-ELS)         Tennessee Early Learning Developmental Standards         Texas Prekindergarten Guidelines
Pennsylvania HSSAP Pennsylvania K4 & SBPK Pennsylvania PKC Rhode Island South Carolina Tennessee Texas Vermont	Pennsylvania Learning Standards for Early Childhood         Rhode Island Early Learning and Development Standards         South Carolina Early Learning Standards (SC-ELS)         Tennessee Early Learning Developmental Standards         Texas Prekindergarten Guidelines         Vermont Early Learning Standards
Pennsylvania HSSAP Pennsylvania K4 & SBPK Pennsylvania PKC Rhode Island South Carolina Tennessee Texas Vermont Virginia	Pennsylvania Learning Standards for Early Childhood Pennsylvania Learning Standards for Early Childhood Pennsylvania Learning Standards for Early Childhood Pennsylvania Learning Standards for Early Childhood Rhode Island Early Learning and Development Standards South Carolina Early Learning Standards (SC-ELS) Tennessee Early Learning Developmental Standards Texas Prekindergarten Guidelines Vermont Early Learning Standards Virginia's Foundation Blocks for Early Learning: Comprehensive Standards for Four-Year-Olds
Pennsylvania HSSAP Pennsylvania K4 & SBPK Pennsylvania PKC Rhode Island South Carolina Tennessee Texas Vermont Virginia Washington	Pennsylvania Learning Standards for Early Childhood         Rhode Island Early Learning and Development Standards         South Carolina Early Learning Standards (SC-ELS)         Tennessee Early Learning Developmental Standards         Texas Prekindergarten Guidelines         Vermont Early Learning Standards         Virginia's Foundation Blocks for Early Learning: Comprehensive Standards for Four-Year-Olds         Washington State Early Learning and Development Guidelines
Pennsylvania HSSAP Pennsylvania K4 & SBPK Pennsylvania PKC Rhode Island South Carolina Tennessee Texas Vermont Virginia Washington West Virginia	Pennsylvania Learning Standards for Early Childhood Pennsylvania Learning Standards for Early Childhood Pennsylvania Learning Standards for Early Childhood Pennsylvania Learning Standards for Early Childhood Rhode Island Early Learning and Development Standards South Carolina Early Learning Standards (SC-ELS) Tennessee Early Learning Developmental Standards Texas Prekindergarten Guidelines Vermont Early Learning Standards Virginia's Foundation Blocks for Early Learning: Comprehensive Standards for Four-Year-Olds Washington State Early Learning and Development Guidelines Early Learning Standards and Learning Criteria for West Virginia Pre-Kindergarten <sup>16</sup>
Pennsylvania HSSAP Pennsylvania K4 & SBPK Pennsylvania PKC Rhode Island South Carolina Tennessee Texas Vermont Virginia Washington West Virginia Wisconsin 4K	Pennsylvania Learning Standards for Early Childhood Pennsylvania Learning Standards for Early Childhood Pennsylvania Learning Standards for Early Childhood Pennsylvania Learning Standards for Early Childhood Rhode Island Early Learning and Development Standards South Carolina Early Learning Standards (SC-ELS) Tennessee Early Learning Developmental Standards Texas Prekindergarten Guidelines Vermont Early Learning Standards Virginia's Foundation Blocks for Early Learning Standards Washington State Early Learning and Development Guidelines Early Learning Standards for Four-Year-Olds Washington State Early Learning and Development Guidelines Early Learning Standards and Learning Criteria for West Virginia Pre-Kindergarten <sup>16</sup> Wisconsin Model Early Learning Standards
Pennsylvania HSSAP Pennsylvania K4 & SBPK Pennsylvania PKC Rhode Island South Carolina Tennessee Texas Vermont Virginia Washington West Virginia	Pennsylvania Learning Standards for Early Childhood Pennsylvania Learning Standards for Early Childhood Pennsylvania Learning Standards for Early Childhood Pennsylvania Learning Standards for Early Childhood Rhode Island Early Learning and Development Standards South Carolina Early Learning Standards (SC-ELS) Tennessee Early Learning Developmental Standards Texas Prekindergarten Guidelines Vermont Early Learning Standards Virginia's Foundation Blocks for Early Learning: Comprehensive Standards for Four-Year-Olds Washington State Early Learning and Development Guidelines Early Learning Standards and Learning Criteria for West Virginia Pre-Kindergarten <sup>16</sup>

### EARLY LEARNING & DEVELOPMENT STANDARDS

STATE	Web address of state's ELDS document
Alabama	http://children.alabama.gov/wp-content/uploads/sites/4/2017/03/2013_Developmental_Standards_with_missing_pages.pdf
Alaska	https://www.bestbeginningsalaska.org/what-we-do/building-strong-families/alaska-early-learning-guidelines/
Arizona	https://cms.azed.gov/home/GetDocumentFile?id=5acd475b3217e1183c539fa5
Arkansas	http://dese.ade.arkansas.gov/public/userfiles/Learning_Services/ABC/AR_Early_Learning_Standards_2016.pdf
California CSPP	https://www.cde.ca.gov/sp/cd/re/psfoundations.asp
California TK	https://www.cde.ca.gov/sp/cd/re/psfoundations.asp
Colorado	https://earlylearningco.org/ and https://earlylearningco.org/pdf/ELDG_Guidelines_English.pdf
Connecticut CDCC	www.ct.gov/oec/elds
Connecticut SR	www.ct.gov/oec/elds
Connecticut Smart Start	www.ct.gov/oec/elds
Delaware	https://dieecpd.org/static/uploads/files/elfpreschool9-10.pdf
District of Columbia	https://osse.dc.gov/sites/default/files/dc/sites/osse/publication/attachments/2019%20District%20of%20Columbia%20Early%20Learning%20 Standards.pdf
Florida	http://flbt5.floridaearlylearning.com/
Georgia	gelds.decal.ga.gov
Hawaii	https://earlylearning.hawaii.gov/wp-content/uploads/2014/02/HELDS-continuum-2014.04.01.pdf
Illinois	https://www.isbe.net/Documents/early_learning_standards.pdf
Iowa Shared Visions	https://educateiowa.gov/documents/early-childhood-standards/2019/01/iowa-early-learning-standards-3rd-edition
Iowa SWVPP	https://educateiowa.gov/documents/early-childhood-standards/2019/01/iowa-early-learning-standards-3rd-edition
Kansas Preschool Pilot	https://www.ksde.org/Portals/0/Early%20Childhood/KsEarlyLearningStandards.pdf
Kansas PA AR	https://www.ksde.org/Portals/0/Early%20Childhood/KsEarlyLearningStandards.pdf
Kentucky	https://kidsnow.ky.gov/families/readiness/Documents/early-childhood-standards.pdf
Louisiana 8(g)	https://www.louisianabelieves.com/docs/default-source/academic-standards/early-childhoodbirth-to-five-standards.pdf?sfvrsn=6
Louisiana LA 4	https://www.louisianabelieves.com/docs/default-source/academic-standards/early-childhoodbirth-to-five-standards.pdf?sfvrsn=6
Louisiana NSECD	https://www.louisianabelieves.com/docs/default-source/academic-standards/early-childhoodbirth-to-five-standards.pdf?sfvrsn=6
Maine	https://www.maine.gov/doe/sites/maine.gov.doe/files/inline-files/MELDS_Re-Print_1.pdf
Maryland	https://earlychildhood.marylandpublicschools.org/system/files/filedepot/4/msde-pedagogy-reportappendix_2016.pdf
Massachusetts UPK	https://www.mass.gov/eec-learning-standards-and-curriculum-guidelines
Massachusetts Chapter 70	http://www.doe.mass.edu/frameworks/current.html
Michigan	https://www.michigan.gov/documents/mde/ECSQ_OK_Approved_422339_7.pdf
Minnesota HdSt	https://education.mn.gov/MDE/dse/early/highqualel/ind/
Minnesota VPK/SRP	https://education.mn.gov/MDE/dse/early/highqualel/ind/
Mississippi	www.mdek12.org/ec
Missouri PP	https://dese.mo.gov/early-extended-learning/early-learning/missouri-early-learning-goals
Missouri Pre-K FF	https://dese.mo.gov/early-extended-learning/early-learning/missouri-early-learning-goals
Montana	http://www.mtecp.org/pdfs/Montana%20Early%20Learning%20Standards.pdf
Nebraska	https://cdn.education.ne.gov/wp-content/uploads/2018/06/ELG-PDF.pdf
Nevada	http://www.nevadaregistry.org/department-of-education-office-of-early-learning-and-development/pre-k-standards.html
New Jersey Abbott	https://www.nj.gov/education/ece/guide/standards.pdf
New Jersey ECPA	https://www.nj.gov/education/ece/guide/standards.pdf
New Jersey ELLI	https://www.nj.gov/education/ece/guide/standards.pdf
New Mexico	https://webnew.ped.state.nm.us/wp-content/uploads/2019/09/New-Mexico-Early-Learning-Guidelines-Revised-June-2019.pdf
New York	http://www.p12.nysed.gov/earlylearning/standards/documents/PrekindergartenFoundationfortheCommonCore.pdf
North Carolina	https://ncchildcare.ncdhhs.gov/Portals/0/documents/pdf/N/NC_Foundations.pdf?ver=2017-05-16-105950-953
North Dakota	https://www.nd.gov/dpi/sites/www/files/documents/Academic%20Support/EL2018.pdf
Ohio	http://education.ohio.gov/Topics/Early-Learning/Early-Learning-Content-Standards and http://earlychildhoodohio.org/sutq.php
Oklahoma	https://sde.ok.gov/oklahoma-academic-standards and http://www.okdhs.org/services/cc/Pages/ELGCore.aspx
Oregon Pre-K	https://www.oregon.gov/ode/students-and-family/FullDayK/Pages/Early-Learning-and-Kindergarten-Guidelines.aspx
Oregon Preschool Promise	https://www.oregon.gov/ode/students-and-family/FullDayK/Pages/Early-Learning-and-Kindergarten-Guidelines.aspx
Pennsylvania RTL	https://www.education.pa.gov/Early%20Learning/Early%20Learning%20Standards/Pages/Infant-Toddler-Pre-K-Learning-Standards.aspx
Pennsylvania HSSAP	https://www.education.pa.gov/Early%20Learning/Early%20Learning%20Standards/Pages/Infant-Toddler-Pre-K-Learning-Standards.aspx
Pennsylvania K4 & SBPK	https://www.education.pa.gov/Early%20Learning/Early%20Learning%20Standards/Pages/Infant-Toddler-Pre-K-Learning-Standards.aspx
Pennsylvania PKC Rhode Island	https://www.education.pa.gov/Early%20Learning/Early%20Learning%20Standards/Pages/Infant-Toddler-Pre-K-Learning-Standards.aspx www.rields.com
South Carolina	https://ed.sc.gov/scdoe/assets/File/instruction/early-learning-literacy/South%20Carolina%20Early%20Learning%20Standards%202017_ Accessible%20Version.pdf
Tennessee	https://www.tn.gov/education/instruction/academic-standards/early-learning-development-standards.html
Texas	https://tea.texas.gov/Academics/Early_Childhood_Education/Texas_Prekindergarten_Guidelines
Vermont	https://tea.texas.gov/Academics/Lany_Cimanood_Loudation/recas_nexindergarten_Ouldemies
Virginia	http://www.doe.virginia.gov/early-childhood/preschool/vpi/index.shtml
Washington	https://www.doe.virginia.gov/sairy-cinicitodu/piescitodi/vpi/index.sittini
Washington West Virginia	http://wvde.state.wv.us/policies/ or http://wvde.state.wv.us/policies/policy.php?p=2520.15 (PDF) <sup>17</sup>
Wisconsin 4K	http://wde.state.wv.us/policies/ of http://wde.state.wv.us/policies/policy.php?p=2320.15 (FDP) https://dpi.wi.gov/sites/default/files/imce/early-childhood/wmels_5theditionfinal.pdf
Wisconsin HdSt	https://dpi.wi.gov/sites/default/files/imce/early-childhood/wineis_5theditionfinal.pdf
Guam	https://www.guamcedders.org/publications-products/#ecspecialpubAnchor
Gaum	https://www.gutincedueis.org/publications-products/#etspecialpubAnchor

## EARLY LEARNING & DEVELOPMENT STANDARDS

	EARLY LEARNING & DEVELOPMENT STANDARDS
STATE	Year state's ELDS was revised
Alabama	Currently under revision <sup>23</sup>
Alaska	Currently under revision <sup>12</sup>
Arizona	Arizona Early Learning Standards: May 2018; Infant Toddler Developmental Guidelines: Currently under revision
Arkansas	2016
California CSPP	2015
California TK	2015
Colorado	Currently under revision <sup>22</sup>
Connecticut CDCC	2013
Connecticut SR	2013
Connecticut Smart Start	2013
Delaware	2010
District of Columbia	2019
Florida	2017
Georgia	2018-2019
Hawaii	Currently under revision
Illinois	2013
Iowa Shared Visions	2018
Iowa SWVPP	2018
Kansas Preschool Pilot	2013
Kansas PA AR	2013
Kentucky	2013, Currently under revision <sup>19</sup>
Louisiana 8(g)	2013, Currently under revision
Louisiana 6(g)	2013
Louisiana NSECD	2013
	2013
Maine	2014 2015
Maryland Massachusetts UPK	Varies: Each content area has been revised at different times
	Varies: Each content area has been revised at different times Varies: Each content area has been revised at different times
Massachusetts Chapter 70	
Michigan	2013
Minnesota HdSt	2017
Minnesota VPK/SRP	2017
Mississippi	2018
Missouri PP	Currently under revision
Missouri Pre-K FF	Currently under revision
Montana	2014, Scheduled to be revised
Nebraska	2018 2010
Nevada	2010
New Jersey Abbott	
New Jersey ECPA	2014
New Jersey ELLI	2014
New Mexico	Preschool section: 2018
New York	2011
North Carolina	2013
North Dakota	2018
Ohio	2011 (ELDS); 2009 (ELPS)
Oklahoma	2016
Oregon Pre-K	2016
Oregon Preschool Promise	2016
Pennsylvania RTL	2014
Pennsylvania HSSAP	2014
Pennsylvania K4 & SBPK	2014
Pennsylvania PKC	2014
Rhode Island	2013
South Carolina	2017
Tennessee	2018
Texas	2015
Vermont	2015
Virginia	Currently under revision <sup>19</sup>
Washington	2012
West Virginia	2015, 2017 (effective Fall 2019) <sup>17</sup>
Wisconsin 4K	2017
Wisconsin HdSt	2015, Currently under revision
Guam	2015

	EARLY LEARNING & DEVELOPMENT STANDARDS				
	DOMAINS ADDRESSED IN THE STATE'S E				
STATE	Physical and motor	Social and emotional	Approaches toward	Language	Cognitive development
	development	development	learning	development	and general knowledge
Alabama	Yes	Yes	Yes	Yes	Yes
Alaska	Yes	Yes	Yes	Yes	Yes
Arizona	Yes	Yes	Yes	Yes	Yes
Arkansas	Yes <sup>18</sup>	Yes <sup>18</sup>	Yes <sup>18</sup>	Yes <sup>18</sup>	Yes <sup>18</sup>
California CSPP	Yes	Yes	Yes	Yes	Yes
California TK	Yes	Yes	Yes	Yes	Yes
Colorado	Yes	Yes	Yes	Yes	Yes
Connecticut CDCC	Yes	Yes	Yes	Yes	Yes
Connecticut SR	Yes	Yes	Yes	Yes	Yes
Connecticut Smart Start	Yes	Yes	Yes	Yes	Yes
Delaware	Yes	Yes	Yes	Yes	Yes
District of Columbia	Yes	Yes	Yes	Yes	Yes
Florida	Yes	Yes	Yes	Yes	Yes
Georgia	Yes	Yes	Yes	Yes	Yes
Hawaii	Yes	Yes	Yes	Yes	Yes
Illinois	Yes	Yes	Yes	Yes	Yes
Iowa Shared Visions	Yes	Yes	Yes	Yes	Yes
Iowa SWVPP	Yes	Yes	Yes	Yes	Yes
Kansas Preschool Pilot	Yes	Yes	Yes	Yes	Yes
Kansas PA AR	Yes	Yes	Yes	Yes	Yes
Kentucky	Yes	Yes	Yes	Yes	Yes
Louisiana 8(g)	Yes	Yes	Yes	Yes	Yes
Louisiana LA 4	Yes	Yes	Yes	Yes	Yes
Louisiana NSECD	Yes	Yes	Yes	Yes	Yes
Maine	Yes	Yes	Yes	Yes	Yes
Maryland	Yes	Yes	Yes	Yes	Yes
Massachusetts UPK	Yes	Yes	Yes	Yes	Yes
Massachusetts Chapter 70	Yes	Yes	Yes	Yes	Yes
Michigan	Yes	Yes	Yes	Yes	Yes
Minnesota HdSt	Yes	Yes	Yes	Yes	Yes
Minnesota VPK/SRP	Yes	Yes	Yes	Yes	Yes
Mississippi	Yes <sup>13</sup>	Yes <sup>13</sup>	Yes <sup>13</sup>	Yes <sup>13</sup>	Yes <sup>13</sup>
Missouri PP	Yes	Yes	Yes	Yes	Yes
Missouri Pre-K FF	Yes	Yes	Yes	Yes	Yes
Montana	Yes	Yes	Yes	Yes	Yes
Nebraska	Yes	Yes	Yes	Yes	Yes
Nevada	Yes	Yes	Yes	Yes	Yes
New Jersey Abbott	Yes	Yes	Yes	Yes	Yes
New Jersey ECPA	Yes	Yes	Yes	Yes	Yes
New Jersey ELLI	Yes	Yes	Yes	Yes	Yes
New Mexico	Yes	Yes	Yes	Yes	Yes
New York	Yes	Yes	Yes	Yes	Yes
North Carolina	Yes	Yes	Yes	Yes	Yes
North Dakota	Yes	Yes	Yes	Yes	Yes
Ohio	Yes	Yes	Yes	Yes	Yes
Oklahoma	Yes	Yes	Yes	Yes	Yes
Oregon Pre-K	Yes <sup>13</sup>	Yes	Yes	Yes	Yes
Oregon Preschool Promise	Yes <sup>17</sup>	Yes	Yes	Yes	Yes
Pennsylvania RTL	Yes	Yes	Yes	Yes	Yes
Pennsylvania HSSAP	Yes	Yes	Yes	Yes	Yes
	Yes	Yes	Yes	Yes	Yes
Pennsylvania K4 & SBPK Pennsylvania PKC	Yes	Yes	Yes	Yes	Yes
	Yes		Yes	Yes	Yes
Rhode Island	Yes	Yes	Yes	Yes	Yes
South Carolina	Yes	Yes	Yes	Yes	Yes
Tennessee					
Texas	Yes	Yes	Yes <sup>11</sup>	Yes	Yes
Vermont	Yes	Yes	Yes	Yes	Yes
Virginia	Yes	Yes	Yes	Yes	Yes
Washington	Yes	Yes	Yes	Yes	Yes
West Virginia	Yes	Yes	Yes	Yes	Yes
Wisconsin 4K	Yes	Yes	Yes	Yes	Yes
Wisconsin HdSt	Yes	Yes	Yes	Yes	Yes
Guam	Yes	Yes	Yes	Yes	Yes

STATE	ELDS (or Guidance) contains content related to serving DLLs or cultural awareness
Alabama	Yes
Alaska	Yes
Arizona	Yes
Arkansas	Yes
California CSPP	Yes <sup>23</sup>
California TK	Yes <sup>14</sup>
Colorado	Yes
Connecticut CDCC	Yes
Connecticut SR	Yes
Connecticut Smart Start	Yes
Delaware	Yes
District of Columbia	Yes
Florida	Yes
	Yes <sup>19</sup>
Georgia	Yes
Hawaii	
Illinois	Yes
Iowa Shared Visions	Yes
Iowa SWVPP	Yes
Kansas Preschool Pilot	Yes
Kansas PA AR	Yes
Kentucky	Yes
Louisiana 8(g)	Yes
Louisiana LA 4	Yes
Louisiana NSECD	Yes
Maine	Yes
Maryland	Yes
Massachusetts UPK	Yes
Massachusetts Chapter 70	Yes
Michigan	Yes
Minnesota HdSt	Yes
Minnesota VPK/SRP	Yes
Mississippi	Yes
Missouri PP	Yes
Missouri Pre-K FF	Yes
Montana	Yes
Nebraska	Yes
Nevada	Yes
New Jersey Abbott	Yes
New Jersey ECPA	Yes
New Jersey ELLI	Yes
New Mexico	Yes <sup>14</sup>
New York	Yes
North Carolina	Yes
North Dakota	Yes
Ohio	Yes
Oklahoma	Yes
Oregon Pre-K	Yes
Oregon Preschool Promise	Yes
Pennsylvania RTL	Yes <sup>4</sup>
Pennsylvania HSSAP	Yes <sup>11</sup>
Pennsylvania K4 & SBPK	Yes <sup>5</sup>
Pennsylvania PKC	Yes <sup>16</sup>
Rhode Island	Yes
South Carolina	Yes
Tennessee	Yes
Texas	Yes
Vermont	Yes
Virginia	Yes
Washington	Yes
West Virginia	Yes <sup>16</sup>
Wisconsin 4K	Yes
Wisconsin HdSt	Yes Yes <sup>12</sup>
Guam	Yes

ALIGNMENT OF ELDS WITH OTHER STATE STANDARDS

		ALIGNMENT OF ELDS WITH ( State developed/adopted		
STATE	State K-3 standards	college and career ready standards for the early grades	State infant and toddler standards	Head Start standards
Alabama	Yes <sup>24</sup>	Yes	Yes	Yes <sup>24</sup>
Alaska	Alignment is in Progress	Alignment is in Progress	Included in ELDS	No
Arizona	Yes	Yes	Yes	Yes
Arkansas	Yes	Yes	Yes	Yes
California CSPP	Yes	Yes	Yes	Yes
California TK	Yes	Yes	Yes	Yes
Colorado	Yes	Yes	Yes	Yes
Connecticut CDCC	Yes	Yes	Yes <sup>13</sup>	Yes
Connecticut SR	Yes	Yes	Yes <sup>17</sup>	Yes
Connecticut Smart Start	Yes	Yes	Yes <sup>13</sup>	Yes
Delaware	Yes	Yes	Yes	Yes
District of Columbia	Yes	Yes	Yes <sup>15</sup>	Yes
Florida	Yes <sup>14</sup>	Yes	Yes	Yes
Georgia	Yes	Yes	Yes	Yes
Hawaii	Yes	Yes <sup>15</sup>	Yes	No
Illinois	Yes	Yes	Yes	Yes
Iowa Shared Visions	Yes	Yes	Yes	Yes
Iowa SWVPP	Yes	Yes	Yes	Yes
Kansas Preschool Pilot	Yes	Yes	Yes	No
Kansas PA AR	Yes	Yes	Yes	No
Kentucky	Alignment is in Progress <sup>20</sup>	Yes	Yes	Alignment is in Progress <sup>20</sup>
Louisiana 8(g)	Yes	Yes	Yes	No
Louisiana LA 4	Yes	Yes	Yes	Unknown
Louisiana NSECD	Yes	Yes	Yes	Unknown
Maine	Yes	Yes	Yes	Yes
Maryland	Yes <sup>22</sup>	Yes <sup>22</sup>	Yes	Yes
	Yes	Alignment is in Progress	Yes	Yes
Massachusetts UPK	Yes	Yes	Yes	No
Massachusetts Chapter 70	Yes	Yes	Yes	Yes
Michigan				
Minnesota HdSt	Yes	Yes Yes	Yes	Alignment is in Progress <sup>21</sup>
Minnesota VPK/SRP	Yes		Yes	Alignment is in Progress <sup>20</sup>
Mississippi	Yes 16	Yes	Yes	Yes
Missouri PP	Alignment is in Progress <sup>16</sup>	No	Yes <sup>16</sup>	No
Missouri Pre-K FF	Alignment is in Progress <sup>4</sup>	No	Yes <sup>4</sup>	No
Montana	Yes	Yes	Yes	Alignment is in Progress
Nebraska	Yes	Yes	Yes	Yes
Nevada	Alignment is in Progress <sup>25</sup>	Alignment is in Progress	Alignment is in Progress <sup>25</sup>	Alignment is in Progress
New Jersey Abbott	Yes	Yes	Yes	Yes
New Jersey ECPA	Yes	Yes	Yes	Yes
New Jersey ELLI	Yes	Yes	Yes	Yes
New Mexico	Yes	Yes	Yes	Yes
New York	Yes	Yes	NA <sup>16</sup>	Yes
North Carolina	Yes	Yes	Yes	Yes
North Dakota	Yes <sup>11</sup>	Yes	Yes	Yes
Ohio	Yes	Yes	Yes	Yes
Oklahoma	Yes	Yes	Yes	Yes
Oregon Pre-K	Yes	Yes	Yes	Yes
Oregon Preschool Promise	Yes	Yes	Yes	Yes
Pennsylvania RTL	Yes	Yes	Yes	Yes
Pennsylvania HSSAP	Yes	Yes	Yes	Yes
Pennsylvania K4 & SBPK	Yes	Yes	Yes	Yes
Pennsylvania PKC	Yes	Yes	Yes	Yes
Rhode Island	Yes	Yes	Yes	Yes
South Carolina	Yes	Yes	Yes	Alignment is in Progress
Tennessee	Yes	Yes	Yes	No
Texas	Yes	No	Yes	No
			Yes	Yes
Vermont	Yes	Yes	103	100
	Yes Yes	Yes No <sup>20</sup>	Alignment is in Progress	Alignment is in Progress
Virginia				
Virginia Washington	Yes	No <sup>20</sup> No	Alignment is in Progress	Alignment is in Progress No <sup>20</sup>
Virginia Washington West Virginia	Yes Yes	No <sup>20</sup>	Alignment is in Progress Yes Yes	Alignment is in Progress No <sup>20</sup> Yes
Virginia Washington West Virginia Wisconsin 4K	Yes Yes Yes <sup>17</sup>	No <sup>20</sup> No Yes No <sup>17</sup>	Alignment is in Progress Yes Yes Included in ELDS <sup>17</sup>	Alignment is in Progress No <sup>20</sup> Yes Yes
Virginia Washington West Virginia	Yes Yes Yes	No <sup>20</sup> No Yes	Alignment is in Progress Yes Yes	Alignment is in Progress No <sup>20</sup> Yes

### ALIGNMENT OF ELDS WITH OTHER STATE STANDARDS

	AEGNMENT OF EEDS WITT OTTER STATE STATE MADARDS
TATE	Other standards
labama	Yes
laska	No
rizona	No
rkansas	Yes <sup>18</sup>
alifornia CSPP	Yes: Common Core State Standards, California Preschool Learning Foundations, California Content Standards,
	and Head Start Early Learning Outcomes Framework: Ages Birth to Five Yes: Common Core State Standards, California Preschool Learning Foundations, California Content Standards,
alifornia TK	and Head Start Early Learning Outcomes Framework: Ages Birth to Five
olorado	No
onnecticut CDCC	Yes
onnecticut SR	Yes
onnecticut Smart Start	Yes
elaware	No
istrict of Columbia	Yes
orida	No
eorgia	Yes: Work Sampling System indicators for four-year-olds
awaii	Yes
nois	No
	No
wa Shared Visions	
va SWVPP	No Ve-24
nsas Preschool Pilot	Yes <sup>26</sup>
nsas PA AR	Yes <sup>23</sup>
ntucky	No
uisiana 8(g)	No
uisiana LA 4	No
uisiana NSECD	No
aine	Yes: K-12 Guiding Principles
aryland	No
assachusetts UPK	Yes
assachusetts Chapter 70	No
chigan	Yes: NAEYC
nnesota HdSt	No
nnesota VPK/SRP	No
	No
ssissippi	
ssouri PP	No
ssouri Pre-K FF	No
ontana	No
ebraska	No
evada	Alignment is in Progress <sup>25</sup>
w Jersey Abbott	No
ew Jersey ECPA	No
ew Jersey ELLI	No
ew Mexico	No
ew York	Yes: New York State Next Generation Learning Standards
orth Carolina	Yes <sup>16</sup>
orth Dakota	Yes
nio	No
lahoma	No
egon Pre-K	No
	No
egon Preschool Promise	NO Alignment is in Progress: English Language Development Standards, Career Education and Work Standards
nnsylvania RTL	
nnsylvania HSSAP	Alignment is in Progress: English Language Development Standards, Career Education and Work Standards
nnsylvania K4 & SBPK	Alignment is in Progress: English Language Development Standards, Career Education and Work Standards
nnsylvania PKC	Alignment is in Progress: English Language Development Standards, Career Education and Work Standards
ode Island	Yes: Family visiting models (Watch Me Grow and PAT), CCSS, NGSS for K
uth Carolina	No
nnessee	No
xas	No
rmont	Yes: Common Core State Standards, Next Generation Science Standards, Aligning Preschool through High School Social and Emotional Learning Standards: A Critical and Doable New Step Collaborative for Academic, Social, and Emotional Learning (CASEL)
ginia	No
ashington	Yes: ECEAP Performance Standards
est Virginia	No
*	Vos: Litoracy and language arts standards, mathematical standards
isconsin 4K	Yes: Literacy and language arts standards, mathematical standards
/isconsin 4K /isconsin HdSt uam	Yes: Literacy and language arts standards, mathematical standards No No

#### STATE SUPPORTS FOR THE USE OF ELDS

STATE	Offers guidance on selecting curricula aligned with ELDS	Provides professional development opportunities to support use of ELDS	Child assessments required to be aligned with ELDS	Additional resources are provided to programs to implement ELDS	Other supports
Alabama	Yes	Yes <sup>25</sup>	Yes <sup>25</sup>	Yes	Yes <sup>25</sup>
laska	No	No	Yes <sup>13</sup>	No	Yes <sup>13</sup>
rizona	Yes	Yes <sup>24</sup>	Yes	Yes	No
rkansas	Yes	Yes	Yes	Yes <sup>19</sup>	Yes <sup>19</sup>
California CSPP	Yes	Yes	Yes	Yes	Yes <sup>24</sup>
California TK	Yes	Yes <sup>15</sup>	No	No	No
Colorado	No	Yes	No	Yes	Yes
Connecticut CDCC	Yes	Yes <sup>14</sup>	Yes <sup>14</sup>	Yes	Yes <sup>14</sup>
Connecticut SR	Yes	Yes <sup>18</sup>	Yes <sup>18</sup>	Yes	Yes <sup>18</sup>
Connecticut Smart Start	Yes	Yes <sup>14</sup>	Yes <sup>14</sup>	Yes	Yes <sup>14</sup>
Delaware	Yes	Yes	Yes	Yes	No
District of Columbia	Yes	Yes	Yes (DCPS & CBO)	No	No
lorida	Yes	Yes	Yes	Yes	Yes <sup>15</sup>
Georgia	Yes	Yes	Yes	Yes	Yes <sup>20</sup>
lawaii	Yes	Yes	Yes	Yes	No
linois	Yes	Yes	Yes	Yes	Yes <sup>15</sup>
owa Shared Visions	No	Yes	Yes	No	Yes <sup>20</sup>
owa SWVPP	No	Yes	Yes	No	Yes <sup>18</sup>
ansas Preschool Pilot	Yes	Yes <sup>27</sup>	Yes	Yes <sup>27</sup>	Yes <sup>27</sup>
ansas PA AR	Yes	Yes <sup>24</sup>	Yes	Yes <sup>24</sup>	Yes <sup>24</sup>
Centucky	Yes	Yes	Yes	Yes	Yes <sup>21</sup>
ouisiana 8(g)	Yes	Yes	Yes	Yes	Yes <sup>15</sup>
ouisiana 8(g) ouisiana LA 4	Yes	Yes	Yes	Yes	Yes <sup>12</sup>
ouisiana LA 4	Yes	Yes	Yes	Yes	Yes <sup>11</sup>
	Yes	Yes <sup>13</sup>	Yes	No	Yes <sup>13</sup>
1aine					
1aryland	Yes	Yes	Yes	Yes	No
lassachusetts UPK	Yes	Yes <sup>15</sup>	Yes <sup>15</sup>	Yes <sup>15</sup>	Yes <sup>15</sup>
lassachusetts Chapter 70	In progress	Yes	No <sup>13</sup>	Yes	No
lichigan	Yes <sup>23</sup>	Yes	Yes <sup>24</sup>	No	No
1innesota HdSt	Yes	Yes	Yes <sup>22</sup>	No	No
linnesota VPK/SRP	Yes <sup>21</sup>	Yes <sup>21</sup>	Yes <sup>21</sup>	Yes <sup>21</sup>	No
lississippi	Yes	Yes	Yes <sup>14</sup>	Yes	No
Iissouri PP	No	Yes <sup>17</sup>	Yes	No	No
Aissouri Pre-K FF	No	Yes <sup>5</sup>	Yes	No	No
Iontana	Yes	Yes	No	Yes	No
lebraska	No	Yes	Yes	No	No
levada	Yes	Yes	Yes	Yes	No
lew Jersey Abbott	Yes	Yes	Yes <sup>16</sup>	No	No
lew Jersey ECPA	Yes	Yes	Yes	No	No
lew Jersey ELLI	Yes	Yes	Yes	No	No
lew Mexico	Yes	Yes	Yes	Yes	Yes <sup>15</sup>
lew York	No	Yes	Yes	Yes	No
Iorth Carolina	Yes	Yes	Yes	Yes	No
Iorth Dakota	No	Yes <sup>12</sup>	No	No	Yes
Dhio	Yes	Yes	Yes	Yes	No
Oklahoma	Yes	Yes <sup>18</sup>	No	Yes	Yes <sup>18</sup>
Dregon Pre-K	Yes	Yes	Yes	Yes	No
Dregon Preschool Promise	Yes	Yes	Yes	No	No
ennsylvania RTL	Yes <sup>5</sup>	Yes <sup>5</sup>	Yes	Yes <sup>5</sup>	No
ennsylvania HSSAP	Yes	Yes <sup>12</sup>	Yes	Yes	No
ennsylvania K4 & SBPK	Yes	Yes	Yes	No	No
ennsylvania R4 & SBPK ennsylvania PKC	Yes	Yes	Yes	Yes	No
,	Yes	Yes <sup>14</sup>	Yes	Yes	No
hode Island	Yes	Yes	Yes	Yes	No
outh Carolina			Yes Yes <sup>16</sup>		
ennessee	Yes	Yes <sup>16</sup>		Yes	No
exas	Yes	Yes	No No	Yes	No No
ermont	Yes	Yes <sup>17</sup>	Yes <sup>17</sup>	Yes	Yes <sup>17</sup>
irginia Vashington	Yes	Yes	Yes	No	No Yes: online training
					modules and coaching
Vest Virginia	Yes	Yes <sup>18</sup>	Yes	Yes	Yes <sup>18</sup>
Visconsin 4K	Yes	Yes <sup>18</sup>	No	Yes	Yes <sup>18</sup>
Visconsin HdSt	Yes	Yes <sup>13</sup>	No	Yes	Yes <sup>13</sup>
Guam	Yes	Yes	Yes	No	No

STATE         State polyrequires the sol at test one social child assessments (i) which is aligned with the EDS,		
Alaska         To be used by all precision of programs 1 and the state one child assessment() that is aligned with the ELDS           Arkanas         Yes, state policy requires all programs to select at least one child assessment() that is aligned with the ELDS           Arkanass         Yes, state policy requires to year of a best one capedic child sussessment() which is aligned with the ELDS. To be used by all prechool programs           California CSPP         Yes, state policy requires all programs to select at least one child assessment() which is aligned with the ELDS. To be used by all prechool programs           California CSPP         Yes, state policy requires all programs to select at least one child assessment() which is aligned with the ELDS. <sup>13</sup> Connecticut CDCC         Yes, state policy requires all programs to select at least one child assessment() which is aligned with the ELDS. <sup>13</sup> Connecticut SRM         Yes, state policy requires all programs to select at least one child assessment() which is aligned with the ELDS. <sup>13</sup> Delavare         Yes, state policy requires all programs to select at least one child assessment() which is aligned with the ELDS. <sup>13</sup> Delavare         Yes, state policy requires all programs to select at least one child assessment() which is aligned with the ELDS. <sup>13</sup> Delavare         Yes, state policy requires all programs to select at least one child assessment() which is aligned with the ELDS. <sup>13</sup> Delavare         Yes, state policy requires the volice of all basts one policichild assessment() which is aligned with the ELDS. <sup>13</sup> </td <td>STATE</td> <td>State requirements for alignment between child assessments and ELDS</td>	STATE	State requirements for alignment between child assessments and ELDS
Arizona         Yes, state policy requires all programs to select at least one child assessment(s) that is aligned with the ELDS <sup>16</sup> Arkansa         Yes, state policy requires the use of at least ore specific child assessment(s) that is aligned with the ELDS.           California CSP <sup>19</sup> Yes, state policy requires the use of at least ore specific child assessment(s) which is aligned with the ELDS to be used by all prechool programs           California TK         The state does not require child assessment(s) white is aligned with the ELDS <sup>19</sup> Connectiout CDCC         Yes, state policy requires all programs to select at least one child assessment(s) that is aligned with the ELDS <sup>19</sup> Connectiout SR         Yes, state policy requires all programs to select at least one child assessment(s) that is aligned with the ELDS <sup>19</sup> Connectiout Smart Statt         Yes, state policy requires all programs to select at least one child assessment(s) that is aligned with the ELDS <sup>10</sup> Delaware         Yes, state policy requires to yet on state action child assessment(s) that is aligned with the ELDS <sup>10</sup> Dartet of Columbia         Yes, state policy requires to yet all state on child assessment(s), which is aligned with the ELDS, to be used by all prechool programs <sup>1</sup> .           Browing         Yes, state policy requires to yet all state on child assessment(s), which is aligned with the ELDS, to be used by all prechool programs <sup>1</sup> .           Browing         Yes, state policy requires to yet all state on child assessment(s), which is aligned with the ELDS, to be used by all prechool programs	Alabama	
Arkansas         Yes, state policy requires the use of at least one specific child assessment(s), which is aligned with the ELDS, to be used by all preschool programs           California CSPP         Yes, state policy requires the use of at least one specific child assessment(s).           Colorado         Child assessment(s), which is aligned with the ELDS to be used by all preschool programs           Connecticu: CDC         Yes, state policy requires all programs to select at least one child assessment(s) that is aligned with the ELDS <sup>10</sup> Connecticu: SP         Yes, state policy programs and programs to select at least one child assessments that is aligned with the ELDS <sup>10</sup> Connecticu: SP         Yes, state policy requires all programs to select at least one child assessments that is aligned with the ELDS <sup>10</sup> Connecticu: SP         Yes, state policy requires all programs to select at least one child assessments that a laigned with the ELDS <sup>10</sup> Delaware         Yes, state policy requires to use of at least one specific child assessments and ELDS (DCPS & CDO)           Fielda         Yes, state policy requires the use of at least one specific child assessment(s) which is aligned with the ELDS, to be used by all preschool programs <sup>21</sup> Core SWOPP         Yes, state policy requires all programs to select at least one child assessment(s) which is aligned with the ELDS, to be used by all preschool programs <sup>21</sup> Georgia         Yes, state policy requires the use of at least one specific child assessment(s), which is aligned with the ELDS, to be used by all preschool programs <sup>21</sup> <td>Alaska</td> <td>Yes, state policy requires all programs to select at least one child assessment(s) that is aligned with the ELDS</td>	Alaska	Yes, state policy requires all programs to select at least one child assessment(s) that is aligned with the ELDS
California CSP Ves, state policy requires all programs to select all assessments, which a signed with the ELDs, to be used by all preschool programs California TK Test and the select all programs to select at least one child assessments, and the ELDs to the used by all preschool programs California TK Test, state policy requires all programs to select at least one child assessments, which that is aligned with the ELDS' Connecticut CDCC Ves, state policy requires all programs to select at least one child assessments, and the ELDS' Connecticut SR Ves, state policy requires all programs to select at least one child assessments, which as aligned with the ELDS' Connecticut Smart Stat. Ves, state policy requires all programs to select at least one child assessments, which as aligned with the ELDS' Connecticut Smart Stat. Ves, state policy requires all programs to select at least one child assessments, which is aligned with the ELDS is that of Columbia Ves, state policy requires alignment between child assessments, which is aligned with the ELDS, to be used by all perchadro programs, and the State programs, and ELDS (DCPS & CBO) Florida Yes, state policy requires the use of at least one specific child assessments, which is aligned with the ELDS, to be used by all perchadro programs, and the ELDS is one used by all perchadro programs. The state policy requires the use of at least one specific child assessments, which is aligned with the ELDS, to sus atop programs are required to all programs. The select of the assessments, which is aligned with the ELDS is one used by all preschool programs. The select of the select of the select of the select of the assessments, which is aligned with the ELDS is one used by all preschool programs. The select of the select of the select of the select of the assessments, which is aligned with the ELDS is one used by all preschool programs. The select of the assessments, which is aligned with the ELDS is one used by al	Arizona	Yes, state policy requires all programs to select at least one child assessment(s) that is aligned with the ELDS <sup>25</sup>
California TK The state does not require child assessments <sup>14</sup> The state does not require child assessments <sup>14</sup> Colorado Child assessments are not required to algo with the ELDS to take aligned with the ELDS. <sup>15</sup> Connecticut SR Yes, state policy requires all programs to select at least on child assessment(s) that is aligned with the ELDS. <sup>15</sup> Connecticut Sm TS and Yes, state policy requires all programs to select at least on child assessment(s) that is aligned with the ELDS. <sup>15</sup> Connecticut Sm TS and Yes, state policy requires all programs to select at least on child assessments that are aligned with the ELDS. <sup>15</sup> Connecticut Sm TS and Programs an	Arkansas	
Colorado         Child assessments are not required to align with the ELDS but are aligned.           Connecticut CDC         Yes, state policy requires all programs to select at least one child assessment(s) that is aligned with the ELDS*           Connecticut SR         Yes, state policy requires all programs to select at least one child assessment(s) that is aligned with the ELDS*           Connecticut SR         Yes, state policy requires all programs to select at least one child assessment(s) that is aligned with the ELDS*           Delaware         Yes, state policy requires all programs to select at least one child assessment(s) which is aligned with the ELDS.           Delaware         Yes, state policy requires alignment between child assessment(s), which is aligned with the ELDS.           District of Columbia         Yes, state policy requires alignment between child assessment(s), which is aligned with the ELDS.           Biorded         Yes, state policy requires all programs to select at least one specific child assessment(s), which is aligned with the ELDS.           Hawaii         Yes, state policy requires all programs to select at least one child assessment(s), which is aligned with the ELDS.           Illinois         Yes, state policy requires all programs to select at least one child assessment(s), which is aligned with the ELDS.           Illinois         Yes, state policy requires all programs to select at least one child assessment(s), which is aligned with the ELDS.           Illinois         Yes, state policy requires the use of at least one child assessment(s), which is align	California CSPP	Yes, state policy requires the use of at least one specific child assessment(s), which is aligned with the ELDS, to be used by all preschool programs
Connecticut CDCC         Ves, state policy requires all programs to select at least one child assessment(d) that is aligned with the ELDS*           Connecticut SR         Yes, state policy requires all programs to select at least one child assessment(d) that is aligned with the ELDS*           Connecticut SR         Yes, state policy requires all programs to select at least one child assessments that are aligned with the ELDS*           Delaware         Yes, state policy requires all programs are required to use only those state-approved assessments?           District of Columbia         Yes, state policy requires all programs are required to use only those state-approved assessments?           Georgia         Yes, state policy requires the use of a least one specific child assessment(d), which is aligned with the ELDS, to be used by all predhold programs?           Hawaii         Yes, state policy requires all programs to select at least one child assessment(d), which is aligned with the ELDS, to be used by all predhold programs?           Innis         Yes, state policy requires the use of at least one specific child assessment(d), which is aligned with the ELDS, to be used by all predhold programs?           Innis         Yes, state policy requires the use of at least one specific child assessments?           Innis         Yes, state policy requires the use of at least one specific child assessments?           Innis         Yes, state policy requires all programs to select at least one used?           Innis         Yes, state policy requires and programs to select at least one used for dassessment	California TK	The state does not require child assessments <sup>16</sup>
Connecticut SR         Yes, state policy requires all programs to select at least one child assessment(s) that is aligned with the ELDS"           Connecticut Smart Start         Yes, state policy requires all programs to select at least one child assessments that are aligned with the ELDS           Delaware         Yes, state policy requires all programs to select at least one child assessments that are aligned with the ELDS           Delaware         Yes, state policy requires all programs to select at least one specific child assessments and ELDS (DCPS & CBO)           Florida         Yes, state policy requires the use of at least one specific child assessments), which is aligned with the ELDS, to select at least one specific child assessments (b, which is aligned with the ELDS, to select at least one specific child assessments), which is aligned with the ELDS, to was blave of at least one specific child assessments (b, which is aligned with the ELDS, to was blave of the select at least one specific child assessments), which is aligned with the ELDS, to was SW/PP           Ves, state policy requires the use of at least one specific child assessments), which is aligned with the ELDS, to was SW/PP           Ves, state policy requires the use of at least one specific child assessments), which is aligned with the ELDS, to was SW/PP           Ves, state policy requires the use of at least one specific child assessments), which is aligned with the ELDS, to be used by all preschool programs?           Lowa SW/PP         Yes, state policy requires the use of at least one specific child assessments that are aligned with the ELDS and programs?           Lowa SW/PP         Yes, state policy requires all p	Colorado	Child assessments are not required to align with the ELDS but are aligned <sup>23</sup>
Connecticut Smart Start         Yes, state policy requires all programs to select at least one child assessment(s) that is aligned with the ELDS <sup>11</sup> Delaware         Yes, there is a state-level approval process for locally selected child assessment(s) that are aligned with the ELDS           District of Columbia         Yes, state policy requires alignment between child assessment(s) which is aligned with the ELDS, to be used by all preschool programs <sup>16</sup> Goorgia         Yes, state policy requires the use of at least one specific child assessment(s), which is aligned with the ELDS, to be used by all preschool programs <sup>16</sup> Hawaii         Yes, state policy requires the use of at least one specific child assessment(s), which is aligned with the ELDS, to be used by all preschool programs <sup>16</sup> Image:         Yes, state policy requires the use of at least one specific child assessment(s), which is aligned with the ELDS, to be used by all preschool programs <sup>16</sup> Image:         Yes, state policy requires the use of at least one specific child assessment(s), which is aligned with the ELDS, to be used by all preschool programs <sup>17</sup> Image:         Yes, state policy requires the use of at least one specific child assessment(s), which is aligned with the ELDS, to be used by all preschool programs <sup>17</sup> Image:         Yes, state policy requires the use of at least one specific child assessment(s), which is aligned with the ELDS, to be used by all preschool programs <sup>17</sup> Image:         Yes, state policy requires the use of at least one specific child assessment(s), which is aligned with the ELDS, to aligned vith	Connecticut CDCC	Yes, state policy requires all programs to select at least one child assessment(s) that is aligned with the ELDS <sup>15</sup>
Deleware         Yes, there is a state-level approval process for locally solected child assessments that are aligned with the ELDS and programs are required to use only those state-approved assessments?"           District of Columbia         Yes, state policy requires alignment between child assessments and ELDS (PCFS & CBO)           Florida         Yes, state policy requires alignment between child assessments and ELDS (PCFS & CBO)           Florida         Yes, state policy requires the use of at least one specific child assessments, which is aligned with the ELDS, to be used by all preschool programs?"           Hawaii         Yes, state policy requires the use of at least one specific child assessments, which is aligned with the ELDS, to be used by all preschool programs?           Ilinois         Yes, state policy requires the use of at least one specific child assessments, which is aligned with the ELDS, to be used by all preschool programs?           Iowa Shared Visions         Yes, state policy requires the use of at least one specific child assessments, which is aligned with the ELDS, to be used by all preschool programs?           Iowa SWVPP         Yes, state policy requires the use of at least one specific child assessments, which is aligned with the ELDS, to be used by all preschool programs?           Kansas Preschool Pilot         Yes, state policy requires all programs are required to use only those state-approved assessments?           Kansas Preschool Pilot         Yes, state policy requires all programs to select at least one specific child assessments?           Kansas PA AR         Yes, state policy requires all	Connecticut SR	Yes, state policy requires all programs to select at least one child assessment(s) that is aligned with the ELDS <sup>19</sup>
Dataset         and programs are required to use only those state-approved assessments? <sup>10</sup> District of Columbia         Yes, state policy requires all gament between child assessments and ELDS (DCF & CBO)           Florida         Yes, state policy requires the use of at least one specific child assessments (a), which is aligned with the ELDS, to be used by all preschool programs? <sup>10</sup> Georgia         Yes, state policy requires the use of at least one specific child assessments (a), which is aligned with the ELDS.           Hawaii         Yes, state policy requires all programs to select at least one specific child assessments (b), which is aligned with the ELDS.           Ilons         Yes, state policy requires the use of at least one specific child assessments (b), which is aligned with the ELDS.           Iowa Shared Visions         Yes, state policy requires the use of at least one specific child assessments, which is aligned with the ELDS.           Iowa SWVPP         Yes, state policy requires the use of at least one specific child assessments and assessments.           Kanasa Preschool Pilot         Yes, there is a state-level approval process for locally selected child assessments that are aligned with the ELDS.           Causiana B(g)         Yes, state policy requires the use of at least one specific child assessments.           Louisiana NSECD         Yes, state policy requires the use of at least one specific child assessments.           Marie         Yes, state policy requires the use of at least one specific child assessments.           Louis	Connecticut Smart Start	Yes, state policy requires all programs to select at least one child assessment(s) that is aligned with the ELDS <sup>15</sup>
Florida         Yes, state policy requires the use of at least one specific child assessment(d), which is aligned with the ELDS, to be used by all preschool programs <sup>16</sup> Georgia         Yes, state policy requires the use of at least one specific child assessment(d), which is aligned with the ELDS, to be used by all preschool programs <sup>16</sup> Hawaii         Yes, state policy requires all programs to select at least one specific child assessment(d), which is aligned with the ELDS           Itinois         Yes, state policy requires all programs to select at least one specific child assessment(d), which is aligned with the ELDS           towa Shared Visions         Yes, state policy requires the use of at least one specific child assessment(d), which is aligned with the ELDS           towa SWVPP         Yes, state policy requires the use of at least one specific child assessment(d), which is aligned with the ELDS, to be used by all preschool programs <sup>20</sup> towa SWVPP         Yes, state policy requires the use of at least one specific child assessment(d), which is aligned with the ELDS, and programs are required to use only those state-approved assessments <sup>20</sup> Kansas Preschool Pilot         Yes, there is a state-level approval process for locally selected child assessments <sup>20</sup> Kansas Preschool Pilot         Yes, state policy requires the use of at least one child assessment(d), which is aligned with the ELDS and programs are required to use only those state-approved assessments <sup>20</sup> Kantucky         Yes, state policy requires the use of at least one specific child assessment(d), which is aligned with the ELDS, to be used b	Delaware	
Initial         to be used by all preschool programs <sup>24</sup> Georgia         Yes, state policy requires the use of at least one specific child assessment(s), which is aligned with the ELDS, to be used by all preschool programs <sup>24</sup> Hawaii         Yes, state policy requires the use of at least one specific child assessment(s), which is aligned with the ELDS.           Illinois         Yes, state policy requires the use of at least one specific child assessment(s), which is aligned with the ELDS.           Iowa Shared Visions         Yes, state policy requires the use of at least one specific child assessment(s), which is aligned with the ELDS.           Iowa SWPP         Yes, state policy requires the use of at least one specific child assessment(s), which is aligned with the ELDS.           Kansas Preschool Pilot         Yes, state policy requires the use of at least one specific child assessment(s), which is aligned with the ELDS.           Kansas PA AR         Yes, there is a state-level approval process for locally selected child assessment(s).           Kansas PA AR         Yes, state policy requires the use of at least one specific child assessment(s).           Louisiana L4         Yes, state policy requires the use of at least one specific child assessment(s).           Louisiana L4         Yes, state policy requires the use of at least one specific child assessment(s).           Louisiana NSECD         Yes, state policy requires the use of at least one specific child assessment(s).           Maryland         The state does not require child asse	District of Columbia	Yes, state policy requires alignment between child assessments and ELDS (DCPS & CBO)
Georgia         to be used by all preschool programs <sup>21</sup> Hawaii         Yes, state policy requires the use of at least one specific child assessment(s), which is aligned with the ELDS           Ilinois         Yes, state policy requires the use of at least one specific child assessment(s), which is aligned with the ELDS, to be used by all preschool programs <sup>21</sup> Iewa Shared Visions         Yes, state policy requires the use of at least one specific child assessment(s), which is aligned with the ELDS, to be used by all preschool programs <sup>21</sup> Iewa SWPP         Yes, state policy requires the use of at least one specific child assessment(s), which is aligned with the ELDS, to be used by all preschool programs <sup>21</sup> Kansas Preschool Pilot         Yes, there is a state-level approval process for locally selected child assessments <sup>28</sup> Kansas PA AR         Yes, state policy requires all programs to select at least one specific child assessments <sup>28</sup> Kentucky         Yes, state policy requires all programs to select at least one specific child assessments <sup>28</sup> Louisiana 8(g)         Yes, state policy requires all programs to select at least one specific child assessment(s), which is aligned with the ELDS, to be used by all preschool programs <sup>28</sup> Louisiana IA 4         Yes, state policy requires all programs to select at least one specific child assessment(s), which is aligned with the ELDS, to be used by all preschool programs <sup>28</sup> Maine         Yes, state policy requires all programs to select at least one child assessment(s) which is aligned with the ELDS	Florida	
Illinois         Yes, state policy requires all programs to select at least one child assessment(s) that is aligned with the ELDS, to be used by all preschool programs <sup>10</sup> .           towa Shared Visions         Yes, state policy requires the use of at least one specific child assessment(s), which is aligned with the ELDS, to be used by all preschool programs <sup>10</sup> .           towa SWVPP         Yes, state policy requires the use of at least one specific child assessments that are aligned with the ELDS and programs are required to use only those state-approved assessments <sup>10</sup> .           Kansas PA AR         Yes, there is a state-level approval process for locally selected child assessments that are aligned with the ELDS and programs are required to use only those state-approved assessments <sup>10</sup> .           Kansas PA AR         Yes, there is a state-level approval process for locally selected child assessments <sup>10</sup> .           Kentucky         Yes, state policy requires all programs to select at least one specific child assessments <sup>10</sup> .           Louisiana 8(g)         Yes, state policy requires the use of at least one specific child assessment(s), which is aligned with the ELDS, to be used by all preschool programs <sup>10</sup> .           Louisiana NSECD         Yes, state policy requires the use of at least one specific child assessment(s), which is aligned with the ELDS.           Maine         Yes, state policy requires the use of at least one specific child assessment(s) that is aligned with the ELDS.           Marine         Yes, state policy requires the use of at least one specific child assessment(s) that is aligned with the ELDS.           Marine	Georgia	
Iowa Shared Visions         Yes, state policy requires the use of at least one specific child assessment(s), which is aligned with the ELDS, to be used by all preschool programs <sup>10</sup> Iowa SWVPP         Yes, state policy requires the use of at least one specific child assessment(s), which is aligned with the ELDS, to be used by all preschool programs <sup>10</sup> Kansas Preschool Pilot         Yes, there is a state-level approval process for locally selected child assessments <sup>20</sup> Kansas PA AR         Yes, there is a state-level approval process for locally selected child assessments <sup>20</sup> Kentucky         Yes, state policy requires all programs are required to use only those state-approval assessments <sup>20</sup> Louisiana 8(g)         Yes, state policy requires the use of at least one specific child assessment(s), which is aligned with the ELDS, to be used by all preschool programs <sup>10</sup> Louisiana NSECD         Yes, state policy requires the use of at least one specific child assessment(s), which is aligned with the ELDS, to be used by all preschool programs <sup>10</sup> Marie         Yes, state policy requires the use of at least one specific child assessment(s), which is aligned with the ELDS, to be used by all preschool programs <sup>10</sup> Louisiana NSECD         Yes, state policy requires the use of at least one specific child assessment(s), which is aligned with the ELDS           Maryland         The state does not require child assessment(s), that is aligned with the ELDS           Minesota HdSt         Yes, state policy requires all programs to select at least one child assessment(s) <td>Hawaii</td> <td>Yes, state policy requires the use of at least one specific child assessment(s), which is aligned with the ELDS, to be used by all preschool programs</td>	Hawaii	Yes, state policy requires the use of at least one specific child assessment(s), which is aligned with the ELDS, to be used by all preschool programs
Itowa State Ovisions         to be used by all preschool programs <sup>21</sup> Iowa SWVPP         Yes, state policy requires the use of at least one specific child assessment(s), which is aligned with the ELDS and programs are required to use only those state-approved assessments <sup>28</sup> Kansas Preschool Pilot         Yes, there is a state-level approval process for locally selected child assessments that are aligned with the ELDS and programs are required to use only those state-approved assessments <sup>28</sup> Kansas PA AR         Yes, state policy requires all programs to select at least one shold assessment(s), which is aligned with the ELDS and programs are required to use only those state-approved assessments <sup>28</sup> Kentucky         Yes, state policy requires the use of at least one specific child assessment(s), which is aligned with the ELDS, to be used by all preschool programs <sup>10</sup> Louisiana 8(g)         Yes, state policy requires the use of at least one specific child assessment(s), which is aligned with the ELDS, to be used by all preschool programs <sup>12</sup> Louisiana NSECD         Yes, state policy requires all programs to select at least one child assessment(s), which is aligned with the ELDS           Maryland         The state does not require child assessment(s) that is aligned with the ELDS           Michigan         Yes, state policy requires all programs to select at least one child assessment(s) to be used by all preschool programs <sup>12</sup> Marshand         The state does not require child assessment(s) to be used by all preschool programs <sup>12</sup> Marshand         The state do	Illinois	Yes, state policy requires all programs to select at least one child assessment(s) that is aligned with the ELDS
Normalize         The fact of the used by all preschool programs <sup>19</sup> Kansas Preschool Pilot         Yes, there is a state-level approval process for locally selected child assessments that are aligned with the ELDS and programs are required to use only those state-approved assessments <sup>28</sup> Kansas PA AR         Yes, there is a state-level approval process for locally selected child assessments <sup>28</sup> Kentucky         Yes, state policy requires all programs to select at least one child assessments <sup>28</sup> Louisiana 8(g)         Yes, state policy requires the use of at least one specific child assessment(s), which is aligned with the ELDS, to be used by all preschool programs <sup>19</sup> Louisiana LA 4         Yes, state policy requires the use of at least one specific child assessment(s), which is aligned with the ELDS, to be used by all preschool programs <sup>19</sup> Louisiana NSECD         Yes, state policy requires all programs to select at least one child assessment(s), which is aligned with the ELDS to be used by all preschool programs <sup>12</sup> Maine         Yes, state policy requires all programs to select at least one child assessment(s) which is aligned with the ELDS to be used by all preschool programs <sup>24</sup> Massachusetts UPK         Yes, state policy requires all programs to select at least one child assessment(s) whit is aligned with the ELDS Massachusetts UPK           Massachusetts UPK         Yes, state policy requires all programs to select at least one child assessment(s) that is aligned with the ELDS massachusetts UPK           Minesota HQSt         Yes, state policy requir	Iowa Shared Visions	
Names Preschool Pliot         and programs are required to use only those state-approved assessments <sup>36</sup> Kansas PA AR         Yes, there is a state-level approval process for locally selected child assessments that are aligned with the ELDS and programs are required to use only those state-approved assessments <sup>36</sup> Kentucky         Yes, state policy requires all programs to select at least one child assessment(s), which is aligned with the ELDS, to be used by all preschool programs <sup>16</sup> Louisiana 8(g)         Yes, state policy requires the use of at least one specific child assessment(s), which is aligned with the ELDS, to be used by all preschool programs <sup>16</sup> Louisiana LA 4         Yes, state policy requires the use of at least one specific child assessment(s), which is aligned with the ELDS, to be used by all preschool programs <sup>19</sup> Louisiana NSECD         Yes, state policy requires all programs to select at least one child assessment(s) that is aligned with the ELDS to be used by all preschool programs <sup>12</sup> Maine         Yes, state policy requires all programs to select at least one child assessment(s) that is aligned with the ELDS           Maryland         The state does not require child assessment(s) that is aligned with the ELDS           Massachusetts UPK         Yes, state policy requires all programs to select at least one child assessments           Michigan         Yes, state policy requires all programs to select at least one child assessments           Minensota HdSt         Yes, there is a state-level approval proces for locally selected child assessments     <	Iowa SWVPP	
Nansas FA AR       and programs are required to use only those state-approved assessments <sup>25</sup> Kentucky       Yes, state policy requires all programs to select at least one child assessment(s), which is aligned with the ELDS, to be used by all preschool programs <sup>15</sup> Louisiana 8(g)       Yes, state policy requires the use of at least one specific child assessment(s), which is aligned with the ELDS, to be used by all preschool programs <sup>15</sup> Louisiana LA 4       Yes, state policy requires the use of at least one specific child assessment(s), which is aligned with the ELDS, to be used by all preschool programs <sup>15</sup> Louisiana NSECD       Yes, state policy requires all programs to select at least one child assessment(s), which is aligned with the ELDS         Marine       Yes, state policy requires all programs to select at least one child assessment(s) and the ELDS         Maryland       The state does not require child assessment(s) that is aligned with the ELDS         Massachusetts UPK       Yes, state policy requires all programs to select at least one child assessment(s) that is aligned with the ELDS         Massachusetts Chapter 70       The state does not require child assessment(s) that is aligned with the ELDS         Minnesota HdSt       Yes, state policy requires all programs to select at least one child assessment(s) that is aligned with the ELDS         Minnesota VFK/SRP       Yes, state policy requires all programs to select at least one child assessment(s) that is aligned with the ELDS <sup>22</sup> Missosippi       Yes, state policy requires the use of at l	Kansas Preschool Pilot	
Louisiana 8(g)       Yes, state policy requires the use of at least one specific child assessment(s), which is aligned with the ELDS, to be used by all preschool programs <sup>16</sup> Louisiana LA 4       Yes, state policy requires the use of at least one specific child assessment(s), which is aligned with the ELDS, to be used by all preschool programs <sup>13</sup> Louisiana NSECD       Yes, state policy requires the use of at least one specific child assessment(s), which is aligned with the ELDS, to be used by all preschool programs <sup>12</sup> Maine       Yes, state policy requires all programs to select at least one child assessment(s) that is aligned with the ELDS         Maryland       The state does not require child assessment(s) that is aligned with the ELDS         Massachusetts UPK       Yes, state policy requires all programs to select at least one child assessment(s) that is aligned with the ELDS         Michigan       Yes, state policy requires all programs to select at least one child assessment(s) that is aligned with the ELDS         Minnesota HdSt       Yes, there is a state-level approval process for locally selected child assessment(s) that is aligned with the ELDS         Minnesota VPK/SRP       Yes, state policy requires all programs to select at least one specific child assessment(s), which is aligned with the ELDS, and programs to select at least one specific child assessment(s)         Minnesota VPK/SRP       Yes, state policy requires all programs to select at least one child assessment(s)         Mississippi       Yes, state policy requires the use of at least one specific child assessment(s), which is al	Kansas PA AR	
Louisiana LA 4       Yes, state policy requires the use of at least one specific child assessment(s), which is aligned with the ELDS, to be used by all preschool programs <sup>16</sup> Louisiana NSECD       Yes, state policy requires the use of at least one specific child assessment(s), which is aligned with the ELDS, to be used by all preschool programs <sup>12</sup> Maine       Yes, state policy requires all programs to select at least one child assessment(s) that is aligned with the ELDS         Maryland       The state does not require child assessment(s) that is aligned with the ELDS         Massachusetts UPK       Yes, state policy requires all programs to select at least one child assessment(s) that is aligned with the ELDS         Massachusetts Chapter 70       The state does not require child assessment(s) that is aligned with the ELDS         Minnesota HdSt       Yes, state policy requires all programs to select at least one child assessment(s) that is aligned with the ELDS         Minnesota VPK/SRP       Yes, state policy requires all programs to select at least one child assessment(s) that is aligned with the ELDS         Mississippi       Yes, state policy requires all programs to select at least one child assessment(s) that is aligned with the ELDS, and programs are required to use only those state-approved assessments <sup>23</sup> Mississippi       Yes, state policy requires all programs to select at least one child assessment(s) that is aligned with the ELDS, to be used by all preschool programs         Mississippi       Yes, state policy requires the use of at least one specific child assessment(s), which is aligned	Kentucky	Yes, state policy requires all programs to select at least one child assessment(s) that is aligned with the ELDS <sup>22</sup>
Louisiana DA 4       to be used by all preschool programs <sup>13</sup> Louisiana NSECD       Yes, state policy requires the use of at least one specific child assessment(s), which is aligned with the ELDS, to be used by all preschool programs <sup>12</sup> Maine       Yes, state policy requires all programs to select at least one child assessment(s) that is aligned with the ELDS         Maryland       The state does not require child assessment(s) that is aligned with the ELDS         Massachusetts UPK       Yes, state policy requires all programs to select at least one child assessment(s) that is aligned with the ELDS         Massachusetts Chapter 70       The state does not require child assessment(s) that is aligned with the ELDS         Minnesota HdSt       Yes, state policy requires all programs to select at least one child assessment(s) that is aligned with the ELDS         Minnesota VPK/SRP       Yes, state policy requires all programs to select at least one child assessment(s) that is aligned with the ELDS         Mississippi       Yes, state policy requires all programs to select at least one child assessment(s) that is aligned with the ELDS, and programs are required to use only those state-approved assessments <sup>23</sup> Missouri PP       Yes, state policy requires the use of at least one specific child assessment(s), which is aligned with the ELDS, to be used by all preschool programs         Missouri PP       Yes, state policy requires the use of at least one specific child assessment(s), which is aligned with the ELDS, to be used by all preschool programs         Missouri PP       Y	Louisiana 8(g)	
Louisiana NSECD       to be used by all preschool programs <sup>12</sup> Maine       Yes, state policy requires all programs to select at least one child assessment(s) that is aligned with the ELDS         Maryland       The state does not require child assessment(s) that is aligned with the ELDS         Massachusetts UPK       Yes, state policy requires all programs to select at least one child assessment(s) that is aligned with the ELDS         Massachusetts Chapter 70       The state does not require child assessments         Michigan       Yes, state policy requires all programs to select at least one child assessment(s) that is aligned with the ELDS         Minnesota HdSt       Yes, there is a state-level approval process for locally selected child assessment(s) that is aligned with the ELDS         Minnesota VPK/SRP       Yes, state policy requires all programs to select at least one child assessment(s) that is aligned with the ELDS <sup>24</sup> Mississippi       Yes, state policy requires all programs to select at least one child assessment(s) that is aligned with the ELDS, to be used by all preschool programs         Missouri PP       Yes, state policy requires the use of at least one specific child assessments         Montana       Child assessments are not require child assessments         Montana       Child assessments are not require child assessments         Nebraska       Yes, state policy requires the use of at least one specific child assessments	Louisiana LA 4	
Maryland       The state does not require child assessments <sup>23</sup> Massachusetts UPK       Yes, state policy requires all programs to select at least one child assessment(s) that is aligned with the ELDS         Massachusetts Chapter 70       The state does not require child assessment(s) that is aligned with the ELDS <sup>24</sup> Michigan       Yes, state policy requires all programs to select at least one child assessment(s) that is aligned with the ELDS <sup>24</sup> Minnesota HdSt       Yes, there is a state-level approval process for locally selected child assessment(s) that is aligned with the ELDS and programs are required to use only those state-approved assessments <sup>23</sup> Minnesota VPK/SRP       Yes, state policy requires all programs to select at least one child assessment(s) that is aligned with the ELDS <sup>22</sup> Mississippi       Yes, state policy requires the use of at least one specific child assessment(s), which is aligned with the ELDS, to be used by all preschool programs         Missouri PP       Yes, state policy requires the use of at least one specific child assessments         Montana       Child assessments are not require to align with the ELDS         Montana       Child assessments are not require to align with the ELDS         Nebraska       Yes, state policy requires the use of at least one specific child assessment(s), which is aligned with the ELDS, to be used by all preschool programs	Louisiana NSECD	
Massachusetts UPK       Yes, state policy requires all programs to select at least one child assessment(s) that is aligned with the ELDS         Massachusetts Chapter 70       The state does not require child assessments         Michigan       Yes, state policy requires all programs to select at least one child assessment(s) that is aligned with the ELDS <sup>24</sup> Minnesota HdSt       Yes, there is a state-level approval process for locally selected child assessments that are aligned with the ELDS and programs are required to use only those state-approved assessments <sup>23</sup> Minnesota VPK/SRP       Yes, state policy requires all programs to select at least one child assessment(s), which is aligned with the ELDS <sup>22</sup> Mississippi       Yes, state policy requires the use of at least one specific child assessment(s), which is aligned with the ELDS, to be used by all preschool programs         Missouri PP       Yes, state policy requires the use of at least one specific child assessments         Montana       Child assessments are not require child assessments         Montana       Child assessments are not required to align with the ELDS         Nebraska       Yes, state policy requires the use of at least one specific child assessment(s), which is aligned with the ELDS, to be used by all preschool programs	Maine	Yes, state policy requires all programs to select at least one child assessment(s) that is aligned with the ELDS
Massachusetts Chapter 70       The state does not require child assessments         Michigan       Yes, state policy requires all programs to select at least one child assessment(s) that is aligned with the ELDS <sup>24</sup> Minnesota HdSt       Yes, there is a state-level approval process for locally selected child assessments that are aligned with the ELDS and programs are required to use only those state-approved assessments <sup>23</sup> Minnesota VPK/SRP       Yes, state policy requires all programs to select at least one child assessment(s) that is aligned with the ELDS?         Mississippi       Yes, state policy requires the use of at least one specific child assessment(s), which is aligned with the ELDS, to be used by all preschool programs         Missouri PP       Yes, state policy requires the use of at least one specific child assessments         Montana       Child assessments are not require child assessments         Nebraska       Yes, state policy requires the use of at least one specific child assessment(s), which is aligned with the ELDS, to be used by all preschool programs	Maryland	The state does not require child assessments <sup>23</sup>
Michigan         Yes, state policy requires all programs to select at least one child assessment(s) that is aligned with the ELDS <sup>24</sup> Minnesota HdSt         Yes, there is a state-level approval process for locally selected child assessments that are aligned with the ELDS and programs are required to use only those state-approved assessments <sup>23</sup> Minnesota VPK/SRP         Yes, state policy requires all programs to select at least one child assessment(s) that is aligned with the ELDS <sup>22</sup> Mississippi         Yes, state policy requires the use of at least one specific child assessment(s), which is aligned with the ELDS, to be used by all preschool programs           Missouri PP         Yes, state policy requires the use of at least one specific child assessment(s), which is aligned with the ELDS, to be used by all preschool programs           Missouri PP         Yes, state policy requires the use of at least one specific child assessments           Montana         Child assessments are not required to align with the ELDS to be used by all preschool programs <sup>14</sup> Nebraska         Yes, state policy requires the use of at least one specific child assessment(s), which is aligned with the ELDS	Massachusetts UPK	Yes, state policy requires all programs to select at least one child assessment(s) that is aligned with the ELDS
Minnesota       Yes, there is a state-level approval process for locally selected child assessments that are aligned with the ELDS and programs are required to use only those state-approved assessments <sup>23</sup> Minnesota VPK/SRP       Yes, state policy requires all programs to select at least one child assessment(s) that is aligned with the ELDS? <sup>22</sup> Mississippi       Yes, state policy requires the use of at least one specific child assessment(s), which is aligned with the ELDS, to be used by all preschool programs         Missouri PP       Yes, state policy requires the use of at least one specific child assessment(s), which is aligned with the ELDS, to be used by all preschool programs         Missouri PP       Yes, state policy requires the use of at least one specific child assessments         Montana       Child assessments are not required to align with the ELDS         Nebraska       Yes, state policy requires the use of at least one specific child assessment(s), which is aligned with the ELDS, to be used by all preschool programs	Massachusetts Chapter 70	) The state does not require child assessments
Minnesota Host       and programs are required to use only those state-approved assessments <sup>23</sup> Minnesota VPK/SRP       Yes, state policy requires all programs to select at least one child assessment(s) that is aligned with the ELDS <sup>22</sup> Mississippi       Yes, state policy requires the use of at least one specific child assessment(s), which is aligned with the ELDS, to be used by all preschool programs         Missouri PP       Yes, state policy requires the use of at least one specific child assessment(s), which is aligned with the ELDS, to be used by all preschool programs         Missouri Pre-K FF       The state does not require child assessments         Montana       Child assessments are not required to align with the ELDS         Nebraska       Yes, state policy requires the use of at least one specific child assessment(s), which is aligned with the ELDS, to be used by all preschool programs	Michigan	Yes, state policy requires all programs to select at least one child assessment(s) that is aligned with the ELDS <sup>24</sup>
Mississippi       Yes, state policy requires the use of at least one specific child assessment(s), which is aligned with the ELDS, to be used by all preschool programs         Missouri PP       Yes, state policy requires the use of at least one specific child assessment(s), which is aligned with the ELDS, to be used by all preschool programs         Missouri PP       Yes, state policy requires the use of at least one specific child assessment(s), which is aligned with the ELDS, to be used by all preschool programs         Missouri Pre-K FF       The state does not require child assessments         Montana       Child assessments are not required to align with the ELDS         Nebraska       Yes, state policy requires the use of at least one specific child assessment(s), which is aligned with the ELDS, to be used by all preschool programs <sup>14</sup>	Minnesota HdSt	
Mississippi       to be used by all preschool programs         Missouri PP       Yes, state policy requires the use of at least one specific child assessment(s), which is aligned with the ELDS, to be used by all preschool programs         Missouri Pre-K FF       The state does not require child assessments         Montana       Child assessments are not required to align with the ELDS         Nebraska       Yes, state policy requires the use of at least one specific child assessment(s), which is aligned with the ELDS, to be used by all preschool programs <sup>14</sup>	Minnesota VPK/SRP	Yes, state policy requires all programs to select at least one child assessment(s) that is aligned with the ELDS <sup>22</sup>
Missouri Pre-K FF     The state does not require child assessments       Montana     Child assessments are not required to align with the ELDS       Nebraska     Yes, state policy requires the use of at least one specific child assessment(s), which is aligned with the ELDS, to be used by all preschool programs <sup>14</sup>	Mississippi	
Montana         Child assessments are not required to align with the ELDS           Nebraska         Yes, state policy requires the use of at least one specific child assessment(s), which is aligned with the ELDS, to be used by all preschool programs <sup>14</sup>	Missouri PP	Yes, state policy requires the use of at least one specific child assessment(s), which is aligned with the ELDS, to be used by all preschool programs
Nebraska Yes, state policy requires the use of at least one specific child assessment(s), which is aligned with the ELDS, to be used by all preschool programs <sup>14</sup>	Missouri Pre-K FF	The state does not require child assessments
to be used by all preschool programs <sup>14</sup>	Montana	Child assessments are not required to align with the ELDS
Nevada Yes, state policy requires all programs to select at least one child assessment(s) that is aligned with the ELDS <sup>26</sup>	Nebraska	
	Nevada	Yes, state policy requires all programs to select at least one child assessment(s) that is aligned with the ELDS <sup>26</sup>

STATE	State requirements for alignment between child assessments and ELDS
New Jersey Abbott	Yes, state policy requires all programs to select at least one child assessment(s) that is aligned with the ELDS
New Jersey ECPA	Yes, state policy requires all programs to select at least one child assessment(s) that is aligned with the ELDS
New Jersey ELLI	Yes, state policy requires all programs to select at least one child assessment(s) that is aligned with the ELDS
New Mexico	Yes, state policy requires the use of at least one specific child assessment(s), which is aligned with the ELDS, to be used by all preschool programs <sup>16</sup>
New York	Yes, state policy requires all programs to select at least one child assessment(s) that is aligned with the ELDS <sup>17</sup>
North Carolina	Yes, state policy requires all programs to select at least one child assessment(s) that is aligned with the ELDS
North Dakota	The state does not require child assessments
Ohio	Yes, state policy requires the use of at least one specific child assessment(s), which is aligned with the ELDS, to be used by all preschool programs
Oklahoma	The state does not require child assessments <sup>19</sup>
Oregon Pre-K	Yes, state policy requires the use of at least one specific child assessment(s), which is aligned with the ELDS, to be used by all preschool programs
Oregon Preschool Promise	Yes, state policy requires all programs to select at least one child assessment(s) that is aligned with the ELDS <sup>18</sup>
Pennsylvania RTL	Yes, state policy requires all programs to select at least one child assessment(s) that is aligned with the ELDS <sup>6</sup>
Pennsylvania HSSAP	Yes, state policy requires all programs to select at least one child assessment(s) that is aligned with the ELDS <sup>13</sup>
Pennsylvania K4 & SBPK	Yes, state policy requires all programs to select at least one child assessment(s) that is aligned with the ELDS <sup>6</sup>
Pennsylvania PKC	Yes, state policy requires all programs to select at least one child assessment(s) that is aligned with the ELDS <sup>17</sup>
Rhode Island	Yes, state policy requires the use of at least one specific child assessment(s), which is aligned with the ELDS, to be used by all preschool programs <sup>15</sup>
South Carolina	Yes, there is a state-level approval process for locally selected child assessments that are aligned with the ELDS and programs are required to use only those state-approved assessments <sup>22</sup>
Tennessee	Yes, state policy requires the use of at least one specific child assessment(s), which is aligned with the ELDS, to be used by all preschool programs <sup>17</sup>
Texas	Yes, state policy provides an approved list of child assessments aligned with the ELDS, but programs are not required to use them
Vermont	Yes, state policy requires the use of at least one specific child assessment(s), which is aligned with the ELDS, to be used by all preschool programs <sup>17</sup>
Virginia	Yes, state policy requires the use of at least one specific child assessment(s), which is aligned with the ELDS, to be used by all preschool programs <sup>21</sup>
Washington	Yes, state policy requires the use of at least one specific child assessment(s), which is aligned with the ELDS, to be used by all preschool programs
West Virginia	Yes, state policy requires the use of at least one specific child assessment(s), which is aligned with the ELDS, to be used by all preschool programs <sup>19</sup>
Wisconsin 4K	The state does not require child assessments <sup>19</sup>
Wisconsin HdSt	Child assessments are required to align with the Head Start Early Learning Outcomes Framework <sup>14</sup>
Guam	Yes, there is a state-level approval process for locally selected child assessments that are aligned with the ELDS and programs are required to use only those state-approved assessments

## CURRICULUM

#### STATE SUPPORTS FOR CURRICULUM DECISION-MAKING AND IMPLEMENTATION

STATE	Guidance on criteria for selecting evidence based curricula	List of state approaved curricula	List of state recommended curricula	Requires adoption of specific curricula by all programs and sites	Requires alignment of curricula with ELDS
Alabama	Yes <sup>27</sup>	No	Yes	No	Yes <sup>27</sup>
Alaska	No	No	No	No	Yes
Arizona	No	No	No	No	Yes
Arkansas	Yes	Yes	No	No	Yes
California CSPP	Yes <sup>24</sup>	No	No	No	No
California TK	No	No	No	No	No
Colorado	Yes	No	No	No <sup>24</sup>	No
Connecticut CDCC	Yes	No	No	No	No
Connecticut SR	Yes	No	No	No	Yes
Connecticut Smart Start	Yes	No	No	No	Yes
Delaware	Yes <sup>18</sup>	Yes	Yes	Yes	Yes
District of Columbia	Yes	Yes	Yes	No	Yes
	Yes	Yes	Yes	No	Yes
lorida	Yes <sup>22</sup>	Yes <sup>22</sup>			
Beorgia			No	Yes	Yes
lawaii	Yes	No	No	No	Yes
linois	Yes	Yes <sup>15</sup>	Yes <sup>15</sup>	Yes	Yes <sup>15</sup>
owa Shared Visions	Yes	No	No	No	Yes
owa SWVPP	Yes <sup>20</sup>	No	No	No	Yes <sup>20</sup>
ansas Preschool Pilot	Yes	No	No	No	Yes
ansas PA AR	Yes	No	No	No	Yes
čentucky	Yes	No	No	No	No
ouisiana 8(g)	Yes	Yes <sup>17</sup>	Yes	Yes	Yes
ouisiana LA 4	Yes	Yes <sup>14</sup>	Yes	Yes	Yes
ouisiana NSECD	Yes	Yes <sup>13</sup>	Yes	Yes	Yes
laine	Yes	No	Yes	No	Yes
1aryland	Yes	No	Yes	No	Yes
Aassachusetts UPK	Yes	No	No	No	Yes
Aassachusetts Chapter 70	In progress	No	In progress	No	Yes
Aichigan	Yes	Yes	No	No	Yes
/innesota HdSt	Yes	Yes	Yes	Yes <sup>24</sup>	Yes
Ainnesota VPK/SRP	Yes	Yes <sup>23</sup>	Yes	Yes	Yes <sup>23</sup>
Aississippi	Yes	Yes	No	Yes	Yes
lissouri PP	No	Yes	No	No	No
	No	Yes	No	No	No
Aissouri Pre-K FF	Yes <sup>13</sup>		No	No	No
Iontana		No			
lebraska	No	No	No	No	Yes
Vevada	Yes	No	No	No	Yes
New Jersey Abbott	Yes	No	Yes	No	Yes
lew Jersey ECPA	Yes	No	Yes	No	Yes
lew Jersey ELLI	Yes	No	Yes	No	Yes
lew Mexico	Yes	No	No	No <sup>17</sup>	Yes
lew York	Yes	No	No	No	Yes
Iorth Carolina	Yes	Yes	No	No	Yes
Jorth Dakota	No	No	No	No	No
Dhio	Yes	No	No	No <sup>14</sup>	Yes
Oklahoma	Yes	Yes	No	No	Yes
Dregon Pre-K	Yes	No	No	No	No
Dregon Preschool Promise	Yes	Yes	Yes	No	Yes
ennsylvania RTL	Yes	No	Yes <sup>7</sup>	No <sup>7</sup>	Yes <sup>7</sup>
ennsylvania HSSAP	Yes	Yes	Yes	No	Yes
ennsylvania K4 & SBPK	Yes	No	Yes	No	Yes <sup>7</sup>
ennsylvania PKC	Yes	No	Yes <sup>18</sup>	No	Yes <sup>18</sup>
,	Yes	Yes	Yes	No	Yes
hode Island	Yes	Yes	Yes <sup>23</sup>	No <sup>23</sup>	Yes
outh Carolina					
ennessee	Yes	Yes <sup>18</sup>	No	Yes	Yes
exas	No	Yes	Yes	No	Yes
'ermont	Yes	No	No	No	Yes
irginia	Yes	Yes <sup>22</sup>	Yes	No <sup>22</sup>	Yes
Vashington	Yes	Yes	Yes	Yes <sup>21</sup>	Yes
Vest Virginia	Yes	Yes	No	Yes	Yes
Visconsin 4K	Yes	No	No	No	No
Visconsin HdSt	Yes	No	No	No	No
	No	Yes	Yes	Yes	Yes

## CURRICULUM

## STATE SUPPORTS FOR CURRICULUM DECISION-MAKING AND IMPLEMENTATION

STATE	SEA/Office of Early Learning sponsored training	On-going technical a ssistance on curriculum implementation	Funding to support curriculum implementation/ training	Other supports
Alabama	Yes <sup>27</sup>	Yes <sup>27</sup>	Yes	Yes <sup>27</sup>
laska	No	No	Yes <sup>14</sup>	No
rizona	No	Yes <sup>26</sup>	Yes	No
rkansas	Yes <sup>21</sup>	Yes <sup>21</sup>	Yes <sup>21</sup>	Yes <sup>21</sup>
alifornia CSPP	Yes <sup>24</sup>	Yes <sup>24</sup>	No	Yes <sup>24</sup>
alifornia TK	Yes	Yes	Yes	Yes <sup>17</sup>
olorado	No	No	No	No
onnecticut CDCC	Yes	Yes	Yes	Yes <sup>16</sup>
onnecticut SR	Yes	Yes	Yes	Yes <sup>20</sup>
onnecticut Smart Start	Yes	Yes	Yes	Yes <sup>16</sup>
elaware	Yes	Yes <sup>18</sup>	Yes	No
listrict of Columbia	Yes	Yes	Yes	No
lorida	No	No	No	No
eorgia	No	No	Yes	Yes
awaii	Yes	Yes	Yes	No
inois	Yes	Yes	Yes	Yes <sup>15</sup>
wa Shared Visions	Yes	No	Yes <sup>22</sup>	No
wa Shared Visions	No	No	Yes <sup>20</sup>	No
ansas Preschool Pilot	No	Yes	Yes	Yes <sup>29</sup>
	No	Yes	Yes	Yes <sup>26</sup>
ansas PA AR	Yes	Yes	YesYes	Yes <sup>20</sup>
entucky	Yes	Yes		Yes
ouisiana 8(g)			Yes	
ouisiana LA 4	Yes	Yes	Yes	Yes
ouisiana NSECD	Yes	Yes	Yes	Yes
laine	Yes	Yes	No	No
laryland	Yes	Yes	Yes	No
lassachusetts UPK	No <sup>16</sup>	No <sup>16</sup>	Yes	Yes <sup>16</sup>
assachusetts Chapter 70	Yes	Yes	Yes	No
lichigan	No	No	Yes <sup>25</sup>	Yes <sup>25</sup>
linnesota HdSt	Yes	Yes	No	No
linnesota VPK/SRP	Yes <sup>23</sup>	Yes	Yes	No
lississippi	Yes	Yes	Yes	Yes
lissouri PP	No	No	Yes	No
lissouri Pre-K FF	No	No	Yes	No
lontana	Yes	Yes <sup>13</sup>	Yes	Yes <sup>13</sup>
ebraska	Yes	No	No	No
evada	Yes	Yes	No	No
ew Jersey Abbott	No	No	Yes	No
ew Jersey ECPA	No	No	Yes	No
ew Jersey ELLI	No	No	Yes	No
ew Mexico	Yes	Yes	Yes	Yes
ew York	Yes	No	Yes	Yes <sup>18</sup>
orth Carolina	Yes	Yes	Yes	Yes <sup>17</sup>
orth Dakota	No	No	No	No
hio	Yes	Yes	No	Yes
Iklahoma	Yes	Yes	Yes	Yes <sup>20</sup>
	Yes	Yes	Yes	No
regon Pre-K regon Preschool Promise	No	No	Yes	No
0	Yes <sup>7</sup>	No <sup>7</sup>	No	Yes
ennsylvania RTL				
ennsylvania HSSAP	No Yes <sup>7</sup>	No	No	No
ennsylvania K4 & SBPK		No	No	No
ennsylvania PKC	No	No	Yes	Yes
node Island	Yes	Yes	Yes	No
outh Carolina	Yes	Yes	Yes	No
ennessee	Yes <sup>18</sup>	Yes <sup>18</sup>	Yes <sup>18</sup>	No
exas	No	No	No	No
ermont	Yes <sup>18</sup>	Yes <sup>18</sup>	Yes <sup>18</sup>	Yes
rginia	Yes	Yes	Yes	No
/ashington	Yes <sup>21</sup>	Yes	Yes	Yes <sup>21</sup>
'est Virginia	No	Yes	Yes	No
lisconsin 4K	Yes	Yes <sup>20</sup>	No	Yes <sup>20</sup>
/isconsin HdSt	No	No	No	Yes <sup>14</sup>
		Yes	Yes	

STATE Alabama Alaska Arizona 25% of Lead T Arkansas California CSPP California TK Colorado Connecticut CDCC Connecticut SR Connecticut SR Connecticut Smart Start Delaware District of Columbia Florida Georgia Hawaii Illinois Iowa Shared Visions Iowa Shared Visions Iowa SWVPP Kansas Preschool Pilot Kansas PA AR Kentucky Louisiana LA 4 Louisiana NSECD Maine Maryland Massachusetts Chapter 70 Michigan Minnesota HdSt Minnesota HdSt Minnesota HdSt Minnesota VFK/SRP Missisippi Missouri PP Missouri PP Missouri PP-KFF Montana Nebraska Nevada New Jersey Abbott New Jersey ELLI New Mexico New York North Carolina North Dakota Ohio Oklahoma Oregon Pre-K Pennsylvania RTL Pennsylvania RSAP Pennsylvania RSAP Pennsylvania RSAP Vermont Vermont	Minimum lead teacher degree requirement BA (public and nonpublic) <sup>28</sup>
AlaskaArizona25% of Lead TArkansasCalifornia CSPPCalifornia TKColoradoConnecticut CDCCConnecticut SRConnecticut Smart StartDelawareDistrict of ColumbiaFloridaGeorgiaHawaiiIllinoisIllinoisIowa Shared VisionsIllinoisIowa Shared VisionsIllinoisLouisiana R(g)Louisiana R(g)Louisiana LA 4Louisiana NSECDMaineMassachusetts UPKMassachusetts UPKMassachusetts Chapter 70MichiganIllinoisMinnesota HdStMinnesota HdStMinnesota VK/SRPMississippiMissouri PPMissouri PPMissouri PPNew Jersey ELLINew Jersey ELLINew Jersey ELLINew MexicoNew Jersey ELLINew MexicoNew Jersey PCPANorth CarolinaOregon Pre-KOregon Pre-KPennsylvania HSAPPennsylvania RTLPennsylvania RTLPennsylvania RTLPennsylvania RTLPennsylvania RTLPennsylvania RTLPennsylvania RKCRhode IslandSouth CarolinaCarolinaTennesseeTexas	BA (public and nonpublic) <sup>28</sup>
Arizona25% of Lead TArkansasCalifornia CSPPCalifornia TKColoradoConnecticut CDCCConnecticut Smart StartDelawareDistrict of ColumbiaFloridaGeorgiaadawaiiGeorgiadiseachusetts UPKGeorgiaMinesota HdStGeorgiaMinesota VPK/SRPGeorgiaMissouri Pre-K	
Arkansas California CSPP California TK Colorado Connecticut CDCC Connecticut SR Connecticut SR Connecticut Smart Start Delaware District of Columbia Florida Georgia Hawaii Illinois Iowa Shared Visions Iowa Shared Visions Iowa Shared Visions Iowa SWVPP Kansas Preschool Pilot Kansas PA AR Kentucky Louisiana Kg() Louisiana LA 4 Louisiana NSECD Maine Maryland Massachusetts UPK Massachusetts Chapter 70 Michigan Minnesota HdSt Minnesota HdSt Minnesota VPK/SRP Mississippi Missouri PP Missouri PP Missouri PP Missouri PP Missouri Pre-K FF Montana Nebraska Nevada New Jersey Abbott New Jersey ECPA New Jersey ECPA New Jersey ELLI New Mexico New York North Carolina North Dakota Ohio Oklahoma Oregon Preschool Promise Pennsylvania RTL Pennsylvania RTL Pennsylvania PKC Rhode Island South Carolina Tennessee Texas	BA (public); AA (for Head Start programs) <sup>15</sup>
California CSPP California TK Colorado Connecticut CDCC Connecticut SR Connecticut SR Connecticut Smart Start Delaware District of Columbia Florida Georgia Hawaii Illinois owa Shared Visions owa Shared Visions owa SWVPP Kansas Preschool Pilot Kansas PA AR Kentucky Louisiana LA 4 Louisiana NSECD Maine Maryland Massachusetts UPK Massachusetts UPK Massachusetts Chapter 70 Michigan Minnesota HdSt Minnesota HdSt Minnesota VFK/SRP Mississippi Missouri PP Missouri	Teachers and Administrators must have 12 ECE credits or a Certificate of Completion in ECE or CD, or a CDA (public and nonpublic
California TK Colorado Connecticut CDCC Connecticut SR Connecticut Smart Start Delaware District of Columbia Florida Georgia Hawaii Ilinois owa Shared Visions owa Shared Visions owa SWVPP Cansas Preschool Pilot Kansas PA AR Kentucky Louisiana 8(g) Louisiana 8(g) Louisiana 8(g) Louisiana NSECD Maine Maryland Massachusetts UPK Massachusetts UPK Massachusetts Chapter 70 Michigan Minnesota HdSt Minnesota VPK/SRP Missispipi Missouri PP Missouri PP Mis	BA, AA beyond the first classroom at a site (public and nonpublic) <sup>22</sup>
Colorado Connecticut CDCC Connecticut SR Connecticut SR Connecticut Smart Start Delaware District of Columbia Florida Georgia Hawaii Illinois Iowa Shared Visions Iowa Shared Visions Iowa SWVPP Kansas Preschool Pilot Kansas PA AR Kentucky Louisiana K(g) Louisiana LA 4 Louisiana NSECD Maine Maryland Massachusetts UPK Massachusetts UPK Massachusetts Chapter 70 Michigan Minnesota HdSt Minnesota VFK/SRP Missisippi Missouri PP Missouri PP Missouri PP Missouri PP Missouri PPE Missouri PP Missouri PP Missouri PPE Missouri PP	California Child Development Associate Teacher Permit (public and nonpublic) <sup>25</sup>
Connecticut CDCC Connecticut SR Connecticut Smart Start Delaware District of Columbia Florida Georgia Hawaii Illinois owa Shared Visions owa Shared Visions owa SWVPP Cansas Preschool Pilot Cansas PA AR Centucky Louisiana LA 4 Louisiana NSECD Maine Maryland Massachusetts UPK Massachusetts UPK Massachusetts UPK Massachusetts Chapter 70 Michigan Minnesota HdSt Minnesota HdSt Minnesota VPK/SRP Missisippi Missouri PP Missouri P	BA (public) <sup>18</sup>
Connecticut SR Connecticut Smart Start Delaware District of Columbia Florida Georgia Hawaii Illinois owa Shared Visions owa SWVPP Kansas Preschool Pilot Kansas PA AR Kentucky Louisiana 8(g) Louisiana LA 4 Louisiana NSECD Maine Maryland Massachusetts UPK Massachusetts UPK Massachusetts Chapter 70 Michigan Minnesota HdSt Minnesota HdSt Minnesota VPK/SRP Missisippi Missouri PP Missouri PP Montana Nebraska Nevada New Jersey Abbott New Jersey ECPA New Jersey ECPA New Jersey ELLI New Mexico New York North Carolina North Dakota Dhio Dklahoma Dregon Pre-K Dregon Pre-K Pennsylvania RTL Pennsylvania RTL Pennsylvania K4 & SBPK Pennsylvania K4 & SBPK Pennsylvania PKC Rhode Island South Carolina Tennessee Texas	Early Childhood Teacher (public and nonpublic) <sup>25</sup>
Connecticut SR Connecticut Smart Start Delaware District of Columbia Florida Georgia Hawaii Illinois Iowa Shared Visions Iowa Shared Visions Iowa SWVPP Kansas Preschool Pilot Kansas PA AR Kentucky Louisiana 8(g) Louisiana LA 4 Louisiana NSECD Maine Maryland Massachusetts UPK Massachusetts Chapter 70 Michigan Minnesota HdSt Minnesota HdSt Minnesota VPK/SRP Missisippi Missouri PP Missouri PP Missouri PP Missouri PP Missouri PP Missouri PP Missouri PP Missouri PP Missouri PP Montana Nebraska Nevada New Jersey Abbott New Jersey ECPA New Jersey ECPA New Jersey ELLI New Mexico New York North Carolina North Dakota Ohio Oklahoma Oregon Pre-K Oregon Preschool Promise Pennsylvania RTL Pennsylvania K4 & SBPK Pennsylvania K4 & SBPK Pennsylvania PKC Rhode Island South Carolina	CDA plus 12 Early Childhood credits (nonpublic) <sup>17</sup>
Connecticut Smart Start Delaware District of Columbia Florida Georgia Hawaii Ilinois owa Shared Visions owa SwYPP Kansas Preschool Pilot Kansas PA AR Kentucky Louisiana LA 4 Louisiana NSECD Maine Maryland Massachusetts UPK Massachusetts Chapter 70 Michigan Minnesota HdSt Minnesota HdSt Minnesota VPK/SRP Missisippi Missouri PP Missouri PP Mi	CDA plus 12 Early Childhood credits (public and nonpublic) <sup>21</sup>
Delaware District of Columbia Florida Georgia Hawaii Illinois Iowa Shared Visions Iowa SWVPP Kansas Preschool Pilot Kansas PA AR Kentucky Louisiana LA 4 Louisiana NSECD Maine Maryland Massachusetts UPK Massachusetts Chapter 70 Michigan Minnesota HdSt Minnesota VPK/SRP Missispipi Missouri PP Missouri PP Missouri PP-K FF Montana Nebraska Nevada New Jersey Abbott New Jersey ELLI New Mexico New York North Carolina North Dakota Oregon Pre-K Oregon Pre-K Oregon Pre-K Pennsylvania HSSAP Pennsylvania K4 & SBPK Pennsylvania K4 & SBPK Pennsylvania PKC Rhode Island South Carolina Tennessee Texas	BA (public)
District of Columbia Florida Georgia Hawaii Illinois	BA (public); AA with at least 50% BA (nonpublic) <sup>19</sup>
Florida Georgia Hawaii Illinois Iowa Shared Visions Iowa SWVPP Kansas Preschool Pilot Kansas PA AR Kentucky Louisiana 8(g) Louisiana LA 4 Louisiana NSECD Maine Maryland Massachusetts UPK Massachusetts Chapter 70 Michigan Minnesota HdSt Minnesota HdSt Minnesota VPK/SRP Missispipi Missouri PP Missouri PP Missouri PP Missouri Pre-K FF Montana Nebraska Nevada New Jersey Abbott New Jersey ELLI New Mexico New York North Carolina North Dakota Ohio Oklahoma Oregon Pre-K Pennsylvania RTL Pennsylvania K4 & SBPK Pennsylvania PKC Rhode Island South Carolina Tenessee Texas	BA (DCPS and CBO); Determined locally (PCS) <sup>16</sup>
Georgia Hawaii Hawaii Hawaii Hawaii Hawaii Hawaii Hinois Iowa Shared Visions Iowa SWVPP Kansas Preschool Pilot Kansas PA AR Kentucky Louisiana 8(g) Louisiana LA 4 Louisiana NSECD Maine Maryland Massachusetts UPK Massachusetts Chapter 70 Michigan Minnesota HdSt Minnesota VPK/SRP Missisippi Missouri PP Miss	BA (summer); CDA or equivalent plus specified training (school year) <sup>17</sup>
Hawaii Illinois Iowa Shared Visions Iowa SWVPP Kansas Preschool Pilot Kansas PA AR Kentucky Louisiana 8(g) Louisiana NSECD Maine Maryland Massachusetts UPK Massachusetts Chapter 70 Michigan Minnesota HdSt Minnesota VPK/SRP Mississippi Missouri PP Missouri PP- Missouri PP- Montana Nebraska Nevada New Jersey Abbott New Jersey ECPA New Jersey ECPA New Jersey ELLI New Mexico New York North Carolina North Dakota Ohio Oklahoma Oregon Pre-K Oregon Preschool Promise Pennsylvania RTL Pennsylvania K4 & SBPK Pennsylvania PKC Rhode Island South Carolina Tennessee Texas	BA (summer), CDA of equivalent plus spectried training (school year) BA (public and nonpublic) <sup>23</sup>
llinois owa Shared Visions owa SWVPP Kansas Preschool Pilot Kansas PA AR Kentucky Louisiana 8(g) Louisiana LA 4 Louisiana NSECD Maine Maryland Massachusetts UPK Massachusetts Chapter 70 Michigan Minnesota HdSt Minnesota HdSt Minnesota VPK/SRP Missouri PP Missouri PP Missouri PP- Missouri PP- Missouri PP- Missouri PP- Missouri PP- Missouri PP Missouri P	
owa Shared Visions owa SWVPP Kansas Preschool Pilot Kansas PA AR Kentucky Louisiana 8(g) Louisiana LA 4 Louisiana NSECD Maine Maryland Massachusetts UPK Massachusetts Chapter 70 Michigan Minnesota HdSt Minnesota VPK/SRP Missouri PP Missouri PP Missouri PP Missouri PP Missouri PP Missouri PP Missouri PP Missouri PP Missouri PP Missouri PP Montana Nebraska Nevada New Jersey Abbott New Jersey Abbott New Jersey ELLI New Mexico New Jersey ELLI New Mexico New York North Carolina North Dakota Ohio Oklahoma Dregon Pre-K Dregon Preschool Promise Pennsylvania RTL Pennsylvania K4 & SBPK Pennsylvania K4 & SBPK Pennsylvania PKC Rhode Island South Carolina	BA (public)
owa SWVPP Kansas Preschool Pilot Kansas PA AR Kentucky Louisiana 8(g) Louisiana LA 4 Louisiana NSECD Maine Maryland Massachusetts UPK Massachusetts Chapter 70 Michigan Minnesota HdSt Minnesota VPK/SRP Mississippi Missouri Pre-K FF Montana Nebraska Nevada New Jersey Abbott New Jersey ELLI New Mexico New Jersey ELLI New Mexico New York North Carolina North Dakota Ohio Oklahoma Dregon Pre-K Dregon Pre-K Pennsylvania RTL Pennsylvania K4 & SBPK Pennsylvania PKC Rhode Island South Carolina Tennessee Texas	BA (public and nonpublic) <sup>14</sup>
Kansas Preschool Pilot Kansas Preschool Pilot Kansas PA AR Kentucky Louisiana 8(g) Louisiana LA 4 Louisiana NSECD Maine Maryland Massachusetts UPK Massachusetts Chapter 70 Michigan Minnesota HdSt Minnesota VPK/SRP Mississippi Missouri PP Missouri PP Missouri PP Missouri PP Missouri PP Missouri PP Missouri PP Missouri PP Montana Nebraska Nevada New Jersey Abbott New Jersey ECPA New Jersey ELLI New Mexico New York North Carolina North Dakota Dhio Dklahoma Dregon Pre-K Dregon Preschool Promise Pennsylvania RTL Pennsylvania K4 & SBPK Pennsylvania PKC Rhode Island South Carolina Tennessee Texas	BA (public); AA (nonpublic) <sup>23</sup>
Kansas PA AR         Kentucky         Louisiana 8(g)         Louisiana LA 4         Louisiana NSECD         Maine         Maryland         Massachusetts UPK         Massachusetts UPK         Massachusetts Chapter 70         Michigan         Minnesota HdSt         Minnesota VPK/SRP         Missouri PP         Missouri PP         Missouri Pre-K FF         Montana         Nebraska         New Jersey Abbott         New Jersey ECPA         New Jersey ECPA         New Jersey ELLI         New Mexico         New York         North Carolina         North Carolina         Oregon Pre-K         Oregon Preschool Promise         Pennsylvania RTL         Pennsylvania K4 & SBPK         Pennsylvania K4 & SBPK         Pennsylvania K4 & SBPK         Pennsylvania K4 & SBPK         Pennsylvania PKC         Rhode Island         South Carolina         Tennessee         Tennessee         Tennessee	BA (public and nonpublic) <sup>21</sup>
Kentucky         Louisiana 8(g)         Louisiana NSECD         Maine         Maryland         Massachusetts UPK         Massachusetts UPK         Massachusetts UPK         Massachusetts UPK         Massachusetts UPK         Massachusetts UPK         Massachusetts Chapter 70         Michigan         Minnesota HdSt         Minnesota VPK/SRP         Missouri PP         Missouri PP         Missouri PP         Missouri PP         Montana         Nebraska         New Jersey Abbott         New Jersey ECPA         New Jersey ECPA         New Jersey ELLI         New Mexico         New York         North Carolina         North Carolina         North Carolina         Oregon Pre-K         Dregon Preschool Promise         Pennsylvania RTL         Pennsylvania K4 & SBPK         Pennsylvania KC         Rhode Island         South Carolina         Fennessee         Fexas	BA (public and nonpublic) <sup>30</sup>
Jouisiana 8(g) Jouisiana IA 4 Jouisiana NSECD Maine Maryland Massachusetts UPK Massachusetts UPK Massachusetts Chapter 70 Michigan Minnesota HdSt Minnesota VPK/SRP Mississippi Missouri PP Missouri PP Missouri Pre-K FF Montana Nebraska Nevada New Jersey Abbott New Jersey Abbott New Jersey ECPA New Jersey ECPA New Jersey ELLI New Mexico New York North Carolina North Dakota Ohio Oklahoma Oregon Pre-K Dregon Pre-K Dregon Pre-K Dregon Pre-K Dregon Pre-K Pennsylvania RTL Pennsylvania K4 & SBPK Pennsylvania FKC Rhode Island South Carolina Tennessee Texas	BA (public and nonpublic) <sup>27</sup>
Jouisiana LA 4 Jouisiana NSECD Maine Maryland Massachusetts UPK Massachusetts Chapter 70 Michigan Minnesota HdSt Minnesota VPK/SRP Mississippi Missouri PP Missouri PP- Missouri Pre-K FF Montana Nebraska Nevada New Jersey Abbott New Jersey Abbott New Jersey ECPA New Jersey ECPA New Jersey ECPA New Jersey ECPA New Jersey ELLI New Mexico New York North Carolina North Dakota Ohio Oklahoma Oregon Pre-K Oregon Pre-K Oregon Pre-K Oregon Pre-K Oregon Pre-K Pennsylvania RTL Pennsylvania K4 & SBPK Pennsylvania PKC Rhode Island South Carolina Tennessee Texas	BA (public and nonpublic) <sup>23</sup>
Louisiana NSECD Maine Maryland Massachusetts UPK Massachusetts UPK Massachusetts Chapter 70 Michigan Minnesota HdSt Minnesota VPK/SRP Mississippi Missouri PP Missouri PP- Kissouri Pre-K FF Montana Nebraska Nevada New Jersey Abbott New Jersey Abbott New Jersey Abbott New Jersey ECPA New Jersey ECPA New Jersey ECPA New Jersey ELLI New Mexico New York North Carolina North Dakota Ohio Oklahoma Oregon Pre-K Oregon Pre-K Oregon Pre-K Oregon Pre-K Oregon Pre-K Pennsylvania RTL Pennsylvania K4 & SBPK Pennsylvania PKC Rhode Island South Carolina Tennessee Texas	BA (public)
Maine Maryland Massachusetts UPK Massachusetts Chapter 70 Michigan Minnesota HdSt Minnesota VPK/SRP Mississippi Missouri PP Missouri Pre-K FF Montana Nebraska Nevada Nevada New Jersey Abbott New Jersey Abbott New Jersey Abbott New Jersey ECPA New Jersey ECPA New Jersey ELLI New Mexico New York North Carolina North Dakota Ohio Oklahoma Oregon Pre-K Oregon Pre-K Oregon Pre-K Oregon Pre-K Oregon Pre-K Oregon Pre-K Pennsylvania RTL Pennsylvania K4 & SBPK Pennsylvania PKC Rhode Island South Carolina Tennessee Texas	BA (public) <sup>15</sup>
Maryland Massachusetts UPK Massachusetts Chapter 70 Michigan Minnesota HdSt Minnesota VPK/SRP Mississippi Missouri PP Missouri Pre-K FF Montana Nebraska Nevada New Jersey Abbott New Jersey Abbott New Jersey ECPA New Jersey ECPA New Jersey ELLI New Mexico New York North Carolina North Dakota Ohio Oklahoma Oregon Pre-K Oregon Pre-K Oregon Pre-K Oregon Pre-K Oregon Pre-K Oregon Pre-K Pennsylvania RTL Pennsylvania K4 & SBPK Pennsylvania PKC Rhode Island South Carolina Tennessee Texas	BA (nonpublic)
Massachusetts UPK Massachusetts Chapter 70 Michigan Minnesota HdSt Minnesota VPK/SRP Mississippi Missouri PP Missouri Pre-K FF Montana Nebraska Nevada New Jersey Abbott New Jersey Abbott New Jersey ECPA New Jersey ECPA New Jersey ELLI New Mexico New York North Carolina North Dakota Ohio Oklahoma Oregon Pre-K Oregon Preschool Promise Pennsylvania HSSAP Pennsylvania HSSAP Pennsylvania K4 & SBPK Pennsylvania PKC Rhode Island South Carolina Tennessee Texas	BA (public and nonpublic) <sup>14</sup>
Massachusetts Chapter 70 Michigan Minnesota HdSt Minnesota VPK/SRP Mississippi Missouri PP Missouri Pre-K FF Montana Nebraska Nevada New Jersey Abbott New Jersey Abbott New Jersey ECPA New Jersey ECPA New Jersey ELLI New Mexico New York North Carolina North Dakota Ohio Oklahoma Oregon Pre-K Oregon Preschool Promise Pennsylvania RTL Pennsylvania K4 & SBPK Pennsylvania PKC Rhode Island South Carolina Tennessee Texas	BA (public and nonpublic)
Michigan Minnesota HdSt Minnesota VPK/SRP Missisippi Missouri PP Missouri PP Missouri Pre-K FF Montana Nebraska Nevada New Jersey Abbott New Jersey Abbott New Jersey ECPA New Jersey ECPA New Jersey ECPA New Jersey ELLI New Mexico New York North Carolina North Dakota Ohio Oklahoma Oregon Pre-K Oregon Pre-K Oregon Preschool Promise Pennsylvania RTL Pennsylvania K4 & SBPK Pennsylvania K4 & SBPK Pennsylvania PKC Rhode Island South Carolina Tennessee Texas	BA (public); High school diploma or equivalent (nonpublic) <sup>17</sup>
Minnesota HdSt Minnesota VPK/SRP Missispipi Missouri PP Missouri PP Missouri Pre-K FF Montana Nebraska Nevada New Jersey Abbott New Jersey Abbott New Jersey ECPA New Jersey Abbott New Jersey ECPA New Jersey Abbott New Jersey ECPA New Jersey Abbott New Je	BA (public) <sup>14</sup>
Minnesota HdSt Minnesota VPK/SRP Missispipi Missouri PP Missouri PP Missouri Pre-K FF Montana Nebraska Nevada New Jersey Abbott New Jersey Abbott New Jersey ECPA New Jersey Abbott New Jersey ECPA New Jersey Abbott New Jersey ECPA New Jersey Abbott New Je	BA (public and nonpublic) <sup>26</sup>
Mississippi Missouri PP Missouri Pre-K FF Montana Nebraska Nevada New Jersey Abbott New Jersey Abbott New Jersey ECPA New Jersey ECPA New Jersey ELLI New Mexico New York North Carolina North Dakota Ohio Oklahoma Oregon Pre-K Dregon Pre-K Dregon Pre-K Dregon Pre-K Dregon Preschool Promise Pennsylvania RTL Pennsylvania HSSAP Pennsylvania K4 & SBPK Pennsylvania K4 & SBPK Pennsylvania PKC Rhode Island South Carolina Tennessee Texas	BA (public); AA (nonpublic) <sup>25</sup>
Mississippi Missouri PP Missouri Pre-K FF Montana Nebraska Nevada New Jersey Abbott New Jersey Abbott New Jersey ECPA New Jersey ELLI New Mexico New York North Carolina North Dakota Ohio Oklahoma Oregon Pre-K Oregon Pre-K Oregon Preschool Promise Pennsylvania RTL Pennsylvania HSSAP Pennsylvania K4 & SBPK Pennsylvania PKC Rhode Island South Carolina Tennessee Texas	Other (public and nonpublic) <sup>24</sup>
Missouri PP Missouri PP Missouri Pre-K FF Montana Nebraska Nevada New Jersey Abbott New Jersey ECPA New Jersey ECPA North Carolina Tennessee Texas	BA (public and nonpublic) <sup>15</sup>
Missouri Pre-K FF Montana Nebraska Nevada New Jersey Abbott New Jersey ECPA New Jersey ECPA New Jersey ELLI New Mexico New York North Carolina North Dakota Ohio Oklahoma Oregon Pre-K Oregon Pre-K Oregon Preschool Promise Pennsylvania RTL Pennsylvania HSSAP Pennsylvania K4 & SBPK Pennsylvania FKC Rhode Island South Carolina Tennessee Texas	BA (public and nonpublic) <sup>18</sup>
Montana Nebraska Nevada New Jersey Abbott New Jersey ECPA New Jersey ECPA New Jersey ELLI New Mexico New York North Carolina North Dakota Ohio Oklahoma Oregon Pre-K Oregon Pre-K Oregon Pre-K Oregon Preschool Promise Pennsylvania RTL Pennsylvania RTL Pennsylvania K4 & SBPK Pennsylvania FXC Rhode Island South Carolina Tennessee Texas	BA (public)
Nebraska Nevada New Jersey Abbott New Jersey ECPA New Jersey ELLI New Mexico New York North Carolina North Dakota Ohio Oklahoma Oregon Pre-K Oregon Pre-K Oregon Preschool Promise Pennsylvania RTL Pennsylvania RTL Pennsylvania K4 & SBPK Pennsylvania PKC Rhode Island South Carolina Tennessee Texas	BA (public and nonpublic) <sup>14</sup>
Nevada New Jersey Abbott New Jersey ECPA New Jersey ELLI New Mexico New York North Carolina North Dakota Ohio Oklahoma Oregon Pre-K Oregon Pre-K Oregon Preschool Promise Pennsylvania RTL Pennsylvania RTL Pennsylvania HSSAP Pennsylvania K4 & SBPK Pennsylvania PKC Rhode Island South Carolina Tennessee Texas	BA (public and nonpublic)
New Jersey Abbott New Jersey ECPA New Jersey ELLI New Mexico New York North Carolina North Dakota Ohio Oklahoma Oregon Pre-K Oregon Pre-K Oregon Pre-K Oregon Preschool Promise Pennsylvania RTL Pennsylvania HSSAP Pennsylvania HSSAP Pennsylvania K4 & SBPK Pennsylvania PKC Rhode Island South Carolina Tennessee Texas	
New Jersey ECPA New Jersey ELLI New Mexico New York North Carolina North Dakota Ohio Oklahoma Oregon Pre-K Oregon Pre-K Oregon Preschool Promise Pennsylvania RTL Pennsylvania RTL Pennsylvania HSSAP Pennsylvania K4 & SBPK Pennsylvania PKC Rhode Island South Carolina Tennessee Texas	BA (public and nonpublic) BA (public and nonpublic)
New Jersey ELLI New Mexico New York North Carolina North Dakota Ohio Oklahoma Oregon Pre-K Oregon Preschool Promise Pennsylvania RTL Pennsylvania HSSAP Pennsylvania HSSAP Pennsylvania K4 & SBPK Pennsylvania PKC Rhode Island South Carolina Tennessee Texas	
New Mexico New York North Carolina North Dakota Ohio Oklahoma Oregon Pre-K Oregon Preschool Promise Pennsylvania RTL Pennsylvania HSSAP Pennsylvania K4 & SBPK Pennsylvania PKC Rhode Island South Carolina Tennessee Texas	BA (public and nonpublic)
New York North Carolina North Dakota Ohio Oklahoma Oregon Pre-K Oregon Preschool Promise Pennsylvania RTL Pennsylvania HSSAP Pennsylvania K4 & SBPK Pennsylvania PKC Rhode Island South Carolina Tennessee Texas	BA (public and nonpublic)
North Carolina North Dakota Ohio Oklahoma Oregon Pre-K Oregon Preschool Promise Pennsylvania RTL Pennsylvania HSSAP Pennsylvania K4 & SBPK Pennsylvania PKC Rhode Island South Carolina Tennessee Texas	BA (public); High school diploma or equivalent (nonpublic) <sup>18</sup>
North Dakota Ohio Oklahoma Oregon Pre-K Oregon Preschool Promise Pennsylvania RTL Pennsylvania HSSAP Pennsylvania K4 & SBPK Pennsylvania PKC Rhode Island South Carolina Tennessee Texas	BA (public and nonpublic) <sup>19</sup>
Ohio Oklahoma Oregon Pre-K Oregon Preschool Promise Pennsylvania RTL Pennsylvania HSSAP Pennsylvania K4 & SBPK Pennsylvania PKC Rhode Island South Carolina Tennessee Texas	BA (public and nonpublic) <sup>18</sup>
Oklahoma Oregon Pre-K Oregon Preschool Promise Pennsylvania RTL Pennsylvania HSSAP Pennsylvania K4 & SBPK Pennsylvania PKC Rhode Island South Carolina Tennessee Texas	BA (public and nonpublic) <sup>13</sup>
Oregon Pre-K Oregon Preschool Promise Pennsylvania RTL Pennsylvania HSSAP Pennsylvania K4 & SBPK Pennsylvania PKC Rhode Island South Carolina Tennessee Texas	AA (public and nonpublic) <sup>15</sup>
Oregon Preschool Promise Pennsylvania RTL Pennsylvania HSSAP Pennsylvania K4 & SBPK Pennsylvania PKC Rhode Island South Carolina Tennessee Texas	BA (public) <sup>21</sup>
Pennsylvania RTL Pennsylvania HSSAP Pennsylvania K4 & SBPK Pennsylvania PKC Rhode Island South Carolina Tennessee Texas	AA (public and nonpublic) <sup>14</sup>
Pennsylvania HSSAP Pennsylvania K4 & SBPK Pennsylvania PKC Rhode Island South Carolina Tennessee Texas	CDA (public and nonpublic) <sup>19</sup>
Pennsylvania K4 & SBPK Pennsylvania PKC Rhode Island South Carolina Tennessee Texas	BA (public); AA (nonpublic)
Pennsylvania PKC Rhode Island South Carolina Tennessee Texas	AA (public and nonpublic) <sup>14</sup>
Rhode Island South Carolina Tennessee Texas	BA (public and nonpublic)
Rhode Island South Carolina Tennessee Texas	BA (public and nonpublic) <sup>19</sup>
South Carolina Tennessee Texas	BA (public and nonpublic) <sup>16</sup>
Tennessee Texas	BA (public); AA (nonpublic) <sup>24</sup>
Texas	BA (public and nonpublic)
	BA (public and nonpublic)
	BA (public); BA for one teacher per center (nonpublic) <sup>19</sup>
Virginia	BA (public); Bigh school diploma or equivalent (nonpublic) <sup>23</sup>
Washington	AA (public and nonpublic) <sup>22</sup>
West Virginia	BA (public and nonpublic) <sup>20</sup>
Wisconsin 4K	BA (public and nonpublic) <sup>21</sup>
Wisconsin HdSt	AA (nonpublic) <sup>15</sup>
Guam	AA (public)

	TERSONNEE
STATE	Required lead teacher degree specialization
Alabama	Early Childhood Education, Child Development, Preschool Special Education (public and nonpublic)29
Alaska	Other (public); Other, per Federal Head Start (nonpublic) <sup>15</sup>
Arizona	Other (public and nonpublic) <sup>27</sup>
Arkansas	Early Childhood Education, Child Development, Elementary Education, Preschool Special Education, Special Education (public and nonpublic) <sup>22</sup>
California CSPP	Early Childhood Education, Child Development (public and nonpublic) <sup>25</sup>
California TK	Early Childhood Education, Child Development, Elementary Education (public)
Colorado	Early Childhood Education, Child Development, Other (public and nonpublic) <sup>25</sup>
Connecticut CDCC	Early Childhood Education, Child Development (nonpublic) <sup>17</sup>
Connecticut SR	Early Childhood Education, Child Development, Preschool Special Education (public); Early Childhood Education, Child Development, Special Education (nonpublic) <sup>21</sup>
Connecticut Smart Start	Other (public) <sup>17</sup>
Delaware	Early Childhood Education, Child Development, Preschool Special Education (public and nonpublic) <sup>19</sup>
District of Columbia	Elementary Education (DCPS); Early Childhood Education, Child Development (CBO); Determined locally (PCS) <sup>16</sup>
Florida	Other (public and nonpublic) <sup>17</sup>
Georgia	Early Childhood Education, Child Development, Elementary Education, Preschool Special Education, Special Education (public and nonpublic) <sup>23</sup>
Hawaii	Elementary Education (public) <sup>16</sup>
Illinois	Early Childhood Education, Special Education (public and nonpublic)
Iowa Shared Visions	Early Childhood Education, Child Development, Elementary Education, Preschool Special Education (public); Early Childhood Education, Child Development, Elementary Education, Preschool Special Education, Other (nonpublic) <sup>23</sup>
Iowa SWVPP	Early Childhood Education, Child Development, Elementary Education, Preschool Special Education, Special Education (public and nonpublic) <sup>21</sup>
Kansas Preschool Pilot	Early Childhood Education, Child Development, Elementary Education (public and nonpublic) <sup>30</sup>
Kansas PA AR	Early Childhood Education, Child Development, Elementary Education (public and nonpublic)27
Kentucky	Early Childhood Education, Child Development, Preschool Special Education, Other (public and nonpublic)23
Louisiana 8(g)	None (public)
Louisiana LA 4	None (public)
Louisiana NSECD	None (nonpublic)
Maine	Early Childhood Education (public) <sup>14</sup>
Maryland	Early Childhood Education (public)
Massachusetts UPK	None (public and nonpublic) <sup>17</sup>
Massachusetts Chapter 70	Early Childhood Education, Child Development, Elementary Education, Preschool Special Education (public) <sup>14</sup>
Michigan	Early Childhood Education, Child Development, Elementary Education, Preschool Special Education (public and nonpublic) <sup>26</sup>
Minnesota HdSt	Early Childhood Education, Child Development, Preschool Special Education (public); Early Childhood Education, Child Development, Preschool Special Education, Other (nonpublic) <sup>25</sup>
Minnesota VPK/SRP	Other (public and nonpublic) <sup>24</sup>
Mississippi	Early Childhood Education, Child Development, Elementary Education (public and nonpublic) <sup>15</sup>
Missouri PP	Early Childhood Education, Child Development, Preschool Special Education, Other (public and nonpublic)18
Missouri Pre-K FF	Early Childhood Education, Preschool Special Education (public)
Montana	Elementary Education (public); Other (nonpublic) <sup>14</sup>
Nebraska	Early Childhood Education, Preschool Special Education (public and nonpublic) <sup>15</sup>
Nevada	Early Childhood Education (public and nonpublic)

	I EKOONINEE
STATE	Required lead teacher degree specialization
New Jersey Abbott	Early Childhood Education (public and nonpublic)
New Jersey ECPA	Early Childhood Education (public and nonpublic) <sup>17</sup>
New Jersey ELLI	Early Childhood Education (public and nonpublic) <sup>18</sup>
New Mexico	Early Childhood Education (public); None (nonpublic) <sup>18</sup>
New York	Early Childhood Education, Child Development, Elementary Education, Preschool Special Education, Special Education (public and nonpublic) <sup>19</sup>
North Carolina	Early Childhood Education, Child Development (public and nonpublic) <sup>18</sup>
North Dakota	Early Childhood Education, Other (public); Child Development, Other (nonpublic) <sup>14</sup>
Ohio	Early Childhood Education, Child Development, Elementary Education, Preschool Special Education, Special Education (public); Early Childhood Education, Child Development (nonpublic) <sup>15</sup>
Oklahoma	Early Childhood Education (public) <sup>21</sup>
Oregon Pre-K	Early Childhood Education (public and nonpublic) <sup>14</sup>
Oregon Preschool Promise	Early Childhood Education, Child Development, Elementary Education, Other (public and nonpublic) <sup>20</sup>
Pennsylvania RTL	None (public and nonpublic)
Pennsylvania HSSAP	None (public and nonpublic) <sup>14</sup>
Pennsylvania K4 & SBPK	Early Childhood Education, Elementary Education (public); Early Childhood Education (nonpublic)
Pennsylvania PKC	Early Childhood Education (public and nonpublic) <sup>19</sup>
Rhode Island	Early Childhood Education (public and nonpublic)
South Carolina	Early Childhood Education (public); Early Childhood Education, Child Development, Other (nonpublic) <sup>24</sup>
Tennessee	Early Childhood Education, Child Development, Preschool Special Education (public and nonpublic) <sup>19</sup>
Texas	None (public and nonpublic)
Vermont	Early Childhood Education, Child Development, Elementary Education, Preschool Special Education (public); Early Childhood Education, Child Development (nonpublic)
Virginia	Early Childhood Education, Child Development, Elementary Education, Special Education (public); Early Childhood Education, Child Development (nonpublic) <sup>24</sup>
Washington	Early Childhood Education, Child Development, Preschool Special Education (public and nonpublic) <sup>22</sup>
West Virginia	Early Childhood Education, Child Development, Preschool Special Education (public); Early Childhood Education, Child Development, Preschool Special Education, Other (nonpublic) <sup>20</sup>
Wisconsin 4K	Early Childhood Education, Elementary Education (public and nonpublic) <sup>21</sup>
Wisconsin HdSt	Early Childhood Education, Elementary Education (nonpublic) <sup>15</sup>
Guam	Early Childhood Education (public)

STATE	Required lead teacher credentials/licenses/endorsements	
Alabama	Pre-K, Kindergarten, Birth - 3rd grade (public); None (nonpublic) <sup>28</sup>	
Alaska	Other (public); None (nonpublic) <sup>15</sup>	
Arizona	25% of Lead Teachers and Administrators must have 12 ECE credits or a Certificate of Completion in ECE or CD, or a CDA (public and nonpub	
Arkansas	Pre-K - 4th grade, Birth- K, Elementary Education with ECE endorsement (public); 9 college credits (or more) in ECE (nonpublic) <sup>23</sup>	
California CSPP	Pre-K, Nursery, 9 college credits (or more) in ECE, California Child Development Associate Teacher Permit (public and nonpublic) <sup>25</sup>	
California TK	Pre-K - 3rd grade, K-3rd grade, Other (public) <sup>18</sup>	
Colorado	Early Childhood Teacher (public and nonpublic) <sup>25</sup>	
Connecticut CDCC	CDA plus 12 college credits in ECE (nonpublic) <sup>17</sup>	
Connecticut SR	CDA plus 12 college credits in ECE (public and nonpublic) <sup>21</sup>	
Connecticut Smart Start	Pre-K, Pre-K - K, Pre-K - 3rd grade, Pre-K - 6th grade, Pre-K - 8th grade, Birth - K, K-3rd grade, Special Education, Preschool Special Education (public) <sup>17</sup>	
Delaware	9 college credits (or more) in ECE (public and nonpublic) <sup>19</sup>	
District of Columbia	State licensure (DCPS); 9 college credits (or more) in ECE (CBO); Determined locally (PCS) <sup>16</sup>	
Florida	Pre-K - K, Pre-K - 2nd grade, Pre-K - 3rd grade, Pre-K - 4th grade, Pre-K - 6th grade, Birth - K, Birth - 3rd grade, K - 3rd grade, K - 6th grade, Florida Child Care Professional Credential (public); CDA, Florida Child Care Professional Credential (nonpublic) <sup>17</sup>	
Georgia	Pre-K, 3 years to K, Pre-K - K, Pre-K - 2nd grade, Pre-K - 3rd grade, Pre-K - 4th grade, Pre-K - 6th grade, Pre-K - 8th grade, Birth - K, Birth - 3rd grade, Elementary Education with ECE endorsement, Preschool Special Education (public and nonpublic) <sup>23</sup>	
Hawaii	K-6th grade (public) <sup>16</sup>	
Illinois	Birth - 3rd grade, Preschool Special Education, Bilingual (public and nonpublic)	
Iowa Shared Visions	Pre-K, Pre-K - K, Pre-K - 3rd grade, Birth - K, Birth - 3rd grade, Elementary Education with ECE endorsement, Preschool Special Education (public and nonpublic) <sup>23</sup>	
Iowa SWVPP	Pre-K, Pre-K - K, Pre-K - 3rd grade, Birth - K, Birth - 3rd grade (public and nonpublic) <sup>21</sup>	
Kansas Preschool Pilot	Pre-K, Birth - K, Birth - 3rd grade, K - 6th grade, K - 8th grade, Elementary Education with ECE endorsement, Preschool Special Education (public and nonpublic)	
Kansas PA AR	Pre-K, Birth - K, Birth - 3rd grade, K - 6th grade, K - 8th grade, Elementary Education with ECE endorsement, Preschool Special Education (public and nonpublic)	
Kentucky	Interdisciplinary Early Childhood Education, Pre-K, Nursery, Kindergarten, 3 years to K, Pre-K - K, Birth - K, Preschool Special Education (public and nonpublic) <sup>23</sup>	
Louisiana 8(g)	Pre-K, Nursery, Kindergarten, 3 years to K, Pre-K - 3rd grade (public) <sup>18</sup>	
Louisiana LA 4	Pre-K, Nursery, Kindergarten, Pre-K - 3rd grade, Elementary Education with ECE endorsement, Preschool Special Education, Other (public) <sup>15</sup>	
Louisiana NSECD	Pre-K, Nursery, Kindergarten, Pre-K - 3rd grade, Elementary Education with ECE endorsement, Preschool Special Education, Other (nonpublic) <sup>1</sup>	
Maine	Pre-K, Elementary Education with ECE endorsement (public and nonpublic) <sup>14</sup>	
Maryland	Pre-K - 3rd grade (public and nonpublic)	
Massachusetts UPK	Pre-K - 3rd grade, Elementary Education with ECE endorsement, Preschool Special Education (public); 9 college credits (or more) in ECE (nonpublic) <sup>17</sup>	
Massachusetts Chapter 70	Pre-K - 2nd grade (public) <sup>14</sup>	
Michigan	Elementary Education with ECE endorsement, Other (public and nonpublic) <sup>26</sup>	
Minnesota HdSt	Other (public and nonpublic) <sup>25</sup>	
Minnesota VPK/SRP	Other (public and nonpublic) <sup>24</sup>	
Mississippi	Pre-K, Nursery, Pre-K - K, Pre-K - 3rd grade, Pre-K - 4th grade, Pre-K - 6th grade, K-3rd grade, K-6th grade, K-8th grade, Elementary Education with ECE endorsement, CDA, 9 college credits (or more) in ECE, Other (public and nonpublic) <sup>15</sup>	
Missouri PP	Birth - 3rd grade (public and nonpublic) <sup>18</sup>	
Missouri Pre-K FF	Other (public) <sup>6</sup>	
Montana	Pre-K - 3rd grade (public); None (nonpublic)	
Nebraska	3 years to K, Birth - K, Birth - 3rd grade, Elementary Education with ECE endorsement, Preschool Special Education (public and nonpublic)15	
Nevada	Birth - 3rd grade, Elementary Education with ECE endorsement (public and nonpublic)	

STATE	Required lead teacher credentials/licenses/endorsements	
New Jersey Abbott	Nursery, Pre-K - 3rd grade, K - 8th grade, Special Education, Other (public and nonpublic) <sup>17</sup>	
New Jersey ECPA	Nursery, Pre-K - 3rd grade, K - 8th grade, Special Education, Other (public and nonpublic) <sup>17</sup>	
New Jersey ELLI	Nursery, Pre-K - 3rd grade, K - 8th grade, Special Education, Other (public and nonpublic) <sup>18</sup>	
New Mexico	Pre-K - 3rd grade, Birth - 3rd grade, Other (public); None (nonpublic) <sup>18</sup>	
New York	Pre-K, Pre-K - 2nd grade, Pre-K - 3rd grade, Birth - 3rd grade (public and nonpublic) <sup>19</sup>	
North Carolina	Pre-K, Pre-K - K, Birth - K (public and nonpublic) <sup>18</sup>	
North Dakota	Kindergarten, Pre-K - K, Birth - 3rd grade, Elementary Education with ECE endorsement (public and nonpublic)	
Ohio	Pre-K, Pre-K - 3rd grade, K-3rd grade, K-8th grade, 9 college credits (or more) in ECE (public and nonpublic) <sup>15</sup>	
Oklahoma	Pre-K- 3rd grade, Elementary Education with ECE endorsement, Other (public) <sup>21</sup>	
Oregon Pre-K	Pre-K, Pre-K - K, Birth - K, Birth- 3rd grade (public); Pre-K (nonpublic) <sup>14</sup>	
Oregon Preschool Promise	CDA (public and nonpublic) <sup>19</sup>	
Pennsylvania RTL	Pre-K - 4th grade, Birth - 3rd grade (public and nonpublic)	
Pennsylvania HSSAP	Pre-K - 4th grade, Birth - 3rd grade (public and nonpublic)	
Pennsylvania K4 & SBPK	Pre-K - 4th grade, K-6th grade (public); Pre-K - 4th grade, Birth - 3rd grade (nonpublic) <sup>8</sup>	
Pennsylvania PKC	Pre-K - 4th grade, Birth - 3rd grade (public and nonpublic) <sup>19</sup>	
Rhode Island	Pre-K - 2nd grade (public and nonpublic) <sup>16</sup>	
South Carolina	Pre-K - 3rd grade (public); Other (nonpublic) <sup>24</sup>	
Tennessee	Pre-K (public and nonpublic) <sup>19</sup>	
Texas	Pre-K - 6th grade, Special Education, Bilingual (public and nonpublic) <sup>12</sup>	
Vermont	Pre-K, 3 years to K, Pre-K - K, Pre-K - 3rd grade, Birth - K, Birth - 3rd grade, K-3rd grade, Elementary Education with ECE endorsement, Preschool Special Education (public); Pre-K, 3 years to K, Pre-K - K, Pre-K - 2nd grade, Pre-K - 3rd grade, Birth - K, Birth - 3rd grade, K-3rd grade, Elementary Education with ECE endorsement, Preschool Special Education (nonpublic) <sup>19</sup>	
Virginia	Pre-K - 3rd grade, Pre-K - 6th grade (public); Other (nonpublic) <sup>23</sup>	
Washington	Pre-K, Pre-K - 3rd grade, Birth - 3rd grade, Elementary Education with ECE endorsement, Preschool Special Education (public and nonpubli	
West Virginia	Pre-K, Nursery, Pre-K - K, Pre-K - 4th grade, Elementary Education with ECE endorsement, Preschool Special Education (public); Pre-K, Nursery, Pre-K - K, Pre-K - 4th grade, Elementary Education with ECE endorsement, Preschool Special Education, Community Program Permanent Authorization (nonpublic) <sup>20</sup>	
Wisconsin 4K	Pre-K - 3rd grade, Birth - 3rd grade, Elementary Education with ECE endorsement (public and nonpublic)	
Wisconsin HdSt	Other (nonpublic) <sup>15</sup>	
Guam	Pre-K, Pre-K - 2nd grade (public)	

	PERSONNEL	
STATE	Minimum assistant teacher degree requirement	
Alabama	CDA or 9 college credits in ECE/CD (public and nonpublic)	
Alaska	High School Diploma or Equivalent (public); CDA, per Head Start (nonpublic) <sup>16</sup>	
Arizona	High School Diploma or Equivalent (public and nonpublic) <sup>28</sup>	
Arkansas	CDA (public and nonpublic) <sup>24</sup>	
California CSPP	High School Diploma or Equivalent (public and nonpublic) <sup>26</sup>	
California TK	High School Diploma or Equivalent (public) <sup>19</sup>	
Colorado	None (public and nonpublic) <sup>26</sup>	
Connecticut CDCC	High School Diploma or Equivalent (nonpublic)18	
Connecticut SR	High School Diploma or Equivalent (public and nonpublic) <sup>22</sup>	
Connecticut Smart Start	High School Diploma or Equivalent (public)	
Delaware	Working towards CDA or Equivalent (public and nonpublic) <sup>20</sup>	
District of Columbia	Paraprofessional Certificate (DCPS); AA (CBO); Determined locally (PCS)	
Florida	None (public and nonpublic) <sup>18</sup>	
Georgia	CDA (public and nonpublic) <sup>24</sup>	
Hawaii	Associates Degree or equivalent as determined by the Department of Education (public) <sup>17</sup>	
Illinois	Educator License (public and nonpublic) <sup>16</sup>	
Iowa Shared Visions	CDA or Equivalent (public and nonpublic) <sup>24</sup>	
Iowa SWVPP	Depends on overseeing agency (public and nonpublic) <sup>22</sup>	
Kansas Preschool Pilot	Other (public and nonpublic) <sup>31</sup>	
Kansas PA AR	Other (public and nonpublic) <sup>28</sup>	
Kentucky	High School Diploma or Equivalent (public and nonpublic) <sup>24</sup>	
Louisiana 8(g)	Other (public) <sup>19</sup>	
Louisiana LA 4	Other (public) <sup>16</sup>	
Louisiana NSECD	CDA (nonpublic) <sup>15</sup>	
Maine	Educational Technician II (public and nonpublic) <sup>15</sup>	
Maryland	High School Diploma or Equivalent (public and nonpublic) <sup>24</sup>	
Massachusetts UPK	High School Diploma or Equivalent (public and nonpublic) <sup>18</sup>	
Massachusetts Chapter 70	Determined locally (public)	
Michigan	CDA (public and nonpublic) <sup>27</sup>	
Minnesota HdSt	CDA (public and nonpublic) <sup>26</sup>	
Minnesota VPK/SRP	Determined locally (public and nonpublic) <sup>25</sup>	
Mississippi	Associate's Degree (public and nonpublic) <sup>16</sup>	
Missouri PP	CDA, AA in ECE or CD, or 60 college hours (including 3 in ECE or CD) (public and nonpublic) <sup>19</sup>	
Missouri Pre-K FF	CDA, AA in ECE or CD, or 60 college hours (including 3 in ECE or CD) (public) <sup>7</sup>	
Montana	Other (public and nonpublic) <sup>15</sup>	
Nebraska	6 semester hours of credit in CD or ECE, or equivalent in prior training and experience (public and nonpublic) <sup>16</sup>	
Nevada	High School Diploma or Equivalent (public and nonpublic)	
New Jersey Abbott	High School Diploma or Equivalent (public and nonpublic) <sup>18</sup>	
New Jersey ECPA	High School Diploma or Equivalent (public and nonpublic) <sup>18</sup>	
New Jersey ELLI	High School Diploma or Equivalent (public and nonpublic) <sup>19</sup>	
New Mexico	Associate's Degree (public and nonpublic) <sup>19</sup>	
New York	Level I Teaching Assistant Certification (public); High School Diploma or Equivalent (nonpublic) <sup>20</sup>	
North Carolina	High School Diploma or Equivalent (public and nonpublic) <sup>19</sup>	
North Dakota	High School Diploma or Equivalent (public); None (nonpublic)	
Ohio	High School Diploma or Equivalent (public and nonpublic)	
Oklahoma	High School Diploma or Equivalent (public) <sup>22</sup>	
Oregon Pre-K	CDA (public and nonpublic)	
Oregon Preschool Promise	Other (public and nonpublic) <sup>21</sup>	
Pennsylvania RTL	Meets NCLB requirements (public and nonpublic) <sup>8</sup>	
Pennsylvania HSSAP	CDA (public and nonpublic) <sup>14</sup>	
Pennsylvania K4 & SBPK	No minimum degree (K4) (public and nonpublic); Meets NCLB requirements (SBPK) (public and nonpublic) <sup>9</sup>	
Pennsylvania PKC	Meets NCLB requirements (public and nonpublic) <sup>20</sup>	
Rhode Island	Nine (or more) college credits in Early Childhood or Child Development (public); HSD plus 12 college credits in ECE/CD or a CDA (nonpublic)	
South Carolina	High School Diploma or Equivalent (public and nonpublic) <sup>25</sup>	
Tennessee	High School Diploma or Equivalent (public and nonpublic) <sup>20</sup>	
Texas	High School Diploma or Equivalent (public and nonpublic) <sup>13</sup>	
Vermont	High School Diploma or Equivalent (public and nonpublic)20	
Virginia	High School Diploma or Equivalent (public); None (nonpublic) <sup>23</sup>	
Washington	CDA, 12 credits in ECE, or Initial or higher Washington State Early Childhood Education Certificate (public and nonpublic) <sup>23</sup>	
West Virginia	CDA (public and nonpublic) <sup>21</sup>	
Wisconsin 4K	Other (public and nonpublic) <sup>22</sup>	
Wisconsin HdSt	CDA (nonpublic)	
Guam	High School Diploma or Equivalent (public)	

	TERSONNEL	
STATE	Required assistant teacher degree specializations and/or pre-service training	
Alabama	Nine (or more) college credits in Early Childhood or Child Development, CDA (public and nonpublic) <sup>29</sup>	
Alaska	Training in Early Childhood Education, Training in Child Development, Training in Elementary Education, Other (public); Training in Early Childhood Education, Training in Child Development, CDA (nonpublic) <sup>16</sup>	
Arizona	Other (public and nonpublic) <sup>28</sup>	
Arkansas	Training in Early Childhood Education, Training in Child Development, Training in Preschool Special Education, Nine (or more) college credits in Early Childhood or Child Development, CDA, Paraprofessional Certification (public and nonpublic) <sup>24</sup>	
California CSPP	None (public and nonpublic) <sup>26</sup>	
California TK	Meets NCLB requirements (public) <sup>19</sup>	
Colorado	None (public and nonpublic) <sup>26</sup>	
Connecticut CDCC	None (nonpublic) <sup>18</sup>	
Connecticut SR	None (public and nonpublic) <sup>22</sup>	
Connecticut Smart Start	None (public)	
Delaware	CDA, Paraprofessional Certification (public); Nine (or more) college credits in Early Childhood or Child Development, CDA (nonpublic) <sup>20</sup>	
District of Columbia	Paraprofessional Certification (DCPS); Training in Early Childhood Education, Training in Child Development, Nine (or more) college credits in Early Childhood or Child Development (CBO); Other (PCS) <sup>17</sup>	
Florida	None (public and nonpublic) <sup>18</sup>	
Georgia	CDA (public and nonpublic) <sup>24</sup>	
Hawaii	None (public) <sup>17</sup>	
Illinois	Paraprofessional Certification, (public and nonpublic) <sup>16</sup>	
Iowa Shared Visions	Training in Early Childhood Education, Training in Child Development, Training in Elementary Education, Training in Preschool Special Education, CDA, Other (public and nonpublic) <sup>24</sup>	
Iowa SWVPP	Nine (or more) college credits in Early Childhood or Child Development, CDA, Paraprofessional Certification, Other (public and nonpublic) <sup>22</sup>	
Kansas Preschool Pilot	Other (public and nonpublic) <sup>31</sup>	
Kansas PA AR	Other (public and nonpublic) <sup>28</sup>	
Kentucky	Other (public and nonpublic) <sup>24</sup>	
Louisiana 8(g)	Other (public) <sup>19</sup>	
Louisiana LA 4	Other (public) <sup>16</sup>	
Louisiana NSECD	CDA (nonpublic) <sup>15</sup>	
Maine	Training in Early Childhood Education, Training in Child Development, Paraprofessional Certification (public and nonpublic) <sup>15</sup>	
Maryland	None (public and nonpublic) <sup>24</sup>	
Massachusetts UPK	None (public and nonpublic) <sup>18</sup>	
Massachusetts Chapter 70	Determined locally (public)	
Michigan	CDA, Other (public and nonpublic) <sup>27</sup>	
Minnesota HdSt	Training in Early Childhood Education, Training in Child Development, CDA (public and nonpublic) <sup>26</sup>	
Minnesota VPK/SRP	None (public and nonpublic) <sup>25</sup>	
Mississippi	Training in Early Childhood Education, Training in Child Development, Training in Elementary Education, Nine (or more) college credits in Early Childhood or Child Development, CDA (public and nonpublic) <sup>16</sup>	
Missouri PP	CDA, Other (public and nonpublic) <sup>19</sup>	
Missouri Pre-K FF	Other (public) <sup>7</sup>	
Montana	None (public and nonpublic)	
Nebraska	CDA, 6 semester hours of credit in CD or ECE, or equivalent in prior training and experience (public and nonpublic) <sup>16</sup>	
Nevada	None (public and nonpublic)	

STATE	Required assistant teacher degree specializations and/or pre-service training	
New Jersey Abbott	None (public and nonpublic) <sup>18</sup>	
New Jersey ECPA	None (public and nonpublic) <sup>18</sup>	
New Jersey ELLI	None (public and nonpublic) <sup>19</sup>	
New Mexico	Training in Early Childhood Education, Training in Child Development, Highly qualified paraprofessional, Teaching Assistant certification (public); None (nonpublic) <sup>19</sup>	
New York	Training in Early Childhood Education, Training in Child Development, Training in Elementary Education, Other (public and nonpublic) <sup>20</sup>	
North Carolina	Other (public and nonpublic) <sup>19</sup>	
North Dakota	Paraprofessional Certification (public); None (nonpublic)	
Ohio	None (public and nonpublic)	
Oklahoma	Other (public) <sup>22</sup>	
Oregon Pre-K	CDA (public and nonpublic)	
Oregon Preschool Promise	Other (public and nonpublic) <sup>21</sup>	
Pennsylvania RTL	Meets NCLB requirements (public and nonpublic) <sup>8</sup>	
Pennsylvania HSSAP	CDA (public and nonpublic) <sup>14</sup>	
Pennsylvania K4 & SBPK	None (K4); Meets NCLB requirements (SBPK) (public and nonpublic) <sup>9</sup>	
Pennsylvania PKC	Meets NCLB requirements (public and nonpublic) <sup>20</sup>	
Rhode Island	Nine (or more) college credits in Early Childhood or Child Development (public); HSD plus 12 college credits in ECE/CD or a CDA (nonpublic)	
South Carolina	Training in Early Childhood Education, Training in Child Development, Paraprofessional Certification, Meets NCLB requirements (public); Training in Early Childhood Education, Training in Child Development (nonpublic) <sup>25</sup>	
Tennessee	Training in Early Childhood Education, Training in Child Development (public and nonpublic)	
Texas	None (public and nonpublic) <sup>13</sup>	
Vermont	Training in Early Childhood Education, Training in Child Development, Training in Preschool Special Education, Nine (or more) college credits in Early Childhood or Child Development, CDA (public and nonpublic) <sup>20</sup>	
Virginia	None (public and nonpublic) <sup>23</sup>	
Washington	Training in Early Childhood Education, Training in Child Development, Nine (or more) college credits in Early Childhood or Child Development, CDA (public and nonpublic) <sup>23</sup>	
West Virginia	Training in Early Childhood Education, Training in Child Development, CDA, Teaching Assistant certification (public and nonpublic) <sup>21</sup>	
Wisconsin 4K	Other (public and nonpublic) <sup>22</sup>	
Wisconsin HdSt	CDA (nonpublic) <sup>7</sup>	
Guam	None (public)	

	FERSONNEL	
STATE	Lead teacher in-service professional development requirement	
Alabama	30 clock hours/year (public and nonpublic) <sup>30</sup>	
Alaska	6 credit hours/5 years (public); Per Head Start (nonpublic)	
Arizona	18 clock hours/year (public and nonpublic) <sup>29</sup>	
Arkansas	30 clock hours/year (public and nonpublic)	
California CSPP	105 clock hours/5 years (public and nonpublic) <sup>27</sup>	
California TK	Determined locally (public)	
Colorado	15 clock hours/year (public and nonpublic) <sup>27</sup>	
Connecticut CDCC	1% of total hours worked (nonpublic) <sup>19</sup>	
Connecticut SR	1% of total hours worked (public and nonpublic) <sup>23</sup>	
Connecticut Smart Start	Determined locally (public) <sup>18</sup>	
Delaware	90 clock hours/5 years (public); 18 clock hours/year (nonpublic)	
District of Columbia	6 days/year (DCPS); 30 clock hours/year (CBO); Determined locally (PCS)	
Florida	120 hours/5 years (public); 10 clock hours/year (LBO); Determined locally (PCS)	
Georgia	15 clock hours/school year (public and nonpublic) <sup>25</sup>	
Hawaii	21 clock hours/year (public) <sup>18</sup>	
Illinois	120 clock hours/5 years (public)	
Iowa Shared Visions	6 credit hours/5 years (public); 6 clock hours/year (nonpublic) <sup>25</sup>	
Iowa SWVPP	15 clock hours/year (recommended: public and nonpublic) <sup>23</sup>	
Kansas Preschool Pilot	15 clock hours/year (public and nonpublic) <sup>32</sup>	
Kansas PA AR	15 clock hours/year (public and nonpublic) <sup>29</sup>	
Kentucky	24 clock hours/year (public and nonpublic)	
Louisiana 8(g)	18 clock hours/year (public)	
Louisiana LA 4	18 clock hours/year (public)	
Louisiana NSECD	18 clock hours/year (nonpublic)	
Maine	6 credit hours/5 years (public and nonpublic)	
Maryland	6 credit hours/5 years (public and nonpublic)	
Massachusetts UPK	150 clock hours/5 years (public); 20 clock hours/year (nonpublic) <sup>19</sup>	
Massachusetts Chapter 70	150 Professional Development Points/5 years (public) <sup>15</sup>	
Michigan	16 clock hours/year (public and nonpublic) <sup>28</sup>	
Minnesota HdSt	15 clock hours per year (public and nonpublic) <sup>27</sup>	
Minnesota VPK/SRP	125 clock hours/five years (licensed teachers, public and nonpublic) <sup>26</sup>	
Mississippi	15 clock hours/year (public and nonpublic)	
Missouri PP	22 clock hours/year (public and nonpublic)	
Missouri Pre-K FF	30 clock hours per year (teachers in years 1 to 4), 15 hours per year for other teachers until exempt (public) <sup>8</sup>	
Montana	24 hours/year (public and nonpublic)	
Nebraska	12 clock hours/year (public and nonpublic)	
Nevada	6 credit hours/5 years (public and nonpublic) <sup>27</sup>	
New Jersey Abbott	100 clock hours/5 years (public and nonpublic)	
New Jersey ECPA	100 clock hours/5 years (public and nonpublic)	
New Jersey ELLI	100 clock hours/5 years (public and nonpublic)	
New Mexico	40 hours for first year teachers, 30 clock hours/year (public); 24 clock hours/year & 6 credit hours/year if BA/BS degree not completed (nonpublic	
New York	175 clock hours/5 years (public and nonpublic)	
North Carolina	80 clock hours/5 years (public and honpublic) <sup>20</sup>	
North Dakota	Varies by teaching license held (public and nonpublic) <sup>15</sup>	
Ohio		
	20 clock hours/2 years (public and nonpublic) <sup>16</sup>	
Oklahoma	15 clock hours/year (public) <sup>23</sup>	
Oregon Pre-K	15 clock hours/year (public and nonpublic)	
Oregon Preschool Promise		
Pennsylvania RTL	180 clock hours/5 years (public and nonpublic)	
Pennsylvania HSSAP	15 clock hours/year (public and nonpublic)	
Pennsylvania K4 & SBPK	180 clock hours/5 years (public, SBPK only); Determined locally (nonpublic) <sup>10</sup>	
Pennsylvania PKC	180 clock hours/5 years (public and nonpublic)	
Rhode Island	20 clock hours/year (public and nonpublic) <sup>17</sup>	
South Carolina	15 clock hours/year (public and nonpublic) <sup>26</sup>	
Tennessee	30 clock hours/school year (public and nonpublic) <sup>21</sup>	
Texas	30 clock hours/year (public and nonpublic) <sup>14</sup>	
Vermont	9 credit hours/7 years (public); 15 clock hours/year (nonpublic) <sup>21</sup>	
Virginia	15 clock hours/school year (public and nonpublic)	
Washington	20 clock hours/year (public and nonpublic) <sup>24</sup>	
West Virginia	15 clock hours/year (public and nonpublic) <sup>22</sup>	
Wisconsin 4K	None (public and nonpublic) <sup>23</sup>	
Wisconsin HdSt	15 clock hours/year (nonpublic)	
Guam	30 clock hours/year (public)	
	30 clock hours/year (public)	

	FERSONNEL	
STATE	Assistant teacher in-service professional development requirement	
Alabama	20 clock hours/year (public and nonpublic) <sup>30</sup>	
Alaska	None (public); Per Federal Head Start (nonpublic)	
Arizona	18 clock hours/year (public and nonpublic) <sup>29</sup>	
Arkansas	30 clock hours/year (public and nonpublic)	
California CSPP	105 clock hours/5 years (public and nonpublic) <sup>27</sup>	
California TK	Determined locally (public)	
Colorado	15 clock hours/year (public and nonpublic) <sup>27</sup>	
Connecticut CDCC	1% of total hours worked (nonpublic) <sup>19</sup>	
Connecticut SR	1% of total hours worked (public and nonpublic) <sup>23</sup>	
Connecticut Smart Start	Determined locally (public)	
Delaware	15 clock hours/year (public); 18 clock hours/year (nonpublic)	
District of Columbia		
Florida	15 clock hours/year (DCPS); 30 clock hours/year (CBO); Determined locally (PCS) None (public and nonpublic)	
	None (public and nonpublic) 15 clock hours/school year (public and nonpublic) <sup>25</sup>	
Georgia		
Hawaii	10 PD sessions/year (public) <sup>19</sup>	
Illinois	None (public and nonpublic) <sup>17</sup>	
Iowa Shared Visions	Determined locally (public); 6 clock hours/year (nonpublic) <sup>25</sup>	
Iowa SWVPP	Determined locally (public and nonpublic) <sup>23</sup>	
Kansas Preschool Pilot	15 clock hours/year (public and nonpublic) <sup>32</sup>	
Kansas PA AR	15 clock hours/year (public and nonpublic) <sup>29</sup>	
Kentucky	18 clock hours/year (public and nonpublic)	
Louisiana 8(g)	18 clock hours/year (public)	
Louisiana LA 4	18 clock hours/year (public)	
Louisiana NSECD	18 clock hours/year (nonpublic)	
Maine	Determined locally (public and nonpublic)	
Maryland	24 clock hours/year (public and nonpublic)	
Massachusetts UPK	Determined locally (public); 20 clock hours/year (nonpublic) <sup>19</sup>	
Massachusetts Chapter 70	None (public)	
Michigan	16 clock hours/year (public and nonpublic)	
Minnesota HdSt	15 clock hours/year (public and nonpublic) <sup>27</sup>	
Minnesota VPK/SRP	Determined locally (public and nonpublic)	
Mississippi	15 clock hours/year (public and nonpublic)	
Missouri PP	22 clock hours/year (public and nonpublic)	
Missouri Pre-K FF	None (public)	
Montana	24 hours/year (public and nonpublic)	
Nebraska	12 clock hours/year (public and nonpublic)	
	6 credit hours/5 years (public and honpublic) <sup>27</sup>	
Nevada		
New Jersey Abbott	100 clock hours/5 years (public and nonpublic)	
New Jersey ECPA	100 clock hours/5 years (public and nonpublic)	
New Jersey ELLI	100 clock hours/5 years (public and nonpublic)	
New Mexico	24 clock hours per year + 6 credit hours per year if AA degree has not been completed (public and nonpublic)	
New York	Determined locally (public and nonpublic) <sup>21</sup>	
North Carolina	5 clock hours per year (public and nonpublic) <sup>20</sup>	
North Dakota	Varies by teaching license held (public and nonpublic) <sup>15</sup>	
Ohio	20 clock hours/2 years (public and nonpublic) <sup>16</sup>	
Oklahoma	15 clock hours/year (public) <sup>23</sup>	
Oregon Pre-K	15 clock hours/year (public and nonpublic)	
Oregon Preschool Promise	20 hours/year (public and nonpublic) <sup>22</sup>	
Pennsylvania RTL	None (public and nonpublic)	
Pennsylvania HSSAP	15 clock hours/year (public and nonpublic)	
Pennsylvania K4 & SBPK	None (public and nonpublic)	
Pennsylvania PKC	None (public and nonpublic)	
Rhode Island	20 clock hours/year (public and nonpublic)	
South Carolina	15 clock hours/year (public and nonpublic) <sup>26</sup>	
Tennessee	30 clock hours/year (public and nonpublic) <sup>21</sup>	
Texas	None (public and nonpublic)	
	15 clock hours/year (public and nonpublic) <sup>21</sup>	
Vermont		
Virginia	15 clock hours/school year (public and nonpublic)	
Washington	15 clock hours/year (public and nonpublic) <sup>24</sup>	
West Virginia	18 clock hours/year (public); 15 clock hours/year (nonpublic) <sup>22</sup>	
Wisconsin 4K	None (public and nonpublic) <sup>23</sup>	
Wisconsin HdSt	15 clock hours/year (nonpublic)	
Guam	None (public)	

	PERSONNEL	
STATE	Of the required in-service hours, how many are on topics relate to health and/or safety?	
Alabama	More than 3 hours per year <sup>30</sup>	
Alaska	Unknown	
Arizona	Unknown <sup>30</sup>	
Arkansas	At least 8 hours per year	
California CSPP	15 hours per year	
California TK	Determined locally	
Colorado	Exact hours determined locally <sup>28</sup>	
COIOTAGO		
Connecticut CDCC	Approximately 50% CDCC programs access CCDF child care subsidy and they are required to meet the State's CCDF health and safety training requirements <sup>19</sup>	
Connecticut SR	School Readiness programs that access CCDF child care subsidy funds are required to meet the State's CCDF health and safety training requirements <sup>23</sup>	
Connecticut Smart Start	Determined locally	
Delaware	Unknown	
District of Columbia	Approximately 3-4 (DCPS); Determined locally (PCS); All staff required to complete required health and safety training on 11 specific topics (CBOs)	
Florida	8 hours of health and safety training upon hire in a licensed child care facility	
Georgia	None	
Hawaii	Varies	
	Determined locally	
Illinois		
Iowa Shared Visions	Approximately 1 hour per year but determined locally and guided by program standards <sup>25</sup>	
Iowa SWVPP	Determined locally	
Kansas Preschool Pilot	Grantees must provide 15 hours of in-service training to all direct service staff, teachers, paraprofessionals, and aides in the area of early learning, including Child Abuse and Neglect training	
Kansas PA AR	Grantees must provide 15 hours of in-service training to all direct service staff, teachers, paraprofessionals,	
K - a to a la c	and aides in the area of early learning, including Child Abuse and Neglect training <sup>29</sup>	
Kentucky	Unknown	
Louisiana 8(g)	Unknown	
Louisiana LA 4	Determined locally	
Louisiana NSECD	Determined locally	
Maine	Unknown	
Maryland	Unknown	
Massachusetts UPK	None <sup>19</sup>	
Massachusetts Chapter 70	None	
Michigan	2 hours per year	
Minnesota HdSt	Follows federal Head Start requirements and DHS Rule 3 licensing regulations, if applicable	
Minnesota VPK/SRP	Determined locally	
Mississippi	Unknown	
Missouri PP	Unknown	
Missouri Pre-K FF	Not specified	
Montana	Not specified	
Nebraska	None <sup>17</sup>	
Nevada	Unknown	
New Jersey Abbott	20 hours per 5 years	
New Jersey ECPA	20 hours per 5 years	
New Jersey ELLI	20 hours per 5 years	
New Mexico	None <sup>20</sup>	
New York	None	
North Carolina	Required, but exact number not specified <sup>21</sup>	
North Dakota	None	
Ohio	Unknown	
Oklahoma	5 hours per year <sup>23</sup>	
Oregon Pre-K	Unknown	
Oregon Preschool Promise	Varies	
Pennsylvania RTL	None	
Pennsylvania HSSAP	Unknown	
Pennsylvania K4 & SBPK	Unknown	
Pennsylvania PKC	Unknown	
Rhode Island	Varies based on need	
South Carolina	5 hours per year <sup>26</sup>	
Tennessee	18 hours per school year	
Texas	Unknown	
Vermont	Unknown	
Virginia	Required, but exact number not specified <sup>25</sup>	
· · · ·		
Washington	Determined locally	
West Virginia	Required for new staff, but exact number not specified <sup>23</sup>	
Wisconsin 4K	Determined locally	
Wisconsin HdSt	Follows federal Head Start requirements	
Guam	5 hours per year	

	PERS	SONNEL	
STATE	Are lead teachers required to have annual written individualized professional development plans?	Are assistant teachers required to have annual written individualized professional development plans?	
Alabama	Yes (public and nonpublic) <sup>31</sup>	Yes (public and nonpublic) <sup>31</sup>	
laska	Yes (public); Per federal Head Start (nonpublic)	Yes (public); Per federal Head Start (nonpublic)	
rizona	No (public and nonpublic)	No (public and nonpublic)	
rkansas	Yes (public and nonpublic)	Yes (public and nonpublic)	
alifornia CSPP	Determined locally (public and nonpublic)	Determined locally (public and nonpublic)	
alifornia TK	Determined locally (public)	Determined locally (public)	
olorado	No (public and nonpublic)	No (public and nonpublic)	
onnecticut CDCC	Yes, some teachers (nonpublic) <sup>20</sup>	Yes, some assistant teachers (nonpublic) <sup>20</sup>	
onnecticut SR	Yes, some teachers (public and nonpublic) <sup>24</sup>	Yes, some teachers (public and nonpublic) <sup>24</sup>	
onnecticut Smart Start	Yes (public)	Determined locally (public)	
elaware	Yes (public and nonpublic)	Yes (public and nonpublic)	
strict of Columbia			
	Yes (DCPS and CBO); No (PCS)	Yes (CBO); No (DCPS and PCS)	
orida	Yes, some teachers (public and nonpublic) <sup>19</sup>	Yes, some assistant teachers (public and nonpublic) <sup>19</sup>	
eorgia	Yes (public and nonpublic) <sup>26</sup>	Yes (public and nonpublic) <sup>26</sup>	
awaii	Yes (public)	Yes (public)	
nois	Yes (public and nonpublic) <sup>18</sup>	Yes (public and nonpublic) <sup>18</sup>	
wa Shared Visions	Yes (public and nonpublic)	Yes (public and nonpublic)	
wa SWVPP	Yes (public and nonpublic) <sup>24</sup>	Yes (public and nonpublic) <sup>24</sup>	
nsas Preschool Pilot	Yes (public and nonpublic)	No (public and nonpublic)	
nsas PA AR	Yes (public and nonpublic)	No (public and nonpublic)	
entucky	Yes (public); No (nonpublic)	No (public and nonpublic)	
uisiana 8(q)	No (public)	No (public)	
uisiana LA 4	No (public)	No (public)	
uisiana NSECD	No (popublic)	No (public)	
aine	Yes (public and nonpublic)	No (public and nonpublic)	
aryland	Yes (public and nonpublic)	Yes (public and nonpublic)	
assachusetts UPK	Yes (public and nonpublic) <sup>20</sup>	Yes (public and nonpublic) <sup>20</sup>	
assachusetts Chapter 70	Yes (public) <sup>15</sup>	No (public)	
ichigan	Yes (public and nonpublic)	Yes (public and nonpublic)	
innesota HdSt	Yes (public and nonpublic)	Yes (public and nonpublic)	
innesota VPK/SRP	Yes (public and nonpublic) <sup>27</sup>	No (public and nonpublic)	
ississippi	Yes (public and nonpublic)	Yes (public and nonpublic)	
issouri PP	Yes (public and nonpublic) <sup>20</sup>	Yes (public and nonpublic)	
issouri Pre-K FF	Yes, some teachers (public) <sup>9</sup>	No (public)	
ontana	No (public and nonpublic)	No (public and nonpublic)	
ebraska	Yes (public and nonpublic)	Yes (public and nonpublic)	
evada	No (public and nonpublic)	No (public and nonpublic)	
ew Jersey Abbott	Yes (public and nonpublic)	Determined locally (public and nonpublic) <sup>19</sup>	
ew Jersey ECPA	Yes (public and nonpublic)	Determined locally (public and nonpublic) <sup>19</sup>	
ew Jersey ELLI	Yes (public and nonpublic)	Determined locally (public and nonpublic) <sup>20</sup>	
,	1 I I		
ew Mexico	Yes (public and nonpublic)	Yes (public and nonpublic)	
ew York	No (public and nonpublic)	No (public and nonpublic)	
orth Carolina	Yes (public and nonpublic)	Yes (public and nonpublic)	
orth Dakota	Yes (public); No (nonpublic)	No (public and nonpublic)	
hio	Yes (public and nonpublic)	Yes (public and nonpublic)	
klahoma	Yes (public) <sup>24</sup>	Yes (public) <sup>24</sup>	
regon Pre-K	Yes (public and nonpublic) <sup>15</sup>	Yes (public and nonpublic) <sup>15</sup>	
regon Preschool Promise	Yes, some teachers (public and nonpublic) <sup>23</sup>	Yes, some assistant teachers (public and nonpublic) <sup>23</sup>	
nnsylvania RTL	Yes, some teachers (public); No (nonpublic) <sup>9</sup>	No (public and nonpublic)	
nnsylvania HSSAP	No (public and nonpublic)	No (public and nonpublic)	
ennsylvania K4 & SBPK	Yes, some teachers (public); No (nonpublic) <sup>11</sup>	No (public and nonpublic)	
ennsylvania PKC	Yes, some teachers (public and nonpublic) <sup>21</sup>	Yes, some assistant teachers (public and nonpublic) <sup>21</sup>	
ode Island	Yes (public and nonpublic)	Yes (public and nonpublic)	
uth Carolina	Yes (public and nonpublic)	Yes (public and nonpublic)	
nnessee	Yes (public and nonpublic)	Yes (public and nonpublic)	
xas	Yes (public and nonpublic) <sup>15</sup>	No (public and nonpublic)	
ermont	Yes (public and nonpublic)	Yes (public and nonpublic)	
rginia	No (public and nonpublic) <sup>26</sup>	No (public and nonpublic)	
ashington	Yes, some teachers (public and nonpublic) <sup>25</sup>	Yes, some assistant teachers (public and nonpublic) <sup>25</sup>	
donnigton			
<u> </u>	Yes (public and nonpublic) <sup>24</sup>	Yes (public and nonpublic) <sup>24</sup>	
/est Virginia	Yes (public and nonpublic) <sup>24</sup> Yes (public); No (nonpublic) <sup>23</sup>	Yes (public and nonpublic) <sup>24</sup> No (public and nonpublic)	
Jest Virginia Jisconsin 4K Jisconsin HdSt			

STATE	Does state policy require ongoing classroom- embedded support to be provided to lead teachers?	Does state policy require ongoing classroom- embedded support to be provided to assistant teachers?
Alabama	Yes (public and nonpublic) <sup>31</sup>	Yes (public and nonpublic) <sup>31</sup>
Alaska	No (public); Per federal Head Start (nonpublic) <sup>17</sup>	No (public); Per federal Head Start (nonpublic) <sup>17</sup>
Arizona	No (public and nonpublic) <sup>31</sup>	No (public and nonpublic) <sup>31</sup>
Arkansas	No (public and nonpublic) <sup>25</sup>	No (public and nonpublic) <sup>25</sup>
California CSPP	No (public and nonpublic) <sup>28</sup>	No (public and nonpublic) <sup>28</sup>
California TK	Determined locally (public) <sup>20</sup>	Determined locally (public) <sup>20</sup>
Colorado	No (public and nonpublic)	No (public and nonpublic)
Connecticut CDCC	No (nonpublic)	No (nonpublic)
Connecticut SR	Determined locally (public); No (nonpublic)	Determined locally (public); No (nonpublic)
Connecticut Smart Start	No (public)	No (public)
Delaware	Yes (public and nonpublic)	Yes (public and nonpublic)
District of Columbia	Yes (DCPS and CBO); No (PCS) <sup>18</sup>	Yes (CBO); No (DCPS and PCS) <sup>18</sup>
lorida	Determined locally (public and nonpublic)	Determined locally (public and nonpublic)
ieorgia	Yes (public and nonpublic) <sup>27</sup>	Yes, some assistant teachers (public and nonpublic) <sup>27</sup>
lawaii	Yes (public) <sup>20</sup>	Yes (public) <sup>20</sup>
linois	Yes (public and nonpublic) <sup>19</sup>	No (public)
wa Shared Visions		No (public and nonpublic)
	Yes (public); No (nonpublic) <sup>26</sup>	
owa SWVPP	Yes (public); No (nonpublic)	Determined locally (public and nonpublic)
ansas Preschool Pilot	Yes, some teachers (public and nonpublic) <sup>33</sup>	No (public and nonpublic)
ansas PA AR	Yes, some teachers (public and nonpublic) <sup>30</sup>	No (public and nonpublic)
entucky	Yes, some teachers (public); No (nonpublic) <sup>25</sup>	Determined locally (public and nonpublic) <sup>25</sup>
ouisiana 8(g)	No (public) <sup>20</sup>	No (public) <sup>20</sup>
ouisiana LA 4	No (public) <sup>17</sup>	No (public) <sup>17</sup>
ouisiana NSECD	No (nonpublic) <sup>16</sup>	No (nonpublic) <sup>16</sup>
laine	No (public and nonpublic)	No (public and nonpublic)
laryland	Yes, some teachers (public and nonpublic) <sup>25</sup>	No (public and nonpublic)
lassachusetts UPK	Yes, some teachers (public and nonpublic) <sup>21</sup>	Yes, some teacher assistants (public and nonpublic) <sup>21</sup>
lassachusetts Chapter 70	No (public)	No (public)
lichigan	Yes (public and nonpublic) <sup>29</sup>	Yes (public and nonpublic) <sup>29</sup>
1innesota HdSt	Yes (public and nonpublic) <sup>28</sup>	Yes (public and nonpublic) <sup>28</sup>
linnesota VPK/SRP	Yes (public and nonpublic) <sup>26</sup>	Yes (public and nonpublic) <sup>26</sup>
lississippi	Yes (public and nonpublic)	Yes (public and nonpublic)
lissouri PP	Yes (public and nonpublic)	Yes (public and nonpublic)
lissouri Pre-K FF	Yes, some teachers (public) <sup>10</sup>	
	· 4 ·	No (public)
Iontana	Yes (public and nonpublic)	No (public and nonpublic)
lebraska	Yes, some teachers (public and nonpublic) <sup>18</sup>	No (public and nonpublic)
levada	No (public and nonpublic)	No (public and nonpublic)
lew Jersey Abbott	Yes (public and nonpublic) <sup>20</sup>	Yes (public and nonpublic) <sup>20</sup>
lew Jersey ECPA	Yes (public and nonpublic)	Yes (public and nonpublic)
lew Jersey ELLI	Yes (public and nonpublic)	Yes (public and nonpublic)
ew Mexico	Yes (public and nonpublic)	Yes (public and nonpublic)
lew York	No (public and nonpublic) <sup>22</sup>	No (public and nonpublic) <sup>22</sup>
lorth Carolina	Yes (public and nonpublic) <sup>22</sup>	No (public and nonpublic)
lorth Dakota	No (public and nonpublic)	No (public and nonpublic)
Phio	No (public and nonpublic)	No (public and nonpublic)
Oklahoma	Yes (public) <sup>25</sup>	Yes (public) <sup>25</sup>
Dregon Pre-K	Yes (public and nonpublic) <sup>15</sup>	Yes (public and nonpublic) <sup>15</sup>
Pregon Preschool Promise	No (public and nonpublic) <sup>24</sup>	No (public and nonpublic) <sup>24</sup>
ennsylvania RTL	Yes, some teachers (public); No (nonpublic) <sup>9</sup>	No (public and nonpublic)
ennsylvania HSSAP	No (public and nonpublic)	No (public and nonpublic)
ennsylvania K4 & SBPK	Yes, some teachers (public and nonpublic) <sup>11</sup>	No (public and nonpublic)
	· · ·	
ennsylvania PKC	Yes, some teachers (public and nonpublic) <sup>21</sup>	No (public and nonpublic)
ennsylvania PKC hode Island	Yes, some teachers (public and nonpublic) <sup>21</sup> Yes (public and nonpublic) <sup>18</sup>	No (public and nonpublic) Yes (public and nonpublic) <sup>18</sup>
ennsylvania PKC hode Island outh Carolina	Yes, some teachers (public and nonpublic) <sup>21</sup> Yes (public and nonpublic) <sup>18</sup> Yes, some teachers (public); Yes (nonpublic) <sup>27</sup>	No (public and nonpublic) Yes (public and nonpublic) <sup>18</sup> Yes, some assistant teachers (public); Yes (nonpublic) <sup>27</sup>
ennsylvania PKC hode Island outh Carolina ennessee	Yes, some teachers (public and nonpublic) <sup>21</sup> Yes (public and nonpublic) <sup>18</sup> Yes, some teachers (public); Yes (nonpublic) <sup>27</sup> Yes, some teachers (public and nonpublic) <sup>22</sup>	No (public and nonpublic) Yes (public and nonpublic) <sup>18</sup> Yes, some assistant teachers (public); Yes (nonpublic) <sup>27</sup> Yes, some assistant teachers (public and nonpublic) <sup>22</sup>
ennsylvania PKC hode Island outh Carolina ennessee exas	Yes, some teachers (public and nonpublic) <sup>21</sup> Yes (public and nonpublic) <sup>18</sup> Yes, some teachers (public); Yes (nonpublic) <sup>27</sup> Yes, some teachers (public and nonpublic) <sup>22</sup> Yes (public and nonpublic) <sup>16</sup>	No (public and nonpublic) Yes (public and nonpublic) <sup>18</sup> Yes, some assistant teachers (public); Yes (nonpublic) <sup>27</sup> Yes, some assistant teachers (public and nonpublic) <sup>22</sup> No (public and nonpublic)
ennsylvania PKC hode Island outh Carolina ennessee exas	Yes, some teachers (public and nonpublic) <sup>21</sup> Yes (public and nonpublic) <sup>18</sup> Yes, some teachers (public); Yes (nonpublic) <sup>27</sup> Yes, some teachers (public and nonpublic) <sup>22</sup> Yes (public and nonpublic) <sup>16</sup> Yes, some teachers (public and nonpublic) <sup>22</sup>	No (public and nonpublic) Yes (public and nonpublic) <sup>18</sup> Yes, some assistant teachers (public); Yes (nonpublic) <sup>27</sup> Yes, some assistant teachers (public and nonpublic) <sup>22</sup> No (public and nonpublic) Yes, some assistant teachers (public and nonpublic) <sup>22</sup>
ennsylvania PKC hode Island outh Carolina ennessee exas ermont irginia	Yes, some teachers (public and nonpublic) <sup>21</sup> Yes (public and nonpublic) <sup>18</sup> Yes, some teachers (public); Yes (nonpublic) <sup>27</sup> Yes, some teachers (public and nonpublic) <sup>22</sup> Yes (public and nonpublic) <sup>16</sup> Yes, some teachers (public and nonpublic) <sup>22</sup> No (public and nonpublic) <sup>27</sup>	No (public and nonpublic) Yes (public and nonpublic) <sup>18</sup> Yes, some assistant teachers (public); Yes (nonpublic) <sup>27</sup> Yes, some assistant teachers (public and nonpublic) <sup>22</sup> No (public and nonpublic) Yes, some assistant teachers (public and nonpublic) <sup>22</sup> No (public and nonpublic)
ennsylvania PKC hode Island outh Carolina ennessee exas ermont irginia	Yes, some teachers (public and nonpublic) <sup>21</sup> Yes (public and nonpublic) <sup>18</sup> Yes, some teachers (public); Yes (nonpublic) <sup>27</sup> Yes, some teachers (public and nonpublic) <sup>22</sup> Yes (public and nonpublic) <sup>16</sup> Yes, some teachers (public and nonpublic) <sup>22</sup>	No (public and nonpublic) Yes (public and nonpublic) <sup>18</sup> Yes, some assistant teachers (public); Yes (nonpublic) <sup>27</sup> Yes, some assistant teachers (public and nonpublic) <sup>22</sup> No (public and nonpublic) Yes, some assistant teachers (public and nonpublic) <sup>22</sup>
ennsylvania PKC hode Island buth Carolina ennessee exas ermont irginia /ashington	Yes, some teachers (public and nonpublic) <sup>21</sup> Yes (public and nonpublic) <sup>18</sup> Yes, some teachers (public); Yes (nonpublic) <sup>27</sup> Yes, some teachers (public and nonpublic) <sup>22</sup> Yes (public and nonpublic) <sup>16</sup> Yes, some teachers (public and nonpublic) <sup>22</sup> No (public and nonpublic) <sup>27</sup>	No (public and nonpublic) Yes (public and nonpublic) <sup>18</sup> Yes, some assistant teachers (public); Yes (nonpublic) <sup>27</sup> Yes, some assistant teachers (public and nonpublic) <sup>22</sup> No (public and nonpublic) Yes, some assistant teachers (public and nonpublic) <sup>22</sup> No (public and nonpublic)
ennsylvania PKC hode Island outh Carolina ennessee exas ermont irginia /ashington /est Virginia	Yes, some teachers (public and nonpublic) <sup>21</sup> Yes (public and nonpublic) <sup>18</sup> Yes, some teachers (public); Yes (nonpublic) <sup>27</sup> Yes, some teachers (public and nonpublic) <sup>22</sup> Yes (public and nonpublic) <sup>16</sup> Yes, some teachers (public and nonpublic) <sup>22</sup> No (public and nonpublic) <sup>27</sup> Yes (public and nonpublic) <sup>26</sup>	No (public and nonpublic) Yes (public and nonpublic) <sup>18</sup> Yes, some assistant teachers (public); Yes (nonpublic) <sup>27</sup> Yes, some assistant teachers (public and nonpublic) <sup>22</sup> No (public and nonpublic) Yes, some assistant teachers (public and nonpublic) <sup>22</sup> No (public and nonpublic) Yes (public and nonpublic) <sup>26</sup>
ennsylvania PKC hode Island outh Carolina ennessee exas ermont	Yes, some teachers (public and nonpublic) <sup>21</sup> Yes (public and nonpublic) <sup>18</sup> Yes, some teachers (public); Yes (nonpublic) <sup>27</sup> Yes, some teachers (public and nonpublic) <sup>22</sup> Yes (public and nonpublic) <sup>16</sup> Yes, some teachers (public and nonpublic) <sup>22</sup> No (public and nonpublic) <sup>27</sup> Yes (public and nonpublic) <sup>26</sup> No (public and nonpublic)	No (public and nonpublic)         Yes (public and nonpublic) <sup>18</sup> Yes, some assistant teachers (public); Yes (nonpublic) <sup>27</sup> Yes, some assistant teachers (public and nonpublic) <sup>22</sup> No (public and nonpublic)         Yes, some assistant teachers (public and nonpublic) <sup>22</sup> No (public and nonpublic)         Yes, some assistant teachers (public and nonpublic) <sup>22</sup> No (public and nonpublic)         Yes (public and nonpublic)         Yes (public and nonpublic)         No (public and nonpublic)         No (public and nonpublic)

	PERSONNE	EL	
STATE	How often do teachers receive coaching or mentoring?	How many teachers are employed in the state pre-K progam?	
Alabama	Monthly	Public: 803; Nonpublic: 234; Total: 1,037	
Alaska	Per federal Head Start	Public: 99 <sup>18</sup>	
Arizona	NA	Total: 2,179	
Arkansas	NA	Public: 771; Nonpublic: 385; Total: 1,156	
California CSPP	NA	Data not available	
California TK	Determined locally	Data not available	
Colorado	NA	Data not available	
Connecticut CDCC	NA	Nonpublic: 291	
Connecticut SR	NA	Public: 225; Nonpublic: 513; Total: 738	
Connecticut Smart Start	NA	Public: 41	
)elaware	Determined locally	Data not available <sup>21</sup>	
District of Columbia	Biweekly (DCPS); Not reported (PCS and CBO)	DCPS: 349; PCS: Not reported; CBOs: 58	
lorida	Determined locally	Total: 13,252	
ieorgia	Varies based on need <sup>28</sup>	Public: 1,858; Nonpublic: 1,997; Total: 3,855	
lawaii	Varies based on need	Public: 26	
linois	Varies based on monitoring visit <sup>20</sup>	Data not available	
owa Shared Visions	Determined locally	Public: 70; Nonpublic: 51; Total: 121	
wa SWVPP	Determined locally	Public: 772; Nonpublic: 39; Total: 811 <sup>25</sup>	
ansas Preschool Pilot	NA <sup>34</sup>	Data not available	
ansas PA AR	NA <sup>31</sup>	Data not available	
entucky	Varies from district to district	Public: 1,148	
ouisiana 8(g)	NA	Public: 158 <sup>21</sup>	
ouisiana LA 4	NA	Public: 766	
ouisiana NSECD	NA	Nonpublic: 82	
laine	NA	Total: 351	
1aryland	NA <sup>26</sup>	Data not available	
lassachusetts UPK	Varies based on individual need	Public: 20; Nonpublic: 320; Total: 340 <sup>22</sup>	
lassachusetts Chapter 70	NA	Public: 2,543	
	At least monthly	Public: 1,259; Nonpublic: 735; Total: 1,994 <sup>30</sup>	
Aichigan	Per federal Head Start Performance Standards		
1innesota HdSt		Data not available	
linnesota VPK/SRP	Varies <sup>28</sup>	Data not available <sup>29</sup>	
lississippi	At least monthly <sup>17</sup>	Public: 58; Nonpublic: 71; Total: 129	
lissouri PP	Varies based on need and experience	Public: 68; Nonpublic: 8; Total: 76	
lissouri Pre-K FF	Varies based on need and experience	Public: 623	
lontana	1-2 days/month	Public: 24; Nonpublic: 19; Total: 43 <sup>16</sup>	
lebraska	Varies based on need	Total: 710	
levada	NA	Public: 119; Nonpublic: 46; Total: 165	
lew Jersey Abbott	At least twice/month	Data not available	
lew Jersey ECPA	At least twice/month	Data not available	
lew Jersey ELLI	At least twice/month	Data not available	
lew Mexico	Average 3 hours/month; more for new teachers	Public: 329; Nonpublic: 449; Total: 778	
lew York	NA	Data not available	
Iorth Carolina	Varies based on need	Public: 1,106; Nonpublic: 1,125; Total: 2,231	
lorth Dakota	ΝΑ	Public: 45; Nonpublic: 4; Total: 49	
Dhio	NA	Total: 1,477	
Oklahoma	Determined locally <sup>26</sup>	Public: 2,724	
)regon Pre-K	Variable per program decision	Public: 35; Nonpublic: 393; Total: 428	
•	1 1 5	•	
Dregon Preschool Promise	NA	Public: 36; Nonpublic: 92; Total: 128	
ennsylvania RTL	Determined locally (detailed in induction plan)	Data not available	
ennsylvania HSSAP	NA	Total: 484	
ennsylvania K4 & SBPK	Determined locally (detailed in induction plan)	Data not available	
ennsylvania PKC	Determined locally (detailed in induction plan)	Total: 1,368	
hode Island	Bi-weekly group opportunities available; On-site visits at least monthly	Public: 17; Nonpublic: 43; Total: 60	
outh Carolina	Varies based on need <sup>28</sup>	Public: 1,163; Nonpublic: 223; Total: 1,386	
ennessee	Multiple times during coaching cycle <sup>23</sup>	Public: 927	
exas	15 hours per year	Total: 10,359	
ermont	Not reported	Public: 130; Nonpublic: 245; Total: 375	
irginia	NA	Total: 1,248	
Vashington	Varies <sup>27</sup>	Public: 380; Nonpublic: 298; Total: 678	
Vest Virginia	NA	Public: 635; Nonpublic: 319; Total: 954	
Visconsin 4K	Determined locally	Data not available	
Visconsin HdSt	NA	Data not available	
Guam	Monthly <sup>8</sup>	Public: 4	

	PERSONNEL	
STATE	Education level of teachers, percent	
Alabama	BA: 78%; MA: 21%; EdD/PhD: <1%; Other: EdS = <1%	
Alaska	Data not available	
Arizona	HSD: 0.87%; CDA: 2.57%; AA: 3.85%; BA: 4.77%; MA: 0.92%; Other: 6.8% <sup>32</sup>	
Arkansas	HSD: 0.5%; CDA: 2.3%; AA: 13%; BA: 67%; MA: 17%; Other: 0.2% <sup>26</sup>	
California CSPP	Data not available	
California TK	Data not available	
Colorado	Data not available	
Connecticut CDCC	CDA: 1.03%; AA: 30.93%; BA: 51.2%; MA: 7.9%; Other: 8.94% <sup>21</sup>	
Connecticut SR	CDA: 1.36%; AA: 15.04%; BA: 50.68%; MA: 29%; EdD/PhD: 0.14%; Other: 3.79% <sup>25</sup>	
Connecticut Smart Start	BA: 39%; MA: 61%	
Delaware	Data not available <sup>21</sup>	
District of Columbia	Data not available <sup>19</sup>	
Florida	Data not available	
Georgia	AA: 0.65%; BA: 66.38%; MA: 27.79%; EdD/PhD: 3.83%; Other: 1.35%	
Hawaii	AA: 3.8%; BA: 84.6%; MA: 11.5%	
Illinois	Data not available	
Iowa Shared Visions	CDA: 1%; AA: 10%; BA: 69%; MA: 17%; EdD/PhD: 1%; Other: 2% <sup>27</sup>	
Iowa SWVPP	BA: 79%; MA: 21% <sup>26</sup>	
Kansas Preschool Pilot	Data not available	
Kansas PA AR	Data not available	
Kentucky	Data not available <sup>26</sup>	
Louisiana 8(g)	100% BA or higher	
Louisiana LA 4	100% BA or higher	
Louisiana NSECD	BA: 67%; MA: 33%	
Maine	BA: 66.4%; MA: 32%; Other: 1.4% <sup>16</sup>	
Maryland	100% BA or higher <sup>27</sup>	
Massachusetts UPK	HSD: 4%; CDA: 4%; AA: 20%; BA: 72%	
Massachusetts Chapter 70	BA: 100% <sup>16</sup>	
Michigan	BA: 80%; MA: 20% <sup>30</sup>	
Minnesota HdSt	Data not available	
Minnesota VPK/SRP	Data not available	
Mississippi	BA: 90%; MA: 10%	
Missouri PP	BA: 100%	
Missouri Pre-K FF	AA: 1.28%; BA: 48.8%; MA: 45.43%; EdD/PhD: 0.8%; Other: 3.68% <sup>11</sup>	
Montana	Data not available	
Nebraska	BA: 56%; MA: 42%; EdD/PhD: < 1%; Other: 1.4% <sup>19</sup>	
Nevada	100% BA or higher <sup>28</sup>	
New Jersey Abbott	100% BA or higher	
New Jersey ECPA	100% BA or higher	
New Jersey ELLI	100% BA or higher	
New Mexico	HSD: 2%; CDA: 8%; AA: 27.52%; BA: 44%; MA: 18.4%; EdD/PhD: 0.03%; Other: 0.05% <sup>21</sup>	
New York	BA: 100%	
North Carolina	BA: 86%; MA: 14%; EdD/PhD: < 1%	
North Dakota	BA: 100%	
Ohio	AA: 11%; BA: 52%; MA: 37%	
Oklahoma	HSD: 0.07%; CDA: 0.03%; BA: 86%; MA: 13%; EdD/PhD: 0.01%	
Oregon Pre-K	HSD: 4%; CDA: 9%; AA: 30%; BA: 43%; MA: 14% <sup>16</sup>	
Oregon Preschool Promise	CDA: 23%; AA: 16%; BA: 41%; MA: 20%; Other: < 1% <sup>25</sup>	
Pennsylvania RTL		
Pennsylvania HSSAP	HSD: 2% CDA: 6% AA: 15% BA: 67% MA: 11% <sup>15</sup>	
Pennsylvania K4 & SBPK	Data not available	
Pennsylvania PKC	AA: 1%; BA: 67%; MA: 26% Other: 5% <sup>22</sup>	
Rhode Island	BA: 65%; MA: 35%	
South Carolina	AA: 6% BA: 48% MA: 32% EdD/PhD: 1% Other: 14% <sup>29</sup>	
Tennessee	BA: 53%; MA: 42%; EdD/PhD: 5%	
Texas	BA: 100% Data not available <sup>19</sup>	
Vermont		
Virginia	CDA: 1%; AA: 1%; BA or higher: 98%	
Washington	CDA: 1.2%; AA: 36.6%; BA: 32.3%; MA: 9%; Some college: 15%; Unknown 5.9% Data not available <sup>25</sup>	
West Virginia Wisconsin 4K	Data not available <sup>25</sup>	
Wisconsin 4K Wisconsin HdSt	Data not available	
Guam	AA: 75%; BA: 25%	
Guant	MM. 15/0, UM. 25/0	

	PERSONNEL
STATE	Education level of teachers, number
Alabama	BA: 813; MA: 216; EdD/PhD: 1; Other: EdS: 7
Alaska	Data not available
Arizona	HSD: 19; CDA: 56; AA: 84; BA: 104; MA: 20; EdD/PhD: 0; Other: 150 <sup>32</sup>
Arkansas	HSD: 6; CDA: 26; AA: 152; BA: 774; MA: 196; Other: 2 <sup>26</sup>
California CSPP	Data not available
California TK	Data not available
Colorado	Data not available
Connecticut CDCC	CDA: 3; AA: 90; BA: 149; MA: 23; Other: 26 <sup>21</sup>
Connecticut SR	CDA: 10; AA: 111; BA: 374; MA: 214; EdD/PhD: 1; Other: 28 <sup>25</sup>
Connecticut Smart Start	BA: 16; MA: 25
Delaware	Data not available <sup>21</sup>
District of Columbia	Data not available <sup>19</sup>
Florida	Data not available
Georgia	AA: 25; BA: 2,559; MA: 1,071; EdD/PhD: 148; Other: 52
Hawaii	AA: 1; BA: 22; MA: 3
Illinois	
Iowa Shared Visions	CDA: 1; AA: 12; BA: 84; MA: 21; EdD/PhD: 1; Other: 2 <sup>27</sup>
Iowa SWVPP	BA: 643; MA: 168 <sup>26</sup>
Kansas Preschool Pilot	Data not available
Kansas PA AR	Data not available
Kentucky	Data not available <sup>26</sup> Data not available
Louisiana 8(g) Louisiana LA 4	BA: 766
Louisiana NSECD	BA: 766 BA: 55; MA: 27
Maine	BA: 233; MA: 27 BA: 233; MA: 113; Other: 5 <sup>16</sup>
Maryland	Data not available <sup>27</sup>
Massachusetts UPK	HSD: 15; CDA: 14; AA: 67; BA: 244
Massachusetts Chapter 70	Data not available <sup>16</sup>
Michigan	BA: 1,582; MA: 412 <sup>30</sup>
Minnesota HdSt	Data not available
Minnesota VPK/SRP	Data not available
Mississippi	BA: 116; MA: 13
Missouri PP	BA: 76
Missouri Pre-K FF	AA: 8; BA: 304; MA: 283; EdD/PhD: 5; Other: 2311
Montana	Data not available
Nebraska	BA: 399; MA: 300; EdD/PhD: 1; Other: 10 <sup>19</sup>
Nevada	BA: 60; Other: 28
New Jersey Abbott	Data not available
New Jersey ECPA	Data not available
New Jersey ELLI	Data not available
New Mexico	HSD: 14; CDA: 59; AA: 214; BA: 342; MA: 143; EdD/PhD: 2; Other: 4 <sup>21</sup>
New York	Data not available
North Carolina	BA: 1,921; MA: 308; EdD/PhD: 2
North Dakota	BA: 49
Ohio	AA: 157; BA: 773; MA: 547
Oklahoma	HSD: 2; CDA: 1; BA: 2,374; MA: 343; EdD/PhD: 4
Oregon Pre-K	HSD: 17; CDA: 38; AA: 128; BA: 185; MA: 60 <sup>16</sup>
Oregon Preschool Promise	CDA: 29; AA: 20; BA: 52; MA: 25; Other: 2 <sup>25</sup>
Pennsylvania RTL	Data not available
Pennsylvania HSSAP	HSD: 9; CDA: 27; AA: 71; BA: 323; MA: 54 <sup>15</sup>
Pennsylvania K4 & SBPK	
Pennsylvania PKC	HSD: 2; CDA: 6; AA: 8; BA: 923; MA: 361; Other: 68 <sup>22</sup>
Rhode Island	BA: 39; MA: 21
South Carolina	AA: 82; BA: 490; MA: 390; EdD/PhD: 7; Other: 190 <sup>29</sup>
Tennessee	BA: 490; MA: 390; EdD/PhD: 47
Texas	Data not available
Vermont	Data not available <sup>19</sup>
Virginia Washington	CDA: 12; AA: 12; BA or higher: 1,224 CDA: 8; AA: 248; BA: 219; MA: 61; Some college: 102; Unknown 40
Washington West Virginia	Data not available <sup>25</sup>
Wisconsin 4K	Data not available <sup>25</sup>
Wisconsin HdSt	Data not available
Guam	AA: 3; BA: 1
Cuality	

## STATE POLICY REQUIRES SALARY PARITY FOR PRESCHOOL LEAD TEACHERS WITH K-3

Alabama	Yes (public and nonpublic) <sup>32</sup>	Yes (public and nonpublic) <sup>32</sup>
Alaska	Yes (public); No (nonpublic)	Yes (public); No (nonpublic)
Arizona	No (public and nonpublic)	No (public and nonpublic)
Arkansas	Determined locally (public and nonpublic) <sup>27</sup>	Determined locally (public and nonpublic) <sup>27</sup>
California CSPP	No (public and nonpublic) <sup>29</sup>	No (public and nonpublic) <sup>29</sup>
California TK	Yes (public) <sup>21</sup> No (public and nonpublic) <sup>29</sup>	Yes (public) <sup>21</sup>
Colorado		No (public and nonpublic) <sup>29</sup>
Connecticut CDCC	Determined locally (nonpublic) <sup>22</sup>	Determined locally (nonpublic) <sup>22</sup>
Connecticut SR	No (public); Determined locally (nonpublic) <sup>26</sup>	No (public); Determined locally (nonpublic) <sup>26</sup>
Connecticut Smart Start	Determined locally (public) <sup>19</sup>	Determined locally (public) <sup>19</sup>
Delaware	Yes (public); Determined locally (nonpublic)	Yes (public); Determined locally (nonpublic)
District of Columbia	Yes (DCPS and CBO); No (PCS) <sup>20</sup>	Yes (DCPS and CBO); No (PCS) <sup>20</sup>
Florida	Determined locally (public and nonpublic) Yes (public and nonpublic) <sup>29</sup>	Determined locally (public and nonpublic) Yes (public); Determined locally (nonpublic) <sup>29</sup>
Georgia		
lawaii	Yes (public) <sup>21</sup>	Yes (public) <sup>21</sup>
llinois	Determined locally (public); No (nonpublic) <sup>21</sup>	Determined locally (public); No (nonpublic) <sup>21</sup>
owa Shared Visions	Yes (public); No (nonpublic)	Yes (public); No (nonpublic)
owa SWVPP	Yes (public); Determined locally (nonpublic) <sup>27</sup>	Yes (public); Determined locally (nonpublic) <sup>27</sup>
Cansas Preschool Pilot	Determined locally (public and nonpublic)	Determined locally (public and nonpublic)
Kansas PA AR	Determined locally (public and nonpublic)	Determined locally (public and nonpublic)
Kentucky	Yes (public); Determined locally (nonpublic)	Yes (public); Determined locally (nonpublic)
ouisiana 8(g)	Determined locally (public)	Determined locally (public)
ouisiana LA 4	No (public)	No (public)
ouisiana NSECD	No (nonpublic)	No (nonpublic)
Maine	Yes (public); Determined locally (nonpublic)	Yes (public); Determined locally (nonpublic)
Maryland	Yes (public and nonpublic) <sup>28</sup>	Yes (public); Determined locally (nonpublic) <sup>28</sup>
Massachusetts UPK	Determined locally (public and nonpublic)	Determined locally (public and nonpublic)
Massachusetts Chapter 70	Determined locally (public) <sup>17</sup>	Determined locally (public) <sup>17</sup>
Aichigan	Determined locally (public and nonpublic)	Determined locally (public and nonpublic)
Ainnesota HdSt	Determined locally (public and nonpublic) <sup>29</sup>	Determined locally (public and nonpublic) <sup>29</sup>
/linnesota VPK/SRP	Yes (public and nonpublic) <sup>30</sup>	Determined locally (public and nonpublic) <sup>30</sup>
Aississippi	Yes (public); No (nonpublic)	Yes (public); No (nonpublic)
Aissouri PP	Yes (public); Determined locally (nonpublic)	Yes (public); Determined locally (nonpublic)
Missouri Pre-K FF	Determined locally (public)	Determined locally (public)
Montana	Yes (public); Determined locally (nonpublic)	Yes (public); Determined locally (nonpublic)
Nebraska	Determined locally (public and nonpublic) <sup>20</sup>	Determined locally (public and nonpublic) <sup>20</sup>
Nevada	Yes (public and nonpublic)	Yes (public and nonpublic)
New Jersey Abbott	Yes (public and nonpublic)	Yes (public and nonpublic)
New Jersey ECPA	Yes (public and nonpublic)	Yes (public and nonpublic)
New Jersey ELLI	Yes (public and nonpublic)	Yes (public and nonpublic)
New Mexico	Yes (public); Determined locally (nonpublic)	Yes (public); Determined locally (nonpublic)
New York	No (public and nonpublic)	No (public and nonpublic)
North Carolina	Yes (public); Determined locally (nonpublic)	Yes (public); Determined locally (nonpublic)
North Dakota	Determined locally (public and nonpublic)	Determined locally (public and nonpublic)
Dhio	No (public and nonpublic)	No (public and nonpublic)
Oklahoma	Yes (public) <sup>27</sup>	Yes (public) <sup>27</sup>
Dregon Pre-K	No (public and nonpublic)	No (public and nonpublic)
Dregon Preschool Promise	Determined locally (public and nonpublic) <sup>26</sup>	Determined locally (public and nonpublic) <sup>26</sup>
ennsylvania RTL	Determined locally (public and nonpublic)	Determined locally (public and nonpublic)
ennsylvania HSSAP	Determined locally (public and nonpublic)	Determined locally (public and nonpublic)
ennsylvania K4 & SBPK	Determined locally (public and nonpublic)	Determined locally (public and nonpublic)
ennsylvania PKC	Determined locally (public and nonpublic)	Determined locally (public and nonpublic)
hode Island	Yes (public and nonpublic) <sup>19</sup>	Yes (public and nonpublic) <sup>19</sup>
outh Carolina	Yes (public); No (nonpublic) <sup>30</sup>	Yes (public); No (nonpublic) <sup>30</sup>
ennessee	Yes (public); No (nonpublic) <sup>24</sup>	Yes (public); No (nonpublic) <sup>24</sup>
exas	Yes (public); No (nonpublic)	Yes (public); No (nonpublic)
/ermont	Yes (public); No (nonpublic)	Yes (public); No (nonpublic)
/irginia	Yes (public); No (nonpublic)	Yes (public); No (nonpublic)
Vashington	Determined locally (public and nonpublic) <sup>28</sup>	Determined locally (public and nonpublic) <sup>28</sup>
Vest Virginia	Yes (public); No (nonpublic) <sup>26</sup>	Yes (public); No (nonpublic) <sup>26</sup>
Nisconsin 4K	Determined locally (public and nonpublic)	Determined locally (public and nonpublic)
Wisconsin HdSt	Determined locally (nonpublic)	Determined locally (nonpublic)

## STATE POLICY REQUIRES SALARY PARITY FOR PRESCHOOL LEAD TEACHERS WITH K-3

Alabama Alaska Arizona Arkansas California CSPP California TK Colorado Connecticut CDCC Connecticut SR Connecticut Smart Start Delaware District of Columbia Florida Georgia Hawaii Illinois Iowa Shared Visions Iowa SWVPP Kansas Preschool Pilot	ary schedule prorated for differences in length of work day or year NA (public and nonpublic) No (public and nonpublic) Determined locally (public and nonpublic) No (public and nonpublic) Yes (public) <sup>21</sup> No (public and nonpublic) <sup>22</sup> Determined locally (nonpublic) <sup>22</sup> Determined locally (nonpublic) <sup>26</sup> NA (public and nonpublic) <sup>19</sup> Yes (public); Determined locally (nonpublic) Yes (public); Determined locally (nonpublic) Yes (public); Determined locally (nonpublic) Yes (public); Determined locally (nonpublic) Yes (public); No (PCS) <sup>20</sup> Determined locally (public and nonpublic) Yes (public) <sup>21</sup>	Yes (public); Determined locally (nonpublic) Yes (public); No (nonpublic) No (public and nonpublic) Determined locally (public and nonpublic) No (public and nonpublic) <sup>29</sup> Yes (public) <sup>21</sup> No (public and nonpublic) <sup>22</sup> Determined locally (nonpublic) <sup>22</sup> No (public); Determined locally (nonpublic) <sup>24</sup> Determined locally (nonpublic) <sup>26</sup> Determined locally (nonpublic) <sup>26</sup> Yes (public); Determined locally (nonpublic) Yes (public); Determined locally (nonpublic) Yes (DCPS and CBO); No (PCS) <sup>20</sup> Determined locally (public and nonpublic)
Alaska Arizona Arkansas California CSPP California TK Colorado Connecticut CDCC Connecticut SR Connecticut SR Connecticut Smart Start Delaware District of Columbia Florida Georgia Hawaii Illinois Iowa Shared Visions Iowa SWVPP Kansas Preschool Pilot	No (public and nonpublic) No (public and nonpublic) Determined locally (public and nonpublic) No (public and nonpublic) Yes (public) <sup>21</sup> No (public and nonpublic) <sup>29</sup> Determined locally (nonpublic) <sup>22</sup> Determined locally (nonpublic) <sup>24</sup> NA (public and nonpublic) <sup>19</sup> Yes (public); Determined locally (nonpublic) Yes (DCPS and CBO); No (PCS) <sup>20</sup> Determined locally (public and nonpublic) Yes (public) Yes (public and nonpublic) Yes (public) <sup>21</sup>	Yes (public); No (nonpublic) No (public and nonpublic) Determined locally (public and nonpublic) No (public and nonpublic) <sup>29</sup> Yes (public) <sup>21</sup> No (public and nonpublic) <sup>29</sup> Determined locally (nonpublic) <sup>22</sup> No (public); Determined locally (nonpublic) <sup>26</sup> Determined locally (public) <sup>19</sup> Yes (public); Determined locally (nonpublic) Yes (public); Determined locally (nonpublic) Yes (public); Determined locally (nonpublic) Yes (DCPS and CBO); No (PCS) <sup>20</sup> Determined locally (public and nonpublic)
Arizona Arkansas California CSPP California TK Colorado Connecticut CDCC Connecticut SR Connecticut SR Connecticut Smart Start Delaware District of Columbia Florida Georgia Hawaii Ilinois owa Shared Visions owa SWVPP Kansas Preschool Pilot	No (public and nonpublic)         Determined locally (public and nonpublic)         No (public and nonpublic)         Yes (public) <sup>21</sup> No (public and nonpublic) <sup>29</sup> Determined locally (nonpublic) <sup>22</sup> Determined locally (nonpublic) <sup>26</sup> NA (public and nonpublic) <sup>19</sup> Yes (public); Determined locally (nonpublic)         Yes (public); Determined locally (nonpublic)         Yes (DCPS and CBO); No (PCS) <sup>20</sup> Determined locally (public and nonpublic)         Yes (public) and nonpublic) <sup>29</sup> Yes (public and nonpublic) <sup>29</sup>	No (public and nonpublic)         Determined locally (public and nonpublic)         No (public and nonpublic) <sup>29</sup> Yes (public) <sup>21</sup> No (public and nonpublic) <sup>29</sup> Determined locally (nonpublic) <sup>22</sup> No (public); Determined locally (nonpublic) <sup>26</sup> Determined locally (public) <sup>19</sup> Yes (public); Determined locally (nonpublic)         Yes (DCPS and CBO); No (PCS) <sup>20</sup> Determined locally (public and nonpublic)
Arkansas California CSPP California TK Colorado Connecticut CDCC Connecticut SR Connecticut SR Connecticut Smart Start Delaware District of Columbia Florida Georgia Hawaii Ilinois owa Shared Visions owa SWVPP Kansas Preschool Pilot	Determined locally (public and nonpublic) No (public and nonpublic) Yes (public) <sup>21</sup> No (public and nonpublic) <sup>29</sup> Determined locally (nonpublic) <sup>22</sup> Determined locally (nonpublic) <sup>26</sup> NA (public and nonpublic) <sup>19</sup> Yes (public); Determined locally (nonpublic) Yes (DCPS and CBO); No (PCS) <sup>20</sup> Determined locally (public and nonpublic) Yes (public) Yes (public and nonpublic) Yes (public) <sup>21</sup>	Determined locally (public and nonpublic) No (public and nonpublic) <sup>29</sup> Yes (public) <sup>21</sup> No (public and nonpublic) <sup>29</sup> Determined locally (nonpublic) <sup>22</sup> No (public); Determined locally (nonpublic) <sup>26</sup> Determined locally (public) <sup>19</sup> Yes (public); Determined locally (nonpublic) Yes (DCPS and CBO); No (PCS) <sup>20</sup> Determined locally (public and nonpublic)
California CSPP California TK Colorado Connecticut CDCC Connecticut SR Connecticut Smart Start Oelaware District of Columbia Clorida Georgia dawaii Ilinois Dwa Shared Visions Dwa SWVPP Cansas Preschool Pilot	No (public and nonpublic)         Yes (public) <sup>21</sup> No (public and nonpublic) <sup>29</sup> Determined locally (nonpublic) <sup>22</sup> Determined locally (nonpublic) <sup>24</sup> NA (public and nonpublic) <sup>29</sup> Yes (public); Determined locally (nonpublic) <sup>29</sup> Yes (public); Determined locally (nonpublic)         Yes (DCPS and CBO); No (PCS) <sup>20</sup> Determined locally (public and nonpublic)         Yes (public) and nonpublic) <sup>29</sup> Yes (public) <sup>21</sup>	No (public and nonpublic) <sup>29</sup> Yes (public) <sup>21</sup> No (public and nonpublic) <sup>29</sup> Determined locally (nonpublic) <sup>22</sup> No (public); Determined locally (nonpublic) <sup>26</sup> Determined locally (public) <sup>19</sup> Yes (public); Determined locally (nonpublic) Yes (DCPS and CBO); No (PCS) <sup>20</sup> Determined locally (public and nonpublic)
alifornia TK colorado connecticut CDCC connecticut SR connecticut Smart Start delaware delaware district of Columbia lorida deorgia lawaii linois owa Shared Visions owa SWVPP ansas Preschool Pilot	Yes (public) <sup>21</sup> No (public and nonpublic) <sup>29</sup> Determined locally (nonpublic) <sup>22</sup> Determined locally (nonpublic) <sup>26</sup> NA (public and nonpublic) <sup>19</sup> Yes (public); Determined locally (nonpublic) Yes (DCPS and CBO); No (PCS) <sup>20</sup> Determined locally (public and nonpublic) Yes (public and nonpublic) Yes (public) <sup>21</sup>	Yes (public) <sup>21</sup> No (public and nonpublic) <sup>29</sup> Determined locally (nonpublic) <sup>22</sup> No (public); Determined locally (nonpublic) <sup>26</sup> Determined locally (public) <sup>19</sup> Yes (public); Determined locally (nonpublic) Yes (DCPS and CBO); No (PCS) <sup>20</sup> Determined locally (public and nonpublic)
iolorado ionnecticut CDCC ionnecticut SR ionnecticut Smart Start belaware bistrict of Columbia lorida iorida ieorgia lawaii linois owa Shared Visions owa SWVPP ansas Preschool Pilot	No (public and nonpublic) <sup>29</sup> Determined locally (nonpublic) <sup>22</sup> Determined locally (nonpublic) <sup>26</sup> NA (public and nonpublic) <sup>19</sup> Yes (public); Determined locally (nonpublic) Yes (DCPS and CBO); No (PCS) <sup>20</sup> Determined locally (public and nonpublic) Yes (public and nonpublic) <sup>29</sup> Yes (public) <sup>21</sup>	No (public and nonpublic) <sup>29</sup> Determined locally (nonpublic) <sup>22</sup> No (public); Determined locally (nonpublic) <sup>26</sup> Determined locally (public) <sup>19</sup> Yes (public); Determined locally (nonpublic) Yes (DCPS and CBO); No (PCS) <sup>20</sup> Determined locally (public and nonpublic)
Connecticut CDCC Connecticut SR Connecticut Smart Start Delaware District of Columbia Iorida Georgia Iawaii Iinois Sowa Shared Visions Sowa SWVPP ansas Preschool Pilot	Determined locally (nonpublic) <sup>22</sup> Determined locally (nonpublic) <sup>26</sup> NA (public and nonpublic) <sup>19</sup> Yes (public); Determined locally (nonpublic) Yes (DCPS and CBO); No (PCS) <sup>20</sup> Determined locally (public and nonpublic) Yes (public and nonpublic) <sup>29</sup> Yes (public) <sup>21</sup>	Determined locally (nonpublic) <sup>22</sup> No (public); Determined locally (nonpublic) <sup>26</sup> Determined locally (public) <sup>19</sup> Yes (public); Determined locally (nonpublic) Yes (DCPS and CBO); No (PCS) <sup>20</sup> Determined locally (public and nonpublic)
Connecticut SR Connecticut Smart Start Velaware District of Columbia Iorida Georgia Iawaii Iinois Sowa Shared Visions Sowa SWVPP ansas Preschool Pilot	Determined locally (nonpublic) <sup>26</sup> NA (public and nonpublic) <sup>19</sup> Yes (public); Determined locally (nonpublic) Yes (DCPS and CBO); No (PCS) <sup>20</sup> Determined locally (public and nonpublic) Yes (public and nonpublic) <sup>29</sup> Yes (public) <sup>21</sup>	No (public); Determined locally (nonpublic) <sup>26</sup> Determined locally (public) <sup>19</sup> Yes (public); Determined locally (nonpublic) Yes (DCPS and CBO); No (PCS) <sup>20</sup> Determined locally (public and nonpublic)
Connecticut Smart Start Delaware District of Columbia Iorida Georgia Iawaii Iinois Dwa Shared Visions Dwa SWVPP Cansas Preschool Pilot	NA (public and nonpublic) <sup>19</sup> Yes (public); Determined locally (nonpublic) Yes (DCPS and CBO); No (PCS) <sup>20</sup> Determined locally (public and nonpublic) Yes (public and nonpublic) <sup>29</sup> Yes (public) <sup>21</sup>	Determined locally (public) <sup>19</sup> Yes (public); Determined locally (nonpublic) Yes (DCPS and CBO); No (PCS) <sup>20</sup> Determined locally (public and nonpublic)
Delaware District of Columbia Iorida Georgia Iawaii Iinois Dowa Shared Visions Dowa SWVPP Cansas Preschool Pilot	Yes (public); Determined locally (nonpublic) Yes (DCPS and CBO); No (PCS) <sup>20</sup> Determined locally (public and nonpublic) Yes (public and nonpublic) <sup>29</sup> Yes (public) <sup>21</sup>	Yes (public); Determined locally (nonpublic) Yes (DCPS and CBO); No (PCS) <sup>20</sup> Determined locally (public and nonpublic)
District of Columbia Florida Georgia Hawaii Iinois Dowa Shared Visions Dowa SWVPP Cansas Preschool Pilot	Yes (DCPS and CBO); No (PCS) <sup>20</sup> Determined locally (public and nonpublic) Yes (public and nonpublic) <sup>29</sup> Yes (public) <sup>21</sup>	Yes (DCPS and CBO); No (PCS) <sup>20</sup> Determined locally (public and nonpublic)
ilorida Georgia Iawaii Iinois owa Shared Visions owa SWVPP Cansas Preschool Pilot	Determined locally (public and nonpublic) Yes (public and nonpublic) <sup>29</sup> Yes (public) <sup>21</sup>	Determined locally (public and nonpublic)
ieorgia Iawaii Iinois owa Shared Visions owa SWVPP iansas Preschool Pilot	Yes (public and nonpublic) <sup>29</sup> Yes (public) <sup>21</sup>	
lawaii linois owa Shared Visions owa SWVPP ansas Preschool Pilot	Yes (public) <sup>21</sup>	
lawaii linois owa Shared Visions owa SWVPP (ansas Preschool Pilot		Yes (public); Determined locally (nonpublic) <sup>29</sup>
linois owa Shared Visions owa SWVPP iansas Preschool Pilot		Yes (public) <sup>21</sup>
owa Shared Visions owa SWVPP ansas Preschool Pilot		Determined locally (public); No (nonpublic) <sup>21</sup>
owa SWVPP ansas Preschool Pilot	Yes (public); No (nonpublic)	Yes (public); No (nonpublic)
ansas Preschool Pilot	Determined locally (public and nonpublic) <sup>27</sup>	Yes (public); Determined locally (nonpublic) <sup>27</sup>
	Determined locally (public and nonpublic)	Determined locally (public and nonpublic)
anaga DA AD	Determined locally (public and nonpublic)	Determined locally (public and nonpublic)
ansas PA AR	Yes (public); Determined locally (nonpublic)	Yes (public); Determined locally (nonpublic)
entucky		
ouisiana 8(g)	Determined locally (public)	Determined locally (public)
ouisiana LA 4	No (public)	No (public)
ouisiana NSECD	No (nonpublic)	No (nonpublic)
laine	Yes (public); Determined locally (nonpublic)	Yes (public); Determined locally (nonpublic)
1aryland	Yes (public); Determined locally (nonpublic) <sup>28</sup>	Yes (public); Determined locally (nonpublic) <sup>28</sup>
lassachusetts UPK	Determined locally (public and nonpublic)	Determined locally (public and nonpublic)
lassachusetts Chapter 70	Determined locally (public) <sup>17</sup>	Determined locally (public) <sup>17</sup>
lichigan	Determined locally (public and nonpublic)	Determined locally (public and nonpublic)
linnesota HdSt	Determined locally (public and nonpublic)	Determined locally (public and nonpublic)
linnesota VPK/SRP	Yes (public and nonpublic)	Determined locally (public and nonpublic)
lississippi	Yes (public); No (nonpublic)	Yes (public); No (nonpublic)
1issouri PP	Determined locally (public and nonpublic)	Determined locally (public and nonpublic)
1issouri Pre-K FF	Determined locally (public)	Determined locally (public)
Iontana	Yes (public); Determined locally (nonpublic)	Yes (public); Determined locally (nonpublic)
lebraska	Determined locally (public and nonpublic) <sup>20</sup>	Determined locally (public and nonpublic) <sup>20</sup>
levada	Yes (public and nonpublic)	Yes (public); No (nonpublic)
lew Jersey Abbott	Yes (public and nonpublic)	Yes (public); Determined locally (nonpublic)
lew Jersey ECPA	Yes (public and nonpublic)	Yes (public); Determined locally (nonpublic)
lew Jersey ELLI	Yes (public and nonpublic)	Yes (public); Determined locally (nonpublic)
,	Yes (public); Determined locally (nonpublic)	Yes (public); Determined locally (nonpublic)
ew Mexico	No (public) No (public)	No (public) Determined locally (nonpublic)
ew York		Yes (public); Determined locally (nonpublic)
orth Carolina	Yes (public); Determined locally (nonpublic)	
lorth Dakota	Determined locally (public and nonpublic)	Determined locally (public and nonpublic)
Phio	No (public and nonpublic)	No (public and nonpublic)
Iklahoma	Yes (public) <sup>27</sup>	Yes (public) <sup>27</sup>
Pregon Pre-K	No (public and nonpublic)	No (public and nonpublic)
Pregon Preschool Promise	Determined locally (public and nonpublic) <sup>26</sup>	Determined locally (public and nonpublic)
ennsylvania RTL	Determined locally (public and nonpublic)	Determined locally (public and nonpublic)
ennsylvania HSSAP	Determined locally (public and nonpublic)	Determined locally (public and nonpublic)
ennsylvania K4 & SBPK	Determined locally (public and nonpublic)	Determined locally (public and nonpublic)
ennsylvania PKC	Determined locally (public and nonpublic)	Determined locally (public and nonpublic)
hode Island	Yes (public and nonpublic) <sup>19</sup>	Yes (public); Determined locally (nonpublic) <sup>19</sup>
outh Carolina	Yes (public); No (nonpublic)	Yes (public); No (nonpublic)
ennessee	NA (public and nonpublic) <sup>24</sup>	Yes (public and nonpublic)
exas	Yes (public); No (nonpublic)	Yes (public); No (nonpublic)
ermont	Yes (public); No (nonpublic)	Yes (public); No (nonpublic)
	Yes (public); No (nonpublic)	Yes (public); No (nonpublic)
irginia	Determined locally (public and nonpublic) <sup>28</sup>	Determined locally (public and nonpublic) <sup>28</sup>
/ashington		Yes (public): No (poppublic) <sup>26</sup>
/ashington /est Virginia	Yes (public); No (nonpublic) <sup>26</sup>	Yes (public); No (nonpublic) <sup>26</sup>
firginia Vashington Vest Virginia Visconsin 4K Visconsin HdSt		Yes (public); No (nonpublic) <sup>26</sup> Determined locally (public and nonpublic) Determined locally (nonpublic)

## STATE POLICY REQUIRES SALARY PARITY FOR PRESCHOOL LEAD TEACHERS WITH K-3

	STATE FOLICE REQUIRES SALART FARTER	OKTRESCHOOL LEAD TEACHERS WITTIN-S
STATE	Health care	Paid time off
Alabama	Yes (public); Determined locally (nonpublic)	Yes (public); Determined locally (nonpublic)
Alaska	Yes (public); No (nonpublic)	Yes (public); No (nonpublic)
Arizona	No (public and nonpublic)	No (public and nonpublic)
Arkansas	Determined locally (public and nonpublic)	Determined locally (public and nonpublic)
California CSPP	No (public and nonpublic) <sup>29</sup>	No (public and nonpublic)
California TK	Yes (public) <sup>21</sup>	Yes (public) <sup>21</sup>
Colorado	No (public and nonpublic) <sup>29</sup>	No (public and nonpublic) <sup>29</sup>
Connecticut CDCC	Determined locally (nonpublic) <sup>22</sup>	Determined locally (nonpublic) <sup>22</sup>
	No (public); Determined locally (nonpublic) <sup>26</sup>	No (public); Determined locally (nonpublic) <sup>26</sup>
Connecticut SR	Determined locally (public) <sup>19</sup>	Determined locally (public) <sup>19</sup>
Connecticut Smart Start		
Delaware	Yes (public); Determined locally (nonpublic)	Yes (public); Determined locally (nonpublic)
District of Columbia	Yes (DCPS and CBO); No (PCS) <sup>20</sup>	Yes (DCPS, CBO & PCS) <sup>20</sup>
lorida	Determined locally (public and nonpublic)	Determined locally (public and nonpublic)
Beorgia	Yes (public); Determined locally (nonpublic) <sup>29</sup>	Yes (public); Determined locally (nonpublic) <sup>29</sup>
ławaii	Yes (public) <sup>21</sup>	Yes (public) <sup>21</sup>
linois	Determined locally (public); No (nonpublic) <sup>21</sup>	Determined locally (public); No (nonpublic) <sup>21</sup>
owa Shared Visions	Yes (public); No (nonpublic)	Yes (public); No (nonpublic)
owa SWVPP	Determined locally (public and nonpublic) <sup>27</sup>	Determined locally (public and nonpublic) <sup>27</sup>
Kansas Preschool Pilot	Determined locally (public and nonpublic)	Determined locally (public and nonpublic)
ansas PA AR	Determined locally (public and nonpublic)	Determined locally (public and nonpublic)
Čentucky	Yes (public); Determined locally (nonpublic)	Yes (public); Determined locally (nonpublic)
ouisiana 8(g)	Determined locally (public)	Determined locally (public)
ouisiana LA 4	No (public)	No (public)
ouisiana NSECD	No (nonpublic)	No (nonpublic)
laine	Yes (public); Determined locally (nonpublic)	Yes (public); Determined locally (nonpublic)
/aryland	Yes (public); Determined locally (nonpublic) <sup>28</sup>	Yes (public); Determined locally (nonpublic) <sup>28</sup>
Aassachusetts UPK	Determined locally (public and nonpublic)	Determined locally (public and nonpublic)
Aassachusetts Chapter 70	Determined locally (public) <sup>17</sup>	Determined locally (public) <sup>17</sup>
Aichigan	Determined locally (public and nonpublic)	Determined locally (public and nonpublic)
Ainnesota HdSt	Determined locally (public and nonpublic)	Determined locally (public and nonpublic)
	Determined locally (public and nonpublic)	Yes (public and nonpublic)
Ainnesota VPK/SRP		
Aississippi	Yes (public); No (nonpublic)	Yes (public); No (nonpublic)
Aissouri PP	Determined locally (public and nonpublic)	Yes (public); Determined locally (nonpublic)
Aissouri Pre-K FF	Determined locally (public)	Determined locally (public)
Iontana	Yes (public); Determined locally (nonpublic)	Yes (public); Determined locally (nonpublic)
Vebraska	Determined locally (public and nonpublic) <sup>20</sup>	Determined locally (public and nonpublic) <sup>20</sup>
levada	Yes (public); No (nonpublic)	Yes (public); No (nonpublic)
lew Jersey Abbott	Yes (public); Determined locally (nonpublic)	Yes (public and nonpublic)
New Jersey ECPA	Yes (public); Determined locally (nonpublic)	Yes (public and nonpublic)
lew Jersey ELLI	Yes (public); Determined locally (nonpublic)	Yes (public and nonpublic)
Jew Mexico	Yes (public); Determined locally (nonpublic)	Yes (public); Determined locally (nonpublic)
Jew York	No (public and nonpublic)	No (public and nonpublic)
North Carolina	Yes (public); Determined locally (nonpublic)	Yes (public); Determined locally (nonpublic)
North Dakota	Determined locally (public and nonpublic)	Determined locally (public and nonpublic)
Dhio	No (public and nonpublic)	No (public and nonpublic)
Oklahoma	Yes (public) <sup>27</sup>	Yes (public) <sup>27</sup>
Dregon Pre-K	No (public and nonpublic)	No (public and nonpublic)
Dregon Preschool Promise	Determined locally (public and nonpublic)	Determined locally (public and nonpublic)
ennsylvania RTL	Determined locally (public and nonpublic)	Determined locally (public and nonpublic)
Pennsylvania HSSAP	Determined locally (public and nonpublic)	Determined locally (public and nonpublic)
ennsylvania K4 & SBPK	Determined locally (public and nonpublic)	Determined locally (public and nonpublic)
ennsylvania PKC	Determined locally (public and nonpublic)	Determined locally (public and nonpublic)
thode Island	Yes (public); Determined locally (nonpublic) <sup>19</sup>	Yes (public and nonpublic)
	Yes (public); No (nonpublic)	Yes (public); No (nonpublic)
outh Carolina		
ennessee	Yes (public and nonpublic)	Yes (public and nonpublic)
exas	Yes (public); No (nonpublic)	Yes (public); No (nonpublic)
/ermont	Yes (public); No (nonpublic)	Yes (public); No (nonpublic)
/irginia	Yes (public); No (nonpublic)	Yes (public); No (nonpublic)
Vashington	Determined locally (public and nonpublic) <sup>28</sup>	Determined locally (public and nonpublic) <sup>28</sup>
Vest Virginia	Yes (public); No (nonpublic) <sup>26</sup>	Yes (public); No (nonpublic) <sup>26</sup>
· · · · · · · · · · · · · · · · · · ·	Determined locally (public and nonpublic)	Determined locally (public and nonpublic)
Wisconsin 4K Wisconsin HdSt	Determined locally (public and nonpublic) Determined locally (nonpublic)	Determined locally (public and nonpublic) Determined locally (nonpublic)

## STATE POLICY REQUIRES SALARY PARITY FOR PRESCHOOL LEAD TEACHERS WITH K-3

STATE	Paid time for professional responsibilities	Paid time for PD days
Alabama	Yes (public and nonpublic) Yes (public and nonpub	
Alaska	Yes (public); No (nonpublic)	Yes (public); No (nonpublic)
Arizona	No (public and nonpublic)	No (public and nonpublic)
Arkansas	Determined locally (public and nonpublic)	Determined locally (public and nonpublic)
California CSPP	No (public and nonpublic)	No (public and nonpublic)
California TK	Yes (public) <sup>21</sup>	Yes (public) <sup>21</sup>
Colorado	No (public and nonpublic) <sup>29</sup>	No (public and nonpublic) <sup>29</sup>
Connecticut CDCC	Determined locally (nonpublic) <sup>22</sup>	Determined locally (nonpublic)
Connecticut SR	No (public); Determined locally (nonpublic) <sup>26</sup>	No (public); Determined locally (nonpublic)
Connecticut Smart Start	Determined locally (public)19	Determined locally (public) <sup>19</sup>
Delaware	Yes (public); Determined locally (nonpublic)	Yes (public); Determined locally (nonpublic)
District of Columbia	Yes (DCPS and CBO); No (PCS) <sup>20</sup>	Yes (DCPS and CBO); No (PCS) <sup>20</sup>
Florida	Determined locally (public and nonpublic)	Determined locally (public and nonpublic)
Georgia	Yes (public); Determined locally (nonpublic) <sup>29</sup>	Yes (public and nonpublic) <sup>29</sup>
Hawaii	Yes (public) <sup>21</sup>	Yes (public) <sup>21</sup>
llinois	Determined locally (public); No (nonpublic) <sup>21</sup>	Determined locally (public); No (nonpublic) <sup>21</sup>
owa Shared Visions	No (public and nonpublic)	Yes (public); No (nonpublic)
owa SWVPP	Determined locally (public and nonpublic) <sup>27</sup>	Yes (public); Determined locally (nonpublic) <sup>27</sup>
Cansas Preschool Pilot	Determined locally (public and nonpublic)	Determined locally (public and nonpublic)
Kansas PA AR	Determined locally (public and nonpublic)	Determined locally (public and nonpublic)
Kentucky	Yes (public); Determined locally (nonpublic)	Yes (public); Determined locally (nonpublic)
_ouisiana 8(g)	Determined locally (public)	Determined locally (public)
Louisiana LA 4	No (public)	No (public)
Louisiana NSECD	No (nonpublic)	No (popublic)
Vaine	Yes (public); Determined locally (nonpublic)	Yes (public); Determined locally (nonpublic)
Maryland	Yes (public); Determined locally (nonpublic) <sup>28</sup>	Yes (public); Determined locally (nonpublic) <sup>28</sup>
Massachusetts UPK	Determined locally (public and nonpublic)	Determined locally (public and nonpublic)
	Determined locally (public) <sup>17</sup>	Determined locally (public and honpublic)
Massachusetts Chapter 70	Determined locally (public)	Determined locally (public)
Michigan	Determined locally (public and nonpublic)	Determined locally (public and nonpublic)
Vinnesota HdSt	Determined locally (public and nonpublic)	Determined locally (public and nonpublic)
Minnesota VPK/SRP		
Mississippi	Yes (public); No (nonpublic)	Yes (public); No (nonpublic)
Missouri PP	No (public); Determined locally (nonpublic)	No (public); Determined locally (nonpublic)
Missouri Pre-K FF	Determined locally (public)	Determined locally (public)
Montana	Determined locally (public and nonpublic)	Determined locally (public and nonpublic)
Nebraska	Determined locally (public and nonpublic) <sup>20</sup>	Determined locally (public and nonpublic) <sup>20</sup>
Nevada	Yes (public); No (nonpublic)	Yes (public); No (nonpublic)
New Jersey Abbott	Yes (public and nonpublic)	Yes (public and nonpublic)
New Jersey ECPA	Yes (public and nonpublic)	Yes (public and nonpublic)
New Jersey ELLI	Yes (public and nonpublic)	Yes (public and nonpublic)
New Mexico	Yes (public); Determined locally (nonpublic)	Yes (public); Determined locally (nonpublic)
New York	No (public and nonpublic)	No (public and nonpublic)
North Carolina	Yes (public); Determined locally (nonpublic)	Yes (public); Determined locally (nonpublic)
North Dakota	Determined locally (public and nonpublic)	Determined locally (public and nonpublic)
Dhio	No (public and nonpublic)	No (public and nonpublic)
Oklahoma	Yes (public) <sup>27</sup>	Yes (public) <sup>27</sup>
Dregon Pre-K	No (public and nonpublic)	No (public and nonpublic)
Dregon Preschool Promise	Determined locally (public and nonpublic)	Determined locally (public and nonpublic)
ennsylvania RTL	Determined locally (public and nonpublic)	Determined locally (public and nonpublic)
Pennsylvania HSSAP	Determined locally (public and nonpublic)	Determined locally (public and nonpublic)
ennsylvania K4 & SBPK	Determined locally (public and nonpublic)	Determined locally (public and nonpublic)
Pennsylvania PKC	Determined locally (public and nonpublic)	Determined locally (public and nonpublic)
hode Island	Yes (public and nonpublic)	Yes (public and nonpublic)
outh Carolina	Yes (public); No (nonpublic) <sup>30</sup>	Yes (public); No (nonpublic) <sup>30</sup>
ennessee	Yes (public and nonpublic)	Yes (public and nonpublic)
exas	Yes (public); No (nonpublic)	Yes (public); No (nonpublic)
/ermont	Yes (public and nonpublic)	Yes (public); No (nonpublic)
/irginia	Yes (public); No (nonpublic)	Yes (public); No (nonpublic)
Vashington	Determined locally (public and nonpublic) <sup>28</sup>	Determined locally (public and nonpublic) <sup>28</sup>
West Virginia	Yes (public and nonpublic) <sup>26</sup>	Yes (public and nonpublic) <sup>26</sup>
Nisconsin 4K	Determined locally (public and nonpublic)	Determined locally (public and nonpublic) <sup>26</sup>
Wisconsin HdSt	Determined locally (nonpublic)	Determined locally (nonpublic)

	PERSONNEL
STATE	Average annual salary for preschool lead teachers
Alabama	Public: \$43,000; Nonpublic: \$39,362 (due to experience level)
Alaska	Not reported
Arizona	Not reported
Arkansas	Public: \$41,271; Nonpublic: \$30,180
California CSPP	Not reported
California TK	Public: \$69,690; Nonpublic: Not reported
Colorado	Not reported
Connecticut CDCC	Nonpublic: \$35,658
Connecticut SR	Public: \$58,990; Nonpublic: \$39,181
Connecticut Smart Start	Public: \$59,274
Delaware	Public: \$60,000; Nonpublic: \$29,000
District of Columbia	Public: \$86,898 (DCPS only); Nonpublic: Not reported
Florida	Public: \$14.00/hour; Nonpublic: \$12.00/hour
Georgia	Public: \$38,461; Nonpublic: \$38,461
Hawaii	Public: \$54,622
Illinois	Public: \$50,270; Nonpublic: \$43,200
Iowa Shared Visions	Public: \$50,777; Nonpublic: \$33,362
Iowa SWVPP	Public: \$52,283; Nonpublic: \$46,091
Kansas Preschool Pilot	Not reported
Kansas PA AR	Not reported
Kentucky	Public: \$53,923; Nonpublic: Not reported
Louisiana 8(g)	Public: \$42,689
Louisiana LA 4	Public: Not reported
Louisiana NSECD	Nonpublic: Not reported
Maine	Public: \$50,000; Nonpublic: Not reported
Maryland	Public: \$45,703 (average starting salary); Nonpublic: \$45,703 (average starting salary)
Massachusetts UPK	Not reported
Massachusetts Chapter 70	Not reported
Michigan	Public: \$39,575; Nonpublic: \$31,820
Minnesota HdSt	Public: Not reported; Nonpublic: \$35,941 (Avg. Annual Salary)/\$19.07 (Avg. Hourly Rate)
Minnesota VPK/SRP	Not reported
Mississippi	Public: \$37,173; Nonpublic: \$26,157
Missouri PP	Not reported
Missouri Pre-K FF	Public: \$46,236
Montana	Not reported
Nebraska	Not reported
Nevada	Public: \$40,000-\$55,000; Nonpublic: \$40,000-\$55,000
New Jersey Abbott	Not reported
New Jersey ECPA	Not reported
New Jersey ELLI	Not reported
New Mexico	Public: \$46,144; Nonpublic: Not reported
New York	Not reported
North Carolina	Public: \$35,928; Nonpublic: \$25,159
North Dakota	Not reported
Ohio	Not reported
Oklahoma	Public: \$46,300
Oregon Pre-K	Public and nonpublic: \$29,713
Oregon Preschool Promise	Public: \$48,855 (12-month), \$40,713 (10-month); Nonpublic: \$42,817 (12-month), \$35,681 (10-month)
Pennsylvania RTL	Not reported
Pennsylvania HSSAP	Not reported
Pennsylvania K4 & SBPK	Not reported
Pennsylvania PKC	Not reported
Rhode Island	Public: \$68,000; Nonpublic: \$59,000
South Carolina	Public: \$49,737; Nonpublic: Not reported
Tennessee	Public: \$51,000; Nonpublic: \$51,000
Texas	Public: \$52,427; Nonpublic: Not reported
Vermont	Public: \$46,000-\$48,000; Nonpublic: \$28,000-\$30,000
Virginia	Not reported
Washington	Public: \$38,515; Nonpublic: \$32,582
West Virginia	Public: \$44,178; Nonpublic: Not reported
Wisconsin 4K	Not reported
Wisconsin HdSt	Not reported
Guam	Public: \$36,000
Cuunt	

# STATE POLICY REQUIRES SALARY PARITY FOR PRESCHOOL ASSISTANT TEACHERS WITH K-3

STATE	Starting salary	Salary schedule
Alabama	Yes (public and nonpublic) <sup>32</sup>	Yes (public and nonpublic) <sup>32</sup>
Alaska	Yes (public); No (nonpublic)	Yes (public); No (nonpublic)
Arizona	No (public and nonpublic)	No (public and nonpublic)
Arkansas	Determined locally (public and nonpublic) <sup>27</sup>	Determined locally (public and nonpublic) <sup>27</sup>
California CSPP	No (public and nonpublic) <sup>29</sup>	No (public and nonpublic) <sup>29</sup>
California TK	Yes (public) <sup>21</sup>	Yes (public) <sup>21</sup>
Colorado	No (public and nonpublic) <sup>29</sup>	No (public and nonpublic) <sup>29</sup>
Connecticut CDCC	Determined locally (nonpublic) <sup>22</sup>	Determined locally (nonpublic) <sup>22</sup>
Connecticut SR	No (public); Determined locally (nonpublic) <sup>26</sup>	No (public); Determined locally (nonpublic) <sup>26</sup>
Connecticut Smart Start	Determined locally (public) <sup>19</sup>	Determined locally (public) <sup>19</sup>
Delaware	Yes (public); Determined locally (nonpublic)	Yes (public); Determined locally (nonpublic)
District of Columbia	Yes (DCPS and CBO); No (PCS) <sup>20</sup>	Yes (DCPS and CBO); No (PCS) <sup>20</sup>
Florida	Determined locally (public and nonpublic)	Determined locally (public and nonpublic)
Georgia	Yes (public and nonpublic) <sup>29</sup>	Yes (public); Determined locally (nonpublic) <sup>29</sup>
Hawaii	Yes (public) <sup>21</sup>	Yes (public) <sup>21</sup>
llinois	Determined locally (public); No (nonpublic) <sup>21</sup>	Determined locally (public); No (nonpublic) <sup>21</sup>
owa Shared Visions	Yes (public); No (nonpublic)	Yes (public); No (nonpublic)
owa SWVPP	Yes (public); Determined locally (nonpublic) <sup>27</sup>	Yes (public); Determined locally (nonpublic) <sup>27</sup>
Kansas Preschool Pilot	Determined locally (public and nonpublic)	Determined locally (public and nonpublic)
Kansas PA AR	Determined locally (public and nonpublic)	Determined locally (public and nonpublic)
Kentucky	Yes (public); Determined locally (nonpublic)	Yes (public); Determined locally (nonpublic)
Louisiana 8(g)	Determined locally (public)	Determined locally (public)
Louisiana LA 4	No (public)	No (public)
Louisiana NSECD	No (nonpublic)	No (nonpublic)
Vaine	Yes (public); Determined locally (nonpublic)	Yes (public); Determined locally (nonpublic)
Maryland	Yes (public and nonpublic) <sup>28</sup>	Yes (public); Determined locally (nonpublic) <sup>28</sup>
Massachusetts UPK	Determined locally (public and nonpublic)	Determined locally (public and nonpublic)
Massachusetts Chapter 70	Determined locally (public) <sup>17</sup>	Determined locally (public) <sup>17</sup>
Michigan	Determined locally (public and nonpublic)	Determined locally (public and nonpublic)
Minnesota HdSt	Determined locally (public and nonpublic) <sup>29</sup>	Determined locally (public and nonpublic) <sup>29</sup>
Minnesota VPK/SRP	Yes (public and nonpublic) <sup>30</sup>	Determined locally (public and nonpublic) <sup>30</sup>
Mississippi	Yes (public); No (nonpublic)	Yes (public); No (nonpublic)
Missouri PP	Yes (public); Determined locally (nonpublic)	Yes (public); Determined locally (nonpublic)
Missouri Pre-K FF	Determined locally (public)	Determined locally (public)
Montana	Yes (public); Determined locally (nonpublic)	Yes (public); Determined locally (nonpublic)
Nebraska	Determined locally (public and nonpublic) <sup>20</sup>	Determined locally (public and nonpublic) <sup>20</sup>
Nevada	Yes (public and nonpublic)	Yes (public and nonpublic)
New Jersey Abbott	Yes (public and nonpublic)	Yes (public and nonpublic)
· · · · · · · · · · · · · · · · · · ·	Yes (public and nonpublic)	Yes (public and nonpublic)
New Jersey ECPA New Jersev ELLI	Yes (public and nonpublic)	Yes (public and nonpublic)
,	Yes (public); Determined locally (nonpublic)	Yes (public); Determined locally (nonpublic)
New Mexico New York	No (public and nonpublic)	No (public), Determined locally (nonpublic)
	Yes (public); Determined locally (nonpublic)	Yes (public); Determined locally (nonpublic)
North Carolina	Determined locally (public and nonpublic)	
North Dakota		Determined locally (public and nonpublic)
Ohio	No (public and nonpublic)	No (public and nonpublic)
Oklahoma	Yes (public) <sup>27</sup>	Yes (public) <sup>27</sup>
Dregon Pre-K	No (public and nonpublic)	No (public and nonpublic)
Dregon Preschool Promise	Determined locally (public and nonpublic) <sup>26</sup>	Determined locally (public and nonpublic) <sup>26</sup>
Pennsylvania RTL	Determined locally (public and nonpublic)	Determined locally (public and nonpublic)
Pennsylvania HSSAP	Determined locally (public and nonpublic)	Determined locally (public and nonpublic)
Pennsylvania K4 & SBPK	Determined locally (public and nonpublic)	Determined locally (public and nonpublic)
Pennsylvania PKC	Determined locally (public and nonpublic)	Determined locally (public and nonpublic)
Rhode Island	Yes (public and nonpublic) <sup>19</sup>	Yes (public and nonpublic) <sup>19</sup>
South Carolina	Yes (public); No (nonpublic) <sup>30</sup>	Yes (public); No (nonpublic) <sup>30</sup>
	Yes (public); No (nonpublic) <sup>24</sup>	Yes (public); No (nonpublic) <sup>24</sup>
lexas	Yes (public); No (nonpublic)	Yes (public); No (nonpublic)
/ermont	Yes (public); No (nonpublic)	Yes (public); No (nonpublic)
/irginia	Yes (public); No (nonpublic)	Yes (public); No (nonpublic)
Washington	Determined locally (public and nonpublic) <sup>28</sup>	Determined locally (public and nonpublic) <sup>28</sup>
West Virginia	Yes (public); No (nonpublic) <sup>26</sup>	Yes (public); No (nonpublic) <sup>26</sup>
Wisconsin 4K	Determined locally (public and nonpublic)	Determined locally (public and nonpublic)
Wisconsin HdSt	Determined locally (nonpublic)	Determined locally (nonpublic)

## STATE POLICY REQUIRES SALARY PARITY FOR PRESCHOOL ASSISTANT TEACHERS WITH K-3

	ry schedule prorated for differences in length of work day or year	Retirement benefits
Alabama	NA (public and nonpublic)	Yes (public); Determined locally (nonpublic)
Alaska	Yes (public); No (nonpublic)	Yes (public); No (nonpublic)
Arizona	No (public and nonpublic)	No (public and nonpublic)
Arkansas	Determined locally (public and nonpublic)	Determined locally (public and nonpublic)
California CSPP	No (public and nonpublic)	No (public and nonpublic)
California TK	Yes (public) <sup>21</sup>	Yes (public) <sup>21</sup>
Colorado	No (public and nonpublic)	No (public and nonpublic)
Connecticut CDCC	No (nonpublic)	No (nonpublic)
Connecticut SR	No (nonpublic)	No (nonpublic)
Connecticut Smart Start	Determined locally (public)	Determined locally (public)
Delaware	Yes (public); No (nonpublic)	Yes (public); No (nonpublic)
District of Columbia	Yes (DCPS and CBO); No (PCS) <sup>21</sup>	Yes (DCPS); No (PCS and CBO) <sup>21</sup>
Florida	Determined locally (public and nonpublic)	Determined locally (public and nonpublic)
Georgia	Yes (public); Determined locally (nonpublic) <sup>30</sup>	Determined locally (public and nonpublic) <sup>30</sup>
Hawaii	Yes (public) <sup>22</sup>	Yes (public) <sup>22</sup>
llinois	Determined locally (public); No (public) <sup>22</sup>	Determined locally (public); No (public) <sup>22</sup>
owa Shared Visions	No (public and nonpublic)	No (public and nonpublic)
owa SWVPP	Determined locally (public and nonpublic)	Determined locally (public and nonpublic)
	Determined locally (public and nonpublic)	Determined locally (public and nonpublic)
Kansas Preschool Pilot		Determined locally (public and nonpublic)
Kansas PA AR	Determined locally (public and nonpublic)	
Kentucky	Yes (public); Determined locally (nonpublic)	Yes (public); Determined locally (nonpublic)
ouisiana 8(g)	Determined locally (public)	Determined locally (public)
ouisiana LA 4	No (public)	No (public)
ouisiana NSECD	No (nonpublic)	No (nonpublic)
Vlaine	Determined locally (public and nonpublic)	Determined locally (public and nonpublic)
Maryland	Determined locally (public and nonpublic)	Determined locally (public and nonpublic)
Massachusetts UPK	Determined locally (public and nonpublic)	Determined locally (public and nonpublic)
Massachusetts Chapter 70	Determined locally (public)	Determined locally (public)
Michigan	Determined locally (public and nonpublic)	Determined locally (public and nonpublic)
Minnesota HdSt	Determined locally (public and nonpublic) <sup>29</sup>	Determined locally (public and nonpublic)
Vinnesota VPK/SRP	No (public and nonpublic)	No (public and nonpublic)
Vississippi	Yes (public); No (nonpublic)	Yes (public); No (nonpublic)
Missouri PP	No (public and nonpublic)	No (public and nonpublic)
Missouri Pre-K FF	Determined locally (public)	Determined locally (public)
Vontana	Determined locally (public); No (nonpublic)	Determined locally (public); No (nonpublic)
Nebraska	Determined locally (public, red (holpublic) Determined locally (public and nonpublic)	Determined locally (public, red (nonpublic)
Nevada	No (public and nonpublic)	No (public and nonpublic)
	Yes (public and nonpublic)	
New Jersey Abbott		Yes (public); Determined locally (nonpublic)
New Jersey ECPA	Yes (public and nonpublic)	Yes (public); Determined locally (nonpublic)
New Jersey ELLI	Yes (public and nonpublic)	Yes (public); Determined locally (nonpublic)
New Mexico	Yes (public); Determined locally (nonpublic)	Yes (public); Determined locally (nonpublic)
New York	No (public and nonpublic)	No (public and nonpublic)
North Carolina	Yes (public); Determined locally (nonpublic)	Yes (public); Determined locally (nonpublic)
North Dakota	Determined locally (public and nonpublic)	Determined locally (public and nonpublic)
Dhio	No (public and nonpublic)	No (public and nonpublic)
Oklahoma	Yes (public) <sup>28</sup>	Yes (public) <sup>28</sup>
Dregon Pre-K	No (public and nonpublic)	No (public and nonpublic)
Dregon Preschool Promise	Determined locally (public and nonpublic) <sup>26</sup>	Determined locally (public and nonpublic)
Pennsylvania RTL	Determined locally (public and nonpublic)	Determined locally (public and nonpublic)
Pennsylvania HSSAP	Determined locally (public and nonpublic)	Determined locally (public and nonpublic)
Pennsylvania K4 & SBPK	Determined locally (public and nonpublic)	Determined locally (public and nonpublic)
Pennsylvania PKC	Determined locally (public and nonpublic)	Determined locally (public and nonpublic)
Rhode Island	Yes (public and nonpublic) <sup>20</sup>	Yes (public); Determined locally (nonpublic) <sup>20</sup>
· · · · · · · · · · · · · · · · · · ·	Yes (public): No (nonpublic)	
South Carolina	· · ·	Yes (public); No (nonpublic)
ennessee	Determined locally (nonpublic)	Yes (public); Determined locally (nonpublic)
exas	Determined locally (public); No (nonpublic)	Yes (public); No (nonpublic)
/ermont	Yes (public); No (nonpublic)	Yes (public); No (nonpublic)
Virginia	No (public and nonpublic)	No (public and nonpublic)
Washington	Determined locally (public and nonpublic)	Determined locally (public and nonpublic)
West Virginia	Yes (public); No (nonpublic) <sup>26</sup>	Yes (public); No (nonpublic) <sup>26</sup>
Wisconsin 4K	Determined locally (public and nonpublic)	Determined locally (public and nonpublic)
Wisconsin HdSt	Determined locally (nonpublic)	Determined locally (nonpublic)

## STATE POLICY REQUIRES SALARY PARITY FOR PRESCHOOL ASSISTANT TEACHERS WITH K-3

CTATE		
STATE	Health care	Paid time off
Alabama	Yes (public); Determined locally (nonpublic)	Yes (public); Determined locally (nonpublic)
Alaska	Yes (public); No (nonpublic)	Yes (public); No (nonpublic)
Arizona	No (public and nonpublic)	No (public and nonpublic)
Arkansas	Determined locally (public and nonpublic)	Determined locally (public and nonpublic)
California CSPP	No (public and nonpublic)	No (public and nonpublic)
California TK	Yes (public) <sup>21</sup>	Yes (public) <sup>21</sup>
Colorado	No (public and nonpublic)	No (public and nonpublic)
Connecticut CDCC	No (nonpublic)	No (nonpublic)
Connecticut SR	No (nonpublic)	No (nonpublic)
Connecticut Smart Start	Determined locally (public)	Determined locally (public)
Delaware	Yes (public); No (nonpublic)	Yes (public); No (nonpublic)
District of Columbia	Yes (DCPS); No (PCS and CBO) <sup>21</sup>	Yes (DCPS and CBO); No (PCS) <sup>21</sup>
Florida	Determined locally (public and nonpublic)	Determined locally (public and nonpublic)
Georgia	Determined locally (public and nonpublic) <sup>30</sup>	Determined locally (public and nonpublic) <sup>30</sup>
Hawaii	Yes (public) <sup>22</sup>	Yes (public)
Illinois	Determined locally (public); No (public) <sup>22</sup>	Determined locally (public); No (public) <sup>22</sup>
Iowa Shared Visions	No (public and nonpublic)	No (public and nonpublic)
Iowa SWVPP	Determined locally (public and nonpublic)	Determined locally (public and nonpublic)
Kansas Preschool Pilot	Determined locally (public and nonpublic)	Determined locally (public and nonpublic)
Kansas PA AR	Determined locally (public and nonpublic)	Determined locally (public and nonpublic)
	Yes (public); Determined locally (nonpublic)	Yes (public); Determined locally (nonpublic)
Kentucky	Determined locally (public)	Determined locally (public)
Louisiana 8(g)	2.4	
Louisiana LA 4	No (public)	No (public)
Louisiana NSECD	No (nonpublic)	No (nonpublic)
Maine	Determined locally (public and nonpublic)	Determined locally (public and nonpublic)
Maryland	Determined locally (public and nonpublic)	Determined locally (public and nonpublic)
Massachusetts UPK	Determined locally (public and nonpublic)	Determined locally (public and nonpublic)
Massachusetts Chapter 70	Determined locally (public)	Determined locally (public)
Michigan	Determined locally (public and nonpublic)	Determined locally (public and nonpublic)
Minnesota HdSt	Determined locally (public and nonpublic)	Determined locally (public and nonpublic)
Minnesota VPK/SRP	No (public and nonpublic)	No (public and nonpublic)
Mississippi	Yes (public); No (nonpublic)	Yes (public); No (nonpublic)
Missouri PP	No (public and nonpublic)	No (public and nonpublic)
Missouri Pre-K FF	Determined locally (public)	Determined locally (public)
Montana	Determined locally (public); No (nonpublic)	Determined locally (public); No (nonpublic)
Nebraska	Determined locally (public and nonpublic)	Determined locally (public and nonpublic)
Nevada	No (public and nonpublic)	Yes (public and nonpublic)
New Jersey Abbott	Yes (public); Determined locally (nonpublic)	Yes (public and nonpublic)
New Jersey ECPA	Yes (public); Determined locally (nonpublic)	Yes (public and nonpublic)
New Jersey ELLI	Yes (public); Determined locally (nonpublic)	Yes (public and nonpublic)
New Mexico	Yes (public); Determined locally (nonpublic)	Yes (public); Determined locally (nonpublic)
New York	No (public and nonpublic)	No (public and nonpublic)
North Carolina	Yes (public); Determined locally (nonpublic)	Yes (public); Determined locally (nonpublic)
North Dakota	Determined locally (public and nonpublic)	Determined locally (public and nonpublic)
Ohio	No (public and nonpublic)	No (public and nonpublic)
Oklahoma	Yes (public) <sup>28</sup>	Yes (public) <sup>28</sup>
Oregon Pre-K	No (public and nonpublic)	No (public and nonpublic)
Oregon Preschool Promise	Determined locally (public and nonpublic)	Determined locally (public and nonpublic)
Pennsylvania RTL	Determined locally (public and nonpublic)	Determined locally (public and nonpublic)
	Determined locally (public and nonpublic)	Determined locally (public and nonpublic)
Pennsylvania HSSAP	Determined locally (public and nonpublic)	Determined locally (public and nonpublic)
Pennsylvania K4 & SBPK		
Pennsylvania PKC	Determined locally (public and nonpublic)	Determined locally (public and nonpublic)
Rhode Island	Yes (public); Determined locally (nonpublic)	Yes (public and nonpublic)
South Carolina	Yes (public); No (nonpublic)	Yes (public); No (nonpublic)
Tennessee	Yes (public); Determined locally (nonpublic)	Yes (public); Determined locally (nonpublic)
Texas	Yes (public); No (nonpublic)	Determined locally (public); No (nonpublic)
Vermont	Yes (public); No (nonpublic)	Yes (public); No (nonpublic)
Virginia	No (public and nonpublic)	No (public and nonpublic)
Washington	Determined locally (public and nonpublic)	Determined locally (public and nonpublic)
washington		
	Yes (public); No (nonpublic) <sup>26</sup>	Yes (public); No (nonpublic) <sup>26</sup>
West Virginia Wisconsin 4K		Yes (public); No (nonpublic) <sup>26</sup> Determined locally (public and nonpublic)
West Virginia	Yes (public); No (nonpublic) <sup>26</sup>	

# STATE POLICY REQUIRES SALARY PARITY FOR PRESCHOOL ASSISTANT TEACHERS WITH K-3

		TRESCHOOL ASSISTANT TEACHERS WITTR-S	
STATE	Paid time for professional responsibilities	Paid time for PD days	
Alabama	Yes (public and nonpublic)	Yes (public and nonpublic)	
Alaska	Yes (public); No (nonpublic) Yes (public); No (nonpublic		
Arizona	No (public and nonpublic)	No (public and nonpublic)	
Arkansas	Determined locally (public and nonpublic)	Determined locally (public and nonpublic)	
California CSPP	No (public and nonpublic)	No (public and nonpublic)	
California TK	Yes (public) <sup>21</sup>	Yes (public) <sup>21</sup>	
Colorado	No (public and nonpublic)	No (public and nonpublic)	
Connecticut CDCC	No (nonpublic)	No (nonpublic)	
Connecticut SR	No (nonpublic)	No (nonpublic)	
Connecticut Smart Start	Determined locally (public)	Determined locally (public)	
Delaware	Yes (public); No (nonpublic)	Yes (public); No (nonpublic)	
District of Columbia	No (DCPS, PCS and CBO) <sup>21</sup>	Yes (DCPS); No (PCS and CBO) <sup>21</sup>	
Florida	Determined locally (public and nonpublic)	Determined locally (public and nonpublic)	
Georgia	Yes (public and nonpublic) <sup>30</sup>	Yes (public and nonpublic) <sup>30</sup>	
Hawaii	Yes (public) <sup>22</sup>	Yes (public)	
llinois	Determined locally (public); No (public) <sup>22</sup>	Determined locally (public); No (public) <sup>22</sup>	
owa Shared Visions	No (public and nonpublic)	No (public and nonpublic)	
owa SWVPP	Determined locally (public and nonpublic)	Determined locally (public and nonpublic)	
Kansas Preschool Pilot	Determined locally (public and nonpublic)	Determined locally (public and nonpublic)	
Kansas PA AR	Determined locally (public and nonpublic)	Determined locally (public and nonpublic)	
Kentucky	Determined locally (public and nonpublic)	Determined locally (public and nonpublic)	
_ouisiana 8(q)	Determined locally (public)	Determined locally (public)	
Louisiana LA 4	No (public)	No (public)	
Louisiana NSECD	No (nonpublic)	No (nonpublic)	
Vaine	Determined locally (public and nonpublic)	Determined locally (public and nonpublic)	
Maryland	Determined locally (public and nonpublic)	Determined locally (public and nonpublic)	
Massachusetts UPK	Determined locally (public and nonpublic)	Determined locally (public and nonpublic)	
Aassachusetts Chapter 70	Determined locally (public)	Determined locally (public)	
Aichigan	Determined locally (public and nonpublic)	Determined locally (public and nonpublic)	
Minnesota HdSt	Determined locally (public and nonpublic)	Determined locally (public and nonpublic)	
Minnesota VPK/SRP	No (public and nonpublic)	No (public and nonpublic)	
Viississippi	Yes (public); No (nonpublic)	Yes (public); No (nonpublic)	
Missouri PP	No (public and nonpublic)	No (public and nonpublic)	
Missouri Pre-K FF	Determined locally (public)	Determined locally (public)	
Montana	Determined locally (public); No (nonpublic)	Determined locally (public); No (nonpublic)	
Nebraska	Determined locally (public, it to (itohpublic) Determined locally (public and nonpublic)	Determined locally (public, red (intrpublic) Determined locally (public and nonpublic)	
Vevada	Yes (public and nonpublic)	No (public and nonpublic)	
New Jersey Abbott	Yes (public and nonpublic)	Determined locally (public and nonpublic)	
New Jersey ECPA	Yes (public and nonpublic)	Determined locally (public and nonpublic)	
New Jersey ELLI	Yes (public and nonpublic)	Determined locally (public and nonpublic)	
,	Yes (public); Determined locally (nonpublic)	Yes (public); Determined locally (nonpublic)	
Jew Mexico Jew York	No (public) and nonpublic)	No (public), Determined rocarly (nonpublic)	
	Yes (public); Determined locally (nonpublic)	Yes (public); Determined locally (nonpublic)	
North Carolina	Determined locally (public and nonpublic)	Determined locally (public and nonpublic)	
North Dakota		No (public and nonpublic)	
Dhio	No (public and nonpublic)		
Oklahoma	Determined locally (public) <sup>28</sup>	Determined locally (public) <sup>28</sup>	
Dregon Pre-K	No (public and nonpublic)	No (public and nonpublic)	
Dregon Preschool Promise	Determined locally (public and nonpublic)	Determined locally (public and nonpublic)	
Pennsylvania RTL	Determined locally (public and nonpublic)	Determined locally (public and nonpublic)	
Pennsylvania HSSAP	Determined locally (public and nonpublic)	Determined locally (public and nonpublic)	
Pennsylvania K4 & SBPK	Determined locally (public and nonpublic)	Determined locally (public and nonpublic)	
Pennsylvania PKC	Determined locally (public and nonpublic)	Determined locally (public and nonpublic)	
hode Island	Yes (public and nonpublic)	Yes (public and nonpublic)	
outh Carolina	Yes (public); No (nonpublic)	Yes (public); No (nonpublic) <sup>30</sup>	
ennessee	Yes (public); Determined locally (nonpublic)	Yes (public); Determined locally (nonpublic)	
exas	Determined locally (public); No (nonpublic)	Determined locally (public); No (nonpublic)	
/ermont	Yes (public); No (nonpublic)	No (public and nonpublic)	
/irginia	No (public and nonpublic)	No (public and nonpublic)	
Nashington	Determined locally (public and nonpublic)	Determined locally (public and nonpublic)	
Vest Virginia	Yes (public and nonpublic) <sup>26</sup>	Yes (public and nonpublic) <sup>26</sup>	
Ningersin Ald	Determined locally (public and nonpublic)	Determined locally (public and nonpublic)	
VISCONSIN 4K			
Wisconsin 4K Wisconsin HdSt	Determined locally (nonpublic)	Determined locally (nonpublic)	

	PERSONNEL
STATE	Average annual salary for preschool assistant teachers
Alabama	Public: \$20,041; Nonpublic: \$20,522
Alaska	Not reported
Arizona	Not reported
Arkansas	Public: \$18,879; Nonpublic: \$17,367
California CSPP	Not reported
California TK	Not reported
Colorado	Not reported
Connecticut CDCC	Public: NA; Nonpublic: \$26,758
Connecticut SR	Public: \$32,460; Nonpublic: \$28,719
Connecticut Smart Start	
	Public: \$32,765; Nonpublic: NA
Delaware	
District of Columbia	Public: \$21,252 (DCPS only); Nonpublic: Not reported
Florida	Public: \$10 per hour; Nonpublic: \$10 per hour
Georgia	Public: \$15,873; Nonpublic: \$15,873
Hawaii	Public: \$29,090
Illinois	Not reported
Iowa Shared Visions	Public: \$17,213; Nonpublic: \$20,776
Iowa SWVPP	Public: \$17,440; Nonpublic: \$17,278
Kansas Preschool Pilot	Not reported
Kansas PA AR	Not reported
Kentucky	Not reported
Louisiana 8(g)	Public: \$14,973
Louisiana LA 4	Not reported
Louisiana NSECD	Not reported
Maine	Not reported
Maryland	Not reported
Massachusetts UPK	Not reported
Massachusetts Chapter 70	Not reported
Michigan	Public: \$21,402; Nonpublic: \$18,639
Minnesota HdSt	Nonpublic: Avg. Annual Salary \$23,987, Avg. Hourly Rate \$14.95
Minnesota VPK/SRP	Not reported
Mississippi	Public: \$15,937; Nonpublic: \$16,841
Missouri PP	Not reported
Missouri Pre-K FF	Public: \$20.418
Montana	Not reported
Nebraska	Not reported
Nevada	Public: \$25,000-35,000; Nonpublic: \$25,000-35,000
New Jersey Abbott	Not reported
New Jersey ECPA	Not reported
	Not reported
New Jersey ELLI New Mexico	Public: \$18,114; Nonpublic: Not reported
New York	Not reported
North Carolina	Public: \$21,151; Nonpublic: \$17,602
North Dakota	Not reported
Ohio	Not reported
Oklahoma	Public: \$16,468
Oregon Pre-K	Public and nonpublic: \$20,155
Oregon Preschool Promise	Public: \$23,998 (12-month), \$19,998 (10-month); Nonpublic: \$25,379 (12-month), \$21,149 (10-month)
Pennsylvania RTL	Not reported
Pennsylvania HSSAP	Not reported
Pennsylvania K4 & SBPK	Not reported
Pennsylvania PKC	Not reported
Rhode Island	Public: \$19,240; Nonpublic: \$30,000 <sup>20</sup>
South Carolina	Not reported
Tennessee	Public: \$10/hour; Nonpublic: \$10/hour
Texas	Public: \$21,153; Nonpublic: Not reported
Vermont	Public: \$30,000-\$32,000; Nonpublic: \$25,000-\$26,000
Virginia	Not reported
Washington	Public: \$21,348; Nonpublic: \$24,108
West Virginia	Public: \$21,546, Nonpublic: Not reported
Wisconsin 4K	Not reported
Wisconsin 4K Wisconsin HdSt	
	Not reported
Guam	Public: \$26,000

RESOURCES

		RESOURCES
STATE	Total 2018-2019 spending	How much of total spending came from
Alabama	\$117,353,513	State: \$95,962,050; Required local: \$21,391,463 <sup>33</sup>
Alaska	\$7,200,000 <sup>19</sup>	State: \$7,200,00019
Arizona	\$21,712,929 <sup>33</sup>	State: \$21,712,929 <sup>33</sup>
Arkansas	\$188,381,208	State: \$105,776,553; Federal: \$12,086,953; Required local: \$70,517,702
California CSPP	\$1,046,418,568	State: \$1,003,621,637; Federal: \$41,143,990; Required local: \$1,652,941
California TK	\$1,023,405,836 <sup>22</sup>	State: \$1,023,405,836 <sup>22</sup>
Colorado	\$99,295,574	State: \$61,161,584; Required local: \$38,133,990
Connecticut CDCC	\$33,969,209	State: \$33,969,209 <sup>23</sup>
Connecticut SR	\$93,567,435	State: \$93,567,43527
Connecticut Smart Start	\$4,328,24920	State: \$4,328,249 <sup>20</sup>
Delaware	\$6,149,30022	State: \$6,149,300 <sup>22</sup>
District of Columbia	\$271,267,967	State: \$256,938,561; Federal: \$14,329,406
Florida	\$391,215,901	State: \$391,215,901
Georgia	\$365,326,541	State: \$365,326,541 <sup>31</sup>
Hawaii	\$2,991,420	State: \$2,991,420
Illinois	\$471,594,775 <sup>23</sup>	State: \$385,174,818; Federal: \$17,919,957; Non-required local: \$68,500,000 <sup>23</sup>
Iowa Shared Visions	\$10,162,973	State: \$6,399,240; Required local: \$1,278,848; Non-required local: \$2,484,885
Iowa SWVPP	\$83,353,033	State: \$83,353,033
Kansas Preschool Pilot	\$7,136,730	State: \$4,078,583; Federal: \$3,058,147
Kansas PA AR	\$16,793,280 <sup>32</sup>	State: \$16,793,280 <sup>32</sup>
Kentucky	\$180,482,675	State: \$105,163,876; Federal: \$47,952,775; Non-required local: \$27,366,024
Louisiana 8(q)	\$8,979,844	State: \$8,979,844 <sup>22</sup>
Louisiana LA 4	\$76,018,839	State: \$33,801,909; Federal: \$40,490,270; Required local: \$1,726,660
Louisiana NSECD	\$5,307,762	State: \$5,307,762
Maine	\$51,452,404	State: \$22,220,882; Federal: \$3,380,342; Required local: \$25,851,180
Maryland	\$270,361,991	State: \$134,159,629; Federal: \$10,699,813; Non-required local: \$125,502,549
Massachusetts UPK	\$32,267,822	State: \$5,700,000; Federal: \$26,567,822
Massachusetts Chapter 70		State: \$95,470,969
Michigan	\$244,600,000 <sup>31</sup>	State: \$2,4,600,000 <sup>31</sup>
Minnesota HdSt	\$11,112,490	State: \$244,000,000 State: \$11,112,490
Minnesota VPK/SRP	\$43,002,112	State: \$11,112,470 State: \$43,002,112
	\$18,479,070	State: \$4,490,818; Federal: \$5,734,065; Required local: \$4,490,818; Non-required local: \$3,763,369
Mississippi Missouri PP	\$18,479,070	State: \$4,470,010, Tederal: \$5,754,005, Required local: \$4,470,010, Non-required local: \$5,705,507
Missouri Pre-K FF	\$14,007,603	State: \$3,200,704 State: \$14.007.603 <sup>12</sup>
Montana	\$3,275,349	State: \$2,887,242; Required local: \$259,976; Non-required local: \$128,131
Nebraska	\$119,816,758	State: \$25,506,522; Federal: \$46,344,993; Required local: \$34,071,492; Non-required local: \$13,893,7512
Nevada		State: \$2,500,522, Federal: \$40,544,773, Required focal: \$54,071,472, Non-required focal: \$15,875,731
New Jersey Abbott	\$14,614,175 \$690,070,242	State: \$672,717,390; Federal: \$67,053,100 State: \$672,717,390; Federal: \$17,352,852 <sup>21</sup>
New Jersey ECPA	\$18,953,447	State: \$17,570,1ederal: \$17,552,552
New Jersey ELLI	\$570,700	State: \$570,700 <sup>21</sup> State: \$50,584,800; Federal: \$17,600,000
New Mexico	\$68,184,800	
New York	\$873,011,614	State: \$842,225,288; Federal: \$30,786,326
North Carolina	\$270,367,579	State: \$99,145,854; Federal: \$123,407,915; Required local: \$13,226,699; Non-required local: \$34,587,111
North Dakota	\$564,009	State: \$564,009
Ohio	\$71,480,000	State: \$71,480,000
Oklahoma	\$387,528,82729	State: \$181,685,479; Federal: \$38,392,554; Required local: \$167,044,314; Non-required local: \$406,480 <sup>29</sup>
Oregon Pre-K	\$74,436,226	State: \$74,436,226
Oregon Preschool Promise		State: \$17,481,391
Pennsylvania RTL	\$7,221,048	State: \$7,221,048
Pennsylvania HSSAP	\$59,177,799	State: \$59,177,799
Pennsylvania K4 & SBPK	\$34,537,702	State: \$34,537,702
Pennsylvania PKC	\$192,813,359	State: \$192,813,359
Rhode Island	\$12,726,221	State: \$7,209,482; Federal: \$5,516,739
South Carolina	\$89,803,613	State: \$82,651,532; Federal: \$7,152,081 <sup>31</sup>
Tennessee	\$86,552,900	State: \$86,552,900; Federal: Not reported; Required local: Not reported
Tawaa	\$869,587,686	State: \$854,984,186; Federal: \$14,603,500
Texas		
Vermont	Not reported	Not reported
	Not reported \$111,225,804	State: \$70,049,572; Federal: \$1,219,836; Required local: \$39,956,396
Vermont		State: \$70,049,572; Federal: \$1,219,836; Required local: \$39,956,396 State: \$121,004,051 <sup>29</sup>
Vermont Virginia	\$111,225,804	State: \$70,049,572; Federal: \$1,219,836; Required local: \$39,956,396
Vermont Virginia Washington	\$111,225,804 \$121,004,051 <sup>29</sup>	State: \$70,049,572; Federal: \$1,219,836; Required local: \$39,956,396 State: \$121,004,051 <sup>29</sup>
Vermont Virginia Washington West Virginia	\$111,225,804 \$121,004,051 <sup>29</sup> \$149,573,803	State: \$70,049,572; Federal: \$1,219,836; Required local: \$39,956,396 State: \$121,004,051 <sup>29</sup> State: \$93,905,795; Federal: \$55,296,850; Non-required local: \$371,158

Balance         TANE COFF IDEA. USDA CACFP. McKinney-Vento, Title 11, Head Start, Title 11, Social Services Block Grant, Title 111, Amounts not reported           Withins         TANE: 537,550,000, POG; 54,558,952, USDA CACFP. Amount not reported           Saltornia TK         IDEA. Other: Amounts not reported <sup>10</sup> Convertion         CCDP; (IDEA, IDEA, CACFP, Table 1, Head Start, Amounts not reported <sup>10</sup> Convertion         CCDP; (IDEA, USDA CACFP, Table 1, Head Start, Sta		
Ideals         Ideals<	STATE	Federal funding sources and amounts
viewes Verses Ve	labama	TANF, CCDF, IDEA, USDA CACFP, McKinney-Vento, Title 1, Head Start, Title II, Social Services Block Grant, Title III: Amounts not reported
Interfer         TANE: 137.000,000, PDG: 54.168.952,000, CACPP. Anounts for exported           alidemia CRP         CCDP: 54.15290           alidemia TK         IDEA, Orber, Amounts net reported <sup>110</sup> consolido, COCC         COMP, IDEA, PDG, USDA CACPP, Tale: 1, Head Start: Amounts not reported <sup>110</sup> consolido, Smart Start         IDEA, PDG, USDA CACPP, Tale: 1, Head Start: Amounts not reported <sup>110</sup> consolido, Smart Start         IDEA, PDG, USDA CACPP, Tale: 1, Head Start: 514.329, 466           fordia         Near Start: 514.329, 466           fordia         PDG, 517, 719, 657           fordia         PDG, 513, 711, 114, 114, 114, 114, 114, 114, 114	laska	
Salison B         CCDP: 541 (13,980           Salison B         IDPA, Other Amounts not reported <sup>11</sup> Solesticity         IDPA, Other Amounts not reported <sup>12</sup> Solesticity         IDPA, Other Amounts not reported <sup>12</sup> Solesticity         IDPA, I	vrizona	
alikemia CSPP         CCDP: 541,143,980           alikemia CSPP         IDPA, Other Amounts not reported <sup>11</sup> alikemia CSPP         CCDP. IDPA POS, USDA CACPF, Tete 1, Head Start, Amounts not reported <sup>11</sup> ameretatic CSP         IDPA, Tete 1, The	rkansas	TANF: \$7.500.000: PDG: \$4.586.953: USDA CACFP: Amount not reported
alienna 1K         IDFA, Other Ansunts net reported <sup>10</sup> owneeded         CCDF, IDFA, PDG, USDA CACPF, Tale 1, Head Start, Amounts not reported <sup>10</sup> owneeded         Start Announts not reported <sup>10</sup> owneeded         IDFA, Tale 1, Head Start, Start, Amounts not reported <sup>10</sup> owneeded         IDFA, Tale 1, Head Start, S		
olerade orested.or. SB. CCDF, IDEA, PDG, USDA CACEP, Tale 1, Head Start, Amounts not reported? orested.or. SB. CCDF, IDEA, PDG, USDA CACEP, Tale 1, Head Start, Amounts not reported? served.or. Start 3, 2000 (1990) (1		
america AS CODE, IDEA, PDG, USDA CACPP, Tule T, Head Start, Ansurta not reported <sup>41</sup> america AS CODE, IDEA, PDG, USDA CACPP, Tule T, Head Start, Str. 329, 406 america AS CODE, IDEA, PDG, IDEA, PDG, Tal, 1: Ansurta not reported <sup>41</sup> america AS CODE, IDEA, PDG, ST, 299, 97 america AS CODE, IDEA, PDG, ST, 280, 342, IDEA, TIRE I, Head Start, Amounts not reported Code PDG, ST, 280, 342, IDEA, TIRE I, Head Start, Amounts not reported Code PDG, ST, 280, 280, 270 america AS CODE, IDEA, VISA, CODE, IDEA, VISA, CACPP, SS, AR, 297 america AS CODE, IDEA, VISA, CACPP, SS, AR, 297 america AS CODE, IDEA, VISA, CACPP, SS, AR, 297 america AS CODE, IDEA, VISA, CACPP, Tel, I, Head Start, Amounts not reported Code PDG, ST, 352, SS, IDEA,		IDEA, Otter: Amounts not reported
onesticus Stant Corp. IDEA, PDG, USDA CACPT, The 1, Head Start, Amounts not reported? enserticus Stant UDEA, This 1: Amounts on treported? enserticus Stant Stat enserticus Status St		
iomestock Smart Start elevane biskiet of Columbia ione Start Start Start ione Start St		
Delevate         Description           Starts of Columbia         Head Start 514,327,406           Starts of Columbia         PDG: \$17,919,957           Starts of Columbia         PDG: \$17,919,957           Starts Starts of Columbia         TANF: \$3,058,147           amass Starts of Columbia         TANF: \$3,058,0147           amass Starts of Columbia         TANF: \$3,058,0147           amass Starts of Columbia         TANF: \$40,400,270           outstarts ILA         TANF: \$40,400,270           outstarts ILA         CCDF: IDEA, IDSA CACPF: McKinney-Vents, Tite 1, Head Start: Amounts not reported!           discard cultor Chapter 70         CCDF: IDEA, IDSA CACPF: McKinney-Vents, Tite 1, Head Start: Amounts not reported!           discard PP         Goscard PR-K           discard PP         CCDF: IDEA, IDSA CACPF: McKinney		
Janete of Columbia Head Start, 514,329,406 Jords		IDEA, Title 1: Amounts not reported <sup>21</sup>
landa sanga sa		
langgi langs l		Head Start: \$14,329,406
isayai Imols CDDF, ST, 2197, 957 See Stard Visions CDDF, IDEA, USDA CACEP, Head Start, Other, Amounts not reported <sup>44</sup> see Set See Not See Set Set Not Sec Set	lorida	
linels PDG: 117,919,957 PODE AUSDA CACPF, Head Start, Other, Amounts not reported <sup>14</sup> Pore SWOMP TANE: 53,058,147 Anas PraA IDEA: 59,391,426, PDG: 52,92,490, USDA CACPF, 53,008,147 Intel: 53,058,147 IDEA: 59,391,426, PDG: 52,92,490, USDA CACPF, 53,0084; Trife 1: 512,153,420; Head Sart; 524,673,586, Tale II: 57,702; 21 a Century DDC: 515,7451, Community Connections for Ohlers, 511,386, Competitive II: 597, Community Connections for Ohlers, 511,382, Competitive II: 512, Competitive II: 512, Competitive II: 512, 201, Tale II: 512, 534, 201, Head Sart: Amounts not reported autisma II: A 1 Diversion II: 512, 513, 202, Tale II: 514, 540, 400, 270 Diversion II: 512, 551, 622 Diversion II: 512, 551, 572, 572, 572, 572, 572 Diversion II: 514, 551, 552, 574, 572 Diversion II: 514, 550, 574, 572 Diversion II: 514, 550, 574, 572, 574, 572, 574, 574, 574, 574, 574, 574, 574, 574	Beorgia	
Space         CCDF, IDEA, USDA CACFP, Head Samt, Other: Amounts not reported <sup>14</sup> Symp         TANF: \$3,058,147           amase Preschool Pilot         TANF: \$3,058,147           amase Treachool Pilot         TANF: \$3,058,147           amase Treachool Pilot         TANF: \$3,058,147           amase Treachool Pilot         TANF: \$30,508,147           amase Treachool Pilot         TANF: \$30,508,147           amase Treachool Pilot         TANF: \$30,508,147           amase Treachool Pilot         TANF: \$40,490,270           audiation BSECD         TANF: \$40,490,270           Anime         PDG: \$32,380,342,1056, Title 1, Head Start: Amounts not reported           Arriand         PDG: \$10,699,813, Title 1, Head Start: Amounts not reported           Arriand         PDG: \$10,699,813, Title 1, Head Start: Amounts not reported           Arriand         PDG: \$10,699,813, Title 1, Head Start: Amounts not reported           Arriand         CCDF; IDEA, USDA CACFP; McKinney-Vento, Title 1, Head Start: Amounts not reported           Arriand         TANF; \$40,400,270           Arriand         CCDF; IDEA, USDA CACFP; McKinney-Vento, Title 1, Head Start: Amounts not reported           Arriand         CCDF; IDEA, USDA CACFP; McKinney-Vento, Title 1, Head Start: Amounts not reported           Arriand         IDEA, \$31,401,408; Title 1, Head Start: Amounts not reported	lawaii	
Same SPeechool Pilot       TANI: \$3,058,147         amase SPA.R       IDEA: \$9:391,428, PDG: \$322,490; USDA.CACIF; R530,004; Tate 1: \$12,153,400; Head Start: \$24,5/3,396, Tate 1: \$17,020;         entudy       21st Century DOE: \$152,445; Community Connections for Childmit: \$11,380; Competitions Amount not reported         oxisiana A       TANI: \$30,084, Tate 1: \$14,245,270; Tate 10: \$11,380; Competitions Amount not reported         oxisiana A       TANI: \$40,490,270         oxisiana NSECD       PDG: \$3,380,342; IDEA, Title 1, Head Start: Amounts not reported         Anine       PDG: \$3,380,342; IDEA, Title 1, Head Start: Amounts not reported         Maxechuests Clupter 70       CCDF; IDEA, USDA CACFP, McKinney-Vento, Title 1, Head Start: Amounts not reported         Massechuests VEK/SRP       TANF; \$40,490,271         Minesota HSIS       TANF, CCDF, IDEA, USDA CACFP, McKinney-Vento, Title 1, Head Start: Amounts not reported         Massechuests Clupter 70       CCDF; IDEA, USDA CACFP, McKinney-Vento, Title 1, Head Start: Amounts not reported         Minesota VEK/SRP       TANF, CCDF, IDEA, USDA CACFP, McKinney-Vento, Title 1, Head Start: Amounts not reported <sup>10</sup> Missouri PR       Massechuests Clupter 70       CCDF; IDEA, USDA CACFP, Title 1, Head Start: Amounts not reported <sup>10</sup> Missouri PR       Massechuests Clupter 70       CCDF; IDEA, USDA CACFP, Title 1, Head Start: Amounts not reported <sup>10</sup> Missouri PR       Massechuests Clupter 70       C	llinois	PDG: \$17,919,957
TANK: 53.058,147           TANK: 53.058,147           Tanses PA AR           IDEA: 59.01,426, PDG 53.92,449, USDA: CACPP, 55.0084, Tinker, 51.32,549, Head Start, 52,407,3566, Tinker, 157,702, Structory           Contump DOE: 51.32,449, Community Concentions in Children, 51.33,60, Comparisonse Uncompose Uncompose Race to the Top: 515,849, Tinker, 15.249, Tinker, 14,843, Comparisonse Uncompose Uncompose Race to the Top: 515,849, Tinker, 14,940,90,270           Coulsing USC         Coulsing USC           Aniae         PDG: 53,380,342, IDEA, Trile 1, Head Start: Amounts not reported?"           Aniae         PDG: 53,380,342, IDEA, Trile 1, Head Start: Amounts not reported?"           Arayland         PDG: 53,380,342, IDEA, Trile 1, Head Start: Amounts not reported?"           Arayland         PDG: 51,0549,913, Trile 1, Head Start: Amounts not reported?"           Arayland         CCDF, IDEA, USDA CACFP, McKinney Vento, Tirle 1, Head Start: Amounts not reported?"           Araschults UPK         CCDF, IDEA, USDA CACFP, S5,678,492, Title 1: 54,563,038, Head Start: Amounts not reported?"           Arasson PP         TANF, CCDF, IDEA, USDA CACFP, S5,678,492, Title 1: 54,683,038, Head Start: 54,040,547           Heads         IDEA: 53,1461,048, Title 1: 56,683,038, Head Start: 38,040,547           Heads         IDEA: 53,1461,048, Title 1: 56,683,038, Head Start: 58,040,547           Heads         IDEA: 53,1461,048, Title 1: 56,683,038, Head Start: 58,040,547           Heads PDG: 51,727,927,92	owa Shared Visions	CCDF, IDEA, USDA CACFP, Head Start, Other: Amounts not reported <sup>28</sup>
anas PA AR DEA: 50 301,426 PDG: 5292,499; USDA CACEP: 550,084; Title 1: 512,153,400; Head Start: 524,673,586; Title 1: 57,702; antudy 21st Century DOE: 515,243; Community Connections for Children: 5113,386; Comprehense Lineary Grand/Lineary DOE: 5566,385; Race to the Top: 515,802; Title IV: 5122,520; Title VI: 535,526; McKinney-Vento: Amount not reported ouisiana ISQ Douisiana	owa SWVPP	
anase PA AR DEA: \$931,426,PDG: \$292,490;USDA CACEP; \$580,084; Tute 1: \$12,153,400;Head Start: \$24,673,586;Tute 1: \$7,702; aeruudy 21st Century DOE: \$152,443; Community Connections for Children: \$113,386; Comprehense Lineary Grant/Lineary DOE: \$566,385; Race to the Top: \$15,802;Title IV: \$122,520;Title VI: \$355,526; McKinney-Vento: Amount not reported ouisiana NSCD tarline PDG: \$3,300,342;IDEA, Tute 1, Head Start: Amounts not reported <sup>17</sup> tarlyrlond PDG: \$0,069,913;Title IV: head Start: Amounts not reported <sup>17</sup> targend CCDF: IDEA, USDA CACEP; McKinney-Vento, Title 1, Head Start: Amounts not reported <sup>17</sup> targend CCDF: IDEA, USDA CACEP; McKinney-Vento, Title 1, Head Start: Amounts not reported <sup>18</sup> tarsachuetts Chapter 70 CCDF: IDEA, USDA CACEP; McKinney-Vento, Title 1, Head Start: Amounts not reported <sup>18</sup> tarsachuetts Chapter 70 CCDF: IDEA, USDA CACEP; McKinney-Vento, Title 1, Head Start: Amounts not reported <sup>18</sup> tarsachuetts Chapter 70 CCDF: IDEA, USDA CACEP; McKinney-Vento, Title 1, Head Start: Amounts not reported <sup>18</sup> tarsachuetts Chapter 70 CCDF: IDEA, USDA CACEP; McKinney-Vento, Title 1, Head Start: Amounts not reported <sup>18</sup> tarsachuetts Chapter 70 CCDF: IDEA, USDA CACEP; McKinney-Vento, Title 1, Head Start: Amounts not reported <sup>18</sup> tarsachuetts Chapter 70 CCDF: IDEA, USDA CACEP; McKinney-Vento, Title 1, Head Start: Amounts not reported <sup>18</sup> tarsachuetts Chapter 70 CCDF: IDEA, USDA CACEP; Note 1, Head Start: Amounts not reported <sup>18</sup> tarsachuetts Chapter 70 CCDF: Start 73 CCDF: Start 74 CCDF: Star	ansas Preschool Pilot	TANF: \$3,058,147
IDEA \$9.391 42b, PDG: \$222,490; USDA CACFP: \$530,044; Title 1: \$12,153,42b; Head Start; 54,732,585, Title 1: \$7,702; entucly 21st Century DOE: \$153,432; Community Connections for Using Comprehensive Lineary (Smarkharey DOE: \$56,385; Race to the Top: \$15,802; Title 1V: \$122,520; Title V: \$122,520; McKinney-Vento: Amount not reported ouisiana NECD fame PDG: \$3,380,342, IDEA, Title 1, Head Start: Amounts not reported' fame PDG: \$3,380,342, IDEA, Title 1, Head Start: Amounts not reported' fame PDG: \$10,699,813; Title 1, Head Start: Amounts not reported' famescafuetty UPK CCCFP; DEA, USDA CACFP, McKinney-Vento, Title 1, Head Start: Amounts not reported famescafuetty UPK CCCFP, IDEA, USDA CACFP, McKinney-Vento, Title 1, Head Start: Amounts not reported famescafuetty UPK CCCFP, IDEA, USDA CACFP, McKinney-Vento, Title 1, Social Services Block Grant, Other: Amounts not reported famescafuetty UPK CCCFP, IDEA, USDA CACFP, McKinney-Vento, Title 1, Social Services Block Grant, Other: Amounts not reported famescafuetty UPK facus PP file IDEA: \$6,006; USDA CACFP, S5,678,0126A, Title 1: Sec483,038; Head Start: \$8,00,547 fersions PP file IDEA: \$6,006; USDA CACFP, S5,678,0126A, Title 1: Sec483,038; Head Start: \$8,00,547 fersions PP for Start Amounts not reported'' facus PP for Start Amounts not reported'' fersions PC for Author PDG: \$5,757,907; PCR; IDEA, STart 1: Amounts not reported'' fersions PCR for Author Start Amounts not reported'' fersions PCR for Author PDG: \$5,776,77; PCR; IDEA, STart 1: Start Amounts not reported'' fersions PCR for Author PDG: \$5,716,739; PCR for Author PDG: \$5,716,739; PCR for Author PDG: \$5,716,739; PCR for Author PDG: \$5,716,739; for Author PDG: \$5,716,739; PCR for Author PDG: \$5,716,739; P		
auisiana NSECD auisiana NSECD Aine PDG: \$3,380,342; IDEA, Title 1, Hoad Start: Amounts not reported <sup>17</sup> Arryland PDG: \$1,0699,813; Title 1, Hoad Start: Amounts not reported Arsyland PDG: \$1,0699,813; Title 1, Hoad Start: Amounts not reported Arsaschusetts UPK CCDF: 126,26,57,822 Arsaschusetts Chapter 70 Arsaschusetts Chapter 70 Artificiagan CCDF, IDEA, USDA CACEP, McKinney-Vento, Title 1, Head Start: Amounts not reported Arinesota HdSt TANF, CCDF, IDEA, USDA CACEP, McKinney-Vento, Title 1, Head Start: Amounts not reported Arinesota VFK/SRP Arisesota VFK/SRP Arisesota VFK/SRP Arisesota PFK Arisesota PFK Arisesot		21st Century DOE: \$152,443; Community Connections for Children: \$11,386; Comprehensive Literacy Grant/Literacy DOE: \$566,385;
Judisma NSECD       Ataine     PDG: \$3,380,342; IDEA, Title 1, Head Start: Amounts not reported       Ataine     PDG: \$10,699,813; Title 1, Head Start: Amounts not reported       Ataine     CCDF: \$26,567,822       Ataineschuestts UPK     CCDF: \$26,567,822       Ataineschuestts Chopter 70     CCDF, IDEA, USDA CACFP, McKinney-Vento, Title 1, Head Start: Amounts not reported       Atimestore HdSt     TANF, CCDF, IDEA, USDA CACFP, McKinney-Vento, Title 1, Head Start: Amounts not reported       Minestore HdSt     TANF, CCDF, IDEA, USDA CACFP, S5,678,492; Title 1: \$49,567; McKinney-Vento, Head Start: Amounts not reported       Minestore HdSt     TANF, CCDF, IDEA, USDA CACFP, S5,678,678,922       Missouri PP     IDEA: \$6,006; USDA CACFP, S5,678,108; IDEA, Title 1: \$49,567; McKinney-Vento, Head Start: Amounts not reported       Missouri PP     IDEA: \$5,006; USDA CACFP, Title 1: \$49,567; McKinney-Vento, Head Start: Amounts not reported       Missouri PP     IDEA: \$5,006; USDA CACFP, Title 1: \$449,567; McKinney-Vento, Head Start: Amounts not reported       Missouri PP     IDEA: \$50,006; USDA CACFP, Title 1: Head Start: Amounts not reported       Missouri PP     IDEA, USDA CACFP, Title 1: Head Start: Amounts not reported       Mew Jersey ECPA     IDEA, USDA CACFP, Title 1: Head Start: Amounts not reported       Mew Jersey ECPA     IDEA, USDA CACFP, Title 1: Head Start: Amounts not reported       Mew Mexico     TANF: \$17,600,000       Mew Mexico     TANF: \$17,600,000	_ouisiana 8(q)	
Judisma NSECD       Ataine     PDG: \$3,380,342; IDEA, Title 1, Head Start: Amounts not reported       Ataine     PDG: \$10,699,813; Title 1, Head Start: Amounts not reported       Ataine     CCDF: \$26,567,822       Ataineschuestts UPK     CCDF: \$26,567,822       Ataineschuestts Chopter 70     CCDF, IDEA, USDA CACFP, McKinney-Vento, Title 1, Head Start: Amounts not reported       Atimestore HdSt     TANF, CCDF, IDEA, USDA CACFP, McKinney-Vento, Title 1, Head Start: Amounts not reported       Minestore HdSt     TANF, CCDF, IDEA, USDA CACFP, S5,678,492; Title 1: \$49,567; McKinney-Vento, Head Start: Amounts not reported       Minestore HdSt     TANF, CCDF, IDEA, USDA CACFP, S5,678,678,922       Missouri PP     IDEA: \$6,006; USDA CACFP, S5,678,108; IDEA, Title 1: \$49,567; McKinney-Vento, Head Start: Amounts not reported       Missouri PP     IDEA: \$5,006; USDA CACFP, Title 1: \$49,567; McKinney-Vento, Head Start: Amounts not reported       Missouri PP     IDEA: \$5,006; USDA CACFP, Title 1: \$449,567; McKinney-Vento, Head Start: Amounts not reported       Missouri PP     IDEA: \$50,006; USDA CACFP, Title 1: Head Start: Amounts not reported       Missouri PP     IDEA, USDA CACFP, Title 1: Head Start: Amounts not reported       Mew Jersey ECPA     IDEA, USDA CACFP, Title 1: Head Start: Amounts not reported       Mew Jersey ECPA     IDEA, USDA CACFP, Title 1: Head Start: Amounts not reported       Mew Mexico     TANF: \$17,600,000       Mew Mexico     TANF: \$17,600,000	.0.	TANF: \$40,490,270
Asiae         PDG: \$3,380,342; IDEA, Title 1, Head Start: Amounts not reported?           Anylond         PDG: \$1,069,813; Title 1, Head Start: Amounts not reported           Massachusetts UPK         CCDF: 526,567,822           Assachusetts UPK         CCDF: 526,567,822           Assachusetts Chapter 70         CCDF: 526,567,822           Assachusetts Chapter 70         TANF, CCDF; IDEA, USDA CACEP, McKinney-Vento, Title 1, Head Start: Amounts not reported           Minnesota HdSt         TANF, CCDF, IDEA, USDA CACEP, McKinney-Vento, Title 1, Head Start: Amounts not reported?           Minnesota VPK/SRP         Minnesota VPK/SRP           Missouri PP         Assachusetts Chapter 70           Assachusetts VPK         CDEA: \$5,006; USDA CACEP, S5,678,492; Title 1: \$49,567; McKinney-Vento, Head Start: Amounts not reported?           Missouri PP         Missouri PP           Assachusetts PP         Montan           Verska         IDEA: \$31,461,408; Title 1: \$6,483,038; Head Start: S8,400,547           Verska         IDEA, USDA CACEP, Title 1, Head Start: Amounts not reported?           Mexica         PDG: \$5,755,180; IDEA, Title 1, Head Start: Amounts not reported?           Kerv Jersey Abbott         PDG: \$5,755,180; IDEA, USDA CACEP, Title 1, Head Start: Amounts not reported?           Kerv Jersey Abbott         PDG: \$5,750,717,967; IDEA: \$12,153,406; USDA CACEP, \$1003,371; Title 1: \$17,021,060; Head Start: \$22,769,486 <td></td> <td></td>		
Janyland     PDG: \$10,699,813; Title 1, Head Start: Amounts not reported       Aassachusetts UPK     CCDF: \$26,567,822       Aassachusetts UPK     CCDF: \$26,567,822       Minesota MSIS     TANF, CCDF, IDEA, USDA CACFP, McKinney-Vento, Title 1, Head Start: Amounts not reported       Minesota VPK/SRP     TANF, CCDF, IDEA, USDA CACFP, McKinney-Vento, Title 1, Social Services Block Grant, Other: Amounts not reported       Minesota VPK/SRP     IDEA: \$6,006; USDA CACFP, S5,678,492; Title 1: \$49,567; McKinney-Vento, Head Start: Amounts not reported <sup>14</sup> Missouri PP     Missouri PP       Missouri PP     Missouri PP       Verxika     IDEA: \$1,404,006; Title 1: \$4,93,038; Head Start: \$4,00,547       Verxika     IDEA: \$1,41,406; Title 1: \$6,483,038; Head Start: \$4,00,547       Vervika     PDG: \$17,352,452; IDEA, USDA CACFP, Title 1, Head Start: Amounts not reported <sup>16</sup> Vervika     IDEA; USDA CACFP, Title 1, Head Start: Amounts not reported <sup>17</sup> Vervika     IDEA, USDA CACFP, Title 1, Head Start: Amounts not reported <sup>17</sup> Vervika     IDEA; USDA CACFP, Title 1, Head Start: Amounts not reported <sup>17</sup> Vervika     IDEA; USDA CACFP, Title 1, Title V, Title		PDG: \$3 380 342: IDEA Title 1 Head Start: Amounts not reported <sup>17</sup>
Jassachusetts UPK         CCDF: \$26,567,822           Aassachusetts Chapter 70         Minesota MdSt         TANF, CCDF, IDEA, USDA CACFP, McKinney-Vento, Title 1, Head Start, Title 11, Social Services Block Grant, Other: Amounts not reported           Minnesota HdSt         TANF, CCDF, IDEA, USDA CACFP, McKinney-Vento, Title 1, Head Start, Title 11, Social Services Block Grant, Other: Amounts not reported           Minnesota PKV/SRP         IDEA: \$6,006; USDA CACFP, S5,678,492; Title 1; \$49,567; McKinney-Vento, Head Start: Amounts not reported <sup>14</sup> Missouri PP         Missouri PP           Missouri PP         Missouri PP           Missouri PP         Missouri PP           Missouri PP         Missouri PP           Meavada         IDEA: \$31,461,408; Title 1: \$6,483,038; Head Start: \$8,400,547           Verada         PDG: \$5,758,180; IDEA, Title 1, Head Start: Amounts not reported <sup>10</sup> Verada         PDG: \$5,758,180; IDEA, USDA CACFP, Title 1, Head Start: Amounts not reported <sup>10</sup> Verada         PDG: \$5,777,967; IDEA: \$12,750,000; IDEA: \$12,758,326           Verb Not         PDG: \$5,777,967; IDEA: \$12,153,606; USDA CACFP; \$4,003,371; Title 1: \$17,021,060; Head Start: \$22,769,486           Valhoma         IDEA, Title 1, Head Start, Title II, Title VI, Title VI, Title VI, Title VI, Federal Direct Fund, Federal Grants-In-Aid, Adult Education and Lteracy: \$38,392,554 (Breakdown not reported)           Progen PrescK-NDP         PDG: \$5,516,739		
Aasachusetts Chapter 70 CCDF; IDEA, USDA CACFP, McKinney-Vento, Title 1, Head Start: Amounts not reported Minnesota MKV/SRP Aississippi IDEA: \$6,006; USDA CACFP, McKinney-Vento, Title 1, Head Start: Title II, Social Services Block Grant, Other: Amounts not reported Minnesota VFK/SRP Aississippi IDEA: \$6,006; USDA CACFP, \$5,678,492; Title 1: \$49,567; McKinney-Vento, Head Start: Amounts not reported <sup>11</sup> Missourl PP Missourl PP Missourl PP Missourl PP Missourd PD Missourd	· · · · · · · · · · · · · · · · · · ·	
Alchigan       CCDF, IDEA, USDA CACFP, McKinney-Vento, Title 1, Head Start: Amounts not reported         Minnesota HdSt       TANF, CCDF, IDEA, USDA CACFP, McKinney-Vento, Title 1, Head Start: Amounts not reported         Minnesota HdSt       TANF, CCDF, IDEA, USDA CACFP, McKinney-Vento, Title 1, Scial Services Block Grant, Other: Amounts not reported         Mississipi       IDEA: \$6,006; USDA CACFP; \$5,678,492; Title 1: \$49,567; McKinney-Vento, Head Start: Amounts not reported         Mississipi       IDEA: \$5,1461,408; Title 1: \$6,483,038; Head Start: \$8,400,547         Verada       PDG: \$5,755,180; IDEA, USDA CACFP, Title 1, Head Start: Amounts not reported         Verada       PDG: \$5,755,180; IDEA, USDA CACFP, Title 1, Head Start: Amounts not reported <sup>P1</sup> Verada       PDG: \$5,755,180; IDEA, USDA CACFP, Title 1, Head Start: Amounts not reported <sup>P1</sup> Verada       PDG: \$5,755,180; IDEA, USDA CACFP, Title 1, Head Start: Amounts not reported <sup>P1</sup> Verada       PDG: \$5,755,180; IDEA, USDA CACFP, Title 1, Head Start: Amounts not reported <sup>P1</sup> Verada       IDEA, USDA CACFP, Title 1, Head Start: Amounts not reported <sup>P1</sup> Verada       PDG: \$5,755,180; IDEA, USDA CACFP, Title 1, Head Start: Amounts not reported <sup>P1</sup> Verada       IDEA, USDA CACFP, Title 1, Head Start: Amounts not reported <sup>P1</sup> Verada       Verada       TANF: \$17,400,000         Verada       TANF: \$17,400,000       TANF: \$17,400,000 <td< td=""><td></td><td></td></td<>		
Alinnesota HdSt       TANF, CCDF, IDEA, USDA CACFP, McKinney-Vento, Title 1, Head Start, Title II, Social Services Block Grant, Other: Amounts not reported         Alinnesota VPK/SRP         Mississippi       IDEA: \$6,006; USDA CACFP; \$5,678,492; Title 1: \$49,567; McKinney-Vento, Head Start: Amounts not reported <sup>18</sup> Alissouri PP       Alissouri PC         Alissouri Pre-K FF       Alissouri PC         Versata       IDEA: \$31,461,408; Title 1: \$6,483,038; Head Start: \$8,400,547         Versata       IDEA: \$31,461,408; Title 1: Amounts not reported         Versata       IDEA: \$17,352,852; IDEA, USDA CACFP, Title 1, Head Start: Amounts not reported <sup>21</sup> Versata       IDEA: USDA CACFP, Title 1, Head Start: Amounts not reported <sup>21</sup> Versata       IDEA, USDA CACFP, Title 1, Head Start: Amounts not reported <sup>21</sup> Versata       IDEA, USDA CACFP, Title 1, Head Start: Amounts not reported <sup>21</sup> Versata       IDEA, USDA CACFP, Title 1, Head Start: Amounts not reported <sup>21</sup> Versata       IDEA, USDA CACFP, Title 1, Head Start: Amounts not reported <sup>21</sup> Versata       IDEA, Title 1, Head Start, Title II, Title IV, Title V, Title V, Title V, Title 11,		
Alinesota VPK/SRP ILDEA: \$6,006; USDA CACFP: \$5,678,492; Title 1: \$49,567; McKinney-Vento, Head Start: Amounts not reported <sup>14</sup> Mississpipi ILDEA: \$6,006; USDA CACFP; 155,678,492; Title 1: \$49,567; McKinney-Vento, Head Start: Amounts not reported <sup>14</sup> Missouri PP Alissouri PP Alissouri PP Alissouri PP Alexada IDEA: \$31,461,408; Title 1: \$6,483,038; Head Start: \$8,400,547 Vervada PDG: \$5,765,180; IDEA, Title 1: Amounts not reported New Jersey Abbott PDG: \$17,352,852; IDEA, USDA CACFP; Title 1: Head Start: Amounts not reported <sup>14</sup> New Jersey CPA IDEA, USDA CACFP; Title 1, Head Start: Amounts not reported <sup>15</sup> New Jersey ECPA IDEA, USDA CACFP; Title 1, Head Start: Amounts not reported <sup>16</sup> New Jersey ECPA IDEA, USDA CACFP; Title 1, Head Start: Amounts not reported <sup>16</sup> New Vork PDG: \$25,000,000; Title 1: \$5,766,326 North Carolina TANF: \$61,682,426; CCDF: \$5,777,967; IDEA: \$12,153,606; USDA CACFP; 154,197,021,060; Head Start: \$22,769,486 North Carolina TANF: \$61,682,426; CCDF: \$5,777,967; IDEA: \$12,153,606; USDA CACFP; 154,197,021,060; Head Start: \$22,769,486 North Carolina TANF: \$61,682,426; CCDF: \$5,777,967; IDEA: \$12,153,606; USDA CACFP; 154,197,021,060; Head Start: \$22,769,486 North Carolina TANF: \$61,682,426; CCDF: \$5,777,967; IDEA: \$12,153,606; USDA CACFP; 154,003,371; Title 1: \$17,021,060; Head Start: \$22,769,486 North Carolina IDEA, Title 1, Head Start, Title II, Title IV, Title VI, Title III, Title VI, Federal Grants-In-Aid, Adult Education and Literacy: \$38,392,554 (Breakdown not reported) North Carolina IDEA, Title 1, Head Start Amounts not reported Prensylvania KTA Nensylvania KTA Nen		* 1
Aliasissippi       IDEA: \$6,006; USDA CACFP: \$5,678,492; Title 1: \$49,567; McKinney-Vento, Head Start: Amounts not reported <sup>18</sup> Aliasouri PP       Aliasouri PP         Aliasouri Pre-K FF       Montana         Veloraska       IDEA: \$31,461,408; Title 1: \$6,483,038; Head Start: \$8,400,547         Veloraska       IDEA: \$11,451,408; Title 1: Amounts not reported         Veloraska       IDEA, USDA CACFP, Title 1, Head Start: Amounts not reported <sup>19</sup> Velow Jersey CPA       IDEA, USDA CACFP, Title 1, Head Start: Amounts not reported <sup>10</sup> Velow Jersey ECH       IDEA, USDA CACFP, Title 1, Head Start: Amounts not reported <sup>10</sup> Velow Mexico       TANF: \$17,600,000         Velow Vok       PDG: \$25,000,000; Title 1: \$5,786,326         Vorth Carolina       TANF: \$61,682,426; CCDF: \$5,777,967; IDEA: \$12,153,606; USDA CACFP; \$4,003,371; Title 1: \$17,021,060; Head Start: \$22,769,486         Ohrth Dakota       Dhio         Dhio       IDEA, Title 1, Head Start; Title II, Title IV, Title VI, Title VI, Federal Direct Fund, Federal Grants-In-Aid, Adult Education and Literacy: \$38,392,554 (Breakdown not reported)         Dregon PreskDool Promise       Emosylvania HSL         Pennsylvania K RL       Emosylvania K & SBPK         Eennsylvania K KSAP       PDG: \$5,516,739         iouth Carolina       IDEA; Y, 152,081         Eennensylvania       PDG: \$5,5103,229; IDEA: \$5,615,876; Titl		IANF, CCDF, IDEA, USDA CACFP, McKinney-Vento, Title 1, Head Start, Title II, Social Services Block Grant, Other: Amounts not reported
Alissouri PP Alissouri PP Alissouri PP Alissouri PP-K FF Alissouri Pre-K FF Alissouri Pre-K FF Alissouri Pre-K FF Alissouri Pre-K FF Alissouri PDG: \$17,352,352,10EA, USD A CACFP, Title 1, Head Start: S8,400,547 evada PDG: \$17,352,352,10EA, USD A CACFP, Title 1, Head Start: Amounts not reported Hew Jersey Abbott PDG: \$17,352,352,10EA, USD A CACFP, Title 1, Head Start: Amounts not reported <sup>21</sup> Hew Jersey ELI IDEA, USDA CACFP, Title 1, Head Start: Amounts not reported <sup>23</sup> Hew Mexico TANE: \$17,600,000 New York PDG: \$25,000,000; Title 1, Eds Start: Amounts not reported <sup>24</sup> Hew Mexico IDEA, USDA CACFP, Title 1, Head Start: Amounts not reported <sup>24</sup> IDEA, USDA CACFP, Title 1, Head Start: Amounts not reported <sup>24</sup> Hew Mexico IDEA, USDA CACFP, Title 1, Head Start: Amounts not reported <sup>24</sup> Hew Mexico IDEA, USDA CACFP, Title 1, Head Start: Amounts not reported <sup>24</sup> Hew Mexico IDEA, USDA CACFP, Title 1, Head Start: Amounts not reported <sup>24</sup> Hew Mexico IDEA, USDA CACFP, Title 1, Head Start: Amounts not reported <sup>24</sup> Hew Mexico IDEA, Title 1, Head Start; Title II, Title IV, Title VI, Title IV, Fideral Direct Fund, Federal Grants-In-Aid, Adult Education and Literacy: \$38,392,554 (Breakdown not reported) Drigo Pre-K Pregon Pre-K		
Alisouri Pre-K FF Adontana Verve K Ver		IDEA: \$6,006; USDA CACFP: \$5,678,492; Title 1: \$49,567; McKinney-Vento, Head Start: Amounts not reported <sup>18</sup>
Antana Vebraka IDEA: \$31,461,408; Title 1: \$6,483,038; Head Start: \$8,400,547 Vecada PDG: \$6,765,180; IDEA, Title 1: Amounts not reported Vevada PDG: \$17,352,852; IDEA, USDA CACFP, Title 1, Head Start: Amounts not reported <sup>21</sup> Vew Jersey ECPA IDEA, USDA CACFP, Title 1, Head Start: Amounts not reported <sup>21</sup> Vew Mexico TANF: \$17,600,000 Vew York PDG: \$25,000,000; Title 1: \$5,786,326 VecAda VecACFP, Str, Title 1, Head Start: Amounts not reported <sup>21</sup> VecACFP, Title 1, Head Start: Amounts not reported <sup>21</sup> VecACFP, Title 1, Head Start: Amounts not reported <sup>21</sup> VecACFP, Title 1, Head Start: Amounts not reported <sup>21</sup> VecACFP, Title 1, Head Start: Amounts not reported <sup>21</sup> VecACFP, Title 1, Head Start: Amounts not reported <sup>21</sup> VecACFP, Title 1, Head Start: Amounts not reported <sup>21</sup> VecACFP, Start, Star	Aissouri PP	
kebraska       IDEA: \$31,461,408; Title 1: \$6,483.038; Head Start: \$8,400,547         Vevada       PDG: \$6,765,180; IDEA, Title 1: Amounts not reported         Vew Jersey Abbott       PDG: \$5,755,180; IDEA, Title 1: Amounts not reported?1         Vew Jersey ECPA       IDEA, USDA CACEP; Title 1, Head Start: Amounts not reported?1         Vew Jersey ECPA       IDEA, USDA CACEP; Title 1, Head Start: Amounts not reported?1         Vew Versey ELLI       IDEA, USDA CACEP; Title 1, Head Start: Amounts not reported?1         Vew Vork       PDG: \$5,2000,000; Title 1: \$5,786,526         Vork       PDG: \$5,500,000; Title 1: \$5,786,526         Vork       PDG: \$5,500,000; Title 1: \$5,786,526         Vork       PDG: \$5,500,000; Title 1: \$5,786,526         Vork       PDG: \$5,510,000; Title 1: \$17,021,060; Head Start: \$22,769,486         Vork       PDG: \$5,510,000; Title 1: \$17,021,060; Head Start: \$22,769,486         Vork       DEA         Deadota       IDEA, Title 1, Head Start, Title II, Title IV, Title VI, Title VI, Title VI, Federal Direct Fund, Federal Grants-In-Aid, Adult Education and Literacy: \$38,392,554 (Breakdown not reported)         Vergon Pres.K       PDG: \$5,516,739         Oregon Pres.K       PDG: \$5,516,739         Oregon Pres.K       PDG: \$5,2081         Vernsylvania PKSC       PDG: \$5,216,03,500         fernsylvania K4 & SBPK       PDG: \$5,216,739 <td>Aissouri Pre-K FF</td> <td></td>	Aissouri Pre-K FF	
Vevada       PDG: \$6,765,180; IDEA, USDA CACFP, Title 1: Amounts not reported         Vew Jersey Abbott       PDG: \$17,352,852; IDEA, USDA CACFP, Title 1, Head Start: Amounts not reported <sup>21</sup> Vew Jersey ELU       IDEA, USDA CACFP, Title 1, Head Start: Amounts not reported <sup>21</sup> Vew Jersey ELU       IDEA, USDA CACFP, Title 1, Head Start: Amounts not reported <sup>21</sup> Vew Mexico       TANF: \$17,600,000         Ver Vork       PDG: \$25,000,000; Title 1: \$5,786,326         North Carolina       TANF: \$61,682,426; CCDF: \$5,777,967; IDEA: \$12,153,606; USDA CACFP; \$4,003,371; Title 1: \$17,021,060; Head Start: \$22,769,486         Ohto       Diso         Dhio       Diso         Dklahoma       IDEA, Title 1, Head Start, Title IV, Title V, Title VI, Title VI, Federal Direct Fund, Federal Grants-In-Aid, Adult Education and Literacy: \$38,392,554 (Breakdown not reported)         Dregon Pre-K       PDG: \$5,516,739         Ternsylvania RTL       Ternsylvania KTL         Ternsylvania HSSAP       PDG: \$5,516,739         Vent Carolina       IDEA; \$7,152,081         ennsylvania PKC       PDG; \$1,219,836         Yernont       CCDF; IDEA, PDG, Title 1, Head Start: Amounts not reported         exas       CCDF; S14,603,500         fermont       CCDF; IDEA, PDG, Title 1, Head Start: Amounts not reported         fersee       PDG; \$1,219,836	Montana	
Hew Jersey Abbott       PDG: \$17,352,852; IDEA, USDA CACFP, Title 1, Head Start: Amounts not reported <sup>21</sup> Hew Jersey ECPA       IDEA, USDA CACFP, Title 1, Head Start: Amounts not reported <sup>23</sup> New Mexico       TANF: \$17,600,000         New York       PDG: \$25,000,000; Title 1: \$5,786,326         North Carolina       TANF: \$61,682,426; CCDF: \$5,777,967; IDEA: \$12,153,606; USDA CACFP; \$4,003,371; Title 1: \$17,021,060; Head Start: \$22,769,486         Jorth Dakota       DieA, Title 1, Head Start, Title II, Title IV, Title VI, Title VI, Federal Direct Fund, Federal Grants-In-Aid, Adult Education and Literacy: \$38,392,554 (Breakdown not reported)         Dregon Pre-K       Dregon Pre-K         Oregon Pre-K       PDG: \$5,516,739         Vernsylvania RTL       PPDG: \$5,516,739         Vernsylvania RTL       PDG: \$5,516,739         Vernsylvania PKC       PDG; \$1,152,081         Vernsee       PDG, Title 1, Head Start: Amounts not reported         Vernsee       PDG; \$1,152,081         Vernsee       PDG; Title 1, Head Start: Amounts not reported         Vernsylvania RTL       PDG: \$5,16,739         Visconfina       IDEA: \$7,152,081         Vernsylvania PKC       PDG; Title 1, Head Start: Amounts not reported         Vernsylvania RTL       PDG: \$1,14,003,500         Vernsee       PDG, Title 1, Head Start: Amounts not reported	Nebraska	IDEA: \$31,461,408; Title 1: \$6,483,038; Head Start: \$8,400,547
IDEA, USDA CACFP, Title 1, Head Start: Amounts not reported <sup>20</sup> Idew Jersey ELLI IDEA, USDA CACFP, Title 1, Head Start: Amounts not reported <sup>21</sup> IDEA, USDA CACFP, Title 1, Head Start: Amounts not reported <sup>21</sup> We Work PDG: \$25,000,000; Title 1: \$5,786,326 North Carolina TANF: \$61,682,426; CCDF: \$5,777,967; IDEA: \$12,153,606; USDA CACFP: \$4,003,371; Title 1: \$17,021,060; Head Start: \$22,769,486 North Dakota Dhio IDEA, Title 1, Head Start, Title II, Title IV, Title VI, Title VI, Federal Direct Fund, Federal Grants-In-Aid, Adult Education and Literacy: \$38,392,554 (Breakdown not reported) Pregon Pre-K Dregon Pre-K Dregon Pre-K PDG: \$5,516,739 Fennsylvania RTL Pennsylvania RTL Pennsylvania RTSAP PDG: \$5,516,739 North Carolina IDEA: \$7,152,081 PDG: \$5,516,739 North Carolina CCDF; IDEA, PDG, Title 1, Head Start: Amounts not reported Ferase PDG, Title 1, Head Start: Amounts not reported Ferase PDG: \$1,219,836 Vashington Vest Virginia TANF/CCDF: \$5,103,229; IDEA: \$5,615,876; Title 1: \$339,638; Head Start: \$44,238,107; USDA CACFP, McKinney-Vento, Title II: Amount not rep Visconsin HdSt	Vevada	PDG: \$6,765,180; IDEA, Title 1: Amounts not reported
New Jersey ELLI         IDEA, USDA CACFP, Title 1, Head Start: Amounts not reported <sup>21</sup> New Merico         TANF: \$17,600,000           New York         PDG: \$25,000,000; Title 1: \$5,786,326           Noth Carolina         TANF: \$61,682,426; CCDF: \$5,777,967; IDEA: \$12,153,606; USDA CACFP, \$4,003,371; Title 1: \$17,021,060; Head Start: \$22,769,486           Noth Carolina         TANF: \$61,682,426; CCDF: \$5,777,967; IDEA: \$12,153,606; USDA CACFP, \$4,003,371; Title 1: \$17,021,060; Head Start: \$22,769,486           Noth Carolina         TANF: \$17,002,000; Title 1: \$17,021,060; Head Start: \$22,769,486           Noth Carolina         IDEA, Title 1, Head Start, Title II, Title IV, Title VII, Title III, Title VI, Federal Direct Fund, Federal Grants-In-Aid, Adult Education and Literacy: \$38,392,554 (Breakdown not reported)           Oregon Pre-K         Carolina           Oregon Pre-K         Poersexhool Promise           Pennsylvania RTL         Poersexhool Promise           Pennsylvania RTSA         Poersexhool Promise           Pennsylvania KTSA         SBPK           Pennsylvania KTA & SBPK         Poersexhool Prof: \$5,516,739           Poersexhool Promise         PDG: \$5,516,739           Poersexhool CCDF: \$14,603,500         CCDF: \$14,603,500           (ermont         CCDF: \$14,603,500           (ermont)         CCDF: \$14,603,500,00           (Yasingion)         YANF/CCDF: \$5,103,229; IDEA:	New Jersey Abbott	PDG: \$17,352,852; IDEA, USDA CACFP, Title 1, Head Start: Amounts not reported <sup>21</sup>
New Jersey ELLI         IDEA, USDA CACFP, Title 1, Head Start: Amounts not reported <sup>21</sup> New Merico         TANF: \$17,600,000           New York         PDG: \$25,000,000; Title 1: \$5,786,326           Noth Carolina         TANF: \$61,682,426; CCDF: \$5,777,967; IDEA: \$12,153,606; USDA CACFP, \$4,003,371; Title 1: \$17,021,060; Head Start: \$22,769,486           Noth Carolina         TANF: \$61,682,426; CCDF: \$5,777,967; IDEA: \$12,153,606; USDA CACFP, \$4,003,371; Title 1: \$17,021,060; Head Start: \$22,769,486           Noth Carolina         TANF: \$17,002,000; Title 1: \$17,021,060; Head Start: \$22,769,486           Noth Carolina         IDEA, Title 1, Head Start, Title II, Title IV, Title VII, Title III, Title VI, Federal Direct Fund, Federal Grants-In-Aid, Adult Education and Literacy: \$38,392,554 (Breakdown not reported)           Oregon Pre-K         Carolina           Oregon Pre-K         Poersexhool Promise           Pennsylvania RTL         Poersexhool Promise           Pennsylvania RTSA         Poersexhool Promise           Pennsylvania KTSA         SBPK           Pennsylvania KTA & SBPK         Poersexhool Prof: \$5,516,739           Poersexhool Promise         PDG: \$5,516,739           Poersexhool CCDF: \$14,603,500         CCDF: \$14,603,500           (ermont         CCDF: \$14,603,500           (ermont)         CCDF: \$14,603,500,00           (Yasingion)         YANF/CCDF: \$5,103,229; IDEA:	New Jersey ECPA	IDEA, USDA CACFP, Title 1, Head Start: Amounts not reported <sup>20</sup>
tew Mexico       TANF: \$17,600,000         ew York       PDG: \$25,000,000; Title 1: \$5,786,326         North Carolina       TANF: \$61,682,426; CCDF: \$5,777,967; IDEA: \$12,153,606; USDA CACFP: \$4,003,371; Title 1: \$17,021,060; Head Start: \$22,769,486         Joho       IDEA, Title 1, Head Start, Title II, Title IV, Title VII, Title III, Title VI, Federal Direct Fund, Federal Grants-In-Aid, Adult Education and Literacy: \$38,392,554 (Breakdown not reported)         Dregon Pre-K       Dregon Preschool Promise         Vennsylvania RTL       Pennsylvania KA & SBPK         rennsylvania FKC       TopEG: \$5,516,739         tennsylvania FKC       DEA, Title 1, Head Start: Announts not reported         rennessee       PDG: \$5,516,739         fennessee       PDG, Title 1, Head Start: Amounts not reported         rermont       CCDF; IDEA, PDG, Title 1, Head Start: Amounts not reported         regina       PDG: \$1,219,836         Vashington       Vashington		
Vew York       PDG: \$25,000,000; Title 1: \$5,786,326         Jorth Carolina       TANF: \$61,682,426; CCDF: \$5,777,967; IDEA: \$12,153,606; USDA CACFP: \$4,003,371; Title 1: \$17,021,060; Head Start: \$22,769,486         Johio       IDEA, Title 1, Head Start, Title III, Title IV, Title VI, Title VI, Federal Direct Fund, Federal Grants-In-Aid, Adult Education and Literacy: \$38,392,554 (Breakdown not reported)         Oregon Pre-K       Dregon Preschool Promise         Pennsylvania RTL       Pennsylvania RTL         Pennsylvania HSSAP       PDG: \$5,516,739         Yensylvania PKC       PDG: \$5,516,739         Yendot Corolina       IDEA; Title 1, Head Start: Amounts not reported         Fernessee       PDG: \$1,112,000         Yerront       CCDF; S14,603,500         Yerront       CCDF, IDEA, PDG, Title 1, Head Start: Amounts not reported         Yerson       PDG: \$1,219,836         Vashington       Vest Virginia         Yashington       Vest Virginia         TANF: \$5,103,229; IDEA: \$5,615,876; Title 1: \$339,638; Head Start: \$44,238,107; USDA CACFP, McKinney-Vento, Title II: Amount not reported <sup>28</sup> Visconsin HdSt       IDEA, McKinney-Vento, Title 1, Title II: Amounts not reported <sup>28</sup>	,	
North Carolina       TANF: \$61,682,426; CCDF: \$5,777,967; IDEA: \$12,153,606; USDA CACFP: \$4,003,371; Title 1: \$17,021,060; Head Start: \$22,769,486         North Dakota       Dhio         Dikio       IDEA, Title 1, Head Start, Title II, Title IV, Title VII, Title VII, Federal Direct Fund, Federal Grants-In-Aid, Adult Education and Literacy: \$38,392,554 (Breakdown not reported)         Oregon Pre-K       Dregon Preschool Promise         Pennsylvania RTL       Preschool Promise         Pennsylvania HSSAP       Pennsylvania HSSAP         Vennsylvania PKC       Phode Island         Pinoth Carolina       IDEA, Title 1, Head Start, Title II, Title IV, Title VII, Title VII, Federal Direct Fund, Federal Grants-In-Aid, Adult Education and Literacy: \$38,392,554 (Breakdown not reported)         Vennsylvania RTL       Preschool Promise         Pennsylvania HSSAP       Phode Island         Post \$5,516,739       Phode Island         PDG: \$5,516,739       Phode Island         Post \$2,000       Eennessee         PDG, Title 1, Head Start: Amounts not reported       Pensesse         Prost \$2,000       CDF, \$11,603,500         fermont       CCDF, \$1219,836         Vashington       PDG: \$1,219,836         Vest Virginia       TANF/CCDF: \$5,103,229; IDEA: \$5,615,876; Title 1: \$339,638; Head Start: \$44,238,107; USDA CACFP, McKinney-Vento, Title II: Amount not reported <sup>28</sup> Viscon		
North Dakota Dhio Dklahoma IDEA, Title 1, Head Start, Title II, Title IV, Title VI, Title VII, Title III, Title VI, Federal Direct Fund, Federal Grants-In-Aid, Adult Education and Literacy: \$38,392,554 (Breakdown not reported) Tregon Pre-K Dregon Preschool Promise Tennsylvania RTL Tennsylvania HSSAP Tennsylvania HSSAP Tennsylvania K4 & SBPK Tennsylvania PKC Tennsylvania PKC Tennsylvania PKC Tennsese PDG, Title 1, Head Start: Amounts not reported Tennsese PDG, Title 1, Head Start: Amounts not reported Tennsese PDG, Title 1, Head Start: Amounts not reported Tennst CCDF; \$14,603,500 Termont CCDF; IDEA, PDG, Title 1, Head Start: Amounts not reported Tirginia PDG: \$1,219,836 Vashington Vest Virginia TANF/CCDF; \$5,103,229; IDEA: \$5,615,876; Title 1: \$339,638; Head Start: \$44,238,107; USDA CACFP, McKinney-Vento, Title II: Amount not rep Visconsin HdSt		
Dhio       IDEA, Title 1, Head Start, Title II, Title IV, Title VI, Title VI, Federal Direct Fund, Federal Grants-In-Aid, Adult Education and Literacy: \$38,392,554 (Breakdown not reported)         Oregon Pre-K       Dregon Preschool Promise         Pennsylvania RTL       Pennsylvania RTL         Pennsylvania K4 & SBPK       PDG: \$5,516,739         Yennsylvania PKC       PDG: \$5,516,739         thode Island       PDG: \$5,516,739         iouth Carolina       IDEA: \$7,152,081         rennsese       PDG, Title 1, Head Start: Amounts not reported         fermation       CCDF: \$14,603,500         fermont       CCDF, IDEA, PDG, Title 1, Head Start: Amounts not reported         firginia       PDG: \$1,219,836         Vashington       Vest Virginia         Vest Virginia       TANF/CCDF: \$5,103,229; IDEA: \$5,615,876; Title 1: \$339,638; Head Start: \$44,238,107; USDA CACFP, McKinney-Vento, Title II: Amount not reported         Visconsin HdSt       IDEA, McKinney-Vento, Title 1, Title II: Amounts not reported <sup>28</sup>		INN: 901,002,420, CCDI: 93,777,707, IDEA: 912,133,000, ODEA CACIT: 94,003,571, INTET: 97,021,000, Head Statt. 922,707,400
IDEA, Title 1, Head Start, Title II, Title IV, Title VI, Title VI, Title VI, Federal Direct Fund, Federal Grants-In-Aid, Adult Education and Literacy: \$38,392,554 (Breakdown not reported)         Oregon Pre-K         Oregon Preschool Promise         tennsylvania RTL         tennsylvania HSSAP         tennsylvania PKC         thode Island         PDG: \$5,516,739         iouth Carolina         iouth Carolina         iouth Carolina         icensese         PDG, Title 1, Head Start: Amounts not reported         fermat         CCDF: \$14,603,500         fermat         forginia         PDG: \$1,219,836         Vashington         Vest Virginia         TANF/CCDF: \$5,103,229; IDEA: \$5,515,876; Title 1: \$339,638; Head Start: \$44,238,107; USDA CACFP, McKinney-Vento, Title II: Amount not reported <sup>28</sup> Visconsin HdSt		
Adult Education and Literacy: \$38,392,554 (Breakdown not reported)  Dregon Pre-K  Dregon Preschool Promise  Tennsylvania RTL  Tennsylvania HSSAP  Tennsylvania K4 & SBPK  Tennsylvania PKC  Tenn	טוווע	
regon Preschool Promise ennsylvania RTL ennsylvania HSSAP ennsylvania K4 & SBPK ennsylvania PKC hode Island PDG: \$5,516,739 outh Carolina IDEA: \$7,152,081 ennessee PDG, Title 1, Head Start: Amounts not reported exas CCDF: \$14,603,500 ermont CCDF, IDEA, PDG, Title 1, Head Start: Amounts not reported irginia PDG: \$1,219,836 Vashington Vest Virginia TANF/CCDF: \$5,103,229; IDEA: \$5,615,876; Title 1: \$339,638; Head Start: \$44,238,107; USDA CACFP, McKinney-Vento, Title II: Amount not rep Visconsin 4K IDEA, McKinney-Vento, Title 1, Title II: Amounts not reported <sup>28</sup>	Oklahoma	
Ver Virginia Vest Virginia TANF/CCDF: \$5,103,229; IDEA: \$5,615,876; Title 1: \$339,638; Head Start: \$44,238,107; USDA CACFP, McKinney-Vento, Title II: Amounts not reported <sup>28</sup> Visconsin HdSt	Dregon Pre-K	
Pennsylvania HSSAP Pennsylvania K4 & SBPK Pennsylvania PKC PDG: \$5,516,739 iouth Carolina PDG: \$5,516,739 iouth Carolina IDEA: \$7,152,081 PDG, Title 1, Head Start: Amounts not reported revas CCDF: \$14,603,500 PCG: \$14,603,500 Vermont CCDF, IDEA, PDG, Title 1, Head Start: Amounts not reported PDG: \$1,219,836 Vashington Vest Virginia TANF/CCDF: \$5,103,229; IDEA: \$5,615,876; Title 1: \$339,638; Head Start: \$44,238,107; USDA CACFP, McKinney-Vento, Title II: Amount not rep Visconsin 4K IDEA, McKinney-Vento, Title 1, Title II: Amounts not reported <sup>28</sup>	Dregon Preschool Promise	
Ansylvania K4 & SBPK  Pennsylvania PKC  PDG: \$5,516,739  iouth Carolina  PDG: \$5,516,739  iDEA: \$7,152,081  PDG, Title 1, Head Start: Amounts not reported  remose  PDG, Title 1, Head Start: Amounts not reported  remont  CCDF, IDEA, PDG, Title 1, Head Start: Amounts not reported  remont  CCDF, IDEA, PDG, Title 1, Head Start: Amounts not reported  Visionia  PDG: \$1,219,836  Vashington  Vest Virginia  TANF/CCDF: \$5,103,229; IDEA: \$5,615,876; Title 1: \$339,638; Head Start: \$44,238,107; USDA CACFP, McKinney-Vento, Title II: Amount not reported  Visconsin 4K  Visconsin HdSt	Pennsylvania RTL	
ennsylvania PKC hode Island PDG: \$5,516,739 outh Carolina IDEA: \$7,152,081 ennessee PDG, Title 1, Head Start: Amounts not reported exas CCDF: \$14,603,500 fermont CCDF, IDEA, PDG, Title 1, Head Start: Amounts not reported firginia PDG: \$1,219,836 Vashington Vest Virginia TANF/CCDF: \$5,103,229; IDEA: \$5,615,876; Title 1: \$339,638; Head Start: \$44,238,107; USDA CACFP, McKinney-Vento, Title II: Amount not reported Visconsin 4K IDEA, McKinney-Vento, Title 1, Title II: Amounts not reported <sup>28</sup>	ennsylvania HSSAP	
Vensylvania PKC thode Island iouth Carolina PDG: \$5,516,739 iouth Carolina IDEA: \$7,152,081 PDG, Title 1, Head Start: Amounts not reported Exas CCDF: \$14,603,500 CCDF: \$14,603,500 (ermont CCDF, IDEA, PDG, Title 1, Head Start: Amounts not reported PDG: \$1,219,836 Vashington Vest Virginia TANF/CCDF: \$5,103,229; IDEA: \$5,615,876; Title 1: \$339,638; Head Start: \$44,238,107; USDA CACFP, McKinney-Vento, Title II: Amount not reported Visconsin 4K IDEA, McKinney-Vento, Title 1, Title II: Amounts not reported <sup>28</sup>	ennsylvania K4 & SBPK	
Abode Island       PDG: \$5,516,739         Jouth Carolina       IDEA: \$7,152,081         Innessee       PDG, Title 1, Head Start: Amounts not reported         exas       CCDF: \$14,603,500         (ermont       CCDF, IDEA, PDG, Title 1, Head Start: Amounts not reported         /iriginia       PDG: \$1,219,836         Vashington       TANF/CCDF: \$5,103,229; IDEA: \$5,615,876; Title 1: \$339,638; Head Start: \$44,238,107; USDA CACFP, McKinney-Vento, Title II: Amount not reported <sup>28</sup> Visconsin 4K       IDEA, McKinney-Vento, Title 1, Title II: Amounts not reported <sup>28</sup>	· · · · · · · · · · · · · · · · · · ·	
outh Carolina       IDEA: \$7,152,081         iennessee       PDG, Title 1, Head Start: Amounts not reported         iexas       CCDF: \$14,603,500         iermont       CCDF, IDEA, PDG, Title 1, Head Start: Amounts not reported         iriginia       PDG: \$1,219,836         Vashington       TANF/CCDF: \$5,103,229; IDEA: \$5,615,876; Title 1: \$339,638; Head Start: \$44,238,107; USDA CACFP, McKinney-Vento, Title II: Amount not reported         Visconsin 4K       IDEA, McKinney-Vento, Title 1, Title II: Amounts not reported <sup>28</sup> Visconsin HdSt       IDEA, McKinney-Vento, Title 1, Title II: Amounts not reported <sup>28</sup>		PDG: \$5.516.739
PDG, Title 1, Head Start: Amounts not reported         exas       CCDF: \$14,603,500         fermont       CCDF, IDEA, PDG, Title 1, Head Start: Amounts not reported         firginia       PDG: \$1,219,836         Vashington       TANF/CCDF: \$5,103,229; IDEA: \$5,615,876; Title 1: \$339,638; Head Start: \$44,238,107; USDA CACFP, McKinney-Vento, Title II: Amount not reported         Visconsin 4K       IDEA, McKinney-Vento, Title 1, Title II: Amounts not reported <sup>28</sup> Visconsin HdSt       IDEA, McKinney-Vento, Title 1, Title II: Amounts not reported <sup>28</sup>		
Exas       CCDF: \$14,603,500         fermont       CCDF, IDEA, PDG, Title 1, Head Start: Amounts not reported         firginia       PDG: \$1,219,836         Vashington       Vest Virginia       TANF/CCDF: \$5,103,229; IDEA: \$5,615,876; Title 1: \$339,638; Head Start: \$44,238,107; USDA CACFP, McKinney-Vento, Title II: Amount not reported         Visconsin 4K       IDEA, McKinney-Vento, Title 1, Title II: Amounts not reported       Zamount of the second s		
CCDF, IDEA, PDG, Title 1, Head Start: Amounts not reported         firginia       PDG: \$1,219,836         Vashington       PDG: \$1,219,836         Vest Virginia       TANF/CCDF: \$5,103,229; IDEA: \$5,615,876; Title 1: \$339,638; Head Start: \$44,238,107; USDA CACFP, McKinney-Vento, Title II: Amount not reported         Visconsin 4K       IDEA, McKinney-Vento, Title 1, Title II: Amounts not reported <sup>28</sup> Visconsin HdSt       IDEA, McKinney-Vento, Title 1, Title II: Amounts not reported <sup>28</sup>		
/irginia PDG: \$1,219,836 Vashington Vest Virginia TANF/CCDF: \$5,103,229; IDEA: \$5,615,876; Title 1: \$339,638; Head Start: \$44,238,107; USDA CACFP, McKinney-Vento, Title II: Amount not rep Visconsin 4K IDEA, McKinney-Vento, Title 1, Title II: Amounts not reported <sup>28</sup>		
Vashington Vest Virginia TANF/CCDF: \$5,103,229; IDEA: \$5,615,876; Title 1: \$339,638; Head Start: \$44,238,107; USDA CACFP, McKinney-Vento, Title II: Amount not rep Visconsin 4K IDEA, McKinney-Vento, Title 1, Title II: Amounts not reported <sup>28</sup> Visconsin HdSt		
Vest Virginia TANF/CCDF: \$5,103,229; IDEA: \$5,615,876; Title 1: \$339,638; Head Start: \$44,238,107; USDA CACFP, McKinney-Vento, Title II: Amount not rep Visconsin 4K IDEA, McKinney-Vento, Title 1, Title II: Amounts not reported <sup>28</sup>	/irginia	PDG: \$1,219,836
Visconsin 4K IDEA, McKinney-Vento, Title 1, Title II: Amounts not reported <sup>28</sup>	· · · · · · · · · · · · · · · · · · ·	
Visconsin HdSt		TANF/CCDF: \$5,103,229; IDEA: \$5,615,876; Title 1: \$339,638; Head Start: \$44,238,107; USDA CACFP, McKinney-Vento, Title II: Amount not rep
	Visconsin 4K	IDEA, McKinney-Vento, Title 1, Title II: Amounts not reported <sup>28</sup>
Ĵuam	Visconsin HdSt	
	Guam	

Nate in State Education Tack and SPS 982.09           Wale         Not reported           Wales         Not reported           Wales         Association Function SUBS 775,553           State Industria Indus		RESOURCES
Namia         Net opported           State tobacco say           State t	STATE	Dedicated revenue source/state funding formula for state preschool
Arbona         State Inductor task           Varians         Advance Green I Fund 100.776.553           California IK         Concretal Funding Formula <sup>10</sup> California IK         Local Carbon Landing Formula <sup>10</sup> California IK         Local Carbon Landing Formula <sup>10</sup> Cameration Carbon         Nat reported           Cameration Statu         Nat reported           Cameration Statu         Nat reported           Carbona         Status Appropriation: Budget Incode monescole part frad year           Dataset         Cameration Status           Carbona         Status Appropriation: Canceral Revenu           Dataset         Carbona           Dataset         Status Appropriation: Canceral Fund           Status Appropriation: Canceral Fund         Status Appropriation: Canceral Fund           Status Appropriation: Canceral Fund         Status Appropriation: Canceral Fund           Status Appropriation: Canceral Fund         Status Canceral Fund           Status Appropriation: Canceral Fund         Status Canceral Fund           Status Appropriation: Canceral Fund         Status Canceral Fund           Status Canceral Fund         Status Canceral Fund           Status Appropriation: Canceral Fund         Status Canceral Fund           Status Canceral Fund         Status Cancer		
Warras Granual Fund: 100:/70.833Calitoria CSPGarwal Fund and CCDPCalitoria TKIxol Conrol Funding Formula*Conrection STRIxol Conrol Funding Formula*Conrection STRState Appropriator*Conrection STRNot reportedConrection STRNot reportedConrection STRState AppropriatorConrection STRState AppropriatorConrection STRUniform Pc-Student Funding Formula*Conrection STROne reportedConrection STRGereral FundConrection StrState Appropriation General FundConrection StrState Appropriation General FundConrection StrState Appropriation General FundConrection StrState Gereral Fund*Conrection StrGereral Fund*Conrection StrGereral Fund*Conrection StrGereral Fund*Conrection StrGer		
Californi KCorrelCaliforni KLocal Cortor Funding Formula*Calinationi KStatin AppropriationiCalinationi KNot sportedCalinationi KStatic Appropriation: Carenal ReverueCalinationi KStatic Appropriation: Static Appropriation: Carenal ReverueCalinationi KStatic Appropriation: Static Appropriation: Static Appropriation: Static Appropriation: Static Appropriation: Static Appropriation: Static Appropriat		
Caliform IK         Local Cartor Funding Formula*           Connection CDCC         State Appropriator*           Connection CDCC         State Appropriator*           Connection Sharn Sharn         Nat repared           Connection Sharn Sharn         Nat repared           Connection Sharn Sharn         Undern Net Sudern Funding Termula*           Connection Sharn Sharn         State Appropriation Conceal Funding           Connection Sharn Sharn         State Appropriation Conceal Funding           Constant Praction Sharn Sharp		
Calenako         Funcing Formula"           Camerakica SR         Nat exponetion"           Camerakica SR         Nat exponetion           Camerakica SR         Camerakica SR           Camerakica SR         Camerakica SR           Camerakica SR         Camerakica SR           Camerakica SR         Camerakica SR           Camerakica SR         State Appropriation Cameraki Resource           Camerakica SR         State Appropriation Cameraki Resource           Camerakica SR         State Appropriation Cameraki Rund"           Camerakica SR         State Appropriation Cameraki Rund"           Camerakica SR         State Cameraki Rund"           Camerakica Cameraki Rund"         Camerakica SR           Camerakica SR         State Cameraki Rund"           Cama		
Same act aCCC         State Appropriator"           Same act aCCC         Net reported           State Appropriator. Budge fine tenescome prefical year         State Appropriator. Budge fine tenescome prefical year           State Appropriator. Budge fine tenescome prefical year         State Appropriator. Budge fine tenescome prefical year           State Appropriator.         State Appropriator. State Appropriator. Scenard Rund           State Appropriator.         General Rund           State Appropriator.         State Appropriator. Scenard Rund           State Appropriator.         State Appropriator.           was State Appropriator.         State Appropriator.           state Appropriator.         State Appropriator. <td< td=""><td></td><td></td></td<>		
Consection SPR         Nativegonad           Decement         State Appropriation: Bushed Intel term encode for foad year           Static of Columbia         Linkbard Intel term encode for foad year           Static of Columbia         Linkbard Intel term encode for foad year           Static of Columbia         Linkbard Intel Columbia           State Appropriation: General Fund         Canceral Fund           State Appropriation: General Fund         State Appropriation: General Fund           State Appropriation: Columbia         State Appropriation: Columbia           State Appropriation: Columbia         State Columbia           State Columbia         Funding Formula*           State Columbia         State Columbia		•
Comersion Search Search         Nat regented           Statu Appropriation: Mudget Instrum servem dur food year           Statu Appropriation: Mudget Instrum Search Provides           Statu Appropriation: Mudget Instrum Search Provides           Statu Appropriation: Search Revenue           Statu Appropriation: Search Revenue           Statu Appropriation: Search Provide           Statu Search Provide         Statu Search Provide           Statu Search Prov		
Statu Appropriation: Rudget Invites internersed pur feed year           bariet of Columbia         United for transfere           braited of Columbia         Legislative Appropriation: General Revenue           iordgia         Natr reported           smail         Converal Fund           smail         Converal Fund           smail         State Appropriation: General Fund           smas State Appropriation: General Fund         State Appropriation: General Fund           smass Preschool Flot         Matter Tobacce Settement - Colleval Initiatives Fund           smass Preschool Flot         State Appropriation: General Fund           smass Preschool Flot         State General Fund           dmachanet         General Fund           dmachanet         General Fund           dmared         General Fund           dmaredox         Not reported           dmar		
Junicar O Columbia         Uniform Qer Suddet Funding Formula**           fordid         Legistrater Appropriation: General Revue           Stard Mices         General Fund           stard Mices         State Appropriation: General Fund**           stards Mices         State General Status Verside           states FAAR         State General Status Verside           states General Fund*         State General Fund**           status Mices         State General Fund**           status Mices         State General Fund**           states General Fund*         General Fund**           diverses         State General Fund**           Marchants UFK         State Budget**           diverses         General Fund**           Marchants UFK         State Budget**		
Bords         Deglative Appropriation: General Revenue           israigi         Nat reported           israidi         General Fund           israidi         State Appropriation: General Fund           savaid Veions         State General Statutory Dedication           savaid Veions         State General Fund           savaid Veions         State State General Fund           savaid Veions         State State General Fund           fargand         Funding Formula <sup>an</sup> fargand         Funding Formula <sup>an</sup> fargand         General Fund           fargand         General Fund </td <td></td> <td></td>		
invest         Not reported           Invest         General Fund           Invest         State Appropriation: General Fund           was ShortP         State Appropriation: General Fund*           warse ShartA         Not explored Fund*           Invest Desco State         State Appropriation: General Fund*           Invest Desco State         State Appropriation: General Fund*           Invest Desco State         State State           Invest Desco State         State State           Invest Desco State         State State           Invest Desco MeXState         General Fund* </td <td></td> <td>•</td>		•
tame         General Fund           insis         State Appropriation: General Fund           swa SVVP         State Appropriation: General Fund           swa SVVP         State Appropriation: General Fund           swa SVVP         State Appropriation: General Fund           smass Preshool Piot         Matter Tobacco Settlement - Children's Institutes Fund           smass Preshool Piot         State General Statety Dedication <sup>21</sup> ouisiana IA         State General Statety Dedication <sup>22</sup> ouisiana IA         State General Funds           state Composition Funds         State State Statety Dedication <sup>22</sup> ouisiana IA         State General Fund           state Composition Funds         State Statety Dedication <sup>22</sup> state Composition Funds         General Fund           state Composition Funds         State State State Statety Dedication <sup>22</sup> state Composition Fund         General Fund           State Representation Fund         State	lorida	
Invis         State Appropriation: General Fund <sup>1</sup> Seare Appropriation: General Fund <sup>1</sup> State Appropriation: General Fund <sup>1</sup> Seare Appropriation: General Fund <sup>1</sup> Matter Tobacce Settlement - Children's Initiatives Fund           sansa P.A.R         State General Statud <sup>2</sup> seare Appropriation: General Fund <sup>1</sup> State General Statud <sup>2</sup> seare Appropriation: General Fund         State General Statudy Dedocator <sup>12</sup> suisana B.Q.         State General Statudy Dedocator <sup>12</sup> suisana NA         General Fund           darie         General Fund           daried         General Fund           functot MSD         State Indults           daried         General Fund           functot MSD         General Fund           functot MSD <td>ieorgia</td> <td></td>	ieorgia	
State Appropriate         State Appropriate           swas SWVP         State Appropriate           swas SWVP         State Appropriate           smass Prechool Phot         Materr Tobacco Settement - Childmin Initiatives Fund           smass Prechool Phot         State General Fund <sup>an</sup> smass Appropriation         State General Fund <sup>an</sup> smass Appropriate         State General Fund <sup>an</sup> subiana RQ         State General Fund <sup>an</sup> subiana RA         State General Fund           socialisma NSECD         State General Fund           Anne         General Fund           Apriand         Funding Formula <sup>an</sup> develope         General Funding           develope         General Funding	lawaii	General Fund
Smy PP         State Appropriation: Control Fund <sup>PA</sup> anase Preschool Pilot         Master Tobacco Settlement - Colifieres finatives Fund           anase YA AR         State General Fund <sup>PA</sup> femuday         Funding Formular <sup>DA</sup> centuday         Funding Formular <sup>DA</sup> colisiana Sig)         State General Fund <sup>A</sup> colisiana NSCD         State General Fund           Anne         General Fund           Anne         General Fund           Anne         General Fund           Assachuetts UPK         State Budget: Account 3000-1020 - Quality Improvement:           dassachuetts UPK         State Budget: Account 3000-1020 - Quality Improvement:           dassachuetts UPK         State legislative allocation of \$25.1 million musily \$11.1 million for Head Stat and \$13.99 million for Early Head Stat/P <sup>II</sup> Minnesota VPK/SRP         General Fund <sup>II</sup> Minnesota VPK/SRP         General Fund <sup>II</sup> Mascuin Pre-K FF         General Fund <sup>III</sup> Mas	linois	State Appropriation
anas Preschool Pilot Mastor Tobacco Settlement – Children's Initiatives Fund anas PA AR Stato General Fund? Funding Formula? ouisiana BQ State General Statutory Dedication? ouisiana BQ State General Statutory Dedication? ouisiana NSECD State General Funds 34,425,740 allocated takine General Fund TANF ouisiana NSECD State General Fund and funding Formula? State Budget Account 3000-1000 - Ouality Improvement Stasachusts UFK State Bugget State State State Ind? Homesta MSK State Bugget Account 3000-1000 - Ouality Improvement Stasachusts UFK State Bugget State State State State Ind? Homesta VFK/StR General Fund? State Bugget Account 3000-1000 - Ouality Improvement Stassus Preschool PK/StR General Fund? State Add Formula State Add Formula Not reported Not Report	owa Shared Visions	State Appropriation: General Fund
anas PA AR     State General Fundi <sup>19</sup> entacky     Funding Formula <sup>19</sup> outsians AG(d)     State General Statutory Dedication <sup>10</sup> outsians LA 4     State General Fund and TANF       outsians LA 4     State General Fund       faylend     General Fund       faylend     Funding Formula <sup>10</sup> fassachusetts UPK     State Budget: Account 3000-1020 - Outsity Improvement       fassachusetts Chapter 70     Funding Formula <sup>10</sup> fassachusetts UPK     State Budget: Account 3000-1020 - Outsity Improvement       fassachusetts Chapter 70     Funding Formula <sup>10</sup> fassachusetts UPK     State legislative allocation of \$25.1 million annually (\$11.1 million for Hoad Stat and \$13.99 million for Early Head Start) <sup>10</sup> filmescha UPK/SKP     General Fund <sup>10</sup> fis	owa SWVPP	State Appropriation: General Fund <sup>28</sup>
emuday         Funding Formula*           ouisiana B(g)         State General Statutory Dedicators**           ouisiana INSECD         State General Funds and TANF           ouisiana INSECD         State General Funds and TANF           dahe         General Funds and TANF           dahe         General Funds           faysand         Funding Formula*           dasschuetts UPK         State Budget: Account 3000: 1020 - Quality Improvement           dasschuetts UPK         State Budget: Account 3000: 1020 - Quality Improvement           dasschuetts UPK         State Budget: Account 3000: 1020 - Quality Improvement           dasschuetts UPK         State legislative allocation of \$251 million annuality (\$111 million for Head Start and \$13.97 million for Early Head Start)**           filmesota VPK/SRP         General Fund*           dissessippi         State Ad Formula*           dissead         Genera	ansas Preschool Pilot	Master Tobacco Settlement – Children's Initiatives Fund
outsians 18/0         State General Funds and TANF           outsians ISCD         State General Funds and TANF           General Funds Sci 257, 440 allocated         General Funds           fame         General Funds           fassachusetts UPK         State Budget: Account 3000-1020 - Quality Improvement           fassachusetts UPK         State Budget: Account 3000-1020 - Quality Improvement           fassachusetts UPK         State Iogislative allocation of \$25.1 million annually \$11.1 million for Head \$13.09 million for Early Head \$13.09           filmeston VPK/SPR         General Fund <sup>20</sup> filsescuin Pre-K FF         General Fund <sup>20</sup> filestadu         General Fund <sup>20</sup> <td>ansas PA AR</td> <td>State General Fund<sup>33</sup></td>	ansas PA AR	State General Fund <sup>33</sup>
auisana NA         State General Funds and TANF           ouisana NSECD         State General Funds           anie         General Fund           darjand         Funding Formula*           Basachubatts URK         State Budgate Account 3000-1020 - Quilty Improvement           Basachubatts URK         State Budgate Account 3000-1020 - Quilty Improvement           Basachubatts URK         State Budgate Account 3000-1020 - Quilty Improvement           Basachubatts URK         State Budgate Account 3000-1020 - Quilty Improvement           Basachubatts URK         State Budgate Account 3000-1020 - Quilty Improvement           Basachubatts URKS         General Fund*           Immestoat URKSRP         General Fund*           Bissouri Pre-K FF         General Fund*           Bissouri Carolia         State Appropriation	entucky	Funding Formula <sup>27</sup>
Jaine     General Funds: \$6,425,740 allocated       Jaine     General Fund       Garyland     Eunding Formula®       Massachuestts UPK     State Budget: Account 3000-1020 - Quaity Improvement       Massachuestts Chapter 70     General Funds       Massachuestts Chapter 70     General Funds       Minnesota VFKSIP     General Funds       Mississippi     General Funds       Mevalue     State Aid Formulas       Mevalue     General Fund       Mevalue     General Fund   <	ouisiana 8(g)	State General Statutory Dedication <sup>22</sup>
faine General Fund faryland General Fund faryland Funding Formula <sup>29</sup> fassachusetts UPK State Budget: Account 3000:1002 - Quality Improvement fassachusetts UPK State Budget: Account 3000:1002 - Quality Improvement fassachusetts UPK fassachusetts Chapter 70 Funding Formula <sup>19</sup> filmesota H45t State legislative allocation of \$25.1 million annually (\$11.1 million for Head Start and \$13.99 million for Early Head Start) <sup>10</sup> filmesota H45t State legislative allocation of \$25.1 million annually (\$11.1 million for Head Start and \$13.99 million for Early Head Start) <sup>10</sup> filmesota H45t General Fund <sup>11</sup> filmsouth PP Tobacco Settlement filssouri PP Tobacco Settlement filssouri PP Tobacco Settlement filssouri PP State Acid Formula filevada General Fund <sup>12</sup> levada General Fund <sup>12</sup> levada State Acid Formula <sup>12</sup> levada State Acid Formula <sup>13</sup> levada State Acid Formula <sup>14</sup> leva Jersey ECPA State Acid Formula <sup>14</sup> leva Jersey ECPA State Acid Formula <sup>14</sup> leva Jersey ECPA for Acid State Acid Formula <sup>14</sup> leva Jersey ELU leva Jersey ECPA for Acid General Fund formula <sup>14</sup> leva Moxico for Acrolina State Appropriation for Acid General Fund State Appropriation for Acid General Fund for Acid State SDPK General Fund for Acid General Fund for Acid State Acid Formula <sup>20</sup> for Acid General Fund for Acid General Fund for Acid General Fund for Acid General Fund for Acid General Fund	ouisiana LA 4	
Anyland         Funding Formula <sup>P</sup> Assachusets UPK         State Budget: Account 3000-1020 - Quality Improvement           Assachusets Chapter 70         Funding Formula <sup>PA</sup> Minhead         General Fund <sup>PA</sup> Minnesota MKIs         State legislative allocation of \$25.1 million non Nead Start and \$13.99 million for Early Head Start) <sup>PA</sup> Minnesota VFK/SRP         General Fund <sup>PA</sup> Minnesota VFK/SRP         General Fund <sup>PA</sup> Misscippi         General Revenue           Misscippi         General Revenue           Missci PP         Tobacco Statement           Missci PP         General Revenue           Montana         Not reported           Mortana         Not reported           Meada         State Ald Formula <sup>PA</sup> Meada         General Fund           Marery ELLI	ouisiana NSECD	State General Funds: \$6,425,740 allocated
faryland         Funding Formula <sup>20</sup> fasaschuetts UPK         State Budget: Account 3000-1020 - Quality Improvement           fasaschuetts Chapter 70         Funding Formula <sup>16</sup> finnesota VPKSBP         General Fund <sup>18</sup> finnesota VPKSBP         General Fund <sup>18</sup> fissispipi         State Appropriation           fissispipi         State Appropriation           fissispipi         State Appropriation           fissispipi         State Appropriation           fissispipi         General Fund           fissis Appropri	laine	General Fund
Assachusetts UPK     State Budget: Account 3000-1020 - Quality Improvement       Assachusetts Chapter 70     Funding Formula <sup>10</sup> General Fund <sup>10</sup> General Fund <sup>10</sup> Ainnesota VFK/SRP     General Fund <sup>10</sup> Minnesota VFK/SRP     General Fund <sup>10</sup> Missoin PP     General Fund <sup>10</sup> Missoin PP     Tobacco Settlement       Missoin PR     General Fund <sup>10</sup> Missoin PR     General Fund <sup>10</sup> Mosco Settlement     General Fund <sup>10</sup> Mosco Settlement     General Fund <sup>10</sup> Kassoin PR     General Fund <sup>10</sup> Kassoin PR     General Fund <sup>10</sup> Kassoin PR     State Aid Formula <sup>10</sup> Kevala     General Fund <sup>10</sup> Kevala     State Aid Formula <sup>10</sup> Kevala     General Fund       Kevala     General Fund       Kevala     General Fund       Kevala     General Fund       Keson     General Fund	Naryland	Funding Formula <sup>29</sup>
Aassachusetts Chapter 70 Funding Formula <sup>14</sup> General Fund <sup>14</sup> Minresota MSX State legislative allocation of \$25.1 million annually (\$11.1 million for Head Start and \$13.99 million for Early Head Start) <sup>10</sup> Minnesota VPK/SRP General Fund <sup>14</sup> Missoiri PP Tobacco Stelment Missoiri PP Afortana Mort reported debraska General Fund <sup>12</sup> devada Not reported devada Not reported derada Not reported derada Misso derada derada derada derada derada Derada derada	· ·	
fichigan         General Fund <sup>12</sup> finnesota HdSt         State legislative allocation of \$25.1 million annually (\$11.1 million for Head Start and \$13.99 million for Early Head Start) <sup>10</sup> finnesota VK/SRP         General Fund <sup>12</sup> fissioni PP         Tobbacco Settlement           fissioni PP         General Revenue           fortana         Not reported           fortana         Not reported           levada         General Fund <sup>12</sup> levada         State Aid Formula <sup>2</sup> levada         State Aid Formula <sup>2</sup> leva Versey ECPA         State Aid Formula <sup>2</sup> leva Versey         State Aid Formula <sup>2</sup> leva Versey         State Aid Formula <sup>2</sup> leva Versey         State Aid Formula <sup>2</sup> leva Mexico         State Aid Formula <sup>2</sup> leva Mexico         State Aid Formula <sup>2</sup> leva Mexico         General Fund           leva Mexico         General Fund           leva Mexico         General Fund <td>· · · · · · · · · · · · · · · · · · ·</td> <td>* * !</td>	· · · · · · · · · · · · · · · · · · ·	* * !
Minnesota         State legislative allocation of \$25.1 million annually (\$11.1 million for Head Start and \$13.99 million for Early Head Start) <sup>30</sup> General Fund <sup>11</sup> General Fund <sup>11</sup> Missicippi         General Fund           Missicippi         General Revenue           Montana         Not reported           Ieobraka         General Revenue           Montana         Not reported           Ieobraka         General Fund <sup>121</sup> Iewada         Not reported           Iewada         State Aid Formula           Iew Jersey Abbott         State Aid Formula <sup>12</sup> Iew Jersey Abbott         State Aid Formula <sup>12</sup> Iew Mexico         State Aid Formula <sup>12</sup> Iew Mexico         State Appropriation           Iorth Carolina         State Appropriation           Iorth Carolina         General Funds           Dhio         General Funds           Dhia         General Fund           Deson Preck         General Fund           Deson Preck         General Fund           Deson Preck	•	•
Innesota VPK/SRP     General Fund <sup>31</sup> Missiscippi     General Fund <sup>31</sup> Missiscippi     General Revenue       Missiscipri PP     General Revenue       Missiscipri PP     General Revenue       Missiscipri PP     General Revenue       Montana     Not reported       Meavada     General Fund <sup>32</sup> New Jersey Abbott     State Aid Formula       New Jersey CPA     State Aid Formula <sup>22</sup> New Jersey ELL     State Aid Formula <sup>22</sup> New York     State Appropriation       State Appropriation     State Appropriation       Jorth Carolina     State Appropriation       School Funding Formula <sup>24</sup> General Fund <sup>34</sup> New York     State Appropriation       Jorth Carolina     State Appropriation       Jorth Carolina     State Appropriation       Jorth Carolina     State Appropriation       Jorth Carolina     General Funds       Mishoma     General Funds       Vishoma     General Fund       Vergon Pres-K     General Fund       Dregon Pres-Kool Promise     General Fund       Oregon Pres-Kool Promise     General Fund       ennsylvania KTL     Funding Formula <sup>24</sup> outh Carolina     CERDEP: General fund       ford Stand     General Fund <t< td=""><td></td><td></td></t<>		
Atissispipi       General Fund         Missouri PP       Tobacco Stitlement         Missouri Pre-K FF       General Revenue         Montana       Not reported         kevada       General Revenue         Mortana       Not reported         kevada       General Fund <sup>22</sup> kevada       Not reported         kevada       State Aid Formula         kew Jersey Abbott       State Aid Formula <sup>21</sup> kew Jersey Abbott       State Aid Formula <sup>21</sup> kew Jersey PCPA       State Aid Formula <sup>21</sup> kew Mexico       State Appropriation         kew York       State Appropriation         kew York       State Appropriation         kew York       State Appropriation         kew York       State Appropriation         kew Tork       General Fund         kensylvania KTA       General Fund     <		
Itsouri PP       Tobacco Settlement         Missouri PP-K FF       General Revenue         Aontana       Not reported         Bebraska       General Fund <sup>22</sup> Versda       Not reported         Wew Jersey Abbott       State Aid Formula         Wew Jersey CCPA       State Aid Formula <sup>24</sup> Wew Jersey ELU       State Aid Formula <sup>24</sup> Wew Mexico       State Aid Formula <sup>24</sup> Wew Mexico       State Appropriation         Work       State Appropriation         Nort Carolina       State Appropriation         Variant Carolina       State Appropriation         Variant Carolina       State Appropriation         Dio       General Revenue Fund         State Appropriation:       \$20,893,744; Lottery: \$78,252,110         Ord Dakota       General Runds         Dio       General Revenue Funds         Dio       General Runds         Diagon Pre-K       General Fund         Dregon Preschool Promise       General Fund         Versonia KTL       Funding Formula <sup>24</sup> Pennsylvania KSA       General Fund         Versonia KA & SBPK       General Fund         Pennsylvania KA & SBPK       General Fund         State SA		
Alisouri Pre-K FF       General Revenue         Aontana       Not reported         Vebraska       General Fund <sup>22</sup> Veada       Not reported         New Jersey Abbott       State Aid Formula         Vew Jersey ECPA       State Aid Formula <sup>21</sup> Vew Jersey ELU       State Aid Formula <sup>21</sup> Vew Jersey ELU       State Aid Formula <sup>22</sup> Vew Mexico       State Appropriation         Ver Vork       State Appropriation         Vorth Carolina       State Appropriation         Orth Dakta       General Fund         Orth Dakta       General Funds         Dhio       General Fund         Dregon Pre-K       General Fund         Oregon Pre-K       General Fund         Dregon Pre-K       General Fund         Pernsylvania HSAP       General Fund         Versylvania HSAP       General Fund         Pernsylvania KSAP       General Fund         Versylvania HSAP       General Fund         Versylvania HSAP       General Fund         Versylvania HSA       General Fund         Versylvania HSA       General Fund         Versylvania HSAP       General Fund         Versylvania HSA       Seneral Fund		
Not reported           lebraska         General Fund <sup>12</sup> levada         Not reported           levada         Not reported           levadas         Not reported           levadas         Not reported           levadas         State Aid Formula           leva Jersey Abbott         State Aid Formula <sup>11</sup> leva Versey ELPA         State Aid Formula <sup>12</sup> leva Mexico         State Aid Formula <sup>12</sup> leva Mexico         State Appropriation           leva Vork         State Appropriation           leva Vork         General Funds           low To Bakota         General Funds           Dhio         General Revenue Funds: \$5,000,000           Nakhoma         School Funding Formula <sup>30</sup> Dregon Pre-K         General Fund           Pregon Preschool Promise         General Fund           Tennsylvania RTL         Funding Formula <sup>30</sup> Oregon Pre-K         General Fund           tennsylvania RSAP         General Fund           tennsylvania RTL         Funding Formula <sup>30</sup> outh Carolina         CERDEP: General fund           tennsylvania RCA         General Fund           tennsylvania RCA         General Fund <td></td> <td></td>		
Idebraska         General Fund <sup>22</sup> Vevada         Not reported           Vew Jersey Abbott         State Aid Formula*           Vew Jersey ECPA         State Aid Formula**           Vew Jersey ECPA         State Aid Formula**           Vew Vork         State Aid Formula**           Vew Vork         State Appropriation           Vork         General Funds           Vergon Pre-K         General Fund           Vergon Pre-K         General Fund           Vernsylvania RTL         Funding Formula**           Vernsylvania RSAP         General Fund           Vernsylvania KK4 & SBPK         General Fund           Vernsylvania KK2         General Fund           Vernsylvania KK2         General Fund           Vernsylvania KK3		
ievada         Not reported           lew Jersey Abbott         State Aid Formula <sup>31</sup> lew Jersey ECPA         State Aid Formula <sup>31</sup> lew Jersey ELLI         State Aid Formula <sup>22</sup> lew Mexico         State Aid Formula <sup>22</sup> lew Mexico         State Appropriation           lew Vork         State Appropriation           lorth Dakota         General Fund           Dhio         General Revenue Funds:           Dhio         General Revenue Funds:           Dhio         General Fund           Visconsin RTL         General Fund           Visconsin RTL         General Fund           Pregon Pre-K         General Fund           Oregon Preschool Promise         General Fund           ennsylvania RTL         Funding Formula <sup>30</sup> ennsylvania RTL         General Fund           ennsylvania RTL         General Fund           ennsylvania RTL         General Fund           ennsylvania RTL         General Fund           ennsylvania RTC         General Fund           ennsylvania RTC         General Fund           ennsylvania RTSAP         General Fund           outh Carolina         CERDEP: General fund: \$13,099,665, Education Improvement Act: \$49,838,283; First Step		
tew Jersey Abbott       State Aid Formula         lew Jersey ECPA       State Aid Formula <sup>22</sup> lew Jersey ELLI       State Aid Formula <sup>22</sup> lew Mexico       State General Fund         lew York       State Appropriation         lew York       State Appropriation         lorth Dakota       General Funds         lorth Dakota       General Funds         Dhio       General Revenue Funds: \$66,480,000; Casino Settlement Funds: \$5,000,000         Dkiahoma       School Funding Formula <sup>20</sup> Dregon Pre-K       General Fund         Orregon Pre-K       General Fund         Pregon Pre-K       General Fund         Person Preschool Promise       General Fund         Person Preschool Promise       General Fund         Person Preschool Promise       General Fund         Pennsylvania RTL       Funding Formula         Pennsylvania RTC       General Fund         Pennsylvania K4 & SBPK       General Fund         Pennsylvania PKC       General Fund         Pennsylvania YK2       General Fund         Pennsylvania K4 & SBPK       General Fund         Pennsylvania K4 & SBPK       General Fund         Pennsylvania YK2       General Fund         Pennsylvania YK3 </td <td></td> <td></td>		
Jew Jersey CPA       State Aid Formula <sup>21</sup> Jew Jersey ELLI       State Aid Formula <sup>22</sup> Jew Warks       State Agpropriation         Jew York       State Appropriation         Jorth Carolina       State Appropriation         Jorth Carolina       State Appropriation         Jorth Dakota       General Funds         Jordina       General Revenue Funds: \$66,480,000; Casino Settlement Funds: \$5,000,000         Dikio       General Revenue Funds: \$66,480,000; Casino Settlement Funds: \$5,000,000         Dikioma       School Funding Formula <sup>20</sup> Dregon Pre-K       General Fund         Oregon Preschool Promise       General Fund         Pernsylvania RTL       Funding Formula         ennsylvania RTSAP       General Fund         ennsylvania K4 & SBPK       General Fund         ennsylvania PKC       General Fund         thode Island       Funding Formula <sup>21</sup> touth Carolina       CERDEP: General fund: \$13,099,665, Education Improvement Act: \$49,882,823; First Steps: General funds appropriation <sup>31</sup> ennessee       General Fund         ewas       School Funding Formula <sup>27</sup> fermont       Not reported         firginia       State General Fund         Vashington       State General Fund State		
tew Jersey ELLIState Aid Formula <sup>22</sup> lew MexicoState General Fundlew YorkState Appropriationlew YorkState Appropriationlorth CarolinaState Appropriationlorth CarolinaState Appropriationlorth DakotaGeneral FundsDhioGeneral Revenue Funds:DhioGeneral Revenue Funds:School Funding Formula <sup>30</sup> Dregon Pre-KGeneral FundOrenspl Yensina RTLFunding Formulaennsylvania RTLFunding Formulaennsylvania RTSAPGeneral Fundennsylvania RTSAPGeneral Fundennsylvania RTSAGeneral Fundennsylvania General FundFunding Formula <sup>21</sup> outh CarolinaCERDEP: General fund: \$13,099,665, Education Improvement Act: \$49,838,283; First Steps: General funds		
Item Mexico       State General Fund         Iew York       State Appropriation         Iorth Carolina       State Appropriation: \$20,893,744, Lottery: \$78,252,110         Iorth Dakota       General Funds         Whio       General Revenue Funds: \$66,480,000; Casino Settlement Funds: \$5,000,000         Dialo       General Revenue Funds: \$66,480,000; Casino Settlement Funds: \$5,000,000         Dialoma       School Funding Formula <sup>30</sup> Dregon Pre-K       General Fund         Oregon Preschool Promise       General Fund         ennsylvania RTL       Funding Formula         ennsylvania HSSAP       General Fund         ennsylvania HSSAP       General Fund         ennsylvania PKC       General Fund         hode Island       Funding Formula <sup>21</sup> outh Carolina       CERDEP: General fund: \$13,099,665, Education Improvement Act: \$49,838,283; First Steps: General funds appropriation <sup>31</sup> ennessee       General Fund         evas       School Funding Formula <sup>22</sup> érmont       Not reported         firginia       State General Fund         Vashington       State General Fund State Lottery Fund): \$39,996,782         Vest Virginia       State Lottery Fundsi <sup>28</sup> Vashington       State Ald Funding Formula <sup>17</sup>		
lew York State Appropriation lorth Carolina State Appropriation: \$20,893,744; Lottery: \$78,252,110 lorth Dakota General Funds Ohio General Revenue Funds: \$66,480,000; Casino Settlement Funds: \$5,000,000 Dklahoma School Funding Formula <sup>20</sup> Dregon Pre-K General Fund Dregon Preschool Promise General Fund Pregon Preschool Promise General Fund Pregon Preschool Promise General Fund funding Formula ennsylvania RTL Funding Formula ennsylvania RTSAP General Fund ennsylvania HSSAP General Fund hode Island Fund hode Island Fund ennsylvania CERDEP: General fund: \$13,099,665, Education Improvement Act: \$49,838,283; First Steps: General funds appropriation <sup>31</sup> ennessee General Fund ennessee General Fund ennessee School Funding Formula <sup>17</sup> ermont Not reported firginia State General Fund: \$19,988,771; Early Legacy Trust Account: \$11,918,498; Opportunity Pathways (State Lottery Fund): \$39,996,782 Vashington State Ader Ind Funding <sup>77</sup> Visconsin HdSt General Fund: \$60,088,771; Early Legacy Trust Account: \$11,918,498; Opportunity Pathways (State Lottery Fund): \$39,996,782 Visconsin HdSt General Fund: \$60,088,771; Early Legacy Trust Account: \$11,918,498; Opportunity Pathways (State Lottery Fund): \$39,996,782 Visconsin HdSt General Fund: \$6,264,100		
North Carolina         State Appropriation: \$20,893,744; Lottery: \$78,252,110           North Dakota         General Funds           Ohio         General Revenue Funds: \$66,480,000; Casino Settlement Funds: \$5,000,000           Dklahoma         School Funding Formula <sup>30</sup> Dregon Pre-K         General Fund           Dregon Pre-K         General Fund           Pregon Preschool Promise         General Fund           tennsylvania RTL         Funding Formula           tennsylvania HSSAP         General Fund           tennsylvania K4 & SBPK         General Fund           tennsylvania PKC         General Fund           tennsylvania         CERDEP: General fund: \$13,099,665, Education Improvement Act: \$49,838,283; First Steps: General funds appropriation <sup>31</sup> tennessee         General Fund           ternsylvania         State Lottery Funds <sup>28</sup> Vashington         State General Fund: \$11,918,498; Opportunity Pathways (State Lottery Fund): \$39,996,782           Vest Virginia         State Actourty Funds <sup>28</sup> <t< td=""><td></td><td></td></t<>		
Jorth Dakota       General Funds         Ohio       General Revenue Funds: \$66,480,000; Casino Settlement Funds: \$5,000,000         Oklahoma       School Funding Formula <sup>30</sup> Oregon Pre-K       General Fund         Oregon Preschool Promise       General Fund         Prensylvania RTL       Funding Formula         Pennsylvania RTL       Funding Formula         Pennsylvania K4 & SBPK       General Fund         Pennsylvania K4 & SBPK       General Fund         Pennsylvania PKC       General Fund         Promostoria       CERDEP: General fund: \$13,099,665, Education Improvement Act: \$49,838,283; First Steps: General funds appropriation <sup>31</sup> General Fund       Not reported         Virginia       State Lottery Funds <sup>28</sup> Vashington       State General Fund: \$51,918,498; Opportunity Pathways (State Lottery Fund): \$39,996,782         Vest Virginia       State Aid Funding <sup>27</sup> Visconsin 4K       General Purpose Funds: \$6,264,100		
DhioGeneral Revenue Funds: \$66,480,000; Casino Settlement Funds: \$5,000,000DklahomaSchool Funding Formula <sup>30</sup> Dregon Pre-KGeneral FundDregon Preschool PromiseGeneral Fund: \$17,481,391Pennsylvania RTLFunding FormulaPennsylvania HSSAPGeneral FundPennsylvania K4 & SBPKGeneral FundPennsylvania PKCGeneral FundPennsylvania PKCGeneral FundPennsylvaniaCERDEP: General fund: \$13,099,665, Education Improvement Act: \$49,838,283; First Steps: General funds appropriation <sup>31</sup> PennesseeGeneral FundPennesseeGeneral FundPernotNot reportedYisriniaState General Funds <sup>28</sup> VashingtonState General Funds <sup>28</sup> VashingtonState General Funds <sup>28</sup> VashingtonState General Fund: \$12,099,665, Education Improvement Act: \$49,838,283; First Steps: General funds appropriation <sup>31</sup> PernotNot reportedVisconsin HdStGeneral Funds <sup>28</sup> VashingtonState Catery Funds <sup>28</sup> VashingtonState General Fund: \$12,099,67,822Visconsin HdStGeneral Propose Funds: \$6,264,100		
Oklahoma       School Funding Formula <sup>30</sup> Oregon Pre-K       General Fund         Oregon Preschool Promise       General Fund: \$17,481,391         Pennsylvania RTL       Funding Formula         Pennsylvania HSSAP       General Fund         Pennsylvania K4 & SBPK       General Fund         Pennsylvania PKC       General Fund         Pennsylvania PKC       General Fund         Rhode Island       Funding Formula <sup>21</sup> Scouth Carolina       CERDEP: General fund: \$13,099,665, Education Improvement Act: \$49,838,283; First Steps: General funds appropriation <sup>31</sup> rennessee       General Fund         Vernot       General Fund         Vernot       General Fund         Printing Formula <sup>21</sup> School Funding Formula <sup>21</sup> Visconsin MG       School Funding Formula <sup>21</sup> Vernot       General Fund         Vernot       School Funding Formula <sup>17</sup> Vernot       Not reported         Virginia       State Lottery Funds <sup>28</sup> Vashington       State General Fund: \$69,088,771; Early Legacy Trust Account: \$11,918,498; Opportunity Pathways (State Lottery Fund): \$39,996,782         Visconsin 4K       General/Equalization Aid and Local Property Tax Revenue <sup>29</sup> Visconsin HdSt       General Purpose Funds: \$6,264,100		
Dregon Pre-KGeneral FundOregon Preschool PromiseGeneral Fund: \$17,481,391Prensylvania RTLFunding FormulaPennsylvania RTLFunding FormulaPennsylvania HSSAPGeneral FundPennsylvania K4 & SBPKGeneral FundPennsylvania PKCGeneral FundPennsylvania PKCGeneral FundRenoslivania CERDEP: General fund: \$13,099,665, Education Improvement Act: \$49,838,283; First Steps: General funds appropriation <sup>31</sup> General FundGeneral FundRenosliva CernoslivaSchool Funding Formula <sup>17</sup> VersasSchool Funding Formula <sup>17</sup> VermontNot reportedVirginiaState General Fund: \$69,088,771; Early Legacy Trust Account: \$11,918,498; Opportunity Pathways (State Lottery Fund): \$39,996,782Vest VirginiaState Aid Funding <sup>27</sup> Visconsin 4KGeneral/Equalization Aid and Local Property Tax Revenue <sup>29</sup> Visconsin HdStGeneral Purpose Funds: \$6,264,100		
Dregon Preschool PromiseGeneral Fund: \$17,481,391Prennsylvania RTLFunding FormulaPennsylvania HSSAPGeneral FundPennsylvania HSSAPGeneral FundPennsylvania K4 & SBPKGeneral FundPennsylvania PKCGeneral FundRende IslandFunding Formula <sup>21</sup> Gouth CarolinaCERDEP: General fund: \$13,099,665, Education Improvement Act: \$49,838,283; First Steps: General funds appropriation <sup>31</sup> FennesseeGeneral FundTernesseeGeneral FundVashingtonState General Fund: \$12,099,665, Education Improvement Act: \$49,838,283; First Steps: General funds appropriation <sup>31</sup> FernesseeGeneral FundTernesseeGeneral FundVashingtonState General Fund: \$12,099,665, Education Improvement Act: \$49,838,283; First Steps: General funds appropriation <sup>31</sup> VashingtonState General Fund: \$11,918,498; Opportunity Pathways (State Lottery Fund): \$39,996,782Vest VirginiaState Aid Funding <sup>27</sup> Visconsin HdStGeneral/Equalization Aid and Local Property Tax Revenue <sup>29</sup>		•
Pennsylvania RTLFunding Formularennsylvania HSSAPGeneral Fundrennsylvania K4 & SBPKGeneral Fundrennsylvania PKCGeneral FundrennesseeGeneral FundrennesseeGeneral FundrennotNot reportedrirginiaState General Fund: \$69,088,771; Early Legacy Trust Account: \$11,918,498; Opportunity Pathways (State Lottery Fund): \$39,996,782Vest VirginiaState Aid Funding <sup>27</sup> Visconsin HdStGeneral/Equalization Aid and Local Property Tax Revenue <sup>29</sup> Visconsin HdStGeneral Purpose Funds: \$6,264,100	· ·	
ennsylvania HSSAP General Fund ennsylvania K4 & SBPK General Fund ennsylvania PKC General Fund hode Island Funding Formula <sup>21</sup> outh Carolina CERDEP: General fund: \$13,099,665, Education Improvement Act: \$49,838,283; First Steps: General funds appropriation <sup>31</sup> ennessee General Fund exas School Funding Formula <sup>17</sup> // ermont Not reported // irginia State General Fund: \$69,088,771; Early Legacy Trust Account: \$11,918,498; Opportunity Pathways (State Lottery Fund): \$39,996,782 Vest Virginia State General Fund: \$69,088,771; Early Legacy Trust Account: \$11,918,498; Opportunity Pathways (State Lottery Fund): \$39,996,782 Vest Virginia State Aid Funding <sup>27</sup> Visconsin 4K General/Equalization Aid and Local Property Tax Revenue <sup>29</sup> Visconsin HdSt General Purpose Funds: \$6,264,100		
Vennsylvania K4 & SBPK       General Fund         Vennsylvania PKC       General Fund         Vennsylvania PKC       General Fund         Vennsylvania PKC       Funding Formula <sup>21</sup> Ventode Island       Funding Formula <sup>21</sup> Ventode Island       CERDEP: General fund: \$13,099,665, Education Improvement Act: \$49,838,283; First Steps: General funds appropriation <sup>31</sup> Ventode Island       CERDEP: General fund: \$13,099,665, Education Improvement Act: \$49,838,283; First Steps: General funds appropriation <sup>31</sup> Ventode Island       CERDEP: General fund: \$13,099,665, Education Improvement Act: \$49,838,283; First Steps: General funds appropriation <sup>31</sup> Ventode Island       CERDEP: General fund: \$13,099,665, Education Improvement Act: \$49,838,283; First Steps: General funds appropriation <sup>31</sup> Ventode Island       CERDEP: General fund: \$13,099,665, Education Improvement Act: \$49,838,283; First Steps: General funds appropriation <sup>31</sup> Ventode Island       CERDEP: General Fund         Vexas       School Funding Formula <sup>17</sup> Vermont       Not reported         Virginia       State General Fund: \$69,088,771; Early Legacy Trust Account: \$11,918,498; Opportunity Pathways (State Lottery Fund): \$39,996,782         Vest Virginia       State Aid Funding <sup>27</sup> Visconsin 4K       General/Equalization Aid and Local Property Tax Revenue <sup>29</sup> Visconsin HdSt       General Purpose Funds		*
ennsylvania PKC       General Fund         hode Island       Funding Formula <sup>21</sup> outh Carolina       CERDEP: General fund: \$13,099,665, Education Improvement Act: \$49,838,283; First Steps: General funds appropriation <sup>31</sup> ennessee       General Fund         ennessee       School Funding Formula <sup>17</sup> /ermont       Not reported         /iriginia       State General Fund: \$69,088,771; Early Legacy Trust Account: \$11,918,498; Opportunity Pathways (State Lottery Fund): \$39,996,782         Vest Virginia       State Aid Funding <sup>27</sup> Visconsin 4K       General/Equalization Aid and Local Property Tax Revenue <sup>29</sup> Visconsin HdSt       General Purpose Funds: \$6,264,100		
Ander Island       Funding Formula <sup>21</sup> South Carolina       CERDEP: General fund: \$13,099,665, Education Improvement Act: \$49,838,283; First Steps: General funds appropriation <sup>31</sup> Tennessee       General Fund         Ternessee       School Funding Formula <sup>17</sup> Yermont       Not reported         Virginia       State General Fund: \$69,088,771; Early Legacy Trust Account: \$11,918,498; Opportunity Pathways (State Lottery Fund): \$39,996,782         Vest Virginia       State Account: \$11,918,498; Opportunity Pathways (State Lottery Fund): \$39,996,782         Vest Virginia       State Account: \$11,918,498; Opportunity Pathways (State Lottery Fund): \$39,996,782         Visconsin 4K       General/Equalization Aid and Local Property Tax Revenue <sup>29</sup> Visconsin HdSt       General Purpose Funds: \$6,264,100		
Outh Carolina       CERDEP: General fund: \$13,099,665, Education Improvement Act: \$49,838,283; First Steps: General funds appropriation <sup>31</sup> ennessee       General Fund         exas       School Funding Formula <sup>17</sup> ermont       Not reported         iriginia       State General Fund: \$69,088,771; Early Legacy Trust Account: \$11,918,498; Opportunity Pathways (State Lottery Fund): \$39,996,782         Vest Virginia       State Aid Funding <sup>27</sup> Visconsin 4K       General/Equalization Aid and Local Property Tax Revenue <sup>29</sup> Visconsin HdSt       General Purpose Funds: \$6,264,100		
General Fund         Exas       School Funding Formula <sup>17</sup> fermont       Not reported         firginia       State Lottery Funds <sup>28</sup> Vashington       State General Fund: \$69,088,771; Early Legacy Trust Account: \$11,918,498; Opportunity Pathways (State Lottery Fund): \$39,996,782         Vest Virginia       State Aid Funding <sup>27</sup> Visconsin 4K       General/Equalization Aid and Local Property Tax Revenue <sup>29</sup> Visconsin HdSt       General Purpose Funds: \$6,264,100		•
exasSchool Funding Formula17fermontNot reportedfirginiaState Lottery Funds28VashingtonState General Fund: \$69,088,771; Early Legacy Trust Account: \$11,918,498; Opportunity Pathways (State Lottery Fund): \$39,996,782Vest VirginiaState Aid Funding27Visconsin 4KGeneral/Equalization Aid and Local Property Tax Revenue29Visconsin HdStGeneral Purpose Funds: \$6,264,100	outh Carolina	
Not reported           Vashington         State General Fund: \$69,088,771; Early Legacy Trust Account: \$11,918,498; Opportunity Pathways (State Lottery Fund): \$39,996,782           Vest Virginia         State General Fund: \$69,088,771; Early Legacy Trust Account: \$11,918,498; Opportunity Pathways (State Lottery Fund): \$39,996,782           Visconsin 4K         General/Equalization Aid and Local Property Tax Revenue <sup>29</sup> Visconsin HdSt         General Purpose Funds: \$6,264,100	ennessee	
Iriginia       State Lottery Funds <sup>28</sup> Vashington       State General Fund: \$69,088,771; Early Legacy Trust Account: \$11,918,498; Opportunity Pathways (State Lottery Fund): \$39,996,782         Vest Virginia       State Aid Funding <sup>27</sup> Visconsin 4K       General/Equalization Aid and Local Property Tax Revenue <sup>29</sup> Visconsin HdSt       General Purpose Funds: \$6,264,100	exas	School Funding Formula <sup>17</sup>
Vashington         State General Fund: \$69,088,771; Early Legacy Trust Account: \$11,918,498; Opportunity Pathways (State Lottery Fund): \$39,996,782           Vest Virginia         State Aid Funding <sup>27</sup> Visconsin 4K         General/Equalization Aid and Local Property Tax Revenue <sup>29</sup> Visconsin HdSt         General Purpose Funds: \$6,264,100	/ermont	Not reported
Vest Virginia     State Aid Funding <sup>27</sup> Visconsin 4K     General/Equalization Aid and Local Property Tax Revenue <sup>29</sup> Visconsin HdSt     General Purpose Funds: \$6,264,100	/irginia	State Lottery Funds <sup>28</sup>
Visconsin 4K General/Equalization Aid and Local Property Tax Revenue <sup>29</sup> Visconsin HdSt General Purpose Funds: \$6,264,100	Vashington	State General Fund: \$69,088,771; Early Legacy Trust Account: \$11,918,498; Opportunity Pathways (State Lottery Fund): \$39,996,782
Visconsin HdSt General Purpose Funds: \$6,264,100	Vest Virginia	State Aid Funding <sup>27</sup>
Visconsin HdSt General Purpose Funds: \$6,264,100	_	General/Equalization Aid and Local Property Tax Revenue <sup>29</sup>
	Visconsin HdSt	
	Guam	Not reported

	RESOURCES
STATE	State preschool reimbursement rate
Alabama	No <sup>34</sup>
Alaska	No <sup>20</sup>
Arizona	Yes: Per child rate varies by provider type <sup>34</sup>
Arkansas	Yes: \$4,860 per child
California CSPP	Yes: \$48.28 per child per day (full-day); \$29.90 per child per day (part-day) <sup>30</sup>
California TK	No <sup>25</sup>
Colorado	Yes: Per child rate varies due to funding formula <sup>30</sup>
Connecticut CDCC	Yes: \$8,596.64 per child (full-day); \$3,008.20 per child (for wraparound) <sup>25</sup>
Connecticut SR	Yes: \$8,924 per child (full-day); \$6,000 per child (school-day); \$4,500 per child (part-day) <sup>29</sup>
Connecticut Smart Start	Yes: \$75,000 per classroom <sup>22</sup>
Delaware	Yes: \$7,140 per seat <sup>23</sup>
District of Columbia	Yes: \$14,282 per 3-year-old; \$13,855 per 4-year-old <sup>22</sup>
Florida	Yes: \$2,437 per child (school year); \$2,080 per child (summer) <sup>20</sup>
Georgia	Yes: Per child rate varies by provider type, service area, number of children served, and lead teacher credential <sup>32</sup>
Hawaii	No <sup>23</sup>
Illinois	No <sup>24</sup>
Iowa Shared Visions	No <sup>29</sup>
Iowa SWVPP	No <sup>28</sup>
Kansas Preschool Pilot	No <sup>35</sup>
Kansas PA AR	Yes: \$2,082.50 per child <sup>32</sup>
Kentucky	Yes: \$3,491 per child <sup>27</sup>
Louisiana 8(g)	No <sup>22</sup>
Louisiana LA 4	Yes: \$4,580 per child <sup>18</sup>
Louisiana NSECD	Yes: \$4,580 per child
Maine Maryland	Yes: Per child rate varies based on the EPS formula which is determined by each school district Yes: Per child rate varies <sup>30</sup>
Maryland Massachusetts UPK	Yes: Per classroom maxiumum of \$20,000 <sup>23</sup>
Massachusetts Chapter 70	Yes: \$4,023.15 per child
Michigan	Yes: \$3,625 per child (part-day or GSRP portion of GSRP/Head Start Blend); \$7,250 per child (school-day) <sup>33</sup>
Minnesota HdSt	
Minnesota VPK/SRP	Yes: Per child varies based on head counts and Average Daily Membership <sup>31</sup>
Mississippi	Yes: \$2,150 per child (full-time); \$1,075 per child (part-time)
Missouri PP	Yes: Per child varies by year of program operation <sup>21</sup>
Missouri Pre-K FF	Yes: Varies based on attendance hours
Montana	Yes: Per classroom maximum of \$150,000 <sup>17</sup>
Nebraska	No
Nevada	No <sup>30</sup>
New Jersey Abbott	Yes: \$12,981 per child (school districts); \$8,063 per child (Head Start); \$14,592 per child (private providers) <sup>22</sup>
New Jersey ECPA	No <sup>22</sup>
New Jersey ELLI	No <sup>23</sup>
New Mexico	Yes: Per child varies by age of child and program hours <sup>22</sup>
New York	Yes: Per child, varies based on foundation aid formula <sup>23</sup>
North Carolina	Yes: \$473 per child per month (school districts); \$400 per child per month (Head Start); \$650 per child per month (private providers) <sup>23</sup>
North Dakota	Yes: \$1,000 per year for children who qualify for Reduced Lunch; \$2,000 per year for children who qualify for Free Lunch
Ohio	Yes: \$4,000 per child <sup>17</sup>
Oklahoma	No <sup>31</sup>
Oregon Pre-K	No <sup>17</sup>
Oregon Preschool Promise	No <sup>27</sup>
Pennsylvania RTL	No
Pennsylvania HSSAP	No <sup>16</sup>
Pennsylvania K4 & SBPK	No
Pennsylvania PKC	Yes: \$8,500 per child (full-day); \$4,250 per child (part-day)
Rhode Island	Yes: Per classroom maximum of \$200,000 <sup>22</sup>
South Carolina	CERDEP public schools/EIA 4K: Yes: per child varies; First Steps: Yes: \$4,510 per child <sup>32</sup>
Tennessee	Yes: \$117,490 per classroom <sup>25</sup>
Texas	No <sup>18</sup>
Vermont	Yes: \$3,445 per tuition voucher <sup>23</sup>
Virginia	Yes: \$6,326 per child (including required local match) <sup>28</sup>
Washington	Yes: \$8,018 per child (part-day); \$10,916 per child (school-day); \$16,904 per child (extended-day)
West Virginia	No <sup>27</sup>
Wisconsin 4K	Yes: 0.5 or 0.6 of a districts 1.0 FTE <sup>30</sup>
Wisconsin HdSt	No
Guam	No <sup>o</sup>

	RESOURCES
STATE	Is there a required local match?
Alabama	Yes: At minimum 25% in-kind/cash match is required per classroom
Alaska	No
Arizona	No
Arkansas	Yes: 40% <sup>28</sup>
California CSPP	No
California TK	No
Colorado	Yes <sup>30</sup>
Connecticut CDCC	No
Connecticut SR	No
Connecticut Smart Start	No
Delaware	No
District of Columbia	No
Florida	No
	No
Georgia	No
Hawaii	
	No
Iowa Shared Visions	Yes: 20% of awarded state dollars
Iowa SWVPP	No
Kansas Preschool Pilot	No
Kansas PA AR	No
Kentucky	No
Louisiana 8(g)	No
Louisiana LA 4	No
Louisiana NSECD	No
Maine	Yes <sup>18</sup>
Maryland	No
Massachusetts UPK	No
Massachusetts Chapter 70	Yes <sup>19</sup>
Michigan	No
Minnesota HdSt	Yes: Per federal Head Start Program Performance Standards <sup>32</sup>
Minnesota VPK/SRP	No
Mississippi	Yes: 1 to 1 dollar for dollar match <sup>19</sup>
Missouri PP	No
Missouri Pre-K FF	No
Montana	Yes: 10% <sup>18</sup>
Nebraska	Yes <sup>23</sup>
Nevada	No
New Jersey Abbott	No
New Jersey ECPA	No
New Jersey ELLI	Yes <sup>22</sup>
New Mexico	No
New York	No
North Carolina	Yes: Not specified
North Dakota	No
Ohio	No
Oklahoma	No
Oregon Pre-K	No
Oregon Preschool Promise	No
Pennsylvania RTL	No
Pennsylvania HSSAP	No
Pennsylvania K4 & SBPK	No
Pennsylvania PKC	No
Rhode Island	No
South Carolina	No
Tennessee	Yes <sup>25</sup>
Texas	No
Vermont	No Ver Beerd at the least server site in day
Virginia	Yes: Based on the local composite index
Washington	No
West Virginia	No
Wisconsin 4K	No
Wisconsin HdSt	No
Guam	No

	RESOURCES
STATE	Agencies eligible to receive funding directly
Alabama	Public schools, Head Start, Private agencies, Faith-based centers, Family child care homes, Military child care, College/University, Community-based child care, Private schools
Alaska	Public schools, Head Start
Arizona	Public schools, Head Start, Private agencies, Faith-based centers, Family child care homes, Tribally regulated programs <sup>35</sup>
Arkansas	Public schools, Head Start, Private agencies, Faith-based centers, Family child care homes, State Education Service Cooperatives, Higher Education Institution related programs
California CSPP	Public schools, Head Start, Private agencies, Faith-based centers, Other
California TK	Public schools, Charter schools
Colorado	School Districts <sup>31</sup>
Connecticut CDCC	Public schools, Head Start, Private agencies, Faith-based centers, Municipalities, Regional Education Service Centers, Human Service Agencies <sup>26</sup>
Connecticut SR	Public schools, Head Start, Private agencies, Faith-based centers, Municipalities, Regional Education Service Centers, Human Service Agencies
Connecticut Smart Start	Public schools
Delaware	Public schools, Head Start, Private agencies, Faith-based centers, Family child care homes
District of Columbia	Public schools, Head Start, Private agencies, Faith-based centers
Florida	Early Learning Coalitions <sup>21</sup>
Georgia	Public schools, Head Start, Private agencies, Faith-based centers, University and Technical Schools, Military Bases, Charter Schools
Hawaii	Public schools
Illinois	Public schools, Head Start, Private agencies, Faith-based centers, Family child care homes, Higher Education Institutions, Regional Offices of Education
Iowa Shared Visions	Public schools, Head Start, Private agencies, Any public or private non-profit organization <sup>30</sup>
Iowa SWVPP	Public schools <sup>29</sup>
Kansas Preschool Pilot	Public schools, Head Start, Private agencies, Faith-based centers
Kansas PA AR	Public schools
Kentucky	Public schools <sup>28</sup>
Louisiana 8(g)	Public schools
Louisiana LA 4	Public schools, Independent LEA Charter Schools, Tribal Schools
Louisiana NSECD	Private agencies, Faith-based centers, BESE-Approved Nonpublic Schools
Maine	Public schools
Maryland	Public schools, Head Start, Private agencies, Faith-based centers, Family child care homes
Massachusetts UPK	Public schools, Head Start, Private agencies, Faith-based centers, Family child care homes
Massachusetts Chapter 70	Public schools
Michigan	Intermediate School Districts
Minnesota HdSt	Head Start
Minnesota VPK/SRP	Public schools <sup>32</sup>
Mississippi	Public schools, Head Start, Private agencies, Faith-based centers
Missouri PP	Public schools, Head Start, Private agencies, Family child care homes
Missouri Pre-K FF	Public schools
Montana	Public schools, Head Start, Private agencies, Family child care homes
Nebraska	Public schools
Nevada	Public schools, Head Start, Private agencies, Faith-based centers

STATE	Agencies eligible to receive funding directly
New Jersey Abbott	Public schools (including Charter schools)
New Jersey ECPA	Public schools
New Jersey ELLI	Public schools
New Mexico	Public schools, Head Start, Private agencies, Faith-based centers, Family child care homes, Universities, Colleges, Cities, Tribal programs <sup>23</sup>
New York	Public schools, Private agencies (for SUFDPK only), Faith-based centers (for SUFDPK only), Libraries, Museums
North Carolina	Public schools, Head Start, Public-private partnerships (local Smart Start partnerships), Community Action Agencies
North Dakota	Public schools, Private agencies, Faith-based centers, Family child care homes
Ohio	Public schools, Head Start, Private agencies, Faith-based centers, Family child care homes
Oklahoma	Public schools
Oregon Pre-K	Public schools, Head Start, Private agencies, Faith-based centers, Family child care homes, Community college, Higher education institutions, Education service districts, Government agencies <sup>18</sup>
Oregon Preschool Promise	Early Learning Hubs
Pennsylvania RTL	Public schools
Pennsylvania HSSAP	Head Start
Pennsylvania K4 & SBPK	Public schools
Pennsylvania PKC	Public schools, Head Start, Private agencies, PDE licensed private nurseries
Rhode Island	Public schools, Head Start, Private agencies, Faith-based centers
South Carolina	Public schools, Head Start, Private agencies, Faith-based centers, Federally licensed military centers serving students in eligible districts may be approved as First Steps 4K providers
Tennessee	Public schools
Texas	Public schools, Charter schools
Vermont	Public schools, Head Start, Private agencies, Family child care homes, Parent-child centers
Virginia	Public schools, Other state and local government agencies
Washington	Public schools, Head Start, Private agencies, Faith-based centers, Family child care homes, Local governments, Colleges/Universities, Tribes, Educational Service Districts
West Virginia	County Boards of Education (Public Schools) <sup>28</sup>
Wisconsin 4K	Public schools
Wisconsin HdSt	Head Start <sup>16</sup>
Guam	Public schools

STATE	Agencies with which subcontracting is permitted
Alabama	None
Alaska	Public schools, Head Start, Private agencies
Arizona	None
Arkansas	Public schools, Family child care homes <sup>29</sup>
California CSPP	Public schools, Head Start, Private agencies, Faith-based centers, Family child care homes, Higher education institutions, Counties, Cities, Tribal organizations
California TK	None
Colorado	Public schools, Head Start, Private agencies, Faith-based centers (without religious instruction), University and college lab school programs, Tribal agencies, Charter schools, Public agencies such as city recreation centers
Connecticut CDCC	Public schools, Head Start, Private agencies, Faith-based centers, Municipalities
Connecticut SR	Public schools, Head Start, Private agencies, Faith-based centers, Regional education service centers, Human service agencies
Connecticut Smart Start	None
Delaware	None
District of Columbia	None
Florida	Public schools, Head Start, Private agencies, Faith-based centers, Family child care homes, Boys and Girls Clubs, the YMCA
Georgia	None
Hawaii	None
Illinois	Public schools, Head Start, Private agencies, Faith-based centers, Family child care homes
Iowa Shared Visions	Public schools, Head Start, Private agencies, Any public or private non-profit organization <sup>30</sup>
Iowa SWVPP	Head Start, Private agencies, Faith-based centers, Family child care homes <sup>29</sup>
Kansas Preschool Pilot	Public schools, Head Start, Private agencies, Faith-based centers, Family child care homes, Other
Kansas PA AR	Public schools, Head Start, Private agencies, Faith-based centers, Family child care homes, Other
Kentucky	Public schools, Head Start, Private agencies, Faith-based centers <sup>28</sup>
Louisiana 8(g)	None
Louisiana LA 4	Head Start, Private agencies, Non-Independent LEA Charter Schools
Louisiana NSECD	Head Start, Private agencies, Faith-based centers
Maine	Head Start, Private agencies, Family child care homes
Maryland	Head Start, Private agencies, Faith-based centers, Family child care homes
Massachusetts UPK	Public schools, Head Start, Private agencies, Faith-based centers, Family child care homes
Massachusetts Chapter 70	None
Michigan	Public schools, Head Start, Private agencies, Faith-based centers (without religious content), For-profit public or private agencies, Universities
Minnesota HdSt	Public schools, Head Start, Private agencies, Faith-based centers, Family child care homes, Non-profit or for-profit agencies
Minnesota VPK/SRP	Public schools, Head Start, Private agencies, Faith-based centers, Family child care homes, Community-based organizations
Mississippi	Public schools, Head Start, Private agencies, Faith-based centers
Missouri PP	Public schools, Head Start, Private agencies, Family child care homes
Missouri Pre-K FF	None
Montana	Public schools, Head Start, Private agencies, Family child care homes
Nebraska	Public schools, Head Start, Private agencies
Nevada	None

STATE	Agencies with which subcontracting is permitted
New Jersey Abbott	Public schools, Head Start, Private agencies, Faith-based centers <sup>23</sup>
New Jersey ECPA	Public schools, Head Start, Private agencies, Faith-based centers <sup>23</sup>
New Jersey ELLI	Public schools, Head Start, Private agencies, Faith-based centers <sup>24</sup>
New Mexico	None
New York	Public schools, Head Start, Private agencies, Faith-based centers, Family child care homes, Other <sup>24</sup>
North Carolina	Public schools, Head Start, Private agencies, Faith-based centers <sup>24</sup>
North Dakota	Head Start <sup>16</sup>
Ohio	Public schools, Head Start, Private agencies, Faith-based centers, Family child care homes
Oklahoma	Public schools, Head Start
Oregon Pre-K	Public schools, Head Start, Private agencies, Faith-based centers, Family child care homes, Community college, Higher education institutions, Education service districts, Government agencies
Oregon Preschool Promise	Public schools, Head Start, Private agencies, Faith-based centers, Family child care homes <sup>28</sup>
Pennsylvania RTL	Public schools, Head Start, Private agencies
Pennsylvania HSSAP	Public schools, Head Start, Private agencies, Faith-based centers, Family child care homes
Pennsylvania K4 & SBPK	Public schools, Head Start, Private agencies, Faith-based centers, Family child care homes
Pennsylvania PKC	Public schools, Head Start, Private agencies, Faith-based centers, PDE licensed private nurseries
Rhode Island	Public schools, Head Start, Private agencies, Faith-based centers
South Carolina	CERDEP in public schools: None; First Steps: Military child care settings <sup>33</sup>
Tennessee	Public schools, Head Start, Private agencies, Faith-based centers, Institutions of higher learning <sup>26</sup>
Texas	Head Start, Private agencies, Faith-based centers, Family child care homes
Vermont	Public schools, Head Start, Private agencies, Family child care homes <sup>23</sup>
Virginia	Public schools, Head Start, Private agencies
Washington	Public schools, Head Start, Private agencies, Faith-based centers, Family child care homes, Local governments, Colleges/Universities, Tribes, Educational service districts
West Virginia	Public schools, Head Start, Private agencies, Faith-based centers <sup>29</sup>
Wisconsin 4K	Public schools, Head Start, Private agencies, Faith-based centers, Family child care homes
Wisconsin HdSt	Public schools, Head Start, Private agencies, Faith-based centers, Family child care homes

	ACCOUNTABILITY
STATE	Does state policy require state preschool programs to assess children's learning and development during the preschool year?
Alabama	Yes
Alaska	Yes
Arizona	Yes
Arkansas	Yes
California CSPP	Yes
California TK	No
Colorado	Yes
Connecticut CDCC	
Connecticut CDCC	Yes
	Yes
Connecticut Smart Start	Yes <sup>23</sup>
Delaware	Yes
District of Columbia	Yes (DCPS & CBOs only)
Florida	Yes
Georgia	Yes
Hawaii	Yes
Illinois	Yes
lowa Shared Visions	Yes
Iowa SWVPP	Yes
Kansas Preschool Pilot	Yes
Kansas PA AR	Yes
Kentucky	Yes
Louisiana 8(g)	Yes
Louisiana LA 4	Yes
Louisiana NSECD	Yes
Maine	Yes
Maryland	No
Massachusetts UPK	Yes
Massachusetts Chapter 70	No
Michigan	Yes
Minnesota HdSt	Yes
Minnesota VPK/SRP	Yes
	Yes
Mississippi Missouri PP	
	Yes
Missouri Pre-K FF	No
Montana	Yes
Nebraska	Yes
Nevada	Yes
New Jersey Abbott	Yes
New Jersey ECPA	Yes
New Jersey ELLI	Yes
New Mexico	Yes
New York	Yes
North Carolina	Yes
North Dakota	No
Ohio	Yes
Oklahoma	No
Oregon Pre-K	Yes
Oregon Preschool Promise	Yes
Pennsylvania RTL	Yes
Pennsylvania HSSAP	Yes
Pennsylvania K4 & SBPK	Yes
Pennsylvania PKC	Yes
Rhode Island	Yes
South Carolina	Yes
	Yes
Tennessee	
Texas	Yes
Vermont	Yes
Virginia	Yes
Washington	Yes
West Virginia	Yes
Wisconsin 4K	Yes
Wisconsin HdSt	Yes
Guam	Yes

	ACCOUNTABILITY
STATE	Preschool assessment tools
Alabama	Programs must use: Teaching Strategies GOLD
Alaska	Programs must use: Teaching Strategies GOLD
Arizona	Determined locally <sup>36</sup>
Arkansas	Programs must use: Work Sampling System
California CSPP	Programs must use: Desired Results Developmental Profile <sup>31</sup>
California TK	NA
Colorado	Programs must use: Teaching Strategies GOLD or HighScope COR <sup>32</sup>
Connecticut CDCC	Other <sup>27</sup>
Connecticut SR	Determined locally <sup>30</sup>
Connecticut Smart Start	Determined locally <sup>24</sup>
Delaware	Programs may use: Teaching Strategies GOLD <sup>24</sup>
District of Columbia	Programs must use: Teaching Strategies GOLD (DCPS); Determined locally (PCS and CBO) <sup>23</sup>
Florida	Programs must use: Florida VPK Assessment
Georgia	Programs must use: Work Sampling System
Hawaii	Programs must use: Teaching Strategies GOLD
Illinois	Determined locally <sup>25</sup>
Iowa Shared Visions Iowa SWVPP	Programs must use: Teaching Strategies GOLD
Kansas Preschool Pilot	Programs must use: Teaching Strategies GOLD Determined locally <sup>36</sup>
Kansas Preschool Pilot Kansas PA AR	Determined locally <sup>34</sup>
Kentucky	Programs may use: HighScope COR; Teaching Strategies GOLD; Work Sampling; AEPS; Carolina Curriculum <sup>29</sup>
Louisiana 8(g)	Programs must use: Teaching Strategies GOLD, Work Sampling, ALT 3, Carolina Curriculum Programs must use: Teaching Strategies GOLD <sup>16</sup>
Louisiana LA 4	Programs must use: Teaching Strategies GOLD <sup>13</sup>
Louisiana NSECD	Programs must use: Teaching Strategies GOLD <sup>12</sup>
Maine	Determined locally <sup>19</sup>
Maryland	Determined locally
Massachusetts UPK	Programs may use: HighScope COR; Teaching Strategies GOLD; Work Sampling
Massachusetts Chapter 70	NA
Michigan	Programs may use: HighScope COR; Teaching Strategies GOLD; Work Sampling; AEPS <sup>34</sup>
Minnesota HdSt	Programs may use: Desired Results Developmental Profile; HighScope COR; Teaching Strategies GOLD; Work Sampling <sup>33</sup>
Minnesota VPK/SRP	Programs may use: Desired Results Developmental Profile; HighScope COR; Teaching Strategies GOLD; Work Sampling
Mississippi	Programs must use: Mississippi State Kindergarten Readiness Assessment and Brigance III20
Missouri PP	Programs must use: Desired Results Developmental Profile
Missouri Pre-K FF	NA
Montana	Programs must use: DIAL, ASQ-SE
Nebraska	Programs must use: Teaching Strategies GOLD
Nevada	Programs may use: Desired Results Developmental Profile; HighScope COR; Teaching Strategies GOLD; Work Sampling; Other <sup>31</sup>
New Jersey Abbott	Programs may use: Early Learning Scale; HighScope COR; Teaching Strategies GOLD; Work Sampling
New Jersey ECPA	Programs may use: Early Learning Scale; HighScope COR; Teaching Strategies GOLD; Work Sampling
New Jersey ELLI	Programs may use: Early Learning Scale; HighScope COR; Teaching Strategies GOLD; Work Sampling
New Mexico	Programs must use: New Mexico Preschool Observational Assessment <sup>24</sup>
New York North Carolina	Determined locally <sup>25</sup> Programs may use: HighScope COR; Teaching Strategies GOLD; Work Sampling; Other <sup>25</sup>
North Dakota	NA
Ohio	Programs must use: Ohio's Early Learning Assessment
Oklahoma	NA
Oregon Pre-K	Programs must use: Teaching Strategies GOLD
Oregon Preschool Promise	Programs may use: Teaching Strategies GOLD; AEPS; Other <sup>29</sup>
Pennsylvania RTL	Programs may use: Early Learning Scale; HighScope COR; Programs may use: Early Learning Scale; HighScope COR; Phonological Awareness Literacy Screening; Teaching Strategies GOLD; Work Sampling; Other <sup>10</sup>
Pennsylvania HSSAP	Programs may use: Early Learning Scale; HighScope COR; Teaching Strategies GOLD; Work Sampling, Other <sup>13</sup>
Pennsylvania K4 & SBPK	Determined locally <sup>12</sup>
Pennsylvania PKC	Programs may use: Early Learning Scale; HighScope COR; Teaching Strategies GOLD; Work Sampling; Other <sup>17</sup>
Rhode Island	Programs muy use: Lany Ecaning Scale, Highscope Cork, reaching Strategies GOLD, Work Sampling, Other Programs must use: Teaching Strategies GOLD
South Carolina	Programs may use: HighScope COR; Phonological Awareness Literacy Screening; Teaching Strategies GOLD; Work Sampling; Other <sup>34</sup>
Tennessee	Programs must use: Growth Portfolio Model <sup>27</sup>
Texas	Programs may use: Teaching Strategies GOLD; Work Sampling; CIRCLE Progress Monitoring <sup>19</sup>
Vermont	Programs must use: Teaching Strategies GOLD; Ready For Kindergarten! Survey (R4KIS) <sup>24</sup>
Virginia	Programs must use: Phonological Awareness Literacy Screening
Washington	Programs must use: Teaching Strategies GOLD
West Virginia	Programs must use: Early Learning Scale <sup>30</sup>
Wisconsin 4K	Determined locally <sup>31</sup>
Wisconsin HdSt	NA <sup>17</sup>
Guam	Programs must use state developed tool <sup>10</sup>

	ACCOUNTABLETT
STATE	Does state policy require structured observations of classroom quality?
Alabama	Yes, all classrooms are observed, at least annually
Alaska	Yes, but which classrooms or how often is determined locally
Arizona	Yes, all programs observed every 24 to 27 months per QRIS
Arkansas	Yes, each agency is observed every other year & one-third of classrooms are randomly selected
California CSPP	Yes, all classrooms are observed, at least annually
California TK	No
Colorado	Yes, some clasrooms are selected to be observed each year <sup>33</sup>
Connecticut CDCC	Yes, non-NAEYC accredited and non-Head Start programs <sup>27</sup>
Connecticut SR	Yes, non-NAEYC accredited and non-Head Start programs <sup>31</sup>
Connecticut Smart Start	Yes, non-NAEYC accredited and non-Head Start programs <sup>25</sup>
Delaware	Yes, all classrooms are observed, over the course of a 3-year cycle
District of Columbia	Yes, all classrooms are observed, at least annually
Florida	Νο
Georgia	Yes, some clasrooms are selected to be observed each year <sup>33</sup>
Hawaii	Yes, all classrooms are observed, at least annually
Illinois	Yes, all classrooms are observed, over the course of a 3-to 4-year cycle
Iowa Shared Visions	Yes, all classrooms are observed, every 5 years and determined locally
Iowa SWVPP	Yes, all classrooms are observed, every 5 years and determined locally Yes, all classrooms are observed, at least annually
Kansas Preschool Pilot	No
Kansas PA AR	No Vos. all classrooms are observed, over the source of a three year ovela
Kentucky	Yes, all classrooms are observed, over the course of a three-year cycle
Louisiana 8(g)	Yes, all classrooms are observed, at least annually
Louisiana LA 4	Yes, all classrooms are observed, at least annually
Louisiana NSECD	Yes, all classrooms are observed, at least annually
Maine	Yes, all classrooms are observed on at least a 3- year cycle <sup>20</sup>
Maryland	Yes, all classrooms are observed, at least annually
Massachusetts UPK	Yes, classrooms are randomly selected to be observed each year per QRIS <sup>24</sup>
Massachusetts Chapter 70	Yes, all classrooms are observed, at least annually
Michigan	Yes, all classrooms are observed, at least annually
Minnesota HdSt	Yes, all classrooms are observed, over the course of a multi-year cycle per federal Head Start Performance Standards
Minnesota VPK/SRP	Yes, all classrooms are observed, at least annually
Mississippi	Yes, all classrooms are observed, at least annually
Missouri PP	Yes, all classrooms are observed, at least annually
Missouri Pre-K FF	No
Montana	Yes, all classrooms are observed, at least annually
Nebraska	Yes, new, low performing, and a percentage of other classrooms are observed annually <sup>24</sup>
Nevada	Yes, PDG-funded classrooms are observed annually <sup>32</sup>
New Jersey Abbott	Yes, all classrooms are observed, at least annually
New Jersey ECPA	Yes, all classrooms are observed, at least annually
New Jersey ELLI	Yes, all classrooms are observed, at least annually
New Mexico	Yes, all classrooms are observed, at least annually
New York	Two prekindergarten grant funding streams require annual visits; Other structured observations are determined locally
North Carolina	Yes, all classrooms are observed, over the course of a multi-year cycle (at most, every 3 years) <sup>26</sup>
North Dakota	Νο
Ohio	Yes, all classrooms are observed, at least annually
Oklahoma	Yes, all classrooms are observed, at least annually
Oregon Pre-K	Yes, but which classrooms or how often is determined locally
Oregon Preschool Promise	Yes, but which classrooms or how often is determined locally
Pennsylvania RTL	Yes, classrooms with Instructional I certified teachers are observed annually
Pennsylvania HSSAP	Yes, all classrooms are observed, over the course of a 3-year cycle
Pennsylvania K4 & SBPK	Yes, classrooms with Instructional I certified teachers are observed annually
Pennsylvania PKC	Yes, all classrooms are observed, at least annually
Rhode Island	Yes, all classrooms are observed, at least annually
South Carolina	Yes, all classrooms are observed, over the course of a multi-year cycle (public); Yes, all classrooms are observed, at least annually (First Steps)
Tennessee	Yes, all classrooms are observed, over the course of a multi-year cycle <sup>28</sup>
Texas	Yes, all classrooms are observed, at least annually
Vermont	Yes, all classrooms are observed, over the course of a three-year cycle
Virginia	Yes, all classrooms are observed, over the course of a three-year cycle <sup>27</sup>
Washington	Yes, all classrooms are observed, over the course of a three-year cycle <sup>30</sup>
West Virginia	Yes, all classrooms are observed, at least annually
Wisconsin 4K	Yes, but which classrooms or how often is determined locally
Wisconsin HdSt	Yes, some classroom are selected to be observed each year per federal Head Start Performance Standards
Guam	Yes, all classrooms are observed, at least annually
The state state and support and have been	

	ACCOUNTABLETT
STATE	Required classroom observation instruments
Alabama	CLASS, ERS/ECERS <sup>35</sup>
Alaska	Determined locally <sup>21</sup>
Arizona	CLASS, ERS/ECERS <sup>37</sup>
Arkansas	ERS/ECERS
California CSPP	ERS/ECERS <sup>32</sup>
California TK	NA
Colorado	Colorado Quality Standards <sup>34</sup>
Connecticut CDCC	ERS/ECERS, NAEYC Accreditation
Connecticut SR	ERS/ECERS, NAEYC Accreditation
Connecticut SK Connecticut Smart Start	
	ERS/ECERS, NAEYC Accreditation
Delaware	ERS/ECERS
District of Columbia	CLASS
Florida	NA
Georgia	CLASS, ERS/ECERS, TPOT <sup>33</sup>
Hawaii	CLASS, Danielson Framework
Illinois	ERS/ECERS
Iowa Shared Visions	Determined locally <sup>31</sup>
Iowa SWVPP	Other <sup>30</sup>
Kansas Preschool Pilot	NA
Kansas PA AR	NA
Kentucky	ERS/ECERS
Louisiana 8(g)	CLASS
Louisiana LA 4	CLASS
Louisiana NSECD	CLASS
Maine	CLASS
Maryland	CLASS, ERS/ECERS
Massachusetts UPK	ERS/ECERS, CLASS, Program Administration Scale (PAS), Strengthening Families Program Self-Assessment, Arnett-Caregiver Interaction Scale <sup>24</sup>
Massachusetts Chapter 70	Determined locally <sup>20</sup>
Michigan	Program Quality Assessment; Program Quality Assessment-R; CLASS <sup>35</sup>
Minnesota HdSt	CLASS <sup>34</sup>
Minnesota VPK/SRP	CLASS, Danielson Framework, Marzano, TPOT <sup>33</sup>
Mississippi	CLASS, Danielson Hanework, Marzano, H OT
Missouri PP	ERS/ECERS <sup>22</sup>
Missouri Pre-K FF	NA
Montana	ERS/ECERS, State-developed Health and Safety Checklist
Nebraska	ERS/ECERS, TPOT
Nevada	CLASS, ERS/ECERS <sup>33</sup>
New Jersey Abbott	ERS/ECERS, TPOT, Danielson Framework or Marzano <sup>24</sup>
New Jersey ECPA	Danielson Framework or Marzano <sup>24</sup>
New Jersey ELLI	Danielson Framework or Marzano <sup>25</sup>
New Mexico	CLASS, ERS/ECERS, TPOT
New York	Determined locally <sup>26</sup>
North Carolina	ERS/ECERS, NC Professional Teaching Standards <sup>27</sup>
North Dakota	NA
Ohio	The Ohio Classroom Observation Tool
Oklahoma	Marzano; Tulsa Teacher Leader Effectiveness <sup>32</sup>
Oregon Pre-K	CLASS
Oregon Preschool Promise	CLASS
Pennsylvania RTL	Danielson Framework
Pennsylvania HSSAP	CLASS, ERS/ECERS <sup>17</sup>
Pennsylvania K4 & SBPK	Other <sup>13</sup>
Pennsylvania PKC	CLASS, Danielson Framework, ERS/ECERS, TPOT <sup>23</sup>
Rhode Island	CLASS, ERS/ECERS
South Carolina	Public: ELLCO; First Steps: ERS/ECERS, Other <sup>35</sup>
Tennessee	CLASS, ERS/ECERS, Other
Texas	
Vermont	CLASS, ERS/ECERS
Virginia	CLASS
Washington	CLASS, ERS/ECERS
West Virginia	Determined locally <sup>31</sup>
Wisconsin 4K	Determined locally
Wisconsin HdSt	CLASS
Guam	CLASS

STATE	How does the state support reliability and validity of the classroom quality observation data?
Alabama	Double coding and CLASS Calibration <sup>36</sup>
Alaska	The state supports CLASS Training
Arizona	The state requires all assessors must be reliable on the tools <sup>38</sup>
Arkansas	ERS/ECERS is conducted via an independent contractor with trained and reliable personnel
California CSPP	Master Anchors (certified to at least 90% reliability) train Regional Anchors (reliability is re-tested periodically) <sup>33</sup>
California TK	NA
Colorado	The state asks for a summation of the report results in the program's annual report
Connecticut CDCC	Annual ERSI training; raters at least 85% reliable <sup>29</sup>
Connecticut SR	Annual ERSI training; raters at least 85% reliable <sup>32</sup>
Connecticut Smart Start	Annual ERSI training; raters at least 85% reliable <sup>26</sup>
Delaware	Delaware Stars evaluators are required to be reliable on all observation tools used
District of Columbia	All data collectors have a current CLASS Pre-K certification through Teachshone; Monthly calibration; Double coding of a random sample; Data collection protocol fidelity checks <sup>24</sup>
lorida	NA
Georgia	Observers must demonstrate annual reliability for all instruments for which they conduct observations <sup>34</sup>
lawaii	Observers must pass a training course and maintain certification yearly by passing required reliability testing
llinois	Ongoing reliability checks with the state anchor <sup>26</sup>
owa Shared Visions	Not supported at state level <sup>32</sup>
owa SWVPP	Staff are trained on the Iowa Quality Preschool Program Standards <sup>30</sup>
ansas Preschool Pilot	NA <sup>37</sup>
Cansas PA AR	NA <sup>35</sup>
Kentucky	Staff who achieved anchor status with ERSI trained other staff; Cross-agency reliability between state-funded preschool, Head Start, and child care <sup>30</sup>
ouisiana 8(g)	Staff must demonstrate reliability on the CLASS and be reassessed annually for reliability; Qualified non-classroom staff conduct periodic observational assessments to verify reliability; Shadow scoring is required.
ouisiana LA 4	Staff must demonstrate reliability on the CLASS and be reassessed annually for reliability; Qualified non-classroom staff conduct periodic observational assessments to verify reliability; Shadow scoring is required.
ouisiana NSECD	Staff must demonstrate reliability on the CLASS and be reassessed annually for reliability; Qualified non-classroom staff conduct periodic observational assessments to verify reliability; Shadow scoring is required.
laine	All CLASS observers must have an updated reliability certificate to perform the CLASS
Naryland	Fidelity checks are conducted on all assessors <sup>31</sup>
Massachusetts UPK	EEC Program Quality Specialists are trained on the ERS; MA subcontracts with a vendor who is trained to reliability on the ERS to conduct classroom observations for programs that have applied for the upper levels of QRIS (Levels 3 and 4)
Massachusetts Chapter 70	Not reported
Aichigan	All Early Childhood Specialists have been formally trained in the tools and must renew status as a reliable assessor with a minimum test score of 80% biennially (PQA and PQA-R) or annnually (CLASS)
Ainnesota HdSt	Per Federal Head Start
Minnesota VPK/SRP	Programs should follow the reliability and validity practices designed by the tool's publisher <sup>34</sup>
Aississippi	All classroom monitors are reliable to the PreK CLASS tool, and maintain reliability annually <sup>21</sup>
Iissouri PP	Inter-rater reliability approximately every tenth assessment with state anchor; all assessors are trained and reliable with the authors of the instrument
Aissouri Pre-K FF	Inter-rater reliability approximately every tenth assessment with state anchor; all assessors are trained and reliable with the authors of the instrument
Montana	Annual training provided to all teachers and on-site coaching to help ensure reliability; All ECERS assessors are reliable
Nebraska	Observers are required to maintain an 85% reliability rating with state anchors who have achieved reliability with the tool authors
Nevada	All QRIS coaches and assessors must be reliable to the anchor assessor in both tools

STATE	How does the state support reliability and validity of the classroom quality observation data?
New Jersey Abbott	The state offers training in the ECERS-3 and reliability training for the TPOT
New Jersey ECPA	The state offers training in the ECERS-3 and reliability training for the TPOT
New Jersey ELLI	The state offers training in the ECERS-3 and reliability training for the TPOT
New Mexico	All persons administering classroom observations must receive training; For those using TPOT, all raters must have passed a test for inter-rater reliability.
New York	Districts are required to use valid and reliable tools that include environmental quality and teacher/child interactions <sup>26</sup>
North Carolina	Staff must demonstrate reliability on any instruments used; Staff must be re-assessed periodically for reliability; Qualified non-classroom staff conduct periodic observational assessments to verify reliability
North Dakota	NA
Ohio	Staff must demonstrate reliability on any instruments used; Staff must be re-assessed periodically for reliability
Oklahoma	Observers must complete an initial five day training with a final exam; Recertification training must be completed every two years
Oregon Pre-K	Certified CLASS observers must be used
Oregon Preschool Promise	Some double coding is used
Pennsylvania RTL	Not supported
Pennsylvania HSSAP	ERS and CLASS assessments are conducted by a team of assessors who complete inter-rater reliability
Pennsylvania K4 & SBPK	Not supported
Pennsylvania PKC	ERS and CLASS are supported with reliable assessors
Rhode Island	Rhode Island contracts with a third party vendor that hires reliable assessors
South Carolina	All state level monitors are required to receive ELLCO training. All First Steps 4K Coaches have been trained in the Coaching to Fidelity Tool and ECERS-3.
Tennessee	State supports training to reliability in CLASS and ECERS-3 for specific staff <sup>30</sup>
Texas	Training and professional development are provided
Vermont	Vermont conducts state-wide and regional trainings for the ECERS and CLASS <sup>25</sup>
Virginia	All observers required to recertify with a pass rate of 85% overall; Inter-rater reliability checks through double-coding sessions; Weekly video coding calibrations <sup>29</sup>
Washington	The state contracts with the University of Washington (UW) to conduct the ERS & CLASS, using observers who are certified reliable
West Virginia	Determined locally
Wisconsin 4K	The state provides guidance via the WI Educator Effectiveness System but these resources are not required to be used; For more information see: https://dpi.wi.gov/ee
Wisconsin HdSt	Individuals using the CLASS must be trained
Guam	Classroom observations are completed by the School Administrator utilizing the district's Professional Teacher Evaluation Program (PTEP) too

# INFORMATION FROM STRUCTURED OBSERVATIONS OF CLASSROOM QUALITY IS USED TO:

STATE	Make adjustments to curricula	Provide feedback to parents	Provide program staff with technical assistance and/or mentoring	Identify needs that will guide teacher training or PD
Alabama	State and Local Level	State and Local Level	State and Local Level	State and Local Level <sup>37</sup>
Alaska				
Arizona	Local Level		State Level	State Level
Arkansas	Local Level	Local Level	State and Local Level	State and Local Level
California CSPP	Local Level	Local Level	State and Local Level	State and Local Level
California TK				
Colorado	Local Level	Local Level		Local Level
Connecticut CDCC			Local Level	State and Local Level
Connecticut SR	Local Level		Local Level	State and Local Level
Connecticut Smart Start	Local Level		State and Local Level	Local Level
Delaware			State Level	State Level
District of Columbia	Local Level	Local Level	Local Level	Local Level
lorida				
Georgia	State and Local Level	Local Level	State and Local Level	State and Local Level
lawaii	State and Local Level		State and Local Level	State and Local Level
llinois	Local Level	Local Level	State and Local Level	Local Level
owa Shared Visions	Local Level		Local Level	Local Level
owa SWVPP	Local Level		State and Local Level	State and Local Level
· · · · · ·				
Kansas Preschool Pilot Kansas PA AR				
	State and Level Level		State and Legal Level	State and I ! ! !
(entucky	State and Local Level	Local Level	State and Local Level	State and Local Level
ouisiana 8(g)	State Level	Local Level	State Level	Local Level
ouisiana LA 4	Local Level	State Level	State Level	State and Local Level
ouisiana NSECD	Local Level	State Level	State Level	State and Local Level
Maine	Local Level		State and Local Level	State and Local Level <sup>21</sup>
Naryland	State and Local Level	Local Level	State and Local Level	State and Local Level
Massachusetts UPK			State Level	
Aassachusetts Chapter 70				Local Level
Aichigan	Local Level	Local Level	State and Local Level	State and Local Level
Ainnesota HdSt	Local Level		State Level	Local Level <sup>34</sup>
/linnesota VPK/SRP			State Level	Local Level
Mississippi	Local Level	Local Level	State and Local Level	State and Local Level
Aissouri PP			State level	State Level
Aissouri Pre-K FF				
Nontana	Local Level	Local Level	State and Local Level	State and Local Level
Vebraska	Local Level	Local Level	State and Local Level	State and Local Level
Vevada	Local Level		State and Local Level	State and Local Level
New Jersey Abbott	Local Level	Local Level	State and Local Level	Local Level
Vew Jersey ECPA	Local Level	Local Level	State and Local Level	Local Level
New Jersey ELLI	Local Level	Local Level	State and Local Level	Local Level
	Local Level		State and Local Level	State and Local Level <sup>25</sup>
Vew Mexico		Legel Level		
New York	Local Level	Local Level	Local Level	Local Level
North Carolina	Local Level	Local Level	State and Local Level	State and Local Level
North Dakota	1. 11 1	1 11 1		Ctat II II I
Dhio	Local Level	Local Level	State and Local Level	State and Local Level
Dklahoma			Local Level <sup>33</sup>	State and Local Level <sup>33</sup>
Dregon Pre-K	Local Level	Local Level	State and Local Level	State and Local Level
Dregon Preschool Promise				
Pennsylvania RTL			Local Level <sup>11</sup>	Local Level <sup>11</sup>
Pennsylvania HSSAP	Local Level	Local Level	Local Level	Local Level
ennsylvania K4 & SBPK	Local Level	Local Level	Local Level	Local Level <sup>14</sup>
ennsylvania PKC	Local Level	Local Level	Local Level	State and Local Level
hode Island	Local Level	Local Level	State Level	State and Local Level
outh Carolina	State and Local Level	State Level (First Steps); Local Level	State and Local Level	State and Local Level
ennessee		•	State and Local Level	State and Local Level
exas	Local Level	Local Level	Local Level	Local Level
/ermont	Local Level	State and Local Level	State and Local Level	State and Local Level
/irginia			State and Local Level <sup>27</sup>	State and Local Level <sup>27</sup>
	Local Level	State Level	Local Level	State and Local Level
Washington	Local Level	Local Level	State and Local Level <sup>32</sup>	Local Level <sup>32</sup>
Vest Virginia				
Visconsin 4K	Local Level	Local Level	Local Level	Local Level
		Level L	Land L	1
Visconsin HdSt	Local Level State Level	Local Level	Local Level	Local Level State level

## INFORMATION FROM STRUCTURED OBSERVATIONS OF CLASSROOM QUALITY IS USED TO:

STATE	Create a program improvement plan	Measure program on a QRIS	Make changes to state policies regarding the preschool program	Target funding for quality improvement efforts
Alabama	State and Local Level		State and Local Level	State Level
Alaska				
Arizona	Local Level	State Level	State Level	State Level
Arkansas	State and Local Level	State Level	State Level	State Level
California CSPP	State and Local Level <sup>32</sup>	State and Local Level <sup>32</sup>	State Level	State and Local Level <sup>33</sup>
California TK				
Colorado	Local Level	State and Local Level <sup>33</sup>	State Level	Local Level <sup>33</sup>
Connecticut CDCC	Local Level			
Connecticut SR	Local Level			
Connecticut Smart Start	Local Level			
Delaware	State Level	State Level	State Level	State Level
District of Columbia	Local Level	State Level	State Level	State Level
Iorida				
Georgia	State and Local Level	State Level	State Level	State and Local Level
Hawaii	State and Local Level			State Level
llinois	State and Local Level	State Level	State Level	State Level
owa Shared Visions	Local Level			
owa SWVPP	State and Local Level			
Kansas Preschool Pilot				
Kansas PA AR				
Kentucky	State and Local Level	State and Local Level	State and Local Level	State and Local Level
Louisiana 8(q)		State and Local Level	State and Local Level	State and Local Level
_ouisiana LA 4	Local Level	State Level	State Level	State Level
Louisiana NSECD	Local Level	State Level	State Level	State Level
Vaine	State and Local Level <sup>21</sup>		State Level	State Level
Maryland	State and Local Level	State Level	State Level	State Level
Maryland Massachusetts UPK	State and Local Level	State Level		
	State and Local Level	State Level		
Massachusetts Chapter 70 Michigan	Local Level	State and Local Level	State Level	State and Local Level
Vinnesota HdSt				
Minnesota VPK/SRP	Local Level			
	State and Local Level		State Level	
Mississippi Missouri PP	State and Local Level		State Level	
	State and Local Level		State Level	
Missouri Pre-K FF	State and Local Level	State Level	State Level	State Level
Montana	Local Level	Local Level	State Level	State Level
Nebraska	State and Local Level	State Level	State Level	State Level
Nevada	Local Level	State and Local Level	State Level	State and Local Level
New Jersey Abbott				
New Jersey ECPA	Local Level	State and Local Level	State Level	State and Local Level
New Jersey ELLI	Local Level	State and Local Level	State Level	State and Local Level
New Mexico	State and Local Level		State and Local Level	Local Level
New York	Local Level	Local Level		Local Level
North Carolina	Local Level	State and Local Level	State Level	State and Local Level
North Dakota	State and I stall and	State and Level 1	State Laurel	State and Level 1
Ohio	State and Local Level	State and Local Level	State Level	State and Local Level
Oklahoma	Local Level <sup>33</sup>		Charles I.	Chata a. 11 11 1
Dregon Pre-K	State and Local Level		State Level	State and Local Level
Dregon Preschool Promise				
Pennsylvania RTL	1 1 1			
Pennsylvania HSSAP	Local Level			
Pennsylvania K4 & SBPK	Local Level			
Pennsylvania PKC	State and Local Level	State Level	State and Local Level	
Rhode Island	State and Local Level	State and Local Level	State and Local Level	State Level
outh Carolina	State and Local Level		State Level	State Level
ennessee	Local Level			
exas	Local Level	Local Level	Local Level	Local Level
/ermont	State and Local Level	State and Local Level	State Level	State Level
/irginia		State and Local Level <sup>27</sup>		
Vashington	Local Level	State Level	State Level	State and Local Level
Vest Virginia	State and Local Level <sup>32</sup>			Local Level
Visconsin 4K				
Visconsin HdSt	Local Level			
Guam	State Level			

### INFORMATION FROM STRUCTURED OBSERVATIONS OF CLASSROOM QUALITY IS USED TO:

STATE	Make funding decisions about programs or grantees	Identify programs for corrective action or sanctions	Information is used in other ways
Alabama	State Level	State and Local Level	
Alaska			Local Level <sup>22</sup>
Arizona	State Level		
Arkansas	State Level	State Level	
California CSPP	State Level	State Level	State Level <sup>32</sup>
California TK			
Colorado	State Level	State Level	
Connecticut CDCC	State Level	State Level	
Connecticut SR	State Level	State Level	
Connecticut Smart Start	State Level	State Level	
Delaware	State Level	State Level	Local Level
District of Columbia	State Level		
Florida			
Georgia	State Level		
Hawaii			
		State Level	
Ilinois	State Level <sup>33</sup>	State Level <sup>33</sup>	
owa Shared Visions			
owa SWVPP	Local Level	State Level	
Kansas Preschool Pilot			
Kansas PA AR			
Kentucky		State and Local Level	
ouisiana 8(g)	State Level	State Level	Local Level
ouisiana LA 4	State Level	State Level	Local Level
ouisiana NSECD	State Level	State Level	Local Level
Vaine		State Level	State Level <sup>21</sup>
Maryland	State Level	State Level	
Massachusetts UPK			
Massachusetts Chapter 70			State Level <sup>20</sup>
Vichigan	Local Level	Local Level	
Vinnesota HdSt			Local Level <sup>34</sup>
Vinnesota VPK/SRP			
Vississippi	State Level	State Level	
Missouri PP			
Missouri Pre-K FF			
Vontana			
Vebraska	State Level		
Vevada			
New Jersey Abbott	State and Local Level	State and Local Level	
•	State and Local Level	State and Local Level	
New Jersey ECPA	State and Local Level	State and Local Level	
New Jersey ELLI	State and Local Level	State and Local Level	
New Mexico			
New York	Local Level		
North Carolina	State and Local Level	State and Local Level	
North Dakota			
Ohio	State Level	State Level	
Dklahoma	Local Level <sup>33</sup>		
Dregon Pre-K			
Dregon Preschool Promise			
Pennsylvania RTL			State Level <sup>11</sup>
Pennsylvania HSSAP			
Pennsylvania K4 & SBPK			State Level <sup>14</sup>
Pennsylvania PKC			
Rhode Island	State Level	State and Local Level	
South Carolina		State Level (First Steps)	State Level (First Steps) <sup>36</sup>
ennessee		· · · · · · · · · · · · · · · · · · ·	•
exas		Local Level	
/ermont	State and Local Level	State Level	
/irginia			
Vashington	State Level	State and Local Level	
West Virginia	Local Level	Local Level	State Level <sup>32</sup>
Visconsin 4K			
Visconsin HdSt			

STATE

Does state policy require site visits (by staff of the oversight agency or consultants employed by the state) for the collection of information for monitoring purposes, beyond health and safety checks?

Alabama	Yes: More than once a year <sup>38</sup>
Alaska	No
Arizona	Yes: More than once a year <sup>39</sup>
Arkansas	Yes: Annually <sup>30</sup>
California CSPP	Yes: More than every 2 years, less than every 5 years <sup>34</sup>
California TK	Yes: Annually <sup>26</sup>
Colorado	No <sup>35</sup>
Connecticut CDCC	Yes <sup>30</sup>
Connecticut SR	Yes <sup>33</sup>
Connecticut Smart Start	Yes <sup>27</sup>
Delaware	Yes: Annually
District of Columbia	,
	Yes: Annually <sup>25</sup>
Florida	Yes <sup>22</sup>
Georgia	Yes: Annually
Hawaii	Yes: More than once a year <sup>24</sup>
Illinois	No <sup>27</sup>
Iowa Shared Visions	Yes <sup>34</sup>
Iowa SWVPP	Yes <sup>31</sup>
Kansas Preschool Pilot	No <sup>38</sup>
Kansas PA AR	No <sup>36</sup>
Kentucky	Yes: More than every 2 years, less than every 5 years <sup>31</sup>
Louisiana 8(g)	No <sup>23</sup>
Louisiana LA 4	No
Louisiana NSECD	No
Maine	Yes: More than every 2 years, less than every 5 years
Maryland	Yes <sup>32</sup>
Massachusetts UPK	Yes <sup>25</sup>
Massachusetts Chapter 70	No
Michigan	Yes: More than every 2 years, less than every 5 years <sup>36</sup>
Minnesota HdSt	Yes <sup>35</sup>
Minnesota VPK/SRP	No
	110
Mississippi	Vos: Appually
Mississippi	Yes: Annually
Missouri PP	Yes: Varies based on grant year <sup>23</sup>
Missouri PP Missouri Pre-K FF	Yes: Varies based on grant year <sup>23</sup> No
Missouri PP	Yes: Varies based on grant year <sup>23</sup>
Missouri PP Missouri Pre-K FF	Yes: Varies based on grant year <sup>23</sup> No
Missouri PP Missouri Pre-K FF Montana	Yes: Varies based on grant year <sup>23</sup> No Yes: More than once a year
Missouri PP Missouri Pre-K FF Montana Nebraska Nevada	Yes: Varies based on grant year <sup>23</sup> No Yes: More than once a year Yes <sup>25</sup> Yes: Annually
Missouri PP Missouri Pre-K FF Montana Nebraska Nevada New Jersey Abbott	Yes: Varies based on grant year <sup>23</sup> No Yes: More than once a year Yes <sup>25</sup> Yes: Annually Yes: More than every 2 years, less than every 5 years <sup>25</sup>
Missouri PP Missouri Pre-K FF Montana Nebraska Nevada New Jersey Abbott New Jersey ECPA	Yes: Varies based on grant year <sup>23</sup> No Yes: More than once a year Yes <sup>25</sup> Yes: Annually Yes: More than every 2 years, less than every 5 years <sup>25</sup> Yes <sup>25</sup>
Missouri PP Missouri Pre-K FF Montana Nebraska Nevada New Jersey Abbott New Jersey ECPA New Jersey ELLI	Yes: Varies based on grant year <sup>23</sup> No         Yes: More than once a year         Yes <sup>25</sup> Yes: Annually         Yes: More than every 2 years, less than every 5 years <sup>25</sup> Yes <sup>26</sup> Yes <sup>26</sup> Yes <sup>26</sup> Yes <sup>26</sup>
Missouri PP Missouri Pre-K FF Montana Nebraska Nevada New Jersey Abbott New Jersey ECPA New Jersey ELLI New Mexico	Yes: Varies based on grant year <sup>23</sup> No         Yes: More than once a year         Yes <sup>25</sup> Yes: Annually         Yes: More than every 2 years, less than every 5 years <sup>25</sup> Yes <sup>26</sup> Yes <sup>26</sup> Yes <sup>26</sup> Yes <sup>26</sup> Yes: More than once a year
Missouri PP Missouri Pre-K FF Montana Nebraska Nevada New Jersey Abbott New Jersey ECPA New Jersey ELLI	Yes: Varies based on grant year <sup>23</sup> No         Yes: More than once a year         Yes <sup>25</sup> Yes: More than every 2 years, less than every 5 years <sup>25</sup> Yes <sup>26</sup> Yes <sup>26</sup> Yes <sup>26</sup> Yes <sup>27</sup>
Missouri PP Missouri Pre-K FF Montana Nebraska Nevada New Jersey Abbott New Jersey ECPA New Jersey ELLI New Mexico	Yes: Varies based on grant year <sup>23</sup> No         Yes: More than once a year         Yes <sup>25</sup> Yes: Annually         Yes: More than every 2 years, less than every 5 years <sup>25</sup> Yes <sup>26</sup> Yes <sup>26</sup> Yes <sup>26</sup> Yes <sup>26</sup> Yes: More than once a year
Missouri PP Missouri Pre-K FF Montana Nebraska Nevada New Jersey Abbott New Jersey ECPA New Jersey ELLI New Mexico New York	Yes: Varies based on grant year <sup>23</sup> No         Yes: More than once a year         Yes <sup>25</sup> Yes: More than every 2 years, less than every 5 years <sup>25</sup> Yes <sup>26</sup> Yes <sup>26</sup> Yes <sup>26</sup> Yes <sup>27</sup>
Missouri PP Missouri Pre-K FF Montana Nebraska Nevada New Jersey Abbott New Jersey ECPA New Jersey ELLI New Mexico New York North Carolina North Dakota	Yes: Varies based on grant year <sup>23</sup> No         Yes: More than once a year         Yes <sup>25</sup> Yes: Annually         Yes: More than every 2 years, less than every 5 years <sup>25</sup> Yes <sup>26</sup> Yes <sup>26</sup> Yes <sup>26</sup> Yes: More than once a year         Yes <sup>27</sup> Yes: More than once a year <sup>28</sup> No
Missouri PP Missouri Pre-K FF Montana Nebraska Nevada New Jersey Abbott New Jersey ECPA New Jersey ELLI New Mexico New York North Carolina North Dakota Ohio	Yes: Varies based on grant year <sup>23</sup> No         Yes: More than once a year         Yes <sup>25</sup> Yes: Annually         Yes: More than every 2 years, less than every 5 years <sup>25</sup> Yes <sup>26</sup> Yes <sup>26</sup> Yes <sup>27</sup> Yes: More than once a year         Yes <sup>27</sup> Yes: More than once a year <sup>28</sup> No         Yes: Annually
Missouri PP Missouri Pre-K FF Montana Nebraska Nevada New Jersey Abbott New Jersey ECPA New Jersey ELLI New Mexico New York North Carolina North Dakota Ohio Oklahoma	Yes: Varies based on grant year <sup>23</sup> No         Yes: More than once a year         Yes <sup>25</sup> Yes: More than every 2 years, less than every 5 years <sup>25</sup> Yes <sup>26</sup> Yes <sup>26</sup> Yes <sup>26</sup> Yes <sup>27</sup> Yes: More than once a year         Yes <sup>27</sup> Yes: More than once a year <sup>28</sup> No         Yes: Annually
Missouri PP Missouri Pre-K FF Montana Nebraska Nevada New Jersey Abbott New Jersey ECPA New Jersey ELLI New Mexico New York North Carolina North Dakota Ohio Oklahoma Oregon Pre-K	Yes: Varies based on grant year <sup>23</sup> No         Yes: More than once a year         Yes <sup>25</sup> Yes: More than every 2 years, less than every 5 years <sup>25</sup> Yes <sup>26</sup> Yes <sup>26</sup> Yes: More than once a year         Yes <sup>27</sup> Yes: More than once a year <sup>28</sup> No         Yes: Annually         Yes: Annually         Yes: More than once a year         Yes: More than once a year <sup>28</sup> No         Yes: Annually         No         Yes: Every 2 years
Missouri PP Missouri Pre-K FF Montana Nebraska Nevada New Jersey Abbott New Jersey ECPA New Jersey ELLI New Mexico New York North Carolina North Dakota Ohio Oklahoma Oregon Pre-K Oregon Preschool Promise	Yes: Varies based on grant year <sup>23</sup> No         Yes: More than once a year         Yes: Annually         Yes: More than every 2 years, less than every 5 years <sup>25</sup> Yes <sup>26</sup> Yes <sup>26</sup> Yes: More than once a year         Yes <sup>26</sup> Yes: More than once a year         Yes <sup>27</sup> Yes: More than once a year <sup>28</sup> No         Yes: Annually         No         Yes: Annually         Yes: Annually
Missouri PP Missouri Pre-K FF Montana Nebraska Nevada New Jersey Abbott New Jersey ECPA New Jersey ELLI New Mexico New York North Carolina North Dakota Ohio Oklahoma Oregon Pre-K Oregon Preschool Promise Pennsylvania RTL	Yes: Varies based on grant year <sup>23</sup> No         Yes: More than once a year         Yes <sup>25</sup> Yes: More than every 2 years, less than every 5 years <sup>25</sup> Yes <sup>26</sup> Yes <sup>26</sup> Yes <sup>26</sup> Yes <sup>27</sup> Yes: More than once a year         Yes <sup>27</sup> Yes: More than once a year <sup>28</sup> No         Yes: Annually         No         Yes: Annually         No         Yes: Every 2 years         Yes: Annually
Missouri PP         Missouri Pre-K FF         Montana         Nebraska         Nevada         New Jersey Abbott         New Jersey ECPA         New Mexico         New York         North Carolina         North Dakota         Ohio         Oklahoma         Oregon Pre-K         Oregon Preschool Promise         Pennsylvania RTL         Pennsylvania HSSAP	Yes: Varies based on grant year <sup>23</sup> No Yes: More than once a year Yes <sup>25</sup> Yes: Annually Yes: More than every 2 years, less than every 5 years <sup>25</sup> Yes <sup>26</sup> Yes <sup>26</sup> Yes: More than once a year Yes: More than once a year Yes: More than once a year <sup>28</sup> No Yes: Annually No Yes: Every 2 years Yes: Annually No Yes: Annually No Yes: Annually No Yes: Annually
Missouri PP Missouri Pre-K FF Montana Nebraska Nevada New Jersey Abbott New Jersey ECPA New Jersey ELLI New Mexico New York North Carolina North Dakota Ohio Oklahoma Oregon Pre-K Oregon Preschool Promise Pennsylvania RTL	Yes: Varies based on grant year <sup>23</sup> No         Yes: More than once a year         Yes <sup>25</sup> Yes: More than every 2 years, less than every 5 years <sup>25</sup> Yes <sup>26</sup> Yes <sup>26</sup> Yes <sup>26</sup> Yes <sup>27</sup> Yes: More than once a year         Yes <sup>27</sup> Yes: More than once a year <sup>28</sup> No         Yes: Annually         No         Yes: Annually         No         Yes: Every 2 years         Yes: Annually
Missouri PP         Missouri Pre-K FF         Montana         Nebraska         Nevada         New Jersey Abbott         New Jersey ECPA         New Mexico         New York         North Carolina         North Dakota         Ohio         Oklahoma         Oregon Pre-K         Oregon Preschool Promise         Pennsylvania RTL         Pennsylvania HSSAP	Yes: Varies based on grant year <sup>23</sup> No Yes: More than once a year Yes <sup>25</sup> Yes: Annually Yes: More than every 2 years, less than every 5 years <sup>25</sup> Yes <sup>26</sup> Yes <sup>26</sup> Yes: More than once a year Yes: More than once a year Yes: More than once a year <sup>28</sup> No Yes: Annually No Yes: Every 2 years Yes: Annually No Yes: Annually No Yes: Annually No Yes: Annually
Missouri PP Missouri Pre-K FF Montana Nebraska Nevada New Jersey Abbott New Jersey ECPA New Jersey ECPA New Jersey ELLI New Mexico New York North Carolina North Carolina North Dakota Ohio Oklahoma Oregon Pre-K Oregon Pre-K Oregon Preschool Promise Pennsylvania RTL Pennsylvania K4 & SBPK Pennsylvania PKC	Yes: Varies based on grant year <sup>23</sup> No Yes: More than once a year Yes <sup>25</sup> Yes: Annually Yes: More than every 2 years, less than every 5 years <sup>25</sup> Yes <sup>25</sup> Yes <sup>26</sup> Yes: More than once a year Yes: More than once a year Yes: More than once a year <sup>28</sup> No Yes: More than once a year <sup>28</sup> No Yes: Annually No Yes: Every 2 years Yes: Annually No Yes: Annually No Yes: Annually No Yes: Annually No
Missouri PP Missouri PP Mortana Nebraska Nevada New Jersey Abbott New Jersey ECPA New Jersey ECPA New Jersey ELLI New Mexico New York North Carolina North Carolina North Dakota Ohio Oklahoma Oregon Pre-K Oregon Pre-K Oregon Pre-K Oregon Preschool Promise Pennsylvania RTL Pennsylvania HSSAP Pennsylvania K4 & SBPK Pennsylvania PKC Rhode Island	Yes: Varies based on grant year <sup>23</sup> No Yes: More than once a year Yes <sup>25</sup> Yes: Annually Yes: More than every 2 years, less than every 5 years <sup>25</sup> Yes <sup>25</sup> Yes <sup>26</sup> Yes: More than once a year Yes: More than once a year <sup>28</sup> No Yes: More than once a year <sup>28</sup> No Yes: Annually No Yes: Every 2 years Yes: Every 2 years Yes: Annually No Yes: Annually No Yes: Annually No Yes: Annually No Yes: Annually No
Missouri PP Missouri PP Missouri Pre-K FF Montana Nebraska Nevada New Jersey Abbott New Jersey ECPA New Jersey ELLI New Mexico New York North Carolina North Carolina North Dakota Ohio Oklahoma Oregon Pre-K Oregon Pre-K Oregon Preschool Promise Pennsylvania RTL Pennsylvania RTL Pennsylvania K4 & SBPK Pennsylvania PKC Rhode Island South Carolina	Yes: Varies based on grant year <sup>23</sup> No Yes: More than once a year Yes <sup>25</sup> Yes: Annually Yes: More than every 2 years, less than every 5 years <sup>25</sup> Yes <sup>26</sup> Yes <sup>26</sup> Yes: More than once a year Yes: More than once a year <sup>28</sup> No Yes: Annually No Yes: Every 2 years Yes: Annually No Yes: Annually No
Missouri PP         Missouri Pre-K FF         Montana         Nebraska         Nevada         New Jersey Abbott         New Jersey ECPA         New Jersey ELLI         New Mexico         New York         North Carolina         North Dakota         Ohio         Oklahoma         Oregon Pre-K         Oregon Preschool Promise         Pennsylvania RTL         Pennsylvania K4 & SBPK         Pennsylvania PKC         Rhode Island         South Carolina	Yes: Varies based on grant year <sup>23</sup> No Yes: More than once a year Yes <sup>25</sup> Yes: Annually Yes: More than every 2 years, less than every 5 years <sup>25</sup> Yes <sup>26</sup> Yes <sup>26</sup> Yes: More than once a year Yes: More than once a year Yes: More than once a year <sup>28</sup> No Yes: Annually No Yes: Every 2 years Yes: Annually No Yes: Annually No Yes: Annually No Yes: Annually No <sup>15</sup> Yes: Annually Yes: More than once a year Yes: More than once a year Yes: More than once a year
Missouri PP         Missouri Pre-K FF         Montana         Nebraska         Nevada         New Jersey Abbott         New Jersey ECPA         New Jersey ELLI         New Mexico         New York         North Carolina         North Dakota         Ohio         Oklahoma         Oregon Pre-K         Oregon Preschool Promise         Pennsylvania RTL         Pennsylvania K4 & SBPK         Pennsylvania PKC         Rhode Island         South Carolina         Tennessee         Texas	Yes: Varies based on grant year <sup>23</sup> No Yes: More than once a year Yes <sup>25</sup> Yes: Annually Yes: More than every 2 years, less than every 5 years <sup>25</sup> Yes <sup>26</sup> Yes <sup>26</sup> Yes <sup>27</sup> Yes: More than once a year Yes <sup>27</sup> Yes: More than once a year <sup>28</sup> No Yes: Annually No Yes: Every 2 years Yes: Annually No <sup>15</sup> Yes: Annually No <sup>15</sup> Yes: Annually Yes: Annually Yes: Annually Yes: Annually No <sup>15</sup> Yes: Annually Yes: More than once a year Yes: More than once a year Yes: More than once a years <sup>37</sup> No <sup>31</sup> No <sup>21</sup>
Missouri PPMissouri Pre-K FFMontanaNebraskaNevadaNew Jersey AbbottNew Jersey ECPANew Jersey ELLINew MexicoNew YorkNorth CarolinaNorth DakotaOhioOklahomaOregon Pre-KOregon Preschool PromisePennsylvania RTLPennsylvania RTLPennsylvania RKCRhode IslandSouth CarolinaTennesseeTexasVermont	Yes: Varies based on grant year <sup>23</sup> No Yes: More than once a year Yes <sup>25</sup> Yes: Annually Yes: More than every 2 years, less than every 5 years <sup>25</sup> Yes <sup>25</sup> Yes <sup>26</sup> Yes: More than once a year Yes? <sup>27</sup> Yes: More than once a year <sup>28</sup> No Yes: Annually No Yes: Every 2 years Yes: Annually No <sup>15</sup> Yes: Annually No <sup>15</sup> Yes: More than once a year Yes: More than once a year
Missouri PP         Missouri Pre-K FF         Montana         Nebraska         Nevada         New Jersey Abbott         New Jersey ECPA         New Jersey ELLI         New Mexico         New York         North Carolina         North Dakota         Ohio         Oklahoma         Oregon Pre-K         Oregon Preschool Promise         Pennsylvania RTL         Pennsylvania K4 & SBPK         Pennsylvania PKC         Rhode Island         South Carolina         Tennessee         Texas	Yes: Varies based on grant year <sup>23</sup> No Yes: More than once a year Yes <sup>25</sup> Yes: Annually Yes: More than every 2 years, less than every 5 years <sup>25</sup> Yes <sup>26</sup> Yes <sup>26</sup> Yes <sup>27</sup> Yes: More than once a year Yes <sup>27</sup> Yes: More than once a year <sup>28</sup> No Yes: Annually No Yes: Every 2 years Yes: Annually No <sup>15</sup> Yes: Annually No <sup>15</sup> Yes: Annually Yes: Annually Yes: Annually Yes: Annually No <sup>15</sup> Yes: Annually Yes: More than once a year Yes: More than once a year Yes: More than once a years <sup>37</sup> No <sup>31</sup> No <sup>21</sup>
Missouri PPMissouri Pre-K FFMontanaNebraskaNevadaNew Jersey AbbottNew Jersey ECPANew Jersey ELLINew MexicoNew YorkNorth CarolinaNorth DakotaOhioOklahomaOregon Pre-KOregon Preschool PromisePennsylvania RTLPennsylvania RTLPennsylvania RKCRhode IslandSouth CarolinaTennesseeTexasVermont	Yes: Varies based on grant year <sup>23</sup> No Yes: More than once a year Yes <sup>25</sup> Yes: Annually Yes: More than every 2 years, less than every 5 years <sup>25</sup> Yes <sup>25</sup> Yes <sup>26</sup> Yes: More than once a year Yes? <sup>27</sup> Yes: More than once a year <sup>28</sup> No Yes: Annually No Yes: Every 2 years Yes: Annually No <sup>15</sup> Yes: Annually No <sup>15</sup> Yes: More than once a year Yes: More than once a year
Missouri PPMissouri Pre-K FFMontanaNebraskaNevadaNew Jersey AbbottNew Jersey ECPANew Jersey ELLINew MexicoNew YorkNorth CarolinaNorth DakotaOhioOklahomaOregon Pre-KOregon Preschool PromisePennsylvania RTLPennsylvania HSSAPPennsylvania HSSAPPennsylvania FKCRhode IslandSouth CarolinaTennesseeTexasVermontVirginiaWashington	Yes: Varies based on grant year <sup>23</sup> No Yes: More than once a year Yes <sup>25</sup> Yes: Annually Yes: More than every 2 years, less than every 5 years <sup>25</sup> Yes <sup>26</sup> Yes <sup>26</sup> Yes: More than once a year Yes <sup>27</sup> Yes: More than once a year <sup>28</sup> No Yes: Annually No Yes: Annually No Yes: Annually No <sup>15</sup> Yes: Annually No <sup>15</sup> Yes: Annually Yes: Annually Yes: More than once a year Yes: More than every 5 years <sup>37</sup> No <sup>31</sup> No <sup>21</sup> Yes: More than every 2 years, less than every 5 years <sup>30</sup> Yes: More than every 2 years, less than every 5 years <sup>30</sup> Yes: More than every 2 years, less than every 5 years <sup>30</sup> Yes: More than every 2 years, less than every 5 years <sup>30</sup> Yes: More than every 2 years, less than every 5 years <sup>30</sup> Yes: More than every 2 years, less than every 5 years <sup>30</sup>
Missouri PPMissouri Pre-K FFMontanaNebraskaNevadaNew Jersey AbbottNew Jersey ECPANew Jersey ELLINew MexicoNew YorkNorth CarolinaNorth DakotaOhioOklahomaOregon Pre-KOregon Preschool PromisePennsylvania RTLPennsylvania K4 & SBPKPennsylvania K4 & SBPKPennssylvania K4 & SBPKPenneseeTexasVermontVirginiaWashingtonWest Virginia	Yes: Varies based on grant year <sup>23</sup> No Yes: More than once a year Yes <sup>25</sup> Yes: Annually Yes: More than every 2 years, less than every 5 years <sup>25</sup> Yes <sup>20</sup> Yes: More than once a year Yes <sup>20</sup> Yes: More than once a year Yes <sup>27</sup> Yes: More than once a year <sup>28</sup> No Yes: Annually No Yes: Annually No Yes: Annually No <sup>15</sup> Yes: Annually No <sup>15</sup> Yes: Annually No <sup>15</sup> Yes: More than once a year Yes: More than once a year Yes: More than once a year Yes: More than every 5 years <sup>37</sup> No <sup>31</sup> No <sup>21</sup> Yes: More than every 5 years <sup>30</sup> Yes: More than every 2 years, less than every 5 years <sup>30</sup> Yes: More than once a year <sup>33</sup>
Missouri PPMissouri Pre-K FFMontanaNebraskaNevadaNew Jersey AbbottNew Jersey ECPANew Jersey ELLINew MexicoNew YorkNorth CarolinaNorth DakotaOhioOklahomaOregon Pre-KOregon Preschool PromisePennsylvania RTLPennsylvania K4 & SBPKPennsylvania K4 & SBPKPennsylvania K4 & SBPKPenneseeTexasVermontVirginiaWashingtonWest VirginiaWisconsin 4K	Yes: Varies based on grant year <sup>23</sup> No Yes: More than once a year Yes <sup>25</sup> Yes: Annually Yes: More than every 2 years, less than every 5 years <sup>25</sup> Yes <sup>26</sup> Yes: More than once a year Yes? Yes: More than once a year Yes: More than once a year <sup>28</sup> No Yes: Annually No Yes: Every 2 years Yes: Annually No Yes: Annually No <sup>15</sup> Yes: Annually Yes: More than once a year Yes: More than every 2 years, less than every 5 years <sup>37</sup> No <sup>21</sup> Yes: More than every 2 years, less than every 5 years <sup>30</sup> Yes: More than every 2 years, less than every 5 years <sup>30</sup> Yes: More than every 2 years, less than every 5 years <sup>30</sup> Yes: More than every 2 years, less than every 5 years <sup>30</sup> Yes: More than every 2 years, less than every 5 years <sup>30</sup> Yes: More than every 2 years, less than every 5 years <sup>30</sup> Yes: More than every 2 years, less than every 5 years <sup>30</sup> Yes: More than every 2 years, less than every 5 years <sup>30</sup> Yes: More than every 2 years, less than every 5 years <sup>30</sup> Yes: More than every 2 years, less than every 5 years <sup>30</sup> Yes: More than once a year <sup>33</sup> No <sup>32</sup>
Missouri PPMissouri Pre-K FFMontanaNebraskaNevadaNew Jersey AbbottNew Jersey ECPANew Jersey ELLINew MexicoNew YorkNorth CarolinaNorth DakotaOhioOklahomaOregon Pre-KOregon Preschool PromisePennsylvania RTLPennsylvania K4 & SBPKPennsylvania K4 & SBPKPennsylvania FKCRhode IslandSouth CarolinaTexasVermontVirginiaWashingtonWest Virginia	Yes: Varies based on grant year <sup>23</sup> No Yes: More than once a year Yes <sup>25</sup> Yes: Annually Yes: More than every 2 years, less than every 5 years <sup>25</sup> Yes <sup>20</sup> Yes: More than once a year Yes <sup>20</sup> Yes: More than once a year Yes <sup>27</sup> Yes: More than once a year <sup>28</sup> No Yes: Annually No Yes: Annually No Yes: Annually No <sup>15</sup> Yes: Annually No <sup>15</sup> Yes: Annually No <sup>15</sup> Yes: More than once a year Yes: More than once a year Yes: More than once a year Yes: More than every 5 years <sup>37</sup> No <sup>31</sup> No <sup>21</sup> Yes: More than every 5 years <sup>30</sup> Yes: More than every 2 years, less than every 5 years <sup>30</sup> Yes: More than once a year <sup>33</sup>

### APPENDIX A: STATE SURVEY DATA 2018-2019

#### ALABAMA - First Class Pre-K: Alabama's Voluntary Pre-Kindergarten (FCVPK)

<sup>1</sup> The Office of School Readiness is within the Alabama Department of Early Childhood Education (ADECE) under the Governor's Office.

- <sup>2</sup> Other areas of expertise include: Infant and Early Childhood Mental Health, Educational Leadership, Family Engagement, Challenging Behaviors, Developmentally Appropriate Practice, Early Childhood Outdoor Play Inspector (through National Program for Playground Safety), Family and Human Development, School Improvement Planning, Nutrition, Consumer Affairs, Public Administration, Parent Education, Teacher Supervision, Educational Technology, Government Affairs.
- <sup>3</sup> All are required to have a background or training in ECE except those in Accounting and Government Relations.
- <sup>4</sup> Professional learning opportunities include: Conscious Discipline, Conscious Discipline Institute, Developmentally Appropriate Practice, Parent Engagement/ Strengthening Families, Child Assessments, Dual Language Learners, Early Childhood Leadership, Monitors Training, Budgeting and Program Management Training, LETRS Training, CLASS Training, CLASS Observation Training, Teaching Strategies GOLD Assessment Training, Budget Training, CLASS Training, CLASS Training, CLASS Training, CLASS Observation Training, Budget Training, Resilience Training, PITC (Program for Infant/Toddler Care), Program and Classroom Guidelines Annual Training, Creative Curriculum, High Scope, Facing the Challenge Train-the-Trainer, DECA LPM Training, Making the Most of Classroom Interactions TTT, Building Your Bounce TTT, Coaching with Powerful Interactions, Reflective Supervision, Erikson's The Art and Science of Coaching, Alabama Reflective Coaching Model Training, West Ed Early Math Initiative Training, Region Coaching Cluster Training, Alabama Early Childhood Conference (various topics for teachers and directors including DAP, curricula, leadership, budgeting, grant-writing, DLLs), Wisdom Seekers Early Math and Science Initiative Training, Virtual Training Modules - myTeachstone, Read Right from the Start, Talk with Me Baby, Cox Campus, Tiered Coaching in Birth through 3rd Grade.
- <sup>5</sup> The agency engages in ongoing data analysis for continuous program improvement and decision-making.
- <sup>6</sup> First Class Pre-K: Alabama's Voluntary Pre-Kindergarten Program (FCVPK) is a competitive grant program administered by the ADECE that provides funding for preschool education for 4-year-olds. FCVPK is available in all counties throughout the state and provides funding to start new classrooms, support quality improvements in existing classrooms, and provide extra support to classrooms serving low-income populations.
- <sup>7</sup> Funds for FCVPK are distributed by the Alabama Education Trust Fund (ETF) Budget on a competitive basis to programs running full-day, school-year programs. Grantees must provide a 25% match to the award, and sliding-scale fees can be included in the matching funds. There are three levels of grants that can be awarded to pre-K programs: (1) Pre-K Excellence Grants of up to \$45,000 per grant. These are awarded to aid programs in meeting Alabama's quality standards, such as financing teacher salaries and teacher support programs. These grants are intended for use by programs that have other primary sources of funding, and are renewable on a three-year grant cycle. (2) Pre-K Tiered Grants of \$80,100 to \$92,700 per grant. These differ from the Excellence grants as they are intended to be primary sources of funding. These grants are awarded to classrooms serving a certain percentage of children receiving free and reduced-price lunch. These grants are also awarded on a three-year basis. (3) New Classroom or Plus Grants of \$120,000 to \$150,000 per grant. These are one-year grants awarded to new classrooms for the cost of materials, equipment, furnishings, and one full year of the general expenses of operation.
- <sup>8</sup> Alabama's Governor and state legislature have historically given substantial increases for the expansion of FCPK and are committed to incrementally increasing funds to serve all families who choose for their children to participate in Pre-K. Every slot provided through Preschool Development Funds was sustained with state funds in subsequent years.
- <sup>9</sup> These 675 children came to pre-K with an IEP in place upon enrollment. An additional 820 children were identified and had an IEP developed during the 2018-2019 school year while enrolled in pre-K. This breakdown is based on actual enrollment from Fall 2018 while total enrollment reflects funded slots.
- <sup>10</sup> This breakdown is based on actual enrollment from Fall 2018 while total enrollment reflects funded slots.
- <sup>11</sup> The FCVPK program is designed to provide a full day (6.5 hours) of developmentally appropriate instruction and support for 4-year-old children, 5 days per week, for a recommended 180 days per year. Each program is funded for 187 days to include 7 days of professional development for staff. Services beyond 6.5 hours per day are locally determined and not required or provided by the Office of School Readiness (OSR). These services for pre-K children may be provided at the parent's expense. Income-eligible families may receive services through the Department of Human Resources, Childcare Management Agency office or the Department of Family and Children's Services subsidized childcare program.
- <sup>12</sup> Children must be 4 years of age on or before September 1 and a resident of the state of Alabama, based on acceptable documentation, such as birth certificates, passports, official documents, or official documents from other countries. Children who are 5 years of age and are eligible for kindergarten may not enroll in FCVPK. Other locally determined school system boundaries may be applicable.
- <sup>13</sup> Depending on the grant type, programs may charge fees. For those receiving Excellence Awards, programs may charge parents the normal cost of child care that is common in the local community. For Tiered and Plus Awards, fees may be charged, but must not exceed the amounts outlined below. Parent fees are not required in the FCVPK program. No child may be refused access to FCVPK based on inability to pay. If a child is designated as being served by Title I, Title III, migrant or homeless, they may not be charged fees. Fee scale is as follows: 0-200% FPL: parent fees not to exceed \$40/month; 201-300% FPL: parent fees not to exceed \$100/month; 301-400% FPL: parent fees not to exceed \$300/month.
- <sup>14</sup> With the exception of Head Start classrooms, all classrooms have a 1:9 staff-to-child ratio with a maximum enrollment of 18 students. In Head Start programs, classrooms are allowed to have a 1:10 staff-to-child ratio with maximum of 20 students.
- <sup>15</sup> Classrooms must provide at least one mealtime per day. Additional snacks and/or meals are optional, but suggested. School meals are healthy meals that are required to meet the Dietary Guidelines for Americans.
- <sup>16</sup> Screenings are to be provided by a medical professional on site at no cost. The Office of School Readiness has partnered with The Alabama Partnership for Children to offer 2-1-1 Help Me Grow referrals to parents, as needed. Physical screenings must be conducted by a medical professional such as a nurse, nurse practitioner or physician's assistant. They must include information regarding height, weight, body mass index and blood pressure.
- <sup>17</sup> Parent/Family participation in the FCPK program is required. Families are responsible for completing at least 12 participation hours each school year. Examples of ways families participate include attending the family orientation, completion of the ASQ-3 screener, attending field trips, volunteering in the classroom, attending parent conferences, attending enrichment/parent education meetings, participating in IEP meetings, and completing take-home activities. For take-home activities, teachers must specify the amount of time a parent will earn when working with their child on the project at home.
- <sup>18</sup> Each FCVPK program develops an individualized transition plan and FCVPK monitors verify its implementation. During the 2018-2019 school year, representatives from FCVPK, Head Start and ALSDE decided to revise the document: From Many Paths to School: Alabama's Plan to Facilitate Transitions in Early Childhood Settings. A national Technical Assistant was hired to conduct a literature review, focus groups and a draft of the new document. Over 100 participant participated in the revisions. The final document will be released February 2020. Additionally, the Alabama Integrated Approach to Early Learning: Pre-K through 3rd Grade Early Learning Continuum (P-3) aligns instructional practices, assessment, and leadership within P-3. The P-3 program is developing and implementing a strong teaching and learning continuum unique to the needs and expectations of Alabama children and families as they transition from pre-K to elementary school.
- <sup>19</sup> All nonpublic school programs are encouraged to participate in the food subsidy program. Teachers make referrals to 2-1-1 Connects Alabama/Help Me Grow Alabama. The Help Me Grow Alabama care coordinator works to connect the family to local resources such as a home visiting program, behavioral counseling, special education evaluation services, etc.
- <sup>20</sup> There are several supports in place for DLLs. All FCVPK classrooms are required to complete a Home Language Survey. If the survey reveals the child is a DLL, additional objectives can be assigned in the state assessment tool, Teaching Strategies GOLD. FCVPK has also partnered with the University of Alabama in Birmingham (UAB) to improve preschoolers' acquisition of language through coaching teachers and PD through Project IMPACT-PD, which offers DLL language and literacy support to teachers who choose to participate. Additionally, FCVPK staff members are required to do a book study on DLLs as part of their PD plan to better support teachers who have DLL children in their classrooms.
- <sup>21</sup> Additional gross motor opportunities occur daily during required music and movement activities that are in addition to the 1 hour required daily physical activity/outdoor time.
- <sup>22</sup> Transportation is a local decision; however, programs may apply for additional funding to provide safety harnesses for young children to be installed in buses to transport children.
- <sup>23</sup> The revision is in the last stages of completion and peer review, with plans to release by Spring 2020. The Standards are being revised and re-designed to continue to support the state's many early learning programs: child care, home visiting, Head Start, FCVPK, special education, as well as its early childhood students in high school, career technical schools or higher education programs. They are designed to align practices across these setting, thereby promoting collaboration and consistency.

- <sup>24</sup> The Alabama Developmental Standards for Preschool Children are grouped around nine areas of development. Goals and standards in the nine areas align with kindergarten standards found in the subject area Courses of Study developed by the State Department of Education and with the 2011 Head Start Child Development and Early Learning Framework.
- <sup>25</sup> Each classroom is assigned a coach who works directly with teachers on best practices and self-reflection, including incorporation of the developmental standards into daily planning and reviewing assessment practices. The standards are vertically aligned with Alabama's College and Career Readiness Standards as well as horizontally aligned with Teaching Strategies GOLD.
- <sup>26</sup> Teaching Strategies GOLD is the required state assessment tool as well as the Ages and Stages Developmental questionnaire and the Peabody Picture Vocabulary Test (PPVT).
- <sup>27</sup> Classrooms implement the Alabama First Class Pre-K (FCVPK) Framework, which consists of the Alabama Developmental Standards for Preschool Children, First Class Pre-K Program Guidelines, First Class Pre-K Classroom Guidelines, the ASQ-3 Developmental Screener and the Teaching Strategies GOLD Assessment. DECE does review curricula to provide guidance on which curricula are most aligned to the Alabama FCVPK Framework and Alabama Developmental Standards for Pre-K. Region Directors and coaches must approve all curriculum decisions and purchases. Implementation of curriculum is embedded into the Alabama Reflective Coaching (ARC) model that includes effective teaching practices, curriculum content based on early learning standards, and professional development. Classroom guidance and support is provided by First Class Coaches. Monthly leadership training is provided for region directors. It is important to note that First Class Pre-K teachers and administrators work closely with coaches and/or program monitors to choose a curriculum that will help a teacher be successful.
- <sup>28</sup> Pre-K teachers are required to have a Bachelor's degree in early childhood or child development, at minimum, regardless of the delivery system. All lead teachers must have 18 hours of coursework in early childhood or child development, at minimum. A new certificate was implemented during the 2016-2017 school year resulting in a Class B Pre-K Certificate (Birth to age 4). To qualify, the candidate must have a Bachelor's degree from a senior institution and pass the Praxis II 5531, Pre-K Education. In addition, the program must be accredited by NAEYC or submitted for review and approved by the Alabama State Department of Education (ALSDE). The certificate is valid for 5 years and is renewable.
- <sup>29</sup> Pre-service training for Lead and Assistant (auxiliary) Teacher includes, but is not limited to, New Teacher Training (DAP), Teaching Strategies GOLD (TSG) Assessment training (2-hour Introductory Module, 10-hour GOLD Objectives and Dimensions Modules including English Language Acquisition, TSG Inter-Rater Reliability, 2-day Faceto-face GOLD Assessment training), DHR Mandatory Reporter training, CLASS training, and Strengthening Families training.
- <sup>30</sup> All public schools and programs licensed by DHR are required to provide Universal Precautions training, Bullying Prevention, and Mandatory Reporters Training to all staff. Teachers in licensed childcare programs also receive training on (1) child development; (2) health, safety and universal precautions; (3) quality child care and licensing; (4) the child care professional and the family; (5) language development; (6) positive discipline and guidance. Health and safety training is provided through public schools and is also mandatory for licensed child care sites. In addition, during the first coaching visit, coaches provide PD on health and safety.
- <sup>31</sup> Individual PD plans are required of lead and assistant teachers. FCVPK uses a tiered model of coaching so the teacher is continuously setting goals and self-reflecting throughout the year. The majority of teachers are visited at least once per month. This requirement is written into the Alabama Reflective Coaching (ARC) model, which is used for all pre-K teachers.
- <sup>32</sup> Policies are in place that require salary parity for non-public lead teachers. Salary supplement is provided for Master's degree level teachers.
- <sup>33</sup> Additionally, PDG B-5 funds were used to support high quality early childhood education across the board, including direct and indirect activities to improve teaching quality in FCVPK (e.g., conferences, training, coaching, etc.).
- <sup>34</sup> The level of funding is dependent on the need of the classroom (i.e., Head Start doesn't need as much as new classrooms). Funds are distributed in three different payments over the course of the school year based on program compliance. Sometimes funds are withheld from a program to ensure compliance, but this is rare (e.g., an assistant teacher who has not submitted their credentials or a teacher without the proper certification, etc.).
- <sup>35</sup> The data collected from CLASS observations is used for a variety of purposes, including PD, monitoring and evaluation, and research. In addition, the DECA-P Reflective Checklist on Environment is completed by a coach for each classroom as a pre- and post-assessment.
- <sup>36</sup> ADECE staff do this through double coding. Double coding allows two observers to watch interactions in a classroom together, code individually and then review to ensure they are reliably scoring within one point of each other in each dimension observed, and to have in-depth conversations about the evidence that supports effective teacher-child interactions.
- <sup>37</sup> CLASS is used to coach teachers on individual PD needs. The coach facilitates goal setting with the teacher. The scores are used at the state level to determine PD needs and coaching priorities. It is used a formal and informal tool to support teacher goal setting. CLASS is also used in the P-3 classrooms to create continuity.
- <sup>38</sup> Classrooms are visited by department staff, Regional Directors, monitors and coaches. Programs are monitored on a tiered approach based on level of support needed. Programs receive a minimum of 1 or more visits depending on the level of need. Monitoring and data collection reports are completed every 2 months on all sites. Desk monitoring is used when programs have shown consistent implementation of classroom and program guidelines. Classrooms receive a site visit by a representative of the department at least 6 times a year (only refined classrooms). However, on average each classroom receives 12 visits a year.

### ALASKA - Alaska Pre-Elementary Programs

- <sup>1</sup> DEED provides funding to Head Start programs but has no administrative authority over their programs.
- <sup>2</sup> Professional learning opportunities include attendance at national and state conferences.
- <sup>3</sup> The highest ranking officer with direct oversight reports to a member of the state agency's cabinet, the Education Commissioner.
- <sup>4</sup> The state provides funding to the non-profit agency that hosts the Quality Rating Improvement System (QRIS) for early childhood. This agency also provides coaching and other PD trainings.
- <sup>5</sup> Two districts did not report age breakdown.
- <sup>6</sup> Districts may use funds to support teachers in Head Start classrooms or to support Head Start partnerships. Each district approaches this partnership in a unique way.
- <sup>7</sup> The state does not have a minimum hour per day requirement. Hours per day and operating schedule are locally designed to fit district needs. Not all areas of Alaska can support a minimum hour requirement. For example, some programs offer an opportunity for 4-year-olds to participate in kindergarten during specified times of the day. Programs may partner with child care or other services to provide wraparound care, but, by state definition, state-funded pre-K cannot operate for longer than five hours a day.
- <sup>8</sup> Exceptions to age requirements may be made for children with IEPs. If parents and members of the IEP team determine that Pre-K is the least restrictive environment for the child, the child could receive services through pre-K even if he or she did not meet the age requirements.
- Preschool programs are not required to perform screenings. However, it is a recommended practice.
- <sup>10</sup> Districts are subject to federal Child Find requirements. With parental consent, students may be screened and if warranted, referred for special education eligibility determination. If determined eligible, students will be offered an Individualized Education Program that provides FAPE. Services received from an outside service provider do not negate the district responsibility to offer an IEP.
- <sup>11</sup> All programs follow state Pre-elementary statute and regulations. School districts partnering with Head Start programs must follow federal Head Start requirements. Support services include parenting support or training, health services for children, and nutrition information.
- <sup>12</sup> Targeted to be completed in early 2020.
- <sup>13</sup> The Alaska Department of Education works collaboratively to provide training on assessment for district leaders. The state funds protocols and digital data collection for Teaching Strategies for all preschool programs. This assessment is aligned with the state ELDS.
- <sup>14</sup> The state has provided additional funding support for Head Start and pre-elementary grantees when looking for curriculum resources materials.
- <sup>15</sup> All public school lead teachers are required to have a Bachelor's degree or higher. Non-special education lead teachers are encouraged to have training in Early Childhood Education, but it is not required. Special education teachers must have at least 6 semester credits of early childhood special education. Head Start Lead Teachers must follow Federal Head Start Requirements, which are not regulated by the State of Alaska. Information can be found here: https://eclkc.ohs.acf.hhs.gov/ publication/education-requirements-center-based-preschool-teachers

- <sup>16</sup> Each school district shall ensure that a paraprofessional employed by the district in a public school has earned a secondary school diploma or its recognized equivalent. Each district shall ensure that a paraprofessional has met at least one of the following requirements: (1) completed at least two years, or 48 semester hours or equivalent, of study at a regionally accredited institution of higher education; (2) obtained an associate's or higher degree at a regionally accredited institution of higher education; or (3) achieved either score of at least 459 on the ParaPro Assessment, published by the Educational Testing Service or the following minimum scores on the Higher Education Learning Profile, published by Educational Resources Incorporated: (i) essential math, 54 percent; (ii) reading comprehension, 41 percent; and (iii) written expression, 55 percent. (http://www.akleg.gov/basis/aac.asp#4.04.220) Head Start Lead and Assistant Teachers must follow Federal Head Start Requirements, which are not regulated by the State of Alaska. Additional information can be found here: https://eclkc.ohs.acf.hhs.gov/publication/education-requirements-center-based-preschool-assistant-teachers
- <sup>17</sup> Coaching and mentoring services are being piloted to some lead and assistant teachers on a voluntary basis. Alaska uses the My Teaching Partner Coaching System and is looking to expand using Early Ed U.
- <sup>18</sup> Head Start employed 138 teachers.
- <sup>19</sup> Alaska's 2018-2019 preschool spending was estimated based on the prior year's spending and a reported increase in funding approved by the state legislature.
- <sup>20</sup> There is a competitive grant application process.
- <sup>21</sup> Teachers are observed through their districts and the local unions determine how frequently observations are done. Some districts have locally designed instruments. Programs can choose which instrument(s) to use but the CLASS, ERS/ECERS, Danielson, and/or Marzano are encouraged.
- <sup>22</sup> LEA administration and teacher(s) decide how the CLASS information is used.

### **ARIZONA** - Quality First Scholarships

- <sup>1</sup> The programmatic staff have opportunities to attend conferences, both local and national, with a focus on early childhood, such as Zero to Three, NAEYC PDI, and local department of education conferences.
- <sup>2</sup> First Things First provides both financial and programmatic oversight for the Quality First Scholarships. The Chief Financial Officer provides the financial oversight and reports directly to the CEO of the state agency. The Senior Director for Early Leaning is responsible for the programmatic oversight, including policy development and reports to the Chief Program Officer who directly reports to the CEO of the state agency.
- <sup>3</sup> First Things First contracts with a local organization to administer Quality First Scholarships. That contractor has a total of 13.34 FTE staff supporting the administration of Quality First Scholarships (contracting with ECE providers, overseeing reporting of usage by ECE programs, making reimbursement payments, and fiscal monitoring of eligibility determination and reporting). First Things First also contracts with a local organization to administer the Quality First Assessment. The contractor conducts classroom observations using the Environment Rating Scales and Classroom Assessment Scoring System with reliable assessors. Scores are used in the calculation of a Quality First star rating. First Things First also contracts with a local organization to administer Quality First Coaching and Incentives. Quality First Coaches provide support to programs to improve implementation of best practices in classroom and program operations. Through this contractor, ECE programs are able to access financial incentives to remove barriers to achieving quality (as defined by a 3-, 4-, or 5-star Quality First Rating).
- <sup>4</sup> Review of usage data informs policy development and programmatic implementation. Regular review of usage data allows financial staff to re-allocate Quality First Scholarships that are not being used by ECE programs so that as many children as possible have access to quality ECE services. It is also reviewed to understand the ages of children served, the FPL of children receiving scholarships, and the average length of time a child receives a scholarship.
- <sup>5</sup> First Things First was designed to meet the diverse needs of Arizona communities. Decisions about which early childhood strategies will be funded, such as Quality First Scholarships, are made by 28 regional partnership councils composed of community volunteers. For more information about the Regional Partnership Councils, see: https://www.firstthingsfirst.org/governance/ftf-regions/
- <sup>6</sup> There were 237 infants and toddlers and 169 3-, 4-, and 5-year-olds who received Quality First Scholarships in home based settings in 2018-2019. In total, there were 2,716 infants and toddlers who received Quality First Scholarships in 2018-2019.
- <sup>7</sup> PDG funded preschool enrollment outside of Quality First Scholarships. A total of 2,540 seats were funded with PDG only; 284 were funded with PDG and Head Start; and 250 were funded with PDG and other funds.
- <sup>8</sup> There were three 3-, 4-, and 5-year-olds with an IEP who received Quality First Scholarships in home based settings during 2018-2019.
- <sup>9</sup> Head Start programs are able to participate in Quality First Scholarships to extend part-day slots to full-day or increase the number of slots in their program above and beyond the federally funded ones. It is also possible that children enrolled part-time in Head Start may also have a part-time Quality First scholarship at another program but these data are not currently collected.
- <sup>10</sup> There were 3,079 three- to five-year-olds who received a Quality First Scholarship at a private center-based setting; 2,246 children at a public center-based setting, 100 children at neither public nor private center-based settings; and 169 children served at home-based settings. This number does not add up to the total enrollment of 5,410 due to children changing from one setting to another and being counted more than once. This number does not include infants and toddlers.
- <sup>11</sup> The operating schedule is based on minimum hours requirements: full time (1,120 hours annually and 93 hours per month) and part time (400 hours annually and 34 hours per month). These hours could be over the course of a 9-, 10-, 11-, or 12-month calendar. For 2018-2019, there were 3,355 three- to five-year-olds who received a full time Quality First Scholarships and 2,236 three- to five-year-olds who received a part time Quality First Scholarship. This number does not add up to the total enrollment of 5,410 because children changed from full time to part time (or vice versa) during the year and were counted twice.
- <sup>12</sup> The program is based on minimum monthly and annual hours, not daily hours. The state does not dictate the annual operating schedule, but programs must operate a minimum of 400 instructional hours annually (9-, 10-, 11-, or 12-months), 34 hours per month, and 8 days per month to receive reimbursement for a part time Quality First Scholarship. This assumes a minimum of 2 days per week. To receive reimbursement for a full time Quality First Scholarship, children must be enrolled for a minimum of 93 hours per month.
- <sup>13</sup> Eligibility to participate in Quality First Scholarships includes age requirements and income requirements. Age requirements only include children birth through five years of age, not eligible for kindergarten. Family income eligibility only include families earning 200% of Federal Poverty Level (FPL) or below.
- <sup>14</sup> Some early care and education programs participating in Quality First Scholarships charge a co-payment to the family in addition to the reimbursement that the state provides, but this is a decision made by the early care and education program the child attends. It is recommended that providers do not charge a co-payment if the Quality First Scholarship reimbursement covers the program's tuition.
- <sup>15</sup> Eligibility is re-determined each state fiscal year based on the child's age and the family's income. Once deemed eligible, children remain eligible for the entire state fiscal year. Children who are deemed ineligible at the start of a new state fiscal year are dis-enrolled from the program.
- <sup>16</sup> Group size and teacher-child ratio are based on the age of the youngest child in attendance. Ratios and group sizes are assessed every other year in all classrooms during the Quality First rating process.
- <sup>17</sup> State child care licensing regulations require the following: children enrolled two to four hours receive one or more snacks; children enrolled four to eight hours receive one or more snacks and a meal; children enrolled nine or more hours receive two snacks and a meal.
- <sup>18</sup> Programs participating in Quality First and Quality First Scholarships must have a written procedure for both screening and referring children for additional services as part of their Quality First rating. Programs may provide screening themselves or refer families to receive screening from other organizations.
- <sup>19</sup> As part of the Quality First Rating (required for participation in Quality First Scholarships), programs are assessed every 24 to 27 months on kindergarten transition activities, involvement of parents in ongoing progress monitoring, parent conferences and/or home visits, and their screening/referral policy.
- <sup>20</sup> Early care and education programs participating in Quality First Scholarships are required to obtain family input in the ongoing progress monitoring (formative assessment) of enrolled children. In addition, programs are required to offer all families at least one parent teacher conference per year and receive points toward a quality star rating for offering more than one parent teacher conference per year. Lastly, programs are required to share written information with families about the curriculum that is being used.
- <sup>21</sup> The Arizona Program Guidelines for High Quality Early Education Birth through Kindergarten specify the following about transitions: "There is a written plan which specifies the timelines and activities for transitions into the program, within the program, and exiting the program which may include the following: meetings to help

prepare families and set expectations are held with family appropriate transition and teacher/provider, visits to new programs (kindergarten, new classroom, new provider), home visits, etc." This transition plan is inclusive of transition to kindergarten, but also includes transitions into the program and within the program. As part of the program assessment to determine a Quality First Star Rating, each program is required to submit their transition plan in alignment with the above guideline.

- <sup>22</sup> Programs are required to have a minimum of 1 hour of outdoor time each day in a full day program. In a part day program, the required outdoor time is based on the total number of hours of operation (i.e. in a 4-hour day, 30 minutes would be required daily). Additionally, Quality First requires all programs to participate in the state's EMPOWER program (https://azdhs.gov/prevention/nutrition-physical-activity/empower/index.php#standards-resources-home) which also requires 1 hour of outdoor time each day in a full day program.
- <sup>23</sup> Transportation services are allowed and must follow the state regulations required by state licensing, Tribal authority, or Military authority (state child care licensing rules can be found here: https://www.azdhs.gov/licensing/childcare-facilities/index.php#rules-regulations; rules for licensed child care group homes is detailed in R9-3-408 C F; rules for licensed child care centers is detailed in R9-5-517).
- <sup>24</sup> All programs participating in the state preschool program receive on-site coaching that can support the implementation of the ELDS. In addition, the Arizona Department of Education offers an introduction to the standards training as well as in depth training on each of the sections of the standards.
- <sup>25</sup> The Arizona Department of Education has identified Teaching Strategies GOLD (TSG) as the state approved child assessment. To participate in Quality First Scholarships, an early care and education program is not required to use TSG, but rather any assessment that is aligned to the ELDS and the Infant Toddler Developmental Guidelines.
- <sup>26</sup> The Arizona Department of Education provides on-line resources to support programs in selecting a curriculum (see: http://www.azed.gov/ece/preschool/). Early Care and Education programs participating in Quality First Scholarships are assessed every 24 to 27 months on the alignment of their curriculum with the Arizona Early Learning Standards and Infant Toddler Developmental Guidelines. The curriculum assessment also includes a requirement to include curriculum learning objectives for children, and any modifications to the curriculum made for individual children if there are children enrolled with special needs in the classroom. In addition, programs receive on-site technical assistance on a monthly basis that can include support in curriculum implementation.
- <sup>27</sup> The minimum requirement is that 25% of lead teachers and administrators have at least 12 college credit hours in early childhood or related fields or a Certificate of Completion in ECE or CD, or a CDA. However, all programs must have a minimum star rating based on the Quality First assessment to participate in Quality First Scholarships.
- <sup>28</sup> Fifty percent of Quality First Scholarships assistant teachers must have a minimum of six months of experience working in an early care and education program. However, all programs must have a minimum star rating to participate in the state-funded preschool. The Arizona Department of Health Services, Bureau of Child Care Licensing includes training requirements that all programs are responsible to meet.
- <sup>29</sup> Quality First Scholarships requirements for ongoing PD are aligned with the State Licensing standards.
- <sup>30</sup> All programs participating in Quality First Scholarships that also have a contract with the Arizona Department of Economic Security to accept child care subsidy must meet the health and safety requirements identified in the CCDBG re-authorization of 2014.
- <sup>31</sup> Monthly coaching is provided to all early care and education programs participating in Quality First Scholarships. The coaching can be used to support teachers, assistant teachers, and administrators, and includes the review of assessment reports. While the coaching is required, the audience (teacher, assistant teacher, administrator) receiving the coaching is not dictated by the state.
- <sup>32</sup> Formal education is unknown for 1,746 (80%) teachers. Other indicates 109 teachers (5%) with an Arizona State Teaching Certification; 2 teachers (.09%) with AMI/AMS Montessori Credentials, and; 39 teachers (1.79%) with a Certificate of Completion in ECE from a Community College.
- <sup>33</sup> In addition to the funding that supports children 3 to 5 years of age in center-based settings, \$723,004 was spent to support Quality First Scholarships in home based settings. This program also provide service to infants and toddlers at a total budget of \$18,277,146 for both center- and home-based Quality First Scholarships. A total of \$40,713,079 was expended in 2018-2019.
- <sup>34</sup> Reimbursement rates were informed by a cost of quality study completed in 2010. A cost of quality study is currently being planned and is anticipated to inform any revisions to reimbursement rates in the future. Center-based programs: 0 2 years of age: Full Time, 12 Month Rate (minimum 1,120 hours) \$11,300, Full Time Monthly Rate (minimum 93 hours) \$942; 3 5 Years of age: Full Time, 12 Month Rate (minimum 1,120 hours) \$7,300, Full Time Monthly Rate (minimum 93 hours) \$608; Home-based program: 0 2 years of age: Full Time, 12 Month Rate (minimum 1,120 hours) \$7,600, Full Time Monthly Rate (minimum 93 hours) \$633; 3 5 Years of age: Full Time, 12 Month Rate (minimum 93 hours) \$600; Hours \$7,500, Full Time Monthly Rate (minimum 93 hours) \$633; 3 5 Years of age: Full Time, 12 Month Rate (minimum 93 hours): \$517. The instructional hours requirements and program eligibility were determined with 5 key principles in mind; quality services are required; evidence base regarding dosage as well as state dosage guidance; maintaining options for families; objectivity in a mixed service delivery, and; efficiency of administration.
- <sup>35</sup> Faith-based programs have Quality First Scholarships that families can transfer to any program that they would like, while Quality First Scholarships at non-faith-based programs are not transferable.
- <sup>36</sup> Child Assessment tools must be aligned with the Arizona Early Learning Standards and Infant Toddler Developmental Guidelines. There is no specific tool required.
- <sup>37</sup> All programs are assessed on Staff Qualifications, Administrative Practices (Ratios/Groups Sizes and Retention), and Curriculum/Child Assessment using the Quality First Points Scale, developed by First Things First. All programs participating in Quality First Scholarships must also participate in Quality First, Arizona's Quality Improvement and Rating System. Each program receives a program assessment every 24 to 27 months that includes assessments in one-third of the total number of classrooms randomly selected at the site using the ERS (ITERS, ECERS, FCCERS), the CLASS (Toddler, Pre-K), and the Quality First Points Scale that includes reviewing curriculum, child assessment, ratios and group sizes, staff qualifications, staff turnover, policies for kindergarten transition, and screening/referral. The assessments are used to determine if the program is eligible to participate in the state-funded preschool program, Quality First Scholarships, and to support the program in improving or maintaining quality.
- <sup>38</sup> The state contracts with an organization to conduct all the assessments in Quality First. The state requires that all assessors must meet the reliability as identified by the tool. In addition, ongoing reliability checks are required every 10th assessment an assessor conducts. The ongoing reliability checks must be conducted in tandem with an assessor supervisor or assessor trainer to ensure ongoing reliability in use of the tool. Assessors that fall below the reliability as required by the tool cannot conduct assessments.
- <sup>39</sup> Quality First Coaches visit the sites monthly.

### ARKANSAS - Arkansas Better Chance (ABC)/Arkansas Better Chance for School Success (ABCSS)

- <sup>1</sup> State funding is provided through the Arkansas Division of Elementary and Secondary Education (DESE). DESE has an agreement with the Division of Child Care and Early Childhood Education (DCCECE) to have the administrative oversight of the ABC Program to ensure compliance with the state law and regulations. The State Board of Education must be informed of and/or approve grant awards, program standards/regulations and the impact of these services as they relate to school readiness.
- <sup>2</sup> This position not included in overall count of FTEs.
- <sup>3</sup> Professional learning opportunities include: State Child Development and Early Childhood Standards (CDEL), preschool curricula, social/emotional, child observation, child assessment, classroom assessment, trauma informed care, family and community, finance/budgets, health-safety-nutrition, program management, leadership, etc.
- <sup>4</sup> All 238 school districts have access to the Arkansas state funded preschool program.
- <sup>5</sup> School districts classified as being low performing, appearing on the Needs Improvement Priority School list, or where more than 75% of fourth graders score below proficient on benchmark exams, are required to work with the Arkansas Department of Education (ADE) and the local community to establish, promote, and assist in the development of an ABC pre-K program. Awarded funding goes to either the school district or a community provider in the identified locations.
- <sup>6</sup> All 39 five-year-old children are enrolled only through a waiver process, which may be due to a disability, a development delay, or are from foster care and need more time to prepare for Kindergarten. The enrollment total does not include children who received ABC home-visiting services only during the 2018-2019 program year. Children who are dually served in center-based care and home visiting are included in the enrollment total.
- <sup>7</sup> The 1,368 new seats/PDG Expansion slots are not a part of the ABC funding, but these children may be served in ABC classrooms and/or facility alongside children funded by ABC. The high-quality requirements for the PDG children meet or exceed the ABC quality standards.
- <sup>8</sup> All children enrolled in an ABC program receive an annual developmental screening to identify individual developmental delays and/or educational deficiencies. Children so identified are referred for special education services through either the regional Education Service Cooperative or the local school district. The team of parents,

preschool staff, and special education professionals collaboratively develop plans and design the individualized early intervention service components for eligible students.

- ? The number of children dually enrolled in the state preschool and Head Start is unknown. Some Early Head Start and Head Start programs are ABC grantees.
- <sup>10</sup> All state-funded preschool services are expected to operate for a minimum of seven hours per day. All children receive a minimum of seven hours per day for a total of 178 days per year. This is considered the regular school day and not an extended day in Arkansas. The local ABC program operating schedule typically reflects the annual operating schedule of the local school district.
- <sup>11</sup> The \$10 Million (Arkansas Better Chance) uses other individual child or family characteristics to determine eligibility and can serve children beginning at birth. Children eligible to participate in an ABC program shall have at least one of the following characteristics: family with gross income not exceeding 200 percent FPL; a parent without a high school diploma or GED; low birth weight (below 5 pounds, 9 ounces); parent who was under 18 years of age at birth of child; immediate family member with a history of substance abuse; a demonstrable developmental delay identified through screening; eligible for services under IDEA; income-eligible for Title 1 programs; limited English proficiency; a parent who has a history of abuse or neglect, or who is a victim of abuse or neglect; meets the state homeless criteria; is in foster care; or has an incarcerated parent. The \$104 Million (Arkansas Better Chance for School Success) uses income eligibility and targets children ages 3 and 4 years old or those children who are not eligible for kindergarten without an approved waiver. To be eligible to participate in the ABCSS program, the family must have a gross income not exceeding 200 percent FPL and the child must be age-eligible. A sliding fee scale applies to families with incomes between 200 and 250 percent FPL.
- <sup>12</sup> The maximum class size for each age group of ABC children cannot exceed the classroom's licensing capacity at any time.
- <sup>13</sup> The age appropriate health/well child screenings include the Early Periodic Screening, Diagnosis, and Treatment (EPSDT) screening and a hearing and vision test. The complete health/well child screenings should be completed every two years while the child is in the ABC program.
- <sup>14</sup> Each ABC program is required to create and implement a local Parent Involvement Plan including providing two parent-teacher conferences, an open door policy, and opportunities for parents to have input. Each ABC program is also required to create and implement a local Transition Plan to Kindergarten.
- <sup>15</sup> The state does not have policies that regulate services for preschool DLLs. The state does support DLL students as seen in the provision of translated materials for parents, enrollment applications, learning standards, etc. Local programs make decisions about translation into languages according to the needs of the local population to accommodate families. Bilingual instruction is permitted in child's home language; dual language immersion programs are permitted; children are permitted to be pulled out for English language instruction; recruitment, enrollment, and outreach information is provided to families in their home language; a home language survey is sent home at the beginning of the school year; information about enrolled children's program and performance must be presented to families in their home languages; professional development and/or cultural awareness.
- <sup>16</sup> An ABC program must follow all state Minimum Licensing Requirements for Child Care Centers: there shall be a total of 30 minutes per day of moderate to vigorous physical activity and there shall be a total of one hour of outdoor play per day in suitable weather.
- <sup>17</sup> An ABC program selecting to provide transportation services for children must follow all the state minimum licensing requirements as specified in the Minimum Licensing Requirements for Child Care Centers.
- <sup>18</sup> The Arkansas ELDS also covers: Emergent Literacy, Mathematical Thinking, Science and Technology, Social Studies, and Creativity and Aesthetics. They are also linked to the kindergarten entry assessment (KEA).
- <sup>19</sup> The state strongly supports the ELDS and has approved these standards via the Early Childhood Commission, which is an advisory group. Funding is provided to contractors to disseminate training statewide to early childhood providers.
- <sup>20</sup> ABC programs are required to only use the Work Sampling Assessment by Pearson for every child enrolled. The ABC teaching staff continuously assess children's progress by monitoring their skills, knowledge, behavior, and accomplishments. Teachers evaluate a child's progress in each of the WSS domains three times during the year - in the fall, winter, and spring. WSS is curriculum neutral and has been aligned with the Arkansas ELDS. Additionally, the state has an approved list of developmental screening instruments that programs use to conduct a routine annual developmental screening on each child to identify developmental delays and/or educational deficiencies.
- <sup>21</sup> ABC funding provided to programs may be used for TA to support curriculum implementation. The use of funding for curriculum TA is a decision made at the local level. The state supports and makes available to all ABC programs professional development opportunities that offer enhancements to any curriculum.
- <sup>22</sup> The lead teacher must have a minimum of a BA in Early Childhood Education or Child Development. For all programs with multiple classrooms at a single location, the teacher of the second classroom shall hold, at a minimum, an AA in Early Childhood Education or Early Childhood Development. State policy does allow programs to hire staff under an approved staff qualifications plan while completing coursework to obtain minimum credentialing.
- <sup>23</sup> In Fall 2015, the Arkansas Division of Elementary and Secondary Education (DESE) replaced the Pre-K-4th grade (P-4) license with the Early Childhood/Special Education Integrated Birth – K (B-K) license. Any teacher who had already received a P-4 or was in the process of completing the license, could continue. Teachers holding an Elementary K-6 License, or a Special Education License can complete the requirements to obtain an Age 3-4 Endorsement from the ADE. Teacher credentials are evaluated on a case-by-case basis in an effort to include high quality teachers from varying educational backgrounds. The teacher must have a complete doursework in early childhood education and/or child development, though in some cases the teacher is placed on a Staff Qualification Plan (SQP) to complete the required coursework.
- <sup>24</sup> To serve as a paraprofessional/assistant teacher in the ABC program, teachers are required to either complete the CDA credential or have an associate degree in early childhood education or child development. The Birth to Pre K Credential and Technical Certificate in ECE/CD are also options for the state-funded preschool program. The Technical Certificate requires 24 Early Childhood Education coursework hours in ECE and/or CD.
- <sup>25</sup> Classroom-embedded support is not required by state policy but is encouraged at the local level. There is TA available for the environmental rating scale and for implementing the on-going state assessment system using anecdotal recording and observation. There are also professional development requirements that are early childhood specific in all areas of the ELDS which teachers or paraprofessionals must attend or complete to be in good standings.
- <sup>26</sup> The other category includes those teachers who may have three years of college with a Certificate of Proficiency and are working to obtain a four-year degree.
- <sup>27</sup> Salary parity has been highly recommended and was initially expected but because the program has been flat funded with only a minimal increase, the salary schedule may vary. Many programs pay the Pre-K teachers on a comparable pay scale as other K-3 teachers depending on their educational level and credentials.
- <sup>28</sup> The local match may be in-kind and not necessarily currency.
- <sup>29</sup> Several of the Education Service Cooperatives ABC grantees write the grant for state funds on behalf of the LEA in which they set up the services and oversee the operations on behalf of the LEA. One of the higher education ABC grantees writes the ABC grant on behalf of the LEA, local community, and family care homes.
- <sup>30</sup> The ABC Unit monitors the programs in collaboration with the Licensing Unit using additional questions to ensure that the ABC programs are adhering to the teacherchild ratios and other programmatic areas of review for the ABC Program. Programs are provided technical assistance and support upon request and as needed. Classrooms are also observed when there are areas of noncompliance and program improvement does not occur, or program struggles with self-correction.

### **CALIFORNIA** - California State Preschool Program (CSPP)

- <sup>1</sup> Trainings include: Certifications in PAS-Program Administration Scale; Practiced Based Coaching; Berkeley Math Project; CSEFEL-Center on Social Emotional Foundations for Early Learning; Infant, Toddler, Preschool Classroom Assessment Scoring System (CLASS); Infant and Preschool Environmental Rating System; and Pre & Perinatal Shock/Trauma training; Monitoring California Alternative Payment, CalWORKS Stage 2, CalWORKS Stage 3, and General Child Care and Development Programs; Fiscal Accountability (Error Rate Legislative Reports and Enforcement of federal Improper Payments Elimination and Recovery Improvement Act); Workforce development; Facilities (Construction of New Child Care Centers and Renovation of Child Care Centers/Facilities); Parent Education & Training; ECE programs, including Head Start, California Alternative Payment Program, CalWORKS Stages 1, 2, and 3 Programs; Higher Education Institutions (Teaching and Articulations Agreements); Program Evaluation; Policy Development and Implementation; Administration of State ECE Programs/Management & ECE Program Operations; Grant Writing; ECE Systems Building and Integration; Advocacy; Positive Behavioral Interventions and Supports; Multi-Tiered System of Support; Coaching; Non-Profit board of directors and executive; Directing; Community-based organization executive; Health and Safety; Professional Growth Advisor for Commission on Teacher Credentialing; CE Public Policy Development; PreK - 8 Grade Teacher; Resource and Referral; Family Child Care Home Education Network; CC Food Program District; School Age Child Care Child Abuse Prevention; Intervention Counseling & Family Resource Centers; Maternal Depression; Differential Response; Foster Care; Juvenile Justice; Child Welfare Systems Improvement; and Quality systems work.
- <sup>2</sup> Many ELCD staff receive professional learning opportunities on: Desired Results Developmental Profile annual overview; CLASS trainings and certifications, including train the trainer pre-k CLASS trainings; Environmental Rating Scale annual calibration, certification and recertification; Audit and Fiscal essential trainings; Curricula, Early

Learning Development Standards, and Coaching PDs are obtained in collaboration with California Preschool Instructional Network (CPIN); Participation at local/regional Quality Counts California (QCC) activities; Program for Infant/Toddler Care (PITC) training.

- <sup>3</sup> The State Superintendent for Public Instruction oversees CSPP and is a constitutionally elected statewide officer.
- <sup>4</sup> The California Department of Social Services in the California Health and Human Services Agency oversees child care licensing. Per EC CA 8208(ai), any child under four years of age shall be served in a California state preschool program facility, licensed in accordance with Title 22 of the California Code of Regulations. Settings run by LEAs meeting all the other requirements for CSPP and serving only four-year-olds do not need to be licensed.
- <sup>5</sup> CDE evaluates the summary of the findings from the CSPP self-evaluations that every CSPP is required to submit to CDE by June 1st of each year.
- <sup>6</sup> No CSPP contractors have their headquarters in Mariposa and Sierra counties. It is possible children in Mariposa and Sierra counties received CSPP from a CSPP contractor headquartered outside the counties.
- <sup>7</sup> The number of children with IEPs in CSPP could be higher than it appears.
- <sup>8</sup> The ways that braiding, layering, or wrapping are implemented varies by CSPP site. Some sites use part-day CSPP funds to transform part-day Head Start into a full-day program. Others use both funding streams at the same time to support a richer and more high quality experience for children served.
- <sup>9</sup> The CDE is in the initial stages of developing a new data system which would have unique identifiers. This system would enable the collection and reporting of dual enrollment data for CSPP and Head Start programs.
- <sup>10</sup> Some of the 44,014 children receiving extended day programs are participating in school day programs. CDE funds CSPP part-day and full-day services. Part-day programs are funded to operate between three and less than four hours per day, and 175 to 185 days per year, unless the contract specifies a lower number of minimum of days of operation. Full-day CSPP programs are funded to operate for the number of hours needed to meet the needs of the community for a minimum of 246 days per year unless the contract specifies a lower number of minimum days of operation. A CSPP contractor who serves a child under four hours per day earns a half-time reimbursement rate; four hours to under 6.5 hours of day receives a full-time plus reimbursement rate.
- <sup>11</sup> CSPP three-year-old children are defined as those who will have their third birthday on or before December 1 of the fiscal year in which they are enrolled in a CSPP (Education Code (EC) 8208(ai)). Children who have their third birthday on or after December 2 of the fiscal year may be enrolled in a CSPP on or after their third birthday. CSPP four-year-old children are those who will have their fourth birthday on or before December 1 of the fiscal year in which they are enrolled in a CSPP (CA EC Section 8208(aj)). Priority for CSPP is given to 4-year-olds who are not enrolled in Transitional Kindergarten (TK), the first year of a two-year kindergarten program that uses a modified kindergarten curriculum that is age and developmentally appropriate (pursuant to CA EC Section 48000(d)). Children who turn five between September 2 and December 2 are eligible to participate and must be served if they are interested. In addition, schools may also serve children who turn five between December 2 and the end of the school year (June 30). A school district or charter school may place four-year-old children are enrolled as specified in Education Code including: completion of an ERS assessment; use of DRDP if children attend more than 10 hours a week; TK teacher requirements are met; 1:8 adult-child ratio (CA EC sections 8235(i) and 48000). A child shall be admitted to a kindergarten maintained by the school district at the beginning of a school year, or at a later time in the same year, if the child will have his or her fifth birthday on or before September 1 of each school year (CA EC Section 48000(a)). There is some flexibility around enrolling children who are five years of age but do not meet the age cutoff (CA EC Section 48000(b)).
- <sup>12</sup> Families must meet at least one of the following eligibility criteria to be enrolled in CSPP: 1) income eligible, 2) receiving cash aid, 3) homeless, or 4) have a child who is receiving child protective services or is at risk of abuse, neglect, or exploitation. A family is income eligible: 1) when income is at or below 70% of State Median Income (SMI) at initial enrollment, or 2) 85% of SMI when recertified for enrollment. For part-day CSPP, families may exceed the income threshold by no more that 15% only after all eligible children are enrolled, however no more that 10% of children enrolled may be over the income eligibility threshold (pursuant to CA EC 8235). Full-day services are provided based on family employment, vocational training, homelessness, and parental incapacitation. For full-day CSPP, families must also establish at least one of the following needs for care: employment/seeking employment, education or vocational training, homelessness, or parental incapacity. There are three caveats to this response: 1) Effective July 1, 2019, for families initially establishing eligibility for CSPP and other subsidized early learning and care services based on income, a family's adjusted monthly income must be at or below 85 percent of the SMI, adjusted for family size. This is the same percentage being used to determine ongoing eligibility. 2) After all families meeting at least one of the need criteria have been enrolled, a full-day California state preschool program, effective July 1, 2019, may provide services to three- and four-year-old children in families who do not meet any of the need criteria. 3) Starting on January 1, 2020, a CSPP provider operating within the attendance boundary of a public school, except a charter or magnet school, where at least 80 percent of enrolled pupils are eligible for free or reduced-price meals, may enroll four-year-old children under specific conditions.
- <sup>13</sup> Neglected or abused children who are recipients of Child Protective Services, or children who are at risk of being neglected or abused, upon written referral from a legal, medical, or social services agency may be excluded from paying family fees for up to 12 months (CA Section EC 8273.1(a)). CalWORKs cash-aided (TANF) families are excluded from paying the family fee (CA Section EC 8273.1(b)). Families do not pay family fees for their CSPP-eligible children to receive part-day CSPP services (CA Section EC 8273.1(c)).
- <sup>14</sup> A part-day CSPP contracting agency has 120 calendar days prior to the first day of the beginning of the new preschool year to certify eligibility and enroll families into their program (EC Section 8237). Full-day and part-day CSPP contractors at initial certification or recertification shall certify services for not less than 12 months and consider the family to meet the eligibility and/or need requirements for not less than 12 months (EC Section 8263(h)). To receive part-day CSPP services, families must demonstrate eligibility, but not eligibility based upon need (EC Section 8235), while to receive full-day CSPP services, families must show eligibility and need (EC Section 8263(a)(1)). Once a family is determined to be eligible for full-day CSPP, they may receive full-day CSPP services for the program year unless their income exceeds the 85 percent of SMI eligibility threshold and the family lacks another basis for full-day CSPP eligibility; however, once a family is determined to be eligible for part-day CSPP, they receive services for the entire year, regardless of changes in income.
- <sup>15</sup> Although there is no limit to class size, programs typically enroll 24 children in a classroom.
- <sup>16</sup> In CSPP classrooms, the staffing ratios for children 3- to 6-years-old is 1:8 adult-child ratio, 1:24 teacher-child ratio (pursuant to CA Education Code 8264.8). If groups of children of varying ages are commingled, the teacher and adult ratios shall be proportionate and appropriate to the ages and groups of children. When CSPP classrooms are blended and commingled with TK, the required ratio is 1:8 adult-child ratio (pursuant to CA EC Section 48000(h)).
- <sup>17</sup> Contractors must provide meals and snacks that meet nutritional requirements specified by the federal CACFP or the National School Lunch Program. For the part-day program, one meal or snack is required. For the full-day program, one meal and two snacks or two meals and one snack are required, depending on hours of operation.
- <sup>18</sup> Full physical exam includes vision and hearing screenings; other health screenings are determined locally. If screenings are not provided by parents, local programs must address them.
- <sup>19</sup> Part-day and full-day CSPPs are required to include age and developmentally appropriate programs designed to facilitate the transition to kindergarten for 3- & 4-year-old children in educational development, health services, social services, nutritional services, parent education and parent participation, evaluation, and staff development (CA Education Code Section 8235(a)). According to state codes (CA EC Section 8261, 5 California Code of Regulations Section 18273) and the 2018-2019 CSPP Program Requirements, each contractor must include in its program a parent involvement and education component that includes: (1) An orientation for parents that includes topics such as program philosophy, program goals and objectives, program activities, eligibility criteria and priorities for enrollment, fee requirements, and due process procedures; (2) At least two individual conferences with the parent(s) per year; (3) Parent meetings with program staff; (4) An open door policy that encourages parents to participate in the daily activities whenever possible; and (5) A Parent Advisory Committee that advises the contractor on issues related to services to families and children.
- <sup>20</sup> When a child in CSPP transfers to a local public school, the provider is expected to provide the parent or guardian with information from the previous year deemed beneficial to the pupil and the public school teacher, including, but not limited to, development issues, social interaction abilities, health background, and diagnostic assessments, if any. The CSPP program may, with the permission of the parent or guardian, transfer this information in summary form to the pupil's elementary school. Any child who has participated in CSPP that maintains results-based standards, including the desired results accountability system, may have the performance information transferred to any subsequent or concurrent public school setting.
- <sup>21</sup> In 2007, the CDE released a resource guide titled Preschool English Learners: Principles and Practices to Promote Language, Literacy, and Learning and its companion DVD A World Full of Language Statewide training on this resource guide has been provided by the California Preschool Instructional Network (CPIN) regions. Santa Clara County Office of Education (SCCOE) has been contracted to develop extended training modules for DLL. This project provides Training of Trainers to CPIN leads who train teachers, aides, administrators, and family members in their regional areas.
- <sup>22</sup> According to CA EC Section 8261, 5 CCR Section 18273, and the 2018-2019 CSPP Program Requirements for CSPP contractors, CSPP child development and education program component shall include, but are not limited to (1) Promotion of each child's physical development by providing sufficient time, indoor and outdoor space,

equipment, materials, and guidelines for active play and movement; (2) Promotion and maintenance of healthy and safe practices.

- <sup>23</sup> CDE's Preschool Learning Foundations and Preschool Curriculum Framework feature an English Language Learner foundations domain.
- <sup>24</sup> Other supports for the ELDS include an online overview module: California Preschool Instructional Network (CPIN) Family Child Care at its Best. CPIN provides guidance for implementing subject-specific curricula in social-emotional development, language and literacy, English language learners, mathematics, visual and performing arts, physical development, health, history-social science, and science. This is done through regional communities of practice (CoP) and series of professional learning experiences. CPIN provides provides research-based teaching and learning strategies that are age and developmentally appropriate and highlight inclusive practices and support for ALL children. Instruction incorporates adult learning theories and is intentional, reflective, and interactive with hands-on learning and time for planning. The trainings are based on the California Preschool Learning Foundations, which describe the competencies—knowledge and skills—that most children can be expected to exhibit in a high-quality program before entering kindergarten. As companion volumes to the foundations, the California Preschool curriculum Framework present strategies for early childhood educators that enrich learning and development opportunities for all California preschool children.
- <sup>25</sup> The California Child Development Associate Teacher Permit is the minimum requirement for a Lead Teacher in a CSPP classroom. The permit requires 12 units in ECE or CD and 50 days of work experience in an instructional capacity. It may be renewed one time for a five-year period. A teacher may also have the full Child Development Teacher Permit, which requires a minimum of 40 semester units of education including a minimum of 24 units in ECE or CD, and 175 days of work experience, or a Master Teacher permit. There is a minimum requirement of 12 units of ECE if the teacher has a Bachelor's degree in a field other than ECE/CD or related field.
- <sup>26</sup> Assistant teachers in CSPP are required to have a high school diploma or equivalent. The optional Child Development Assistant Teacher Permit requires six credits in ECE or CD. The permit is issued for five years and is renewable for successive five-year periods upon completion of 105 hours of professional growth.
- <sup>27</sup> Lead and assistant teachers are required to complete 105 hours of professional growth every five years. Professional growth hours must be completed under the guidance of a Professional Growth Advisor. Lead teachers are required to complete 15 additional units toward a Teacher Permit, and they must meet the Teacher requirements within 10 years.
- <sup>28</sup> Pursuant to CA EC Section 8261, 5 CCR Section 18274, and the 2018-2019 CSPP Program Requirements for CSPP contractors, each CSPP contractor must develop and implement a staff development program that includes the following: Identification of training needs of staff or service provider; Written job descriptions; An orientation plan for new employees; An annual written performance evaluation procedure unless a different frequency of performance evaluations is specified in a contractor's collective bargaining agreement with their employees; Staff development opportunities that include topics related to the functions specified in each employee's job description and those training needs identified by the contractor; and An internal communication system that provides each staff member with the information necessary to carry out his or her assigned duties. In addition, California allocates funds each year through Quality Counts California that may be used for embedded supports such as coaching or mentoring.
- <sup>29</sup> Local contractors determine the salary and fringe benefits for public and nonpublic school employees.
- <sup>30</sup> The state Standard Reimbursement Rates (SRRs) for part- and full-day are determined by California lawmakers when they enact the annual Budget Act. California state law allows for certain counties to apply to have special rules different from the rest of the state and different reimbursement rates. In 2018-19, four of 58 counties had reimbursement rates higher than the Standard Reimbursement Rate for CSPP: Alameda (\$51.80); San Francisco (\$51.50); San Mateo (\$52.10), and Santa Clara (\$52.20). These counties established a Pilot Reimbursement Rate (PRR) prior to Fiscal Year 2018-19. The CDE reviewed to ensure that the higher rate was sustainable, and that the methodologies for developing the proposed PRR were consistent with relevant statutes, regulations, and policy.
- <sup>31</sup> The Desired Results (DR) system defines an overall outcome and is used by the California Department of Education (CDE) is designed to improve the quality of programs and services provided to all children who are enrolled in state subsidized early care and education programs and before-and after-school programs.
- <sup>32</sup> Each CSPP contractor is required to develop and implement an annual plan for its program self-evaluation process. The ERS are used to measure the quality of the program environment (e.g., child-teacher interactions, children's interactions and activities, use of language, health and safety practices, space, and materials). The information collected through the observations is included in the annual Program Self Evaluation to make continual program improvements. In addition, consultants observe classrooms using the ERS during an agency's contract monitoring review which occurs at least once within three years and as resources permit (5 CCR Section 18023). For each environment rating scale completed, the contractor is expected to achieve a minimum average score of "Good" on each subscale.
- <sup>33</sup> The state has a set of trainers for each ERS tool that are trained and certified as "State Master Anchors" (SMA). SMAs are certified to at least 90 percent reliability. The SMAs train Regional Anchors and certifies all new raters. Reliability is re-tested periodically and recertification of reliable rater is performed.
- <sup>34</sup> As resources become available, CDE shall conduct site visits every three years. In addition to Contract Monitoring Reviews, CDE field consultants conduct complaint onsite inspections, environmental ratings of preschool classrooms providing Training and Technical Assistance program quality improvement, and corrective action follow-up. The CDE Fiscal Service Analyst conduct on-site reviews of contract fiscal reporting and earnings issues. The CDE Office of Audits and Investigations conduct on-site audits for the purposes of investigation and the auditing of contractor operations and contract administrative compliance.

### **CALIFORNIA** - California Transitional Kindergarten (TK)

- <sup>1</sup> Trainings include: Program Evaluation, Workforce Development, Policy Development and Implementation, Program Administration, Grant Writing, Systems Building and Integration, Advocacy, Non-Profit Leadership, Facilities, Teaching College Courses, Parent Education and Training, Articulation Agreements with Higher Education Institutions, Teacher Preparation.
- <sup>2</sup> Staff supporting TK receive on-the-job training necessary to the specifics of their job. As necessary, those TK staff will provide training to other staff in the department.
- <sup>3</sup> The State Superintendent for Public Instruction oversees TK and is a constitutionally elected statewide officer.
- <sup>4</sup> CDE contracted with an external entity to develop the California Preschool Learning Foundations. Pursuant to California (CA) Education Code (EC) 48000(f), it is the intent of the Legislature that transitional kindergarten curriculum be aligned to the California Preschool Learning Foundations developed by CDE.
- <sup>5</sup> Pursuant to CA EC Section 48000(c)(3)(A), every school district or charter school is required to offer TK to all age-eligible students in the district. However, not every school site is required to offer TK.
- <sup>6</sup> Data source for the enrollment numbers are from the California Longitudinal Pupil Achievement Data System 2018-2019 End of Year 2 program participation data collection.
- <sup>7</sup> Pursuant to CA EC 46117, the minimum school day for pupils in TK and kindergarten is 180 minutes inclusive of recesses, and no units of average daily attendance shall be credited for attendance in TK and kindergarten classes if the minimum school day of such classes is less than 180 minutes.
- <sup>8</sup> Effective June 27, 2017, an LEA may maintain TK or kindergarten classes for different lengths of time during the school day, either at the same or a different school site, but the minimum instructional minute and day requirements must be met. For TK and kindergarten, all school districts and county offices of education, with the exception of a few school districts, operate 5 days per week. Charter schools may operate five to seven days per week.
- <sup>9</sup> Transitional Kindergarten (TK), the first year of a two-year kindergarten program that uses a modified kindergarten curriculum that is age and developmentally appropriate (pursuant to CA EC Section 48000(d)). Children who turn five between September 2 and December 2 are eligible to participate and must be served if they are interested. Early Admittance (EA) TK is an exception to regular TK: schools may also serve children who turn five between December 2 and the end of the school year (June 30). Admittance of a child into EA TK must have the approval of the parent or guardian and 1) The school district or charter school determines that the admittance is in the best interests of the child; 2) The parent must be given information regarding the advantages and disadvantages and any other explanatory information about the effect of this EA TK. A pupil admitted to an EA TK program shall not generate average daily attendance for purposes of CA EC Section 46300, or be included in the enrollment or unduplicated pupil count pursuant to CA EC Section 42238.02, until the pupil has attained his or her fifth birthday, regardless of when the pupil was admitted during the school year. In addition, CA EC Section 48000(b) provides that the school districts maintaining one or more kindergartens may, on a case-by-case basis, admit to a kindergarten a child having attained the age of five years at any time during the school under certain conditions.
- <sup>10</sup> In California, the TK program is for all age-eligible children and is included in the free and public kindergarten-12th grade system.
- <sup>11</sup> There is a recommended ratio of 1:31.
- <sup>12</sup> LEAs are required to make available, free or at a reduced price, one nutritionally adequate meal every school day to each needy student who qualifies according to specified family size and income standards. California public LEAs are enrolled in the National School Lunch Program which assists schools and other agencies in providing nutritious lunches to children at reasonable prices.

- <sup>13</sup> TK programs operated by charter schools are exempt from the hearing, and full physical exam requirements. Per CA EC Section 49452, school districts are required to provide for the testing of the sight and hearing of each pupil enrolled in the schools of the district and provides that the pupil's vision shall be appraised by the school nurse or other authorized person under CA EC Section 49452 during the kindergarten year or upon first enrollment or entry in a California school district of a pupil at an elementary school.
- <sup>14</sup> According to the TK Implementation Guide: Programs with children identified as English learners must be staffed by teachers who are qualified to deliver English learner instructional services. Qualifications include possession of the Cross-cultural, Language, and Academic Development (CLAD) certificate, which authorizes a person to teach English language development (ELD) and specially designed academic instruction in English (SDAIE). DLL students enrolled in TK have access to K-12 resources, such as being provided with designated and integrated English language development (ELD) instruction in language acquisition program [5 CCR (c)(1)]. Program options may include, but are not limited to, the following: Dual-Language Immersion Program, Transitional or Developmental Program, and Structured English Immersion. LEAs use the California English Language Development Standards and the English Language development to TK English Language Development Framework to provide language development instruction to TK English learners.
- <sup>15</sup> CDE provides many statewide, in-person trainings, certifications, online modules, and engaging professional web sites for early childhood professionals. CDE professional resources are aligned to CA ELDS.
- <sup>16</sup> The state does not require a child assessment but encourages the use of the Desired Results Developmental Profile-Kindergarten (DRDP-K). The DRDP-K (2015) is based on the previous DRDP-SR (2012) instrument. It includes refinements made over the past several years and new elements that are essential to quality ECE. It aligns with CDE's Early Learning and Development Foundations and the California Content Standards for Kindergarten. The use of child assessments and their alignment with ELDS are locally determined by TK programs.
- <sup>17</sup> Pursuant to CA EC 48000(f) It is the Legislature's intent that TK curriculum be aligned to the California Preschool Learning Foundations developed by the department. California provides the following resource and training: TK Implementation Guide: https://www.cde.ca.gov/ci/gs/em/documents/tkguide.pdf
- <sup>18</sup> A lead teacher employed by public schools with a General Elementary (grades K-9) or a Standard Elementary (grades K-9) is authorized to teach in TK programs. A school district or charter school shall ensure that credentialed teachers who are first assigned to a TK classroom after July 1, 2015, have, by August 1, 2020, one of the following: (1) At least 24 units in ECE, or childhood development, or both; (2) As determined by the LEA employing the teacher, professional experience in a classroom setting with preschool-aged children that is comparable to the 24 units of education; or (3) A Child Development Teacher Permit issued by the Commission on Teacher Credentialing. Teachers hired prior to July 1, 2015 are required to have a teaching credential. Lead TK teachers must possess an English learner authorization or bilingual authorization to teach English learners. The appropriate credential for serving in a TK or TK/kindergarten self-contained special education classroom would be the same credential authorized for an individual to serve in a kindergarten self-contained special education classroom.
- <sup>19</sup> Title I paraprofessionals whose duties include instructional support must have: (1) High school diploma or the equivalent, and (2) Two years of college (48 units), or (3) AA degree (or higher), or (4) Pass a local assessment of knowledge and skills in assisting in instruction. Many districts use the California Basic Educational Skills Test for this purpose.
- <sup>20</sup> The need for ongoing classroom-embedded support is locally determined. The General Education Induction Consortium is an approved induction program to assist TK-12 beginning teachers, experienced teachers, and school site administrators to ensure beginning teacher success and retention through at least one hour per week of support and/or mentoring.
- <sup>21</sup> Since Transitional Kindergarten is the first year of a two-year kindergarten program that uses a modified kindergarten curriculum that is age and developmentally appropriate (as specified in EC Section 48000d), all teachers have parity with kindergarten teachers.
- <sup>22</sup> This is Fiscal Year 2019 data. Unaudited actual Financial data is reported to CDE, which includes state funding sources for each LEA. This information is aggregated at the LEA level, so it would not be possible to identify funding specifically allocated for TK. This data can be found in SACS: https://www.cde.ca.gov/ds/sd/sd/filescupc.asp. The Legislative Analyst's Office (LAO) also provides an estimate of TK funding as a component of their yearly budget analysis. This estimate is lower than CDE's estimate because of different assumptions regarding the number of children served. LAO: https://lao.ca.gov/Publications/Report/3956.
- <sup>23</sup> Some school districts may support their TK programs with funding authorized by Titles I and II of the Every Students Succeeds Act. State-funded LEAs may receive federal funds that are used to support TK, but these funds are not reflected in our estimated statewide funding for TK.
- <sup>24</sup> TK is funded through the Local Control Funding Formula (LCFF) based on Average Daily Attendance (ADA) in the TK/K-3 grade span. The ADA in this grade span does not distinguish between ADA in grades: TK/Kindergarten, 1, 2 or 3. Furthermore, the funds apportioned on the basis of ADA in the TK/K-3 grade span are not "dedicated" to serving TK students; they are general purpose funds apportioned to LEAs as part of their LCFF entitlement. The LCFF entitlement is fulfilled by a combination of the general fund and local property taxes. LEAs can blend and braid federal sources to support TK.
- <sup>25</sup> Under LCFF, the value of one unit of ADA differs for each applicable grade span. Additionally, the value of an ADA for each LEA can differ due to an LEA's Unduplicated Pupil Percentage of students identified as eligible for free or reduced-price lunches, an English learner, or foster youth. To determine a funding estimate for TK, we multiplied the statewide average value of TK/K-3 ADA calculated as of the 2018-19 second Principal Apportionment by the statewide TK enrollment. This appears to be how the estimate was calculated in the prior year's survey.
- <sup>26</sup> The CDE Monitoring Tool (CMT) is a Web-based system, which allows LEAs to facilitate a response to state and federal requirements for program monitoring. Additional information can be found at the following CDE web page: https://www.cde.ca.gov/ta/cr/cmt.asp.

### COLORADO - Colorado Preschool Program (CPP)

- <sup>1</sup> Not required for supporting personnel (data team, Unit/Division leaders).
- <sup>2</sup> There were three FTE positions open during at least a portion of the 2018-2019 program year (two Colorado Preschool Program Regional Specialist positions, and one Data Coordinator position), but the regional specialists were filled in the 2018-2019 program years, and they are included in the prior reported FTE count.
- <sup>3</sup> Staff attend professional learning opportunities focused on the following subjects: Literacy, Social Emotional Learning, Leadership, Special Education, Data Systems, Data Analysis, Child Assessment, Dual Language Learners, Program Quality, Effective Teaming, Effective Messaging and Reporting, Early Learning Environment ratings, Colorado Academic Standards, Early Childhood Transitions, Inclusion, Family Engagement, and Preschool Curriculum.
- <sup>4</sup> The position title of the highest ranking officer with direct oversight is the Student Learning Division Director. The Student Learning Division Director is three levels above the Colorado Preschool Program Director.
- <sup>5</sup> In 2018-2019, the Colorado Department of Education (CDE) funded a contract for a license to access statewide early childhood data using GOLD® by Teaching Strategies. CDE does not contract with Teaching Strategies to preform child assessments or conduct any work for the state. The license is just for data access.
- <sup>6</sup> CPP is accountable to the State Board of Education and the Colorado State Legislature. CPP is required to submit annual data on preschool program enrollment, program QRIS, student assessment data, and program finances. This information illustrates the effectiveness of CPP supporting state statute and providing quality preschool to Colorado. CPP also engages in continual self-assessment and monitoring.
- <sup>7</sup> School districts can contract with community preschool sites in their district, as well as provide services in district classrooms. Colorado has 178 traditional school districts and 1 Charter School Institute, making a total of 179 school districts in the state. The districts not participating partner with neighboring districts to provide preschool services.
- <sup>8</sup> When positions are available for allocation, school districts may apply to the CDE for participation in CPP using an application provided by the department. Along with the application, the school district shall submit a proposal for the implementation of its district preschool program. The department shall evaluate any application and give priority to school districts that include exemplary plans for the coordination of the program and are not participating in the program currently.
- <sup>9</sup> All preschool children with an IEP enrolled prior to the pupil count close may also access state funding for general education preschool programming, in addition to special education and related services. Those children are not included in the special education enrollment unless they have also been determined eligible for a half day of funding as determined by the CPP eligibility criteria. On March 15, 2016, CDE clarified its interpretation of statute C.R.S. § 22-28-106 to include children who qualify for special education services if they meet the eligibility criteria of CPP. This reinterpretation provides access to full-day preschool funded half day by each of the two programs with state general funds. In 2018-2019, 776 children were funded by preschool special education as well as CPP, helping to foster inclusion practices, providing access to a minimum of 720 hours of programming across the school year. CPP counts the number of children who are enrolled in CPP and who are also receiving special education services. Not every student who receives special education services in the state is enrolled in CPP.

- <sup>10</sup> District advisory councils are encouraged to stack CPP funding with other sources, such as Head Start so that children can participate in full-day programs.
- <sup>11</sup> State-wide data is not available for dual enrollment in Head Start and CPP. Based on anecdotal discussions with preschool providers and a pilot project to match CPP student records with a sample of records from select Head Start Programs grantees, it is known that there are students enrolled in both programs within Colorado. The percentage of Head Start-funded children in each the pilot project grantees who were dually enrolled in CPP ranged from 12-90%. The overall CPP/Head Start dual enrollment rate among pilot grantees was 30% although this cannot be considered representative of all of CPP/Head Start.
- <sup>12</sup> The program is funded for five days per week. The statute requires children to attend four half days per week or the equivalent, with the fifth day being funded for home visits, teacher planning time, completion of child assessments, or staff training. However, some districts operate two full days instead of four part days. Programs may extend the hours and days beyond the minimum requirement of ten hours per week. These opportunities are determined locally and based on the needs of children and families. While district advisory councils are encouraged to stack CPP funding with other sources, such as Head Start, child care subsidy, and parent tuition so that children can participate in full-day programs, enrollment by operating schedule is not collected. Half-day CPP funding requires 360 hours per year at a minimum, and full-day CPP funding requires 720 hours per year at a minimum.
- <sup>13</sup> Under the early childhood councils, three school districts have waivers to serve children younger than age 3 in the Colorado Preschool Program. In 2018-2019, 451 children under age 3 participated in CPP. Under certain conditions, highly advanced, gifted children may be granted early entrance to kindergarten. If a child is granted early entrance to kindergarten, they will not receive CPP funding. If a child is age eligible for kindergarten and still is attending preschool, then they are not eligible to receive CPP funding. A kindergarten-eligibility date is established by the local school board. Children must turn 5 by October 1 in order to be funded, so no school district establishes a cut-off date later than October 1. However, school districts may establish dates as early as June 1 for eligibility for kindergarten. Additionally, there is a state policy limiting children to two years of participation in CCP.
- <sup>14</sup> Eligibility is determined by child age and the number of significant family risk factors that may impact a child's learning. Four-year-olds can qualify for the preschool program with one risk factor. Three-year-olds must have three or more risk factors to qualify. Income eligibility may be the sole qualifying eligibility factor or it may be one of several eligibility factors. In some areas of the state where the cost of living is extremely high, local district advisory councils have increased the eligibility to 200-225% of FPL. The state-specified significant family risk factors include: Eligibility for free or reduced price meals; Homelessness of the child's family; An abusive adult residing in the home of the child; Drug or alcohol abuse in the child's family (present or past); Either parent of the child was less than eighteen years of age and unmarried at the time of the birth of the child; The child's parent or guardian has not successfully completed a high school education or its equivalent; Frequent relocation by the child's family to new residences; Poor social skills of the child; Child in need of language development, including the ability to speak English; or Receiving services from the Department of Human Services as a neglected or dependent child. Locally determined risk factors include (but are not limited to): an incarcerated parent, a parent on active military duty, or a developmental delay that raises concerns for school readiness, but does not require special education services. Locally determined risk factors are selected by the district advisory councils when the district can provide the required link between the expanded criteria and school failure and are approved by the State.
- <sup>15</sup> If a child attends preschool beyond the hours funded by CPP then the family may be charged tuition for the additional hours. The tuition rate is determined by the preschool service provider.
- <sup>16</sup> All meals and snacks provided by the center must meet current USDA child and adult care food program meal pattern requirements and be offered at suitable intervals. Children who are at the center for more than 4 hours must be offered a meal that meets at least one-third of their daily nutritional needs.
- <sup>17</sup> Though screenings are not mandated in statute, they are highly encouraged. Of the 175 districts serving CPP, 158 provide hearing screening, 161 provide vision screenings, and 173 provide developmental screenings. While referrals are not a requirement, they are a recommended practice. Local programs are expected to provide information and referral to family support services including nutrition, immunizations, health and dental care, and social services programs. Parental consent is required before any referrals are made for services. Facilities shall have knowledge to assist parent(s)/guardian(s) and families in accessing services for mental health or other special needs to support early intervention when necessary.
- <sup>18</sup> School districts provide family support services, but districts can decide which services are offered. CPP providers must have a written plan that addresses family involvement and a plan for coordinating the district preschool program with a parenting program. CPP rules require that families shall enter into an agreement about their responsibilities to the educational program of their child with the program that is providing the services. Children cannot participate unless such an agreement is made. The agreement may be formal or informal. The District Advisory Councils should assess the needs specific to the families they serve when creating a written family partnering agreement and the signed agreement should be kept in the child's file. CPP requires that classes shall be supplemented by teaching activities in the home between each pupil and the pupil's parent. An individual teaching plan shall be created for the pupil by his preschool teacher, and the school district shall provide the parent with the books and other materials necessary to carry out such teaching plan. Local school districts and providers are encouraged to plan and implement their own transition activities tailored to the needs of their local communities.
- <sup>19</sup> Children may qualify to participate in the CPP based on their need of language development, including but not limited to the ability to speak English. Their status as a DLL is determined through a school district administered home language survey. The CPP statute requires that an individual teaching plan is developed for each child. The plan shall include identification of the child's needs in the following areas: language development, cognition, gross motor skills, fine motor skills, social skills/ self-esteem. Every child participating in the CPP will be assessed three times per year: fall, winter, and spring. Children are assessed in the following areas: language development, cognition, gross motor skills, fine motor skills, social skills/self-esteem. Assessments are completed using Teaching Strategies GOLD and COR Advantage by HighScope. The assessments are aligned with the State's ELDS. GOLD and COR provides an optional set of ELL assessments. Both assessments' online platforms are available in English and Spanish. Reports of assessment tools used DLLs in their norming sample. In 2018 the Colorado Department of Education finalized the new Colorado Academic State Standards. They include expectations for English language development. Colorado has started the implementation of the revised standards during the 2018-2019 school year. They will be universally implemented for the 2020-2021 school year.
- <sup>20</sup> Daily physical gross motor activities, with or without equipment or materials, must be provided to children outdoors for no less than thirty minutes total for part day programs operating from three to five hours per day, and no less than sixty minutes for full day programs.
- <sup>21</sup> If transportation is provided for children by the preschool program provider, the vehicles must be equipped with age appropriate restraint devices. The program provider must have certification that vehicles used in transporting children are appropriately licensed, inspected and maintained. When children with disabilities are transported, restraints should be appropriate for the level of disability. If transportation fees are imposed, the fees shall be waived for any student who is eligible for free and reduced cost meals. Drivers must complete a minimum of four (4) hours of Colorado Department of Human Services approved driver training.
- <sup>22</sup> Colorado Early Learning and Development Guidelines Update Report 2019 Update: https://static1.squarespace.com/static/5679be9605f8e24bd8be467a/t/5d55b59e530 5170001e2f4c0/1565898145257/ELDGs+update+summary+report+for+ECLC.pdf
- <sup>23</sup> Colorado has two required child assessment tools approved: Teaching Strategies GOLD and COR Advantage by HighScope. These assessment tools are aligned with the State's current ELDS, but at the time of their approval, their alignment with the State's ELDS was not required.
- <sup>24</sup> While CPP does not endorse specific curricula, CPP does encourage districts to implement to fidelity a research-based, developmentally appropriate curriculum to close the achievement gap that may already exist when children with significant family risk factors begin preschool. Any curriculum choices should follow national standards, the Colorado Quality Standards, and/or Colorado's ELDS). For additional ELDG support examples please refer to the ELDG website: https://earlylearningco.org/
- <sup>25</sup> Lead teachers are required to be qualified as an Early Childhood Teacher (ECT) by Child Care Licensing under the Colorado Department of Human Services. It is recommended that lead teachers possess an Educator License endorsed in ECE, and local districts can require it.
- <sup>26</sup> Staff aides must meet the Colorado Department of Human Services Licensing Requirements: at least 16 years of age, and have a favorable background check.
- <sup>27</sup> To be counted for ongoing training, the training certificate must have documentation that includes: the title of the training; the competency domain; the date and clock hours of the training; the name or signature, or other approved method of verifying the identity of trainer or entity; expiration of training if applicable; and connection to social emotional focus if applicable.
- <sup>28</sup> To meet the annual clock hour training requirements, all licensed child care providers are required to complete 15 clock hours of training. Three of those hours must be in the focus of social emotional development. The remaining 12 clock hours shall be in one or more of the following competency areas: Child growth and development and learning, Child observation and assessment Family and community partnership, Guidance, Health, Safety and nutrition, Professional development and learning, and Teaching practices. Prior to working with children, each staff member must read and be instructed about the policies and procedures of the center, including those related to hygiene, sanitation, food preparation practices, proper supervision of children, and reporting of child abuse. Staff members must sign a statement indicating that they have read and understand the center's policies and procedures. All staff members must complete an approved preservice training prior to working with children. The training must include: Building and physical premises safety, including identification of and protection from hazards that can cause bodily injury such as electrical hazards, bodies of water, and vehicular traffic. Handling and storage of hazardous materials and the appropriate disposal of bio contaminants. Each staff member working with children less than three (3) years of age must complete an approved prevention of shaken baby/abusive head trauma

training. This training must be renewed annually and counts towards ongoing training requirements. Each staff member working with children must complete an approved Standard Precautions training that meets current occupational safety and health administration (OSHA) requirements prior to working with children. This training must be renewed annually and counts towards ongoing training requirements. Within 30 calendar days of employment and annually, all employees and regular volunteers must be trained using an approved training about child abuse prevention, including common symptoms and signs of child abuse.

- <sup>29</sup> Though state policy does not require specific salary, benefits, or paid time off, districts may set their own policy. Some districts that require their preschool teachers to hold commensurate degree with K-12 teachers so offer additional benefits.
- <sup>30</sup> The Colorado Department of Education (CDE) does not have specific information regarding funding sources from the state. The Colorado State Legislature and the Colorado Joint Budget Committee provides the funding to the CDE. However, CDE is not provided with the specific contributing funding sources or the percentages of each of those sources. Districts receive funding for each child qualified for CPP up to their designated allocation when those children are enrolled and attending during the pupil count window. Per pupil funding varies due to Colorado's school finance formula. CDE uses the School Finance Act of 1994 as amended which calculates a perpupil funding for students in Colorado. Various factors are applied, such as the district's cost of living, size of the district, distance to closest urban area, number of at-risk students, number of online students and the state's budget deficits. Each CPP position is funded at half the equivalent of children in grades 1-12 (i.e., 0.5 FTE). Average funding per preschooler in CPP for FY2018-19 was \$4,524.95. Average funding per CPP position was \$4,176.82. The difference is due to the fact that some children access full-day services using two CPP positions. Local school finance formula. The is positive to their per-pupil revenue according to the school finance formula. This local share differs widely by school district due to the variables in Colorado school finance formula. The details and definitions of the school finance formula for 2018-2019 can be found through this link: https://www.cde.state.co.us/cdefinance/fy2018-19brochure
- <sup>31</sup> CPP funds flow from the state directly to school districts. Local district advisory councils then provide oversight, with final approval required by the school district superintendent. The early childhood setting may be located in school district settings, local child care centers, community preschools or Head Start programs including early childhood programs located on tribal lands. Any child who receives CPP funding is considered a school district student, even if they are served through a community provider.
- <sup>32</sup> The state requires preschool providers receiving state or certain federal funds to use a high quality early childhood assessment to support the learning of the children served and to communicate progress to families. Preschool providers receiving funding to provide preschool special education services (for students who meet state edibility criteria) or Colorado Preschool Program services are required to use an approved assessment tool. For the 2018-2019 school year, GOLD® by Teaching Strategies and HighScope COR Advantage by HighScope are the approved assessment tools in Colorado. Further details for Colorado's assessment tools and criteria can be found here: https://www.cde.state.co.us/resultsmatter; https://docs.google.com/document/d/13FcTDaKXOQpcSghF4VjQcD0q0LSRVd5sY\_nHtg0vO7g/edit#; and http://www.cde.state.co.us/resultsmatter/massessmenttdata
- <sup>33</sup> Each school district's quality monitoring efforts are expected to be customized to the program's needs, size, and capacity. The role of the District Advisory Council (DAC) in these efforts should be determined based on the expertise and knowledge of DAC members and is not expected to include direct classroom observations in order to evaluate quality unless other standard and reliable methods are not being utilized. Rather, DAC visits are intended to build the capacity of DAC members to be familiar with the program structure and operations in order to provide appropriate and relevant advisement and oversight of the program as a whole. The DAC is responsible to review quality data from multiple sources to make recommendations to advise the program's quality initiatives. The council will use this data to inform a continuous quality improvement process, rather than to directly verify the level of quality in classrooms.
- <sup>34</sup> District Advisory Councils visit all settings providing Colorado Preschool Program enrollment and use Colorado Quality Standards. Although not required, many districts serving CPP use ERS/ECERS and CLASS for classroom observations and participate in the state QRIS. 119 used Colorado Shines, 74 used CLASS, 81 used ECERS, 35 used TPOT, 32 used Pyramid, and 18 used NAEYC Accreditation. Some districts used multiple tools.
- <sup>35</sup> Each district advisory council runs oversees and implements their own setting visitation program, and they set the frequency for visitations. State agency staff are assigned as technical support specialists to provide support and oversight, including site visits to each district program. The frequency and intensity of site visits are determined based on a variety of factors and data, including quality of the annual report, local staff turnover, review of available data sources (child count, preschool outcomes, etc.).

#### **CONNECTICUT** - Connecticut Child Day Care Contracts (CDCC)

- <sup>1</sup> Attendance at national conferences, symposium and training; participation in national and federal webinars; federal technical assistance; staff meetings with outside speakers.
- <sup>2</sup> Across all state funded preschool programs, any sites that are not currently accredited or for whom quality issues have been identified through ongoing monitoring, an Early Childhood Environment Rating Scale, Third Edition (ECERS-3) is required. While these programs are required to secure the services of an approved rater on their own, the Office of Early Childhood (OEC) has contracted to support the development and maintenance of a cadre of approved, reliable raters.
- <sup>3</sup> Child Day Care Contracts (CDCC) are with individual contractors which by statute may be municipalities, human resource development agencies, or nonprofit corporations. Contractors may serve multiple towns. No towns are required to offer these services and the funds are currently distributed through purchase of service contracts; Sites are funded under two-year contracts.
- <sup>4</sup> Children born in 2012 or before are not included (total 228).
- <sup>5</sup> CDCC programs provide services for children for 10 hours per day through multiple funding sources. The minimum number of hours paid for with CDCC funds cannot be specified.
- <sup>6</sup> The State does not provide a requirement regarding hours per year. Programs generally operate for 52 weeks a year; however, they are allowed up to 22 days of closure per year.
- <sup>7</sup> Children may enroll in preschool spaces funded by CDCC at any point of the year, however, a preschooler must be at least 3 years old by January 1 as required by licensing to begin preschool in the fall.
- <sup>8</sup> Families must meet income eligibility criteria upon enrollment. Eligibility is re-assessed annually based on family income (75% SMI for state funds). If a child meets eligibility upon enrollment, they remain eligible until they age out of the program, but the family pays a higher fee if their income changes.
- <sup>9</sup> While referrals are not required, follow up care is documented.
- <sup>10</sup> Parent involvement activities include: (1) Provide for parents' participation in setting goals for and evaluating the progress of their children; (2) assist parents with their responsibility of educating their children; (3) assist parents in working with child care programs, communicating with teachers and other child care program personnel, and participating in decisions relating to the education of their children; (4) assist staff with their responsibility of working with the child's parents to promote parent-education partnerships; and (5) take other actions, when appropriate, to support the active involvement of parents with child care programs, school personnel and with the transition to school-related organizations.
- <sup>11</sup> While the legislative requirements regarding the identification of English learners continues to begin at kindergarten, beginning in June of 2018 the CT State Department of Education added an Optional Identification Policy for Students enrolled in PK 4 who are at least 4 years old. This Optional Policy offers a recommended approach for identifying 4-year-olds enrolled in public preschool programs and the Public School Information System (PSIS) using the *preLAS* 2000 English version.
- <sup>12</sup> While the number of hours per day is not prescribed, the CT ELDS provides curriculum guidance. Programs are required to develop and implement a written plan for the daily program activities including indoor and outdoor physical activities which provide opportunities for fine and gross motor development.
- <sup>13</sup> CT ELDS are for birth to age five. Therefore, they are inclusive of state infant and toddler development standards.
- <sup>14</sup> CT has developed a series of videos and resources for families that are connected to the CT ELDS. In addition, crosswalks between the CT ELDS and several assessment tools have been completed. Series of documents also available: 'Using the CT ELDS to Support All Children' available and embedded in PD available and embedded in PD Aligned framework for formative assessment tied to CT ELDS (CT Documentation and Observation for Teaching System-CT DOTS).
- <sup>15</sup> Locally determined assessment, but aligned with ELDS: The Contractor agrees that it shall ensure that both the curriculum and child assessments used by its facilities are aligned to ELDS. CT offers an aligned framework for formative assessment tied to CT ELDS (CT Documentation and Observation for Teaching System-CT DOTS).
- <sup>16</sup> Guidance documents available: 'Supporting All Children Using the CT ELDS: Building Meaningful Curriculum' includes a curriculum self-assessment tool, which has been used in trainings for administrators. Guidance document on intersection of Standards, Curriculum, and Assessment provided at state funded program meetings.
- <sup>17</sup> Until June 30, 2025 the current minimum requirements are a CDA credential plus 12 early childhood credits, or a qualifying degree as outlined in https://www.ct.gov/oec/ lib/oec/GP\_A-01\_final\_09-24-2019.pdf Between July 1, 2022 and June 30, 2025 the minimum requirement shifts such that 50% or more of the lead teachers across the

program must have a Associate's degree or higher, specific to early childhood, with all remaining lead teachers holding at least an CDA credential plus 12 Early Childhood credits. On July 1, 2025 to June 30, 2029, 50% or more of the lead teachers across the program must have a Bachelor's degree or higher, specific to early childhood, with all remaining lead teachers holding an Associate's degree specific to early childhood. As of July 2029, 100% of lead teachers must hold a Bachelor's degree in Early Childhood.

- <sup>18</sup> There are no minimum education degree requirements for Assistant teachers. Assistant teachers in public and nonpublic settings must meet either NAEYC/licensing professional development and/or Head Start requirements.
- <sup>19</sup> CDCC programs are required to be licensed, which requires PD for staff that totals 1% of the total annual hours worked. Content may include, but is not limited to, ECE and CD, licensing and regulations, health issues, nutrition, first aid, social services, child abuse laws, and programming for children with disabilities or special health care needs. Programs are required to develop, implement, and maintain a written PD plan and to document and maintain the PD plan for each program staff member and make it available for review. PD required under new CCDF rules may count toward the annual PD requirement. Core Knowledge and Competency Framework outlines guidance for creating individual PD plans. https://www.ct.gov/oec/cwp/view.asp?a=4541&Q=586598&PM=1
- <sup>20</sup> Lead Teachers who do not meet the final benchmark of a Bachelor's degree for Qualified Staff Member (QSM) must have a written PD plan. If teachers seek scholarship funds from the state, they must also have a formal plan of study from an institution of higher education. Teacher Assistants who do not meet qualifications requirements may have a PD plan if they intend to achieve QSM status. If they seek scholarship funds from the state, they must also have a formal plan of study from an institution of higher education. Core Knowledge and Competency Framework outlines guidance for creating individual PD plans. https://www.ct.gov/oec/cwp/view.asp?a=4541&Q=586598&PM=1"
- <sup>21</sup> Other: 1 yr. cert./30 ECE credits, advanced degree (i.e. sixth year)
- <sup>22</sup> CT has a workforce report viewed by the General Assembly outlining a plan for compensation but no action has been taken.
- <sup>23</sup> Some families are eligible for CCDF child care subsidies.
- <sup>24</sup> It is a State appropriation as part of the biennium budget (Early Care and Education).
- <sup>25</sup> The full day rate is \$8,596.64/year or \$165.32/week and the wraparound rate is \$3,008.20/year or \$57.85/week. Rates were developed in the early 1960s and over the years have tried to be in sync with School Readiness rates. CDCC rates differ by length of program day and do not vary by region. Primary support is for full day care. The program only funds center-based care.
- <sup>26</sup> Public schools are eligible to receive CDCC funding but they would be required to obtain a license from OEC, even though they are normally exempt.
- <sup>27</sup> Programs must have NAEYC Accreditation or be Head Start approved. Both systems require programs to assess children's learning and development during the preschool years.
- <sup>28</sup> The structured observation is only required for programs that are not NAEYC accredited or Head Start approved. Only programs that are not NAEYC accredited or Head Start approved are required to have an ECERS-3 and/or ITERS-3 by a state approved, reliable rater. State approved raters are trained by Environment Rating Scale Institute (ERSI) staff. This requirement would only be fulfilled in CDCC that are also SR funded.
- <sup>29</sup> Annual ERSI training; raters at least 85% reliable; The state funds annual training from ERSI to ensure raters are at least 85% reliable. Raters engage in reliability checks at minimum every 10 visits.
- <sup>30</sup> Compliance Monitoring ensures that state funds provided to programs are utilized according to their intended purpose and that services are delivered in compliance with requirements. Criteria: Priority for monitoring extends to programs that are: In their first year of funding, experiencing licensing compliance challenges, non-compliant with approval system requirements including reporting and required criteria, chronically under enrolled, non-compliant with OEC reporting requirements, General Policies, or legislation, enrolling families in OEC funded spaces that do not meet income eligibility requirements, experiencing significant issues as determined by OEC. Monitoring will be conducted by a team from the Division of Early Care and Education at OEC.

#### **CONNECTICUT** - Connecticut School Readiness

- <sup>1</sup> For a portion of 2018-2019, there was an open position which was filled in the same fiscal year. During the gap, a veteran staff member who had previously worked on this program served as an interim program manager.
- <sup>2</sup> Attendance at national conferences, symposium and training; participation in national and federal webinars; federal technical assistance; staff meetings with outside speakers.
- <sup>3</sup> Across all state funded preschool programs, any sites that are not currently accredited or for whom quality issues have been identified through ongoing monitoring, an Early Childhood Environment Rating Scale, Third Edition (ECERS-3) is required. While these programs are required to secure the services of an approved rater on their own, the Office of Early Childhood (OEC) has contracted to support the development and maintenance of a cadre of approved, reliable raters.
- <sup>4</sup> Of the 67 communities, 21 are priority districts and 46 are competitive municipalities as defined by legislation. The 21 priority school districts are not required to participate in the School Readiness Program, but funds are available to all eligible districts.
- <sup>5</sup> Children born in 2012 or before are not included.
- <sup>6</sup> The State will be using School Readiness unspent funds to support an additional 8 months of Preschool Development Grant (PDG) enrollment (January 2020 to August 2020).
- <sup>7</sup> Breakdown by setting is based on capacity, not actual enrollment; The total includes 7,778 children in full day spaces (available for 10 hours per day; child must be in need a minimum of six hours per day).
- <sup>8</sup> Operating schedules are locally determined and hours vary by program. Extended-day programs operate 10 hours per day, 50 weeks per year, while school-day programs operate 6 hours per day, 180 days per year. Part-day programs operate 2.5 hours per day, 180 days per year. Funding from another source can be used to extend programs. Full day operates 10 hours per day, 50 weeks per year.
- <sup>9</sup> As defined by legislation, communities may allow a small number of kindergarten-eligible children to remain in the program (up to five percent of the total served) if the child has been enrolled in the School Readiness program for one year and if the parent or guardian, School Readiness provider, and the local or regional school district agree that the child will not enter kindergarten.
- <sup>10</sup> All families, regardless of income levels, can apply for School Readiness spaces in Competitive and Priority municipalities. However, 60% of the children enrolled in each municipality must meet the income requirement of being at or below 75% of SMI.
- <sup>11</sup> All children remain eligible for the program but the fee is reassessed annually and residency is verified (although a School Readiness Council does have the local option whether to accept non-residents). Parent fees can change depending on a change of income and/or family size. Programs work with families to keep children enrolled.
- <sup>12</sup> Programs are required to serve one snack to children who attend fewer than five hours per day and one snack plus one meal to children in school for five to eight hours per day. Children attending more than eight hours per day must be provided one snack and two meals or two snacks and one meal. Either the program or the parent may provide the food.
- <sup>13</sup> Programs are required to conduct health screenings, but they are not required to conduct developmental delay screenings.
- <sup>14</sup> While referrals are not required, follow up care is documented.
- <sup>15</sup> While the legislative requirements regarding the identification of English learners continues to begin at kindergarten, beginning in June of 2018 the CT State Department of Education added an Optional Identification Policy for Students enrolled in PK 4 who are at least 4 years old. This Optional Policy offers a recommended approach for identifying 4-year-olds enrolled in public preschool programs and the Public School Information System (PSIS) using the *preLAS* 2000 English version.
- <sup>16</sup> While the number of hours per day is not prescribed, the CT ELDS provides curriculum guidance. Programs are required to develop and implement a written plan for the daily program activities including indoor and outdoor physical activities which provide opportunities for fine and gross motor development.
- <sup>17</sup> CT ELDS are for birth to age five. Therefore, they are inclusive of state infant and toddler development standards.
- <sup>18</sup> CT has developed a series of videos and resources for families that are connected to the CT ELDS. In addition, crosswalks between the CT ELDS and several assessment tools have been completed. Series of documents also available: 'Using the CT ELDS to Support All Children' available and embedded in PD available and embedded in

PD Aligned framework for formative assessment tied to CT ELDS (CT Documentation and Observation for Teaching System-CT DOTS).

- <sup>19</sup> Locally determined assessment, but aligned with ELDS: The Contractor agrees that it shall ensure that both the curriculum and child assessments used by its facilities are aligned to ELDS. CT offers an aligned framework for formative assessment tied to CT ELDS (CT Documentation and Observation for Teaching System-CT DOTS).
- <sup>20</sup> Guidance documents available: 'Supporting All Children Using the CT ELDS: Building Meaningful Curriculum' includes a curriculum self-assessment tool, which has been used in trainings for administrators. Guidance document on intersection of Standards, Curriculum, and Assessment provided at state funded program meetings.
- <sup>21</sup> Until June 30, 2025 the current minimum requirements are a CDA credential plus 12 early childhood credits, or a qualifying degree as outlined in https://www.ct.gov/oec/ lib/oec/GP\_A-01\_final\_09-24-2019.pdf Between July 1, 2022 and June 30, 2025 the minimum requirement shifts such that 50% or more of the lead teachers across the program must have a Associate's degree or higher, specific to early childhood, with all remaining lead teachers holding at least an CDA credential plus 12 Early Childhood credits. On July 1, 2025 to June 30, 2029, 50% or more of the lead teachers across the program must have a Bachelor's degree or higher, specific to early childhood, with all remaining lead teachers holding an Associate's degree specific to early childhood. As of July 2029, 100% of lead teachers must hold a Bachelor's degree in Early Childhood.
- <sup>22</sup> There are no minimum education degree requirements for Assistant Teachers. Assistant Teachers in public and nonpublic settings must meet either NAEYC/licensing professional development and/or Head Start requirements.
- <sup>23</sup> Note that this is a policy change for all staff; it matches licensing requirements. Licensed programs require PD for staff that totals 1% of the total annual hours worked. Content may include, but is not limited to, ECE and CD, licensing and regulations, health issues, nutrition, first aid, social services, child abuse laws, and programming for children with disabilities or special health care needs. Programs are required to develop, implement, and maintain a written PD plan and to document and maintain the PD plan for each program staff member and make it available for review. PD required under new CCDF rules may count toward the annual PD requirement. Core Knowledge and Competency Framework outlines guidance for creating individual PD plans. https://www.ct.gov/oec/cwp/view.asp?a=4541&Q=586598&PM=1
- <sup>24</sup> Lead Teachers who do not meet the final benchmark of a Bachelor's degree for Qualified Staff Member (QSM) must have a written PD plan. Teacher Assistants who do not meet qualifications requirements may have a PD plan if they intend to achieve QSM status. If Lead Teachers or Teacher Assistants seek scholarship funds from the state, they must also have a formal plan of study from an institution of higher education. Core Knowledge and Competency Framework outlines guidance for creating individual PD plans. https://www.ct.gov/oec/cwp/view.asp?a=4541&Q=586598&PM=1"
- <sup>25</sup> Other: 1 yr. cert./30 ECE credits, advanced degree (i.e. sixth year)
- <sup>26</sup> CT has a workforce report viewed by the General Assembly outlining a plan for compensation but no action has been taken.
- <sup>27</sup> Some families are eligible for CCDF child care subsidies.
- <sup>28</sup> Connecticut does not track or collect information on local use of federal funds to support this preschool program at the local level.
- <sup>29</sup> Full-day/Full-year Program: Provide services for up to 10 hours per day for 50 weeks per year. Reimbursed at \$8,924 per child per year. School-Day/School-Year Program: Provide services for six hours per day for 180 consecutive days. Reimbursed at \$6,000 per child per year. Part-Day/Part-Year Program: Provide services for at least 2.5 hours per day for 180 consecutive days. Reimbursed at \$4,500 per child per year. Part-Day/Part-Year Program: Provide services for at least 2.5 hours per day for 180 consecutive days. Reimbursed at \$4,500 per child per year. Extended-Day Program: Only available in the priority school districts. This space type is to provide services that extend the hours, days, and/or weeks of programming for children who are enrolled part-time in a program not funded by School Readiness. The purpose is to provide these children with a full-time program of 10 hours per day for 50 weeks per year. Reimbursed at \$2,772 per child per year.
- <sup>30</sup> Programs may use any curriculum and assessment that is aligned with the CT Early Learning and Development Standards. There is no policy regarding how the pre-K assessment data are used. Communities have been known to use this data to guide teacher training and PD, to share data upon kindergarten enrollment, to adjust curricula and track child and program outcomes over time.
- <sup>31</sup> The structured observation is only required for programs that are not NAEYC accredited or Head Start approved. In addition, Local School Readiness Liaisons are required to observe programs/classrooms at least annually. School Readiness Liaisons provide feedback to programs. Those programs are required to have an ECERS-3 by a state approved, reliable rater. State approved raters are trained by ERSI staff.
- <sup>32</sup> The state funds annual training from ERSI to ensure raters are at least 85% reliable. Raters engage in reliability checks at minimum every 10 visits.
- <sup>33</sup> Compliance Monitoring ensures that state funds provided to programs are utilized according to their intended purpose and that services are delivered in compliance with requirements. Criteria: Priority for monitoring extends to programs that are: In their first year of funding, experiencing licensing compliance challenges, non-compliant with approval system requirements including reporting and required criteria, chronically under enrolled, non-compliant with OEC reporting requirements, General Policies, or legislation, enrolling families in OEC funded spaces that do not meet income eligibility requirements, experiencing significant issues as determined by OEC. Monitoring will be conducted by a team from the Division of Early Care and Education at OEC.

#### **CONNECTICUT** - Connecticut Smart Start

- <sup>1</sup> For the entire 2018-2019, there was an open position which was covered on an interim basis by an existing staff member familiar with the program. The former program manager was available for consultation.
- <sup>2</sup> Across all state funded preschool programs, any sites that are not currently accredited or for whom quality issues have been identified through ongoing monitoring, an Early Childhood Environment Rating Scale, Third Edition (ECERS-3) is required. While these programs are required to secure the services of an approved rater on their own, the Office of Early Childhood (OEC) has contracted to support the development and maintenance of a cadre of approved, reliable raters.
- <sup>3</sup> Only local or regional boards of education are eligible to apply for Smart Start program funds.
- <sup>4</sup> No additional funding has been appropriated for this preschool program. Funding has remained level.
- <sup>5</sup> Children born in 2012 or before are not included.
- <sup>6</sup> Smart Start programs must operate the same number of days as the rest of the school system, which is a minimum of 180 days per year.
- <sup>7</sup> Regarding the minimum age for preschool eligibility, children age 2 years and 9 months may attend, but it is locally determined if they can start prior to their third birthday.
- <sup>8</sup> Districts may prioritize enrollment based on local need.
- <sup>9</sup> It is a local decision whether to charge tuition. However, if the district chooses to charge tuition, they must use the Office of Early Childhood (OEC) Sliding Fee Scale.
- <sup>10</sup> Smart Start does not require comprehensive services, but local School Districts provide a variety of services unique to their communities.
- <sup>11</sup> While the legislative requirements regarding the identification of English learners continues to begin at kindergarten, beginning in June of 2018 the CT State Department of Education added an Optional Identification Policy for Students enrolled in PK 4 who are at least 4 years old. This Optional Policy offers a recommended approach for identifying 4-year-olds enrolled in public preschool programs and the Public School Information System (PSIS) using the *preLAS* 2000 English version.
- <sup>12</sup> Programs are required to develop and implement a written plan for the daily program activities including indoor and outdoor physical activities which provide opportunities for fine and gross motor development.
- <sup>13</sup> CT ELDS are for birth to age five. Therefore, they are inclusive of state infant and toddler development standards.
- <sup>14</sup> CT has developed a series of videos and resources for families that are connected to the CT ELDS. In addition, crosswalks between the CT ELDS and several assessment tools have been completed. Series of documents also available: 'Using the CT ELDS to Support All Children' available and embedded in PD available and embedded in PD Aligned framework for formative assessment tied to CT ELDS (CT Documentation and Observation for Teaching System-CT DOTS).
- <sup>15</sup> Locally determined assessment, but aligned with ELDS: The Contractor agrees that it shall ensure that both the curriculum and child assessments used by its facilities are aligned to ELDS. CT offers an aligned framework for formative assessment tied to CT ELDS (CT Documentation and Observation for Teaching System-CT DOTS).
- <sup>16</sup> Guidance documents available: 'Supporting All Children Using the CT ELDS: Building Meaningful Curriculum' includes a curriculum self-assessment tool, which has been used in trainings for administrators. Guidance document on intersection of Standards, Curriculum, and Assessment provided at state funded program meetings.
- <sup>17</sup> The State Department of Education certification, which must include pre-K or early childhood specialization, is required for all Smart Start teachers.
- <sup>18</sup> Lead Teachers are certified by the State Department of Education (SDE) and must meet SDE professional learning requirements and professional learning plans.

- <sup>19</sup> All salaries are determined locally. Any arrangements regarding programming or compensation outside of the school year, school day program is handled locally and the OEC does not have a record of any such arrangements. CT has a workforce report viewed by the General Assembly outlining a plan for compensation but no action has been taken.
- <sup>20</sup> This amount includes \$1,003,249 for capital improvements (state funding).
- <sup>21</sup> IDEA funds and Title 1 funds may be used by local districts to also support this state-funded preschool program; however, this varies by district and is not reported to the OEC.
- <sup>22</sup> All classrooms must be in public schools.
- <sup>23</sup> There is not a specific policy regarding child assessment in Smart Start programs; however, because state policy requires NAEYC accreditation it is expected that all programs are engaging in ongoing assessment to inform instruction.
- <sup>24</sup> Programs may use any curriculum and assessment that is aligned with the CT Early Learning and Development Standards. There is no policy regarding how the pre-K assessment data are used. Communities have been known to use this data to guide teacher training and PD, to share data upon kindergarten enrollment, to adjust curricula and track child and program outcomes over time.
- <sup>25</sup> The structured observation is only required for programs that are not NAEYC accredited or Head Start approved. Only programs that are not NAEYC accredited or Head Start approved are required to have an ECERS-3 by a state approved, reliable rater. State approved raters are trained by ERSI staff.
- <sup>26</sup> The state funds annual training from ERSI to ensure raters are at least 85% reliable. Raters engage in reliability checks at minimum every 10 visits.
- <sup>27</sup> Compliance Monitoring ensures that state funds provided to programs are utilized according to their intended purpose and that services are delivered in compliance with requirements. Criteria: Priority for monitoring extends to programs that are: In their first year of funding; Experiencing licensing compliance challenges; Non-compliant with approval system requirements including reporting and required criteria; Chronically under enrolled; Non-compliant with OEC reporting requirements, General Policies, or legislation; Enrolling families in OEC funded spaces that do not meet income eligibility requirements; Experiencing significant issues as determined by OEC. Monitoring will be conducted by a team from the Division of Early Care and Education at OEC.

### **DELAWARE** - Delaware Early Childhood Assistance Program (ECAP)

- <sup>1</sup> In state and out of state professional development days, participation in national state cohort programs like National Governor's Association (NGA) and Council of Chief State School Officers (CCSSO), observations of pre-K programs and technical assistance supporting pre-K programs, national Head Start technical assistance.
- <sup>2</sup> At times, site-level monitoring is contracted out. Also, some professional learning speakers are contracted out. All programs are in Delaware Stars, which performs program evaluations as part of the state's QRIS system.
- <sup>3</sup> Yearly self-assessment that mirrors the continuous quality improvement requirements of the Head Start Program Performance Standards; we self-assess using quarterly reports every three months, with an emphasis at the end of quarter three in order to write next year's contract scopes.
- <sup>4</sup> The total number of children is the number of seats funded by the Delaware Department of Education (DDOE), Office of Early Learning (OEL). Enrollment numbers by age reflect children who were enrolled and left the program; seats are filled within 30 days as per Head Start Program Performance Standards.
- <sup>5</sup> Head Start programs in Delaware also have Early Childhood Assistance Program (ECAP)-funded children enrolled, but the State does not track the braiding or blending of funding.
- <sup>6</sup> Programs are required to provide a minimum of 3.5 hours of direct service per day. Schedule requirements are indicated by the Head Start Program Performance Standards (HSPPS) and Delaware's QRIS requirements. Programs that operate longer than 3.5 hours per day have funding from multiple sources to support the additional service hours. Some ECAPs align with school district schedules. Some programs use state subsidy (Purchase of Care) dollars to extend the program day for children. Programs operate for at least nine months but do not necessarily follow school district calendars. The program year for state-funded ECAPs is based on the state fiscal year and extends from July 1 through June 30 of the following year; programs determine operating schedules within this program year.
- <sup>7</sup> Programs provide high-quality educational and comprehensive services to children for at least one hundred and sixty (160) days per year, five (5) days per week, and three and a half (3.5) hours per day with ECAP funding.
- <sup>8</sup> ECAP funding supports enrollment of eligible preschool-aged children, defined as at least three-years-old after August 31 to kindergarten eligibility age, at most fiveyears-old on or before August 31 of the respective program year.
- <sup>9</sup> ECAP-funded children must meet the federal Head Start Program Performance Standards (HSPPS) eligibility guidelines. Ten percent of available slots must be provided for children with disabilities; programs can apply for waivers to this requirement. Effective as of the Head Start Act of 2007, 35% of enrollment may be children whose family incomes are between 100% and 130% FPL after priority is given to children at or below 100% FPL.
- <sup>10</sup> As per the federal Head Start Program Performance Standards, each program establishes selection criteria annually based on community needs identified in its community needs assessment; this may result in identification of additional risk factors.
- <sup>11</sup> Delaware follows the Head Start Program Performance Standards.
- <sup>12</sup> At least one meal is required; which meal is offered depends on the duration of the day and the start and end time.
- <sup>13</sup> ECAPs follow the requirements for screenings per the federal Head Start Program Performance Standards. Depending on the screening, these are conducted within the first 45 or 90 calendar days of the program year. Screening procedures are locally determined.
- <sup>14</sup> Comprehensive services are required, but the specific services offered are determined locally. ECAPs follows Head Start Program Performance Standards which require comprehensive services.
- <sup>15</sup> Programs are required to follow Head Start Performance Standard 1302 Subpart E—Family and Community Engagement Program Services. Parent Involvement activities include: parent activities to promote child learning and development, offer opportunities for parents to participate in research-based parenting curriculum, provide parents with opportunities to participate in the program as employees or volunteers, and family partnership process.
- <sup>16</sup> Programs are required to follow Head Start Performance Standard 1302.71: Transitions from Head Start to kindergarten. Activities include: family collaborations for transitions, community collaborations for transitions, learning environment activities, and transition services for children with an IEP.
- <sup>17</sup> This requirement is through Delaware Stars and all ECAPs are required to be in Delaware Stars.
- <sup>18</sup> Curriculum decision-making and implementation is guided by Delaware Stars for Early Success, Delaware's Quality Rating and Improvement System. All ECAPs are a Star 4 or 5, and thus follow curricula guidelines and receive technical assistance as a Stars Level 4 or 5 center.
- <sup>19</sup> Federal Head Start Program Performance Standards require at least an associate degree in early childhood education or a related field in addition to coursework equivalent to a major relating to early childhood education and experience teaching preschool-age children for all lead teachers. 50% of teachers must have a BA in child development, early childhood education, or equivalent coursework. Lead teachers in both public and private settings must meet these requirements. Additional certifications and specializations are required by school district programs. (State and federal requirements are dictated by the funding source).
- <sup>20</sup> Federal Head Start Program Performance Standards require that assistant teachers must have at least a CDA, be enrolled in a program leading to an associate or baccalaureate degree, or be enrolled in a CDA program to be completed within 2 years.
- <sup>21</sup> The number of teachers is not currently tracked because ECAP funding supports multiple classrooms in each of our programs.
- <sup>22</sup> This amount reflects only Delaware's ECAP-funded program; therefore, this is the state budget line item that directly supports this program. Delaware spends more local, state, and federal dollars on preschool through other initiatives that are not a part of this survey; Programs determine whether they braid or blend funds from these other sources. The State does not specify what other sources to use to support care and education for ECAP-funded seats.
- <sup>23</sup> The reimbursement rate is calculated annually based on state appropriation. \$7,140.00 per year or \$595 per month from July 1, 2018 on. Reimbursement rates are consistent per seat. Training and technical assistance dollars are allocated based on the total number of children served at each site (ex. Sites with more children receive a higher stipend for training and technical assistance.)
- <sup>24</sup> All programs use MyTeachingStrategies (formerly Teaching Strategies GOLD) because the State funds child portfolios for all Star 4 and 5 programs.

#### **DISTRICT OF COLUMBIA - D.C. Universal Pre-K**

- <sup>1</sup> The District uses a mixed-delivery system operating across three sectors for pre-K services, including traditional public schools (DCPS), public charter schools (PCS), and publicly-funded community-based organizations (CBOs) that have a high-quality designation. The District of Columbia Public Schools (DCPS) provides publicly-funded pre-K that is open to all DC residents. DCPS receives funding at the Uniform Per Student Formula Funding (UPSFF) level for students participating in pre-K classrooms. Additionally, DCPS receives Head Start funding, which enables schools to provide comprehensive child and family support services to all students enrolled in Title I schools through implementation of the Head Start School-Wide Model. PCS provide publicly-funded pre-K that is open to all DC residents. While PCS receives funding at the UPSFF level from the District government, they operate independently from the traditional public school system. Each PCS is authorized and monitored by the DC Public Charter School Board (PCSB). Through a partnership with the United Planning Organization, select PCS sites also receive Head Start funding to support pre-K programming. CBOs that achieve and maintain a high-quality designation under the Pre-K Enhancement and Expansion Act, provide publicly-funded pre-K that is open to all DC residents. These CBOs receive an allocation of funding to supplement funds received through the District's subsidized child care program and may also receive funding through the federal Head Start program up to the UPSFF level for each student served.
- <sup>2</sup> Included in total reported FTEs.
- <sup>3</sup> Professional learning opportunities include: Child Growth and Development, Observing, Documenting, and Assessing to Support Young Children, Health, Safety, and Nutrition, Curriculum, Inclusive Practices, Learning Environments, Social Emotional Development and Mental Health.
- <sup>4</sup> Across the District's eight Wards, pre-K is offered in 37 of 66 Local Education Agencies. An additional 25 pre-K programs are offered in CBOs.
- <sup>5</sup> Most elementary schools in DCPS and PCS offer pre-K for age-eligible students. Additionally, the pre-K enhancement and expansion program provides funding to high-quality CBOs. PCS sites that are approved to provide pre-K (by way of the school's charter) may offer pre-K to any student that meets the District residency and age eligibility requirements.
- <sup>6</sup> A small number of LEAs may use later cutoff dates.
- <sup>7</sup> Ratios and group size requirements are indicated for the sector (e.g. applicable to DCPS and CBOs). Ratios and group size requirements are based on the age of the youngest child in the classroom. PCS have independent authority to develop their own set of guidelines/program standards for classes within each school.
- <sup>8</sup> Only DCPS Title I schools are required to have these screenings. All students enrolled in DCPS, PCS and CBOs must have a completed DC Universal Health Certificate, completed and signed by the health provider, and must verify screenings for vision, hearing, health, dental, language/speech, developmental/behavioral, height/weight/ BMI, and completion of immunizations. The required components of the physical exam as set by DC's EPSDT can be found at https://www.dchealthcheck.net/trainings/ exam/exam.html. In PCS, schools with nurses give vision and hearing screenings apart of services. DC provides funding to DC health (Dept. of Health) to provide nurses in schools with an approved nurse's suite. They do not provide funds directly to schools for nurses. DC Health contracts with Children's School Services (a division of Children's National Medical Center) to provide nursing services to DC schools.
- <sup>°</sup> All students identified with a potential delay are required to be referred to DC's Early Stages program.
- <sup>10</sup> In DCPS, 60 of 78 pre-K programs are Title I and therefore meet this requirement through the DCPS Head Start School-Wide Model based in Title 1 elementary schools. PCS are not required to offer these services though they report that they are offered.
- <sup>11</sup> DCPS & CBOs offer a variety of parent involvement activities including parent-teacher conferences, home visits, play-dates, parent information sessions and trainings. Additionally, DCPS Title 1 schools provide parenting training through the Head Start school-wide model, utilizing an established parenting curriculum, as well as a host of other engagement activities and trainings, which vary according to the needs of the community. PCS have independent authority to develop their own parent involvement activities within each school.
- <sup>12</sup> In DCPS, transition activities that support children as they transition include but are not limited to lessons that expose children to the idea of kindergarten and the transition process; visits from kindergarten teachers to the pre-K classrooms; opportunities to visit and spend time in the kindergarten classrooms; opportunities to learn from and engage with kindergarten students; and a discussion of and, in some cases, gradual transition to some kindergarten routines and procedures. Activities that support families through the transition include but are not limited to an open house for parents to visit the kindergarten classrooms while in session; parent curriculum nights during which parents can meet the kindergarten teachers and learn about classroom routines and expectations; and information about how they can support their children through the transition process and prepare them for the transition. Programs also hold data meetings during which pre-K teachers, kindergarten teachers, and other early childhood staff meet to discuss individual student data and to plan accordingly for students' transition. CBOs assist families with kindergarten transition in a variety of ways, including providing information on kindergarten registration requirements, establishing a transition calendar with important dates leading up to kindergarten registration and recommended reading for children prior to kindergarten; ensuring parents have up-to-date and complete immunization and oral health records, and other general informational and assistance supports. These activities help children experience a smooth transition from pre-K to kindergarten. PCS must follow the Every Student Succeeds Act (ESSA) standards outlined in the Memorandum of Understanding with the Office of the State Superintendent of Education or an equivalent procedure.
- <sup>13</sup> The District provides policy guidance for identification and placement services (for DLLs) to all state-funded LEAs (public schools and public charter schools preschool programs). If the OSSE Home Language Survey indicates that a language other than English is spoken in the home, the student is screened using the Preschool IDEA Oral Language Proficiency Test (Pre-IPT Oral). If the child is not fluent, then he/she will be designated as an English Learner (EL) and receive EL services. Additionally, the DCPS early childhood education division has two coaching positions focused on supporting DLLs and building capacity among coaches assigned to schools with higher proportions of DLL students.
- <sup>14</sup> The District provides transportation to/from DCPS preschool programs for children with special needs, including those who have an Individualized Education Plan (IEP). PCSs have independent authority over transportation.
- <sup>15</sup> DC's Common Core Early Learning Standards include content for children from birth through kindergarten.
- <sup>16</sup> The District provides pre-K programming through three sectors: DCPS, PCS, and in CBOs. Each sector has different teacher requirements. DCPS: Lead teachers must have a Bachelor's degree, pass a core Praxis test in reading, writing and math, and pass a Principles of Learning & Teaching - Early Childhood test that verifies their content knowledge. PCS: The state gives public charter schools the authority to establish their own requirements for teacher education and credentials. CBOs: Lead teachers must have a Bachelor's degree in child development, early childhood education, or child and family studies. Alternately, a lead teacher is qualified to teach if they hold a Bachelor's degree in a field other than child development, early childhood education, or child and family studies and have 18 credits in early childhood education.
- <sup>17</sup> The state gives PCSs the authority to establish their own requirements for teacher education and credentials. In CBOs, assistant teachers must hold at least an Associate's degree (AA) in child development, early childhood education, or child and family studies. Alternately, they must hold an AA in a field other than child development, early childhood education, or child and family studies and have 9 credits in early childhood education.
- <sup>18</sup> DCPS requires teachers to receive ongoing classroom-embedded support such as coaching and mentoring. Ongoing classroom-embedded support is not required for assistant teachers in DCPS; however, many schools require teaching teams to be coached together. PCS determine the type of training teachers receive.
- <sup>19</sup> All DCPS and CBO Lead Teachers are required to have a BA (at a minimum) to teach in pre-K.
- <sup>20</sup> DCPS requires salary and fringe benefit parity for lead teachers, including same starting salary, retirement benefits, and health care as K-3 for all years of service. Additionally, the DCPS salary schedule is prorated for differences in length of work day or year. DCPS preschool teachers receive professional development at their schools on an ongoing basis and are compensated the same as their colleagues in K-3 grades. For PCS, salary, fringe benefit parity, requirements, and/or supports for lead teachers is under the exclusive control of charter schools. CBOs are required to pay lead teachers the same as that indicated on the DCPS pay scale.
- <sup>21</sup> For PCS, requirements and/or supports are under the exclusive control of charter schools.
- <sup>22</sup> The Uniformed Per Student Funding Formula (UPSFF) is the formula used to determine the annual funding for DC public schools, public charter schools, and CBOs that participate in the District's universal pre-K program. The UPSFF was established by the District of Columbia School Reform Act of 1995 to ensure that all public schools received the same level of funding on a per-student basis. The UPSFF applies to appropriations from the DC General Fund. The UPSFF foundation amount is enhanced according to different weights for higher-cost grade levels and supplemental funding weights for students with particular needs. During the 2018-2019 school year, the Uniformed Per Student Funding Formula for Pre-K 3-year-olds was \$14,282 and for 4-year-olds the per pupil rate was \$13,855.
- <sup>23</sup> DCPS classrooms are required to use Teaching Strategies GOLD. In CBOs, child assessment tools are required to be aligned with the ELDS and the curriculum selected by pre-K programs. The curriculum must also be aligned with the District's Common Core Early Learning Standards. PCS have the authority to determine if they administer child assessments and if they do, they can select their own tool(s).

- <sup>24</sup> All data collectors have a current CLASS Pre-K certification through Teachstone. Data collectors participate in monthly calibration activities to ensure on-going reliability with the CLASS measure. A random sample of the classrooms are 'double-coded' to ensure sufficient inter-rater reliability. Each data collector is screened for fidelity to data collection protocols during actual observation visits. Data collectors must pass the fidelity check in order to continue collecting data for the vendor.
- <sup>25</sup> CBOs participating in subsidized child care or providing public pre-K are required to be part of Capital Quality, the District's enhanced QRIS system. DCPS and PCS are required to be part of an accountability system that is aligned with the state's QRIS.

#### FLORIDA - Florida Voluntary Prekindergarten Program (VPK)

- <sup>1</sup> Voluntary Prekindergarten (VPK) is administered by the Florida Office of Early Learning (OEL) which is part of the Florida Department of Education. The Office of Early Learning Executive Director reports to the Commissioner of Education.
- <sup>2</sup> Number of FTEs includes three that were unfilled during 2018-2019. The vacant FTEs include two VPK Regional Facilitators and one VPK Manager.
- <sup>3</sup> Professional learning opportunities for state staff include participation in ECE conferences and online VPK courses for content knowledge. One-on-one mentoring is provided for new staff.
- <sup>4</sup> While OEL governs day-to-day operations of statewide early learning programs and administers federal and state child care funds, across the state 30 regional early learning coalitions and the Redlands Christian Migrant Association are responsible for delivering local services.
- <sup>5</sup> The purpose of the Florida Kindergarten Readiness Screener (FLKRS) is to gather information about a child's overall development and address each student's readiness for kindergarten based on the Florida Early Learning and Developmental Standards for 4-Year-Olds to Kindergarten. FLKRS has also been used to calculate VPK Provider Kindergarten Readiness Rates, which measure how well a VPK provider prepares 4-year-olds to be ready for kindergarten. Data is analyzed annually for the purpose of planning professional development and related resources.
- <sup>6</sup> All school districts are required to offer the 300-hour VPK program during the summer.
- <sup>7</sup> Enrollment reflects the Program Year VPK enrollment. The number of 5-year-olds enrolled in VPK vs. kindergarten is not currently available.
- <sup>8</sup> The VPK program is universal and does not track which children have IEPs. A small number of children (178) attend a special VPK program known as Specialized Instructional Services (SIS) where parents can divert the regular funding for the VPK program to obtain specialized services for their children based on the child's IEP.
- <sup>9</sup> Minimum operating hours are 540 hours for the school-year program (most programs operate 3 hours per day, 5 days per week) and 300 hours for the summer program (most programs operate 8 hours per day, 5 days per week). Providers are allowed to determine their individual calendars in order to meet those requirements. The school-year program cannot start earlier than two weeks before Labor Day, or before the first day of school according to the local school district calendar, and must end by June 30. The summer programs operate on a 180-day calendar. Most summer programs operate on a two-month calendar.
- <sup>10</sup> Children must be 4 years old on or before September 1 to attend VPK. As of July 2016, parents of young 4-year-olds (those born between February 2 and September 1) could opt to enroll their child in VPK a year later when the child is 5 years old.
- <sup>11</sup> Child care providers are required to have a plan of scheduled daily activities, which includes meals and snacks as appropriate for the age and the times children are in care. Meals and snacks are required for extended-day programs.
- <sup>12</sup> All children participating in programs in licensed child care facilities or public schools must have evidence of vision, hearing, and immunization/general physical health screenings. Referrals for follow-up are recommended by the health professional. For public school programs, referrals for further follow-up are required. The VPK program allows faith-based license-exempt providers to offer the state-funded preschool program. For further information, please visit http://www.floridahealth.gov/programs-andservices/childrens-health/school-health/enrollment.html and https://www.myflfamilies.com/service-programs/child-care/laws-and-requirements.shtml.
- <sup>13</sup> VPK providers are required to implement the Florida Early Learning and Developmental Standards that include physical development and gross motor skills. VPK providers have the flexibility to create their own daily schedule.
- <sup>14</sup> The early learning standards are aligned with the Florida Kindergarten Standards.
- <sup>15</sup> The Florida Early Learning and Developmental Standards Four Years Old to Kindergarten (2017) Educator's Guide was developed to provide support for VPK teachers implementing the standards. The Guide includes information on meeting needs of diversity and how learning can be supported at home.
- <sup>16</sup> The VPK Assessment is required for use with children in all VPK programs.
- <sup>17</sup> Lead teachers in the summer program must have a Bachelor's degree or higher in: Early Childhood Education, prekindergarten or primary education, preschool education, family and consumer science, or teacher certification in any area. Lead teachers in the school-year program are required to have a CDA or equivalent, plus specified training about performance standards and emergent literacy training. VPK requires lead teachers, whether working in public or nonpublic school settings, to maintain a valid CDA or the Florida Child Care Professional Credential (FCCPC) equivalent as a minimum credential for the school-year program. A CDA or FCCPC must be renewed every five years. Training in specified performance standards and emergent literacy is also required for school year teachers. Lead teachers in the summer program must have a Bachelor's degree in a specified major and/or teacher certification. All child care personnel in licensed facilities must complete a minimum of 10 clock hours of in-service training.
- <sup>18</sup> Assistant teachers do not have to meet any degree requirements, but must complete a 40-hour training course if employed at a licensed child care facility. This training course is offered by DCF. VPK providers on probation who must complete the Staff Development Plan as a part of their improvement plan, are required to have directors, VPK instructors, and VPK assistants complete several additional trainings.
- <sup>19</sup> VPK teachers in public school VPK programs that are on probation are required to have individualized PD plans. For nonpublic schools, providers on probation must either implement the approved staff development plan including lead and assistant teachers or select a new, approved VPK curriculum. Providers selecting a new curriculum must require lead and assistant teachers to complete the required professional development to implement the curriculum.
- <sup>20</sup> Per child reimbursement rates are a legislative appropriation.
- <sup>21</sup> The Office of Early Learning provides funding from the state to the 30 Early Learning Coalitions in Florida who contract with private VPK providers. Private Subcontracts are permitted with other community programs to help implement the parent outreach component of VPK and also with approved licensed or certified professionals to provide specialized instructional services for children with disabilities.
- <sup>22</sup> The OEL VPK Outreach/Awareness and Monitoring Initiative Grant Agreement awarded to all early learning coalitions (ELCs) requires that a sample of VPK providers in the ELC service delivery area be monitored annually.

#### GEORGIA - Georgia's Pre-K Program

- <sup>1</sup> Georgia has a separate state agency governing services for children birth to age five and their families. Bright from the Start: Georgia Department of Early Care and Learning (DECAL) administers Georgia's Pre-K Program.
- <sup>2</sup> Responses represent staff from the leadership team, Directors, Pre-K Specialists, Coordinators, Inclusion support, Professional Development Support, Informational Technology, Finance, Research, Audits, and Legal.
- <sup>3</sup> We have many other staff who support Pre-K as part of their job responsibilities including finance, legal, audits and compliance, informational technology, professional development support, Work Sampling online support staff, and admin support staff. These employees are not required to have a background or training in ECE.
- <sup>4</sup> Teachstone Classroom Assessment Scoring System (CLASS) (Observer Training, Making the Most of Classroom Interactions, Feedback Strategies), Work Sampling System Online, Curriculum training, Professional Learning Communities, Working with Dual Language Learners, Pyramid Training, Practice Based Coaching, and Best Practices training for Pre-K teachers.
- <sup>5</sup> DECAL contracts with the Frank Porter Graham Child Development Institute at the University of North Carolina to conduct longitudinal research of the Georgia's Pre-K Program. An outside auditing firm is utilized to conduct financial reviews and audits of program grantees. For teacher professional learning courses, the agency contracts with the Best Practices unit of Georgia State University. The agency also contracts with vendors for IT services such as the Pre-K Application and Roster database system. The agency also contracts with professional organizations such as Teachstone and the Pyramid Consortium for professional development and support for the Pre-K

Specialists; however, the specialists are all employees of DECAL.

- <sup>6</sup> In 2011, the Georgia General Assembly authorized an evaluation of Georgia's Pre-K Program. In response to the General Assembly, DECAL commissioned national experts at the Frank Porter Graham Child Development Institute at the University of North Carolina at Chapel Hill to conduct a series of studies to measure the impact of the state's nationally renowned Pre-K program. Reports and summaries from the studies are available here: http://decal.ga.gov/BftS/EvaluationGAPreKProgram.aspx. This includes recent results from the Pre-K Longitudinal Study designed to examine the short- and long-term learning outcomes for children who attended Georgia's Pre-K as well as the quality of their preschool and early elementary school experiences. Reports from the fourth year of the study were issued in August 2019. Additionally, in 2018, DECAL contracted with the University of Georgia's Carl Vinson Institute of Government to study the Georgia's Pre-K waitlist to better understand provider and family perspectives on Georgia's Pre-K enrollment. Results and study materials can be found here: http://decal.ga.gov/BftS/GAPreKEnrollment.aspx. In 2016, DECAL commissioned researchers from Child Trends to conduct an analysis examining the relationship between Pre-K participation and Georgia's Third Grade Assessments (Milestones). This analysis utilized Georgia's Statewide Longitudinal Data System (https://gosa.georgia.gov/statewide-longitudinal-data-system-ga%E2%80%A2awards). Results and study materials can be found here: http://decal.ga.gov/statewide-longitudinal-data-system-ga%E2%80%A2awards).
- <sup>7</sup> Children must be four years old by September 1 of the school year they are attending Georgia's Pre-K program. Five-year-olds can participate in the program if they did not previously attend Georgia's Pre-K program or if a specific approval is given. The exact number of five-year-olds is unknown; however, eligible five-year-olds served are included in the enrollment total.
- <sup>8</sup> The information on the number of children with IEPs is self reported by programs.
- <sup>9</sup> Children who are eligible for kindergarten and attend Pre-K may repeat if the program submits a Retention Request, with supporting documentation, which has been reviewed and approved by DECAL.
- <sup>10</sup> The maximum class size and teacher-to-student ratio were changed as of the 2011-2012 school year, as a result of budget constraints, and will continue at least until the 2019-2020 school year. However, roster data reports that the average class size is 20 students with a 1:10 ratio. The maximum for an Inclusion classroom is 18 students with three teachers.
- <sup>11</sup> All programs are required to serve lunch, but if a program participates in the Child and Adult Care Food Program (CACFP), the program is also required to serve a snack during the pre-K day.
- <sup>12</sup> All children must receive a nutrition (BMI) assessment. Children in blended Pre-K Program/Head Start classrooms are required to have developmental screenings. All Pre-K programs are required to ask parents if a child has received a developmental health screening and provide a referral and appropriate follow-up to children who have not. Children eligible for Medicaid or PeachCare are required to have a 4-year-old full physical exam.
- <sup>13</sup> Programs are required to offer a program orientation and two parent conferences. Additional family activities are required of programs who provide the Pre-K Summer Transition Program (STP). These activities include Parent Cafes, parenting classes and referrals to community services.
- <sup>14</sup> Programs are required to provide information to families on kindergarten registration and ensure that necessary health screenings and immunization documentation is completed. Additionally, resources are provided to programs on planning transition activities including instructional activities, field trips and family meetings. Pre-K assessment data is provided to local school systems through the state longitudinal data system. Additional family activities are required of programs who provide the Pre-K Summer Transition Program (STP). These activities include School Readiness Workshops, Parent Cafes and school field trips. Programs can also utilize funding to support families in attaining necessary health screenings and follow up services, required school entry documentation and school supplies.
- <sup>15</sup> Additional comprehensive services are offered in the Summer Transition Program (STP). Each STP site is funded to have a Transition Coach to work with families.
- <sup>16</sup> Georgia has worked with WIDA to implement the Early English Language Development (E-ELD) Standards. The Standards are aligned with the WIDA K-12 English Language Development Standards and have been cross-walked with states' Early Learning Standards (ELS) and the Head Start Child Development and Early Learning Framework – including the Georgia Early Learning and Development Standards Using Race to the Top- Early Learning Challenge funding, a master cade of WIDA trainers was developed to support programs. Additionally, the Rising Summer Transition Program targets children who are eligible to attend Pre-K the following school year and whose home language is Spanish.
- <sup>17</sup> It is required for Georgia's Pre-K classrooms to include outdoor time in their lesson plans and on their daily schedule The specific time requirements are mandated by the program licensing regulations. (i.e. child care licensing, state school accreditation)
- <sup>18</sup> Additional funding is provided to programs who offer transportation services.
- <sup>19</sup> WIDA developed Early English Language Development (E-ELD) Standards that describe the social and academic language DLLs need to process and produce across standards-based curricula in early care and education programs. The E-ELD Standards are aligned with the WIDA K-12 English Language Development Standards and have been cross-walked with Georgia Early Learning and Development Standards (GELDS).
- <sup>20</sup> DECAL provides a website (www.gelds.decal.ga.gov) which includes resources for families, teachers, and providers on the ELDS. All Pre-K teachers are provided with a GELDS manual and toolbox. PEACH is a newly developed interactive website (www.peach.decal.ga.gov) that provides ELDS-aligned activities for teachers to use in instructional planning. This website allows teachers to develop, save online, and print lesson plans.
- <sup>21</sup> All Georgia's Pre-K classrooms are required to use Work Sampling Online (WSO). A correlation between the ELDS and WSO has been developed. All teachers receive professional development and onsite technical assistance on curriculum, lesson planning, and child assessment.
- <sup>22</sup> A curricula review is currently being conducted for a new list of approved curricula for the 2020-2021 school year. DECAL's current approved curriculum list includes: Alpha Skills Pre-K, Beyond Centers and Circle Time, Big Day for Pre-K, CORE Knowledge, DIG, Frog Street, Galileo, High Scope, Investigator Club, Learn Every Day, OWL, Splash into Pre-K, We Can, and WINGS. This curricula list is provided on the DECAL website (decal.ga.gov/Prek/curriculum) with guidance regarding selection of a curricula.
- <sup>23</sup> Lead teachers must have a minimum of a Bachelor's degree in Early Childhood Education or a related specified field (i.e., Child Development). In addition, 73% of lead teachers hold a Georgia teacher certification issued by the Georgia Professional Standards Commission, which also licenses all K-12 teachers in the state.
- <sup>24</sup> A CDA is the minimum requirement for assistant teachers in Georgia's Pre-K Program. However, the majority of assistant teachers (1,536) hold a state paraprofessional license issued by the Georgia Professional Standards Commission. Additionally, many assistant teachers have a higher ECE credential: 264 have a Technical College Diploma, 345 have a Technical College Certificate, 335 have an Associate's degree, 432 have a BA, and 73 have an advanced degree.
- <sup>25</sup> DECAL provides a minimum of 12 clock hours of training each year to all Georgia's Pre-K lead and assistant teachers. Training is customized for the participants based on their lead or assistant teacher role. This training is offered free of charge to the staff. Programs are required to document the additional three hours of appropriate training.
- <sup>26</sup> Pre-K providers are required to develop a written Professional Development Plan for lead and assistant teachers. The Professional Development Plan for Pre-K staff should include: identified areas for improvement and growth, specific professional learning activities to address these areas (including Pre-K trainings attended), timelines for completion, hours accrued, and reviews of progress toward goals.
- <sup>27</sup> All Pre-K programs have an assigned Education Specialist, with an ECE credential and appropriate experience, who provides classroom-embedded technical assistance and coaching in all classrooms and onsite monitoring for programs. In addition, individual teachers are selected to participate in an intensive professional development project focused on improving teacher-child interactions. These teachers are provided on-going in-class coaching, regular observations, and attend monthly professional learning community sessions.
- <sup>28</sup> The amount of support or number of coaching visits is differentiated based on teacher and program needs. New teachers receive additional visits, while veteran teachers may only be visited two or three times a year. Teachers participating in Making the Most of Classroom Interactions (MMCI) PD receive monthly coaching sessions. Teachers in programs that are in the Quality Support Program (Funding Probation) receive, at a minimum, quarterly classroom observations, goal setting, and targeted technical assistance. In addition, teachers who are identified as struggling with classroom management or dealing with challenging behaviors receive Intensive Professional Development from a regional Inclusion Specialist. A total of 34 child care centers that are funded for Pre-K received resources and training to support full implementation of the Pyramid Model for Supporting Social Emotional Competence in Infants and Young Children, which includes classroom embedded coaching.
- <sup>29</sup> Georgia's Pre-K program guidelines outline policies and requirements for salary and benefits for Pre-K lead teachers. These are updated annually to reflect any changes. In addition, any salary or benefit increases for K-12 teachers in the state budget are also allocated in the Pre-K budget annually. This allows for the Pre-K program to maintain parity with the K-12 system.
- <sup>30</sup> The Georgia Pre-K program guidelines outline policies and requirements for salary and benefits for Pre-K assistant teachers. These are updated annually to reflect any changes. In addition, any salary or benefit increases for K-12 teachers in the state budget are also allocated in the Pre-K budget annually. This allows for the Pre-K

program to maintain parity with the K-12 system. The starting salary for all Georgia's Pre-K assistant teachers is higher than the starting salary for K-12 assistant teachers. Funding for benefits for Pre-K assistant teachers are allocated in the Pre-K grants at the same rate as K-12 teachers. However, private Pre-K programs are allowed to determine benefits at the local level. This allows programs to align Pre-K benefit packages with other employees in the program.

- <sup>31</sup> DECAL offers a six-week Summer Transition Program, which is funded using both state and federal funds (\$1,440,000 in lottery dollars and \$3,775,203 in CCDF funds). This money is included in the information above.
- <sup>32</sup> The per child rate varies according to the provider type (Private Metro, Private Non-Metro, and Public School), service area, number of children served, and the lead teacher credential verified through the Georgia Professional Development System. Head Start programs that operate within a public school are paid at the public school rate. The actual reimbursement amount may vary based on changes in class size, changes in lead teacher credential and number of days offering service. For Public schools: Four Year Degree \$3,087.27 Per Child Per Year, \$308.73 Per Child Per Month, Certified T4 \$3,844.54 Per Child Per Year, \$384.45 Per Child Per Month, Certified T5 \$4,134.14 Per Child Per Year, \$413.41 Per Child Per Month. For private child care settings: Private Metro: Four Year Degree \$3,528.69 Per Child Per Year, \$352.87 Per Child Per Month, Certified T5 \$4,261.54 Per Child Per Year, \$426.15 Per Child Per Year, \$352.87 Per Child Per Month, Certified T5 \$4,261.54 Per Child Per Year, \$426.15 Per Child Per Year, \$370.75 Per Child Per Year, \$322.90 Per Child Per Month, Certified T4 \$3,707.49 Per Child Per Year, \$370.75 Per Child Per Month, Certified T5 \$3,961.89 Per Child Per Year, \$396.19 Per Child Per Month.

In addition to the base rate funding, all grantees also received supplemental funds for lead teacher salary and transportation services. Grantees offering transportation services for children whose families participate in a means-tested program (Medicaid, Supplemental Nutrition Assistance Program, etc.). Grantees received transportation reimbursement at a rate of \$16.50 per month for each child. Grantees also received \$8,000 in startup funds for each newly awarded class.

- <sup>33</sup> Georgia conducts yearly CLASS observations to gather a state baseline. Classrooms are randomly selected to provide a representative snapshot of the program statewide. CLASS observations are provided to programs for program improvement and to support the development of Professional Development Plans. In addition, teachers receive CLASS observations as part of participation in Making the Most of Classroom Interactions (MMCI) professional development. These observations are used in coaching sessions. For programs participating in the state TQRIS, Quality Rated, classrooms receive ECERS observations. The Teaching Practices Observation Tool (TPOT) is utilized in Intensive Professional Development provided by Inclusion and Behavior Support Specialists.
- <sup>34</sup> Additionally, all observation data is collected and reviewed by internal research staff to ensure observations are conducted in a manner supporting the reliability and validity measures established for each tool. Annual professional development is provided for observers, and an internal protocol has been established for each observation tool to ensure consistency.

### HAWAII - Hawaii's Executive Office on Early Learning Public Prekindergarten Program

- <sup>1</sup> Although the Hawaii Department of Education (DOE) does not have authority over the Executive Office on Early Learning (EOEL), EOEL is administratively attached to the DOE.
- <sup>2</sup> Two resource teacher positions were open at the state agency level. Resource teachers provide coaching and mentoring support to all teachers in the Public Pre-K Program. These positions are not included in the total FTE count.
- <sup>4</sup> Opportunities provide information about interactions, language/literacy, social-emotional, art, music, approaches to learning, observation and assessment, coaching, professional learning communities, curriculum planning, effective teaching strategies, ELDS, and family engagement/culture.
- <sup>4</sup> EOEL's Director reports to the Early Learning Board (an independent governing body analogous to the Board of Education).
- <sup>5</sup> EOEL staff engage in ongoing self-assessment with attention to child outcomes, quality of interactions in classrooms, teacher practice, and implementation goals based on teacher observations, professional learning community/coaching data, and ongoing feedback from schools.
- <sup>6</sup> PDG funds were used in SY18-19 to support pre-k classrooms in public charter schools that were not part of the State's public pre-k program.
- <sup>7</sup> Beginning in SY19-20, all charter school pre-k classrooms are part of the EOEL Public Pre-K Program and, as such, will receive state funding. Eighteen public charter school pre-k classrooms funded through the Preschool Development Grant, which expired at the end of SY18-19, are now state-funded through their incorporation into the EOEL Public Pre-K Program.
- <sup>8</sup> Although there is no minimum requirement specifically stated in statute, the understanding is that the publicly funded pre-K program will run on the same calendar and schedule as the DOE public elementary school in which the classrooms are housed. This is the equivalent of 30.5 hours per week.
- Priority is given to families who fall into the following at-risk categories: at or below 300% FPL; child disability or developmental delay; history of abuse, neglect, or family violence; homelessness or unstable housing; home language other than English; Parental substance abuse; teen parent; and child history of foster care. However, if a school offering an EOEL Pre-Kindergarten Program is unable to fill all spaces, the income requirement may be waived and the spaces can be offered to families who do not fall into the at-risk categories.
- <sup>10</sup> Breakfast is offered before the start of the school day for a fee (unless the student qualifies for free or reduced-price meals).
- <sup>11</sup> In order for a child to register and enroll in the EOEL Pre-Kindergarten Program, which is offered on DOE public school campuses, he/she must have completed a physical exam which includes vision, hearing, height/weight, blood pressure, required immunizations, and a TB test.
- <sup>12</sup> Parent conferences are offered to all families who have children in DOE schools, which includes pre-K. While transition to kindergarten activities are not a requirement, most DOE schools offer support (determined by individual schools) to students entering kindergarten across the state. Home visits are not required and are done on a voluntary basis by teachers who choose to implement this practice.
- <sup>13</sup> Policies related to serving DLLs are established by the Department of Education. Children in the public pre-K program receive the same services and supports as all K-12 students in the DOE. For more information, see: https://docs.google.com/document/d/1-stl5tKtNsl1zFwE9znJVa4UoTBCBSpqgdLcALZy5oM/edit
- <sup>14</sup> The requirement refers to outdoor learning center and activity time.
- <sup>15</sup> Hawaii's ELDS are aligned with the Common Core State Standards, which include college- and career-readiness standards.
- <sup>16</sup> EOEL has worked with the Hawaii Teacher Standards Board to change licensure requirements relating to early childhood education. Starting January 1, 2020, any individual adding the fields of Early Childhood Education (ECE) PK-3 and ECE PK-K to an existing Hawaii teaching license must complete 30-36 credit hours from a stateapproved teacher preparation program in ECE.
- <sup>17</sup> Educational assistants can also have a high school diploma and 48 semester credits of baccalaureate level courses from an accredited institution of higher education recognized by the DOE. The 48 semester credits can be from various program or academic areas but three must be for math and three for English courses. Hawaii is in the process of working on the implementation of a requirement for all assistant teachers in the EOEL Pre-Kindergarten Program to have at least nine credits of coursework (comparable to a CDA) in Early Childhood or Child Development.
- <sup>18</sup> Although there is no state requirement, the union contract requires 21 hours of teacher in-service professional development. All teachers are required to be in the union. The union contract is negotiated with the state. For EOEL Pre-kindergarten teachers, at least 60 hours of professional development in ECE are offered to teachers per year in addition to the required 21 hours.
- <sup>19</sup> Professional development sessions are typically either full-day or 1.5 to 2 hours.
- <sup>20</sup> Coaching and mentoring support is provided to teachers and assistant teachers. The frequency of coaching and mentoring is dependent upon the knowledge base and skills of the individual teacher and assistant teacher based on self-reporting, ongoing observations by early learning resource teachers and school administrators, as well as the CLASS assessment. Experienced teachers may receive coaching and/or mentoring one to two times a month while those needing more support may receive coaching/mentoring one to two times per week.
- <sup>21</sup> All teachers in the Public Pre-Kindergarten Program are members of the Hawaii State Teachers Association (public school teachers' union) and have contracts which determine their salaries and benefits and ensure parity across all grade levels pre-k through 12.
- <sup>22</sup> All teachers in the Public Pre-Kindergarten Program are members of the Hawaii State Teachers Association (public school teachers' union) and have contracts which determine their salaries and benefits and ensure parity across all grade levels pre-k through 12. Neither preschool nor K-3 teacher assistants receive paid time for professional responsibilities.
- <sup>23</sup> In Hawaii, there is no "reimbursement rate" for public pre-k classrooms, as the question asks. However, schools do receive an initial \$20,000 for start-up costs and a

subsequent \$8,000 each year, half of which is for furniture and supplies and the other half for administrative overhead. These figures were originally based on estimated need and have subsequently been revised to better reflect actual spending patterns among schools on their public pre-k classrooms in previous years. Teacher salaries are determined through the collective bargaining process by the Hawaii State Teachers Association and the Department of Education. EOEL also provides funding for substitutes so teaching staff can attend PD, the cost of which is based on DOE's substitute teacher wages (http://www.hawaiipublicschools.org/ConnectWithUs/ Employment/JobOpportunities/Pages/Substitute-teachers.aspx). Travel costs for staff to attend EOEL PD is based on collective bargaining between the DOE, Hawaii State Teachers Association and on DOE's travel policies. Other resources are purchased for the schools (e.g., professional books) on an as-needed basis as determined by EOEL's assessment of the professional development needs of the schools.

<sup>24</sup> Site visits are conducted through routine coaching and mentoring where support is provided to program staff.

### ILLINOIS - Illinois Preschool for All (PFA)

- <sup>1</sup> Individuals who work indirectly with the ECE program are not required to have a background in ECE.
- <sup>2</sup> The one vacant FTE was a principal consultant position, which was filled in 2019-2020.
- <sup>3</sup> All staff participate in professional development which includes on-site PD and webinars.
- <sup>4</sup> The Early Childhood Director reports to the Executive Director of Programs who then reports to the State Superintendent of Education.
- <sup>5</sup> The Early Childhood Department routinely looks at data and policies and then makes adjustments as necessary.
- Children from all counties participate. However, funding does not allow for services to be provided to all children whose parents want them to attend.
- <sup>7</sup> The sustainability plan for PDG includes continuing to serve those slots in the state expansion model but Illinois is planning on continuing the grantees at the same level they received through federal funding.
- <sup>8</sup> Children are enrolled in part-day state-funded preschool and part-day Head Start, blending funding sources to provide full day services.
- <sup>9</sup> Children must be 3 years old to enroll in preschool, but children who turn 3 after September 1 may enroll in PFA after turning 3 if there is space in the class. School districts may enroll children in kindergarten before they are age 5 based on local policy.
- <sup>10</sup> Low income is one of the risk factors taken into account in determining program eligibility. Programs use an eligibility form that consists of weighted criteria based on risk factors. Programs serve those children most in need in the community as determined by those exhibiting the most at-risk factors. Children must meet at least 2 risk factors to be eligible.
- <sup>11</sup> Vision and hearing screening must be conducted annually for preschool age children by technicians or nurse trained and certified by the Illinois Department of Public Health. Evidence of completing the physical exam and immunizations must be provided by October 15. Programs work with parents to ensure children receive dental examinations but there are no state requirements to report on dental examinations until kindergarten. The physical examination involves all component give on the State of Illinois Certificate of Child Examination, including a complete immunization records, medical history, diabetes screening and lead assessments. Students transferring from another Illinois school must present copies of their current Illinois school health records. Comprehensive services are required in the Preschool for All State Expansion model and included medical and dental homes.
- <sup>12</sup> Preschool for All (PFA) grantees must provide for active and continuous participation of parents or guardians. Programs must provide and document opportunities for parent education and involvement as well as ongoing two-way communication with parents and guardians to comply with the PFA grant. No fees will be charged for child supplies, materials, field trips, or registration.
- <sup>13</sup> Grant compliance requires written transition plans for children entering kindergarten.
- <sup>14</sup> Public Act 100-0645 makes changes to who can teach in PFA classrooms. Between 2017 and 2023, educators who hold one of the two following credentials and are working towards a Professional Educator License can teach in a PFA program: A Gateways ECE Credential Level 5 and An Educator License with Stipulations with a Transitional Bilingual Educator endorsement and have either passed the ECE content test or have completed at least 9 semester hours of ECE coursework. Public Act 100-822 makes some changes to who can participate in alternative licensure programs. This law allows for early childhood educators in alternative licensure programs to keep their jobs in community-based organizations while enrolled in the alternative licensure program. Executive Directors and Lead Teachers in community-based EC programs are now considered Qualified Equivalent evaluators of EC educators.
- <sup>15</sup> ExceleRate Illinois, the Quality Recognition and Improvement System, provides additional information about child assessment and a list of assessments that are aligned with the Illinois Early Learning and Development Standards (IELDS). Additional information can be found at: http://www.excelerateillinoisproviders.com/resources/ resources-by-standard?id=51. The Illinois Early Learning Project provides resources, tip sheets, benchmark videos, etc.: http://www.illinoisearlylearning.org/
- <sup>16</sup> The teacher assistant in the classroom must hold an Educator License. To be eligible, an individual must be at least 20 years of age and hold a high school diploma or its recognized equivalent (GED) and meet one of the following requirements: (1) Hold an Associate's Degree (or higher) from a regionally accredited institution of higher education, (2) Completed at least 60 semester hours of credit from a regionally accredited institution of higher education, (3) Presents an official score report from Educational Testing Service (ETS) showing a score of 460 or higher on the ParaPro test, or (4) Presents evidence of earning the following scores on the Work Keys test: Reading for Information (4), Writing or Business Writing (3), and Applied Mathematics (4).
- <sup>17</sup> Assistant teachers must work under the direct supervision of a licensed teacher.
- <sup>18</sup> Each program must have staff development procedures and ongoing PD activities that demonstrate how the results of the assessment were used to inform the program's staff development. Assistant teachers are not required by ISBE licensure to have PD hours, however, the PFA grant requires assistant teacher to have PD plans.
- <sup>19</sup> Coaching is provided to teachers in PFA classrooms based on the monitoring report for that PFA program. However, coaching is not required by state policy.
- <sup>20</sup> Results from the PFA monitoring visit may result in programs being invited to participate in the PFA Coaching Project. The project is funded by ISBE through the Illinois Resource Center at no cost to programs. Programs receive support, on-site visits, and resources from the PFA Coaching Project to assist in the process of continuous program improvement. PFA coaches are experts in the field of ECE and have extensive experience with PFA. On average, coaches visit their teachers once a month. Coaches also meet with the administrators, often together with the teacher. Length and timing of visits vary based on the experience of the teacher and whether a monitoring visit is scheduled, but 32 hours per year are allowed per teacher and 4 hours per year per administrator. The coach is responsible for using these hours as needed.
- <sup>21</sup> Public School District salaries and fringe rates are set by union bargaining agreement at a local level. For our state funded PFA programs we do not have salary parity for nonpublic school employees, however, parity is required in sites participating the state-Preschool for All Expansion and Federal Preschool Development Grant. In those sites, salary must be comparable to the local K-12 school salary schedule.
- <sup>22</sup> Public School District salaries and fringes for assistant teachers are set by union bargaining agreement at a local level.
- <sup>23</sup> The total appropriation for the ECBG Block grant was \$493,738,100. Another state agency contributed \$6,400,000 to the ECBG grant in FY19 for a total of \$500,138,100. The total expenditures were \$500,131,793 in FY19. Between both programs (3-5) and the (0-3) the expenditures were \$489,792,014. The amount of the ECBG grant expenditure for preschool services on was \$385,174,818. Lastly, the federal preschool development grant had \$17,919,957 in expenditures in FY19 during the state's no cost extension term.
- <sup>24</sup> Programs were funded by a cost per child during the competitive request for proposals grant process. Brand new Preschool for All programs were funded by a cost per child of \$3,250 and for Preschool for All State Expansion the cost per child was \$9,150. Existing programs in FY18 that were awarded funds for FY19 received their FY18 per pupil funding, unless the applicant requested less funds per pupil in FY19 than awarded in FY18 (in this case, the applicant was fully funded at their request amount in FY19)
- <sup>25</sup> PFA programs can choose any research based assessment tool, but 65% of PFA programs use Teaching Strategies GOLD and 25% use Work Sampling System. The state does not require a specific assessment tool. Each program must use a research-based, authentic assessment system that aligns with the curriculum and documents child progress over time. https://www.isbe.net/documents/235ARK.pdf
- <sup>26</sup> The assessors conduct visits along with either the state anchor, who is at least 90% reliable with the authors, or a lead assessor, who has been 90% reliable with the anchor. These reliability visits take place on every sixth or eighth assessment visit, depending on the experience of the assessor (every six for newer assessors and eight for senior assessors). National Louis University maintains a reliability spreadsheet on everyone monitored by their supervisor.

<sup>27</sup> ISBE principal consultant site visits are conducted on an as needed basis.

#### **IOWA** - Iowa Shared Visions

<sup>1</sup> One position (Education Consultant) was vacant beginning in March 2019; this is included in the FTEs reported previously.

- <sup>2</sup> Staff are supported in attending local and/or national conferences relative to their work and role; some internal learning opportunities are also offered on various topics relative to the work of the team/Department. Examples include attending the NAEYC Annual Conference, participating in a book study related to MTSS in early childhood, discussion of various research articles within work teams, etc.
- <sup>3</sup> The Education Consultant reports to a Bureau Chief who reports to a Division Administrator who reports to the Director at the Department of Education.
- <sup>4</sup> Program data, including student outcome data, is reviewed by the legislated state advisory board members and used to inform an annual legislative report to the Governor.
- <sup>5</sup> Shared Visions Preschool is in 22 out of 330 school districts in the state; there are 32 grants held within these 22 school districts. Additionally, there are 16 other organizations (such as Head Start programs and licensed non-profit child care centers) which provide services through an additional 35 grants.
- <sup>6</sup> In addition to the 1,299 children funded by Shared Visions, 623 children were enrolled in the programs but funded by other sources (for a total of 1,922 children served at one point in time as reported for the Fall 2018 cut-off date).
- <sup>7</sup> The numbers reported are not as of the Fall 2018 cut-off date. Shared Visions collects a cumulative count of children receiving services through an IEP. Of the 89 3-yearolds reported, 51 were enrolled with an IEP and the remaining 38 were identified for services after enrollment. Of the 83 4-year-olds reported above, 46 were enrolled with an IEP and the remaining 37 were identified for services after enrollment.
- <sup>8</sup> There were 480 children enrolled in a Shared Visions program in which the awarded grantee reported collaboration with a Head Start program/use of Head Start funds. It is unknown how many additional children were enrolled in a Shared Visions program with an extended day provided by a Head Start program if it was not coordinated or due to a partnership with the Shared Visions grantee. Program designs include dual enrollment with braided funds, part-day for each program, and state preschool with Head Start providing wrap-around services.
- <sup>9</sup> All program operating schedules are determined locally and are based on community need in the application process. There are no minimum number of hours per day or days per week required for the Shared Visions Program.
- <sup>10</sup> Kindergarten-age eligible children may enroll in Shared Visions if they meet eligibility criteria for income and/or other risk factors.
- <sup>11</sup> A minimum of 80% of funded slots must be filled by children whose families are at or below 130% FPL. No more than 20% of funded slots may be filled by children who are over income and there must be at least one risk factor present for eligibility. Children who are not eligible based on income may enroll provided they are served on a sliding-fee schedule determined at the local level and are eligible according to one or more of the other eligibility criteria. Income eligible children (at or below 130% FPL) may not be charged any fees for participation. Additional locally determined risk factors include: parent is incarcerated, parent is illiterate, parent is chronically mentally ill, and other special circumstances which may be interpreted by the local program. Teen parent is defined as under the age of 18. Programs may enroll children who do not meet income or secondary risk factors, but grant funds cannot pay for their participation and they must be at full pay or covered by another funding source.
- <sup>12</sup> Iowa code requires a ratio of 1:8 regardless of class maximum. Programs are required to adhere to NAEYC Early Learning Program Accreditation Standards and Assessment Items, which requires classrooms serving preschool age children (3- and 4-year-olds) to not exceed a maximum group size of 20. This was updated for 2018-2019.
- <sup>13</sup> Depending on whether children attend for a full-day or part-day, as well as if the hours attended are in the morning or afternoon, will determine if breakfast, lunch and/or snack(s) are offered, and programs are required to follow NAEYC criteria. The program must serve meals and snacks at regularly established times; meals and snacks must be at least two hours apart but not more than three hours apart.
- <sup>14</sup> Shared Visions Programs must implement NAEYC Program Standards, which require following the American Academy of Pediatrics (AAP) schedule for routine screening. Dental screenings are locally determined, but required as part of the full physical exam for 3-year-old children, per AAP. Screenings are typically conducted prior to enrollment, but children may enroll if not yet screened as long as proof of appointment can be provided.
- <sup>15</sup> Iowa administrative rule requires grants to be awarded based on points provided for a variety of items, one of which is the provision for parental involvement. Iowa code requires programs to be considered for an award based on a variety of items, one of which is the degree to which the program involves and works with the parents, and includes home visits, instruction for parents on parenting skills, on enhancement of skills in providing for their children's learning and development. In addition, all programs are required to follow NAEYC standards which also address family engagement.
- <sup>16</sup> Iowa code and administrative rule do not address transition to kindergarten activities. However, all programs are required to follow NAEYC standards which do address supporting children and families with this transition.
- <sup>17</sup> A home language survey is sent home at the beginning of the school year and is required. Information about enrolled children's program and performance must be presented to families in their home language. Programs are required to screen and assess all children in their home language.
- <sup>18</sup> Programs are required to follow state approved preschool program standards, which include opportunities for gross motor/physical activity/outdoor time. The amount of time would be guided by program standards and/or locally adopted curriculum. In addition, programs are required to assess children's physical/gross motor development and all programs are required to follow NAEYC standards which address and offer guidance related to gross motor time and activities.
- <sup>19</sup> When considering the award of program grants, lowa code requires the provision of transportation that may be necessary for children/families to participate in the program to be considered.
- <sup>20</sup> The state has developed a facilitation guide and supporting materials for reflecting on universal instruction that are available to any interested school district or preschool program. The materials align with the IELS and require programs to ensure curriculum, instruction and assessment are aligned to the IELS.
- <sup>21</sup> The Child Development Coordinating Council (state advisory board) Policy and Iowa Code 279.60 require grantees to administer Teaching Strategies GOLD.
- <sup>22</sup> Materials are available, including at the preschool grade-level, to support instruction at the universal tier level. Training for curricula adopted by grantees is determined locally, but may occur by the local program, intermediary agencies (e.g., Area Education Agencies (AEAs)), and/or vendors. Existing funds may be used to support PD of Shared Visions staff in the area of curriculum; additional funding is not provided specifically for this purpose.
- <sup>23</sup> All teachers employed by nonpublic schools must meet the educational qualifications within the program standards which state: Teachers must have a minimum of a higher education degree (any degree level) in early childhood education, child development, elementary education, or early childhood special education. Degreed professionals entering the early childhood education profession from another industry must meet the equivalent minimum qualification, which is currently 60 college credits with 30 college credits in early childhood education, child development, elementary education, and/or early childhood special education. Lead teachers in Shared Visions classrooms that are blended with SWVPP are required to have a BA with an early childhood endorsement as part of their teaching license and meet the SWVPP requirements which requires a license in Pre-K, Pre-K X, Pre-K 3rd Grade, Birth X, or Birth 3rd Grade.
- <sup>24</sup> Program staff must meet the educational qualifications within the program standards which state: Assistant teachers/teacher aides must have a minimum of a Child Development Associate (CDA) Credential reflective of the age group of children they are supporting. Alternatively, assistant teachers/teacher aides can also have qualifications equivalent to a CDA, which is currently 12 college credits in early childhood education, child development, elementary education, and/or early childhood special education.
- <sup>25</sup> Iowa code requires awarded grants be considered in relation to the provisions of staff training and development. In addition, program standards require initial orientation and training of staff members which must include health, safety and emergency procedures. All program staff must receive PD in curriculum, assessment, working with diverse families, CD, and working with children with special needs. Staff members with a teaching license must renew their license every five years, including six credit hours of PD. Program standards also require each staff member to have an individualized annual staff development plan but the number of hours is not specified in these requirements. Nonpublic settings must be also be licensed by the Department of Human Services which requires 6 clock hours of PD annually. Staff members with a CDA would need to renew every three years by completing 45 clock hours, 4.5 CEUs, or complete a 3-credit college course.
- <sup>26</sup> Coaching is required for all teachers in public schools per Iowa Code 284.6. For lead teachers in nonpublic schools and all assistant teachers, it is required by program standards, and locally determined how it will be implemented. Program standards state that mentoring, coaching, and professional development must be included in a program's professional development plan, but it is locally developed.

- <sup>27</sup> Those listed in the "Other" category were reported as having college credits and working toward a higher education degree.
- <sup>28</sup> The federal sources are included in the required and non-required local sources. Those reported above are clearly identified in descriptions of in-kind support as reported by grantees. It is possible other sources are used but not clearly reported. This information is not collected specifically.
- <sup>29</sup> Programs providing a Shared Visions Preschool Program submit a budget with the application when awards are determined. Budgets are set locally within guidelines and allowable cost categories. Programs determine amounts needed in each category in order to meet the needs of the local community and at-risk population/number to be served. Budgets are negotiated at the time of the initial grant award (every five years). Mid-year budget reports and year-end reports are required and budget expenditures are part of those reports. If changes of more than a 10% difference is needed in any budget category, prior approval is needed. If grant funds are not expended, they are returned to the State Department of Education.
- <sup>30</sup> Faith-based centers can receive grants to provide a comprehensive preschool program as long as there is no religious content. Programs may also sub-contract with faithbased centers as long as there is no religious content during state-funded programming.
- <sup>31</sup> The state does not develop or require a specific classroom observation tool. Tools used vary depending on decisions of the local grantee as well as the AEA and identified need/request of the local program. Many programs report use of ECERS and CLASS. All state-funded programs must meet NAEYC Accreditation Criteria and maintain accreditation status as required by lowa law. This process requires a site visit and formal evaluation every five years, as well as ongoing observation, reflection, and feedback from administrators/supervisors. The state also coordinates support for classrooms to be received from the AEAs (regional supports) which includes classroom observations as often as determined necessary at the local level.
- <sup>32</sup> The state coordinates communication, meetings, training for the AEAs in order to support consistent levels of support across programs. The state is not directly involved in the completion of classroom quality observation data as implemented through NAEYC Accreditation.
- <sup>33</sup> While the individual observations of classroom quality are not reviewed by the state, the overall report and accreditation decision for grantees is used to determine continuation of funding or development of corrective actions.
- <sup>34</sup> Per lowa administrative rule, site visits are required as deemed necessary by the Department of Education as part of monitoring and reviewing annual reports.

#### IOWA - Iowa Statewide Voluntary Preschool Program (SWVPP)

- <sup>1</sup> Professional learning opportunities are individually identified and determined by supervisors.
- <sup>2</sup> Team lead (administrative consultant) reports to the Division Administration as well as the State Agency Director.
- <sup>3</sup> School districts may partner with Head Start and/or community-based preschools. The school district remains responsible for program and fiscal monitoring. Funds flow from the school district to community partners. In 2018-2019, there was a reduction in the total number of school districts due to mergers between districts.
- <sup>4</sup> Children younger than 3 are combined with the number of 3-year-olds. Special education numbers include both support only (OT, Speech, or PT) and instructional IEPs.
- <sup>5</sup> Funds may be braided using a full infusion model, where the participation of children in the same classroom is funded by different funding sources, including Head Start and SWVPP funding, or a flip-the-switch model, where full-day participation of children is funded part of the day by SWVPP funding and part of the day by Head Start or other funding (based on eligibility).
- <sup>6</sup> The number of children enrolled by location is based on data from Fall 2018 and should be considered an estimate. This information is not collected by the Department of Education, but by the school districts who report to the state. In order to provide an unduplicated count, the number underrepresents (in particular) children who participated in Head Start settings. Head Start classrooms are also located in public schools and private settings, but these children were not double counted.
- <sup>7</sup> Programs operate a minimum of 10 hours per week, and the average is about 16 hours per week. Although there is not a formal state partnership to provide extendedday services, partnerships with Head Start or other programs may exist at the local level to provide school-day programming.
- <sup>8</sup> State funding is not provided based on a minimum number of hours annually. State funding is provided based on meeting SWVPP assurances, which include providing a minimum of 10 instructional hours weekly. An estimate is provided for minimum number of hours per year that may be offered based on a 180-day calendar year, accounting for five days to complete required home visits. Many programs offer more than the minimum required weekly hours.
- <sup>9</sup> During 2018-2019, children older and younger than 4 years of age could participate if space was available based on group size maximum requirements. SWVPP funds could be used to support their participation based on local school board decision to use its funds for this purpose. Alternatively, kindergarten age-eligible students could generate the full 1.0 funding if they were provided additional hours comparable with part-time kindergarten and are working on the Iowa Academic Standards in the pre-K classrooms.
- <sup>10</sup> All age-eligible lowa children may enroll in any participating district. Enrollment is not dependent on the district of residence.
- <sup>11</sup> Many programs are only required to offer a snack based on the length of the program day, although it is recommended that they serve a meal. If the program operates more than 15 hours per week, a meal is usually served. The majority of programs provide lunch or breakfast to children who qualify for FRPL.
- <sup>12</sup> Record of physical exam within six weeks of enrollment is required based on program standards and criteria. The Iowa Department of Public Health Administrative Code requires that immunizations be current prior to enrollment. While program standards and criteria do not require dental screenings, the majority of programs either require this locally or engage in dental screening practices during the year. The required components of the physical exam would be specified by the program standards being implemented in each classroom (the Iowa Quality Preschool Program Standards, Head Start Program Standards, or accreditation by NAEYC). Program standards and criteria provide guidance for appropriate referral practices in the event that a child has a positive screen.
- <sup>13</sup> State rule requirements for parent involvement include the following: The preschool program shall involve families through at least one home visit by the licensed teacher of the child, one family night, and at least two family-teacher conferences per year. Family involvement may include volunteering in the classroom, orientation to the preschool program, parent education, general communications, or other activities. The preschool program may collaborate with other agencies for the provision of family education and support. In addition, preschool program standards would guide other opportunities for parent involvement.
- <sup>14</sup> There are no requirements in state code or rule that address transition to kindergarten activities. However, preschool program standards do address transition activities, and all SWVPP classrooms must meet at least one set of preschool program standards.
- <sup>15</sup> A required home language survey is sent home at the beginning of the school year. Information about enrolled children's program and performance must be presented to families in their home languages. Programs are required to screen and assess all children in their home language.
- <sup>16</sup> Programs are required to follow state approved preschool program standards, which include opportunities for gross motor/physical activity/outdoor time. The amount of time would be guided by program standards and/or locally adopted curriculum.
- <sup>17</sup> State rule and code allows for transportation services to be provided: Children participating in preschool in an approved local program under lowa Code chapter 256C may be provided transportation services. Provision for ensuring that children receiving care from other child care arrangements can participate in the preschool program with minimal disruption due to transportation and movement from one site to another. The children participating in the preschool program may be transported by the school district to activities associated with the program along with other children. Preschool foundation aid funding may be used by approved local programs for the costs of transportation involving children participating in the preschool program or transported as provided in section 256C.3, subsection 3, paragraph "h", may be prorated by the school district. The costs of transportation involving children participating in the preschool program and other children may be provided by the community partner.
- <sup>18</sup> The state has developed a facilitation guide and supporting materials for reflecting on universal instruction that are available to any interested school district or preschool program. The materials align with the IELS and require programs to ensure curriculum, instruction and assessment are aligned to the IELS.
- <sup>19</sup> Iowa Code 279.60 requires district-sponsored programs to administer TS GOLD.
- <sup>20</sup> The state offers guidance on criteria for selecting evidence-based curriculum models. Curriculum is locally determined but must be research- or evidence-based and be aligned with the IELS. Programs may use state funds to support curriculum implementation or training, however additional funds are not provided specifically for this purpose. Training for curricula adopted by programs is determined locally, and may be provided by the local program, intermediate agencies (e.g., Area Education Agencies (AEAs)), and/or vendors.
- <sup>21</sup> All teachers in the SWVPP have a BA, an Iowa teaching license, and an early childhood endorsement. Appropriate endorsements in Iowa include Pre-K 3rd Grade, including special education; Pre-K K; and Pre-K 3rd Grade. All lead teachers must hold one of these endorsements (and may have additional endorsements). A teacher

who only holds an early childhood special education license is not appropriately licensed/endorsed. Required training varies based on the training required for the specific endorsements.

- <sup>22</sup> Assistant teacher requirements vary depending upon the overseeing agency (public and nonpublic) and the preschool program standards being followed. Some classrooms follow lowa Quality Preschool Program Standards, others NAEYC, and others Head Start. For the lowa Quality Preschool Program Standards, teacher assistants may choose the lowa paraeducator certificate with early childhood or CDA. If they choose the lowa paraeducator certificate they must enroll in the classes and complete them within a year. If the program operates under NAEYC, annual reports and onsite monitoring require evidence that 50% of assistant teachers have a CDA and the rest are working toward a CDA.
- <sup>23</sup> State policy requires PD but does not specify hours. Guidance recommends that SWVPP teachers have 15 clock hours of PD each year. State policy and guidance do not specify a number of hours of PD annually required for teacher assistants, but do require that teacher assistants receive appropriate PD in ECE. Each staff member should have an individualized PD plan that is used to inform continuous PD.
- <sup>24</sup> Districts make PD available to non-district SWVPP teachers in the same manner it is offered to district personnel. Career development for school district preschool teachers shall be addressed in the school district's career development plan and implemented in accordance with Iowa Code section 284.6. The school district shall ensure that program staff members are provided appropriate staff development in ECE.
- <sup>25</sup> Low number of teachers employed by nonpublic schools may be due to community partner teachers who are employed by the public school to teach at the community partner location.
- <sup>26</sup> All SWVPP teachers have a minimum of a BA and an lowa teaching license and early childhood endorsement.
- <sup>27</sup> There are explicit salary requirements for state funded pre-K teachers in public schools, but benefits are determined locally. There is a minimum starting salary of \$33,500 for lead teachers in public settings. School districts determine the salary schedule for percent increases based on experience. There are no salary requirements for SWVPP teachers in Head Start or other community based settings.
- <sup>28</sup> Funding for districts participating in Iowa's statewide voluntary preschool program for four-year olds is provided through a state aid formula (preschool foundation aid), which is enrollment-based (Iowa Code section 256C.5). The foundation aid is provided through an appropriation from the state's general fund (Iowa Code section 257.16).
- <sup>29</sup> Funding flows directly to public schools. Public schools may subcontract 95% of the per-child allocation to Head Start, private preschool/child care centers and/or accredited nonpublic schools. The state does not support religious instruction during the 10 hours per week.
- <sup>30</sup> All SWVPP classrooms are required to implement a set of program standards approved by the Iowa Department of Education: the Iowa Quality Preschool Program Standards, NAEYC Accreditation Standards and Criteria, or Head Start Program Performance Standards. Review of classroom quality and safety requirements are included in onsite monitoring and visits based on the selected program standards (and tools for supporting review for implementation of the selected program standards). All AEA and state staff who conduct classroom observations are trained on the Iowa Quality Preschool Program Standards. Facilities that are DHS licensed are also monitored by DHS licensing consultants. QRIS participation in Iowa is voluntary, but those that participate in QRIS would use QRIS processes and associated tools for monitoring.
- <sup>31</sup> Classrooms in districts (and their community partners) that are newly implementing the SWVPP are visited in their second year of implementation by the Iowa Department of Education. In addition, districts that are newly implementing the Iowa Quality Preschool Program Standards receive onsite visits in their second year of implementation. Programs also receive visits at least each year by AEA staff. Programs that are NAEYC accredited or following Head Start Program Performance Standards have onsite visits based on the visit schedules of NAEYC and based on local and federal Head Start monitoring. Programs may elect to be NAEYC accredited, follow Head Start Program Performance Standards, or the Iowa Quality Preschool Program Standards, but must follow one of these three program standards.

#### KANSAS - Kansas Preschool Pilot

- <sup>1</sup> In addition to the administrative authority provided via the Kansas State Department of Education (KSDE), the Kansas Children's Cabinet and Trust Fund reviews, assesses and evaluates all uses of the moneys in the Children's Initiatives Fund, which is used to support the Kansas Preschool Pilot.
- <sup>2</sup> Experience is required, but broadly defined, and does not have to be tied to a degree.
- <sup>3</sup> Professional learning is tailored based on staff needs and can include in-state and out-of-state conferences, access to peer learning networks, dedicated time for site visits/webinars/professional reading, leadership training, etc. Agency policy includes Professional Development Leave of up to 10 working days per year to attend college, university, or technical school classes or conferences, seminars, workshops, or other activities for which the department does not pay travel or per diem expenses and which are compatible with the objectives of individual development plans or beneficial to the department.
- <sup>4</sup> Early Childhood is one of 11 teams at the KSDE. The Director of Early Childhood reports to the Deputy Commissioner of the Division of Learning Services (one of two Divisions), who in turn reports to the Commissioner. The 10-member elected Kansas State Board of Education appoints the Kansas Commissioner of Education. The KSDE is not part of the Governor's Cabinet.
- <sup>5</sup> The Kansas Children's Cabinet and Trust Fund contracts with the University of Kansas Center for Public Partnerships and Research to manage the annual accountability process for the Children's Initiatives Fund. See https://kschildrenscabinet.org/cif-grantees/
- <sup>6</sup> Annual performance metrics are embedded in the state budget process
- <sup>7</sup> In 2018-2019, 70 of 286 school districts received Kansas Preschool Pilot funding to serve students; this includes 54 individual school districts and several multi-district partnerships. This represents roughly 47 of 105 counties. County boundaries do not necessarily align to district boundaries.
- <sup>8</sup> Limited funding is available statewide.
- <sup>9</sup> Enrollment breakdown by age does not match total enrollment due to a data reporting issue. The age of the remaining 52 children is unknown. Some children may be enrolled in both the Kansas Preschool Pilot and Preschool-Aged At-Risk (State Pre-K 4-Year-Old At-Risk) programs.
- <sup>10</sup> The state is conducting work in 2019-2020 to ensure Kansas Preschool Pilot participation is included in the state's K-12 longitudinal data system, which should allow us to have this data.
- <sup>11</sup> Districts blend and braid funds at the local level. The state does not have an early childhood integrated data system, and it is unknown how many students may be enrolled in part-day state-funded preschool and then enrolled in part-day Head Start. For the 2018-2019 school year, three districts report utilizing Kansas Preschool Pilot funds in Head Start facilities, and an additional 11 reported that their program was accessing Head Start funding.
- <sup>12</sup> Children are served in a combination of public and nonpublic settings, but an enrollment breakdown is not available.
- <sup>13</sup> Enrollment figures reported by operating schedule do not match total enrollment due to a data reporting issue.
- <sup>14</sup> Grantees must provide a minimum of 465 instructional hours of developmentally appropriate educational activities for each child during the school year. Programs are encouraged to build in additional days to ensure these minimum hours are met or exceeded. Please visit https://www.ksde.org/Agency/Fiscal-and-Administrative-Services/Fiscal-Auditing for additional resources to calculate the total number of instructional hours provided.
- <sup>15</sup> Students who are age-eligible for kindergarten may not be served with Kansas Preschool Pilot funds.
- <sup>16</sup> At least 50% of the children enrolled must meet one or more of the following risk factors: (1) Qualifies for Free or Reduced lunch program, or family income is below 185% of the FPL; (2) Single parent families; (3) DCF referral (which may include history of abuse, neglect, or family violence; homelessness or unstable housing; parental substance abuse; or foster care); (4) Teen parent(s); (5) Either parent is lacking a high school diploma or GED at the time of enrollment; (6) Limited English Proficiency; (7) Lower than expected developmental progress in at least one of the following areas: cognitive development; physical development; communication/literacy; socialemotional/behavior; adaptive behavior/self-help skills; (8) Child qualifying for migrant status.
- <sup>17</sup> Auditors review program rosters to confirm that at least 50% of students served meet at-risk criteria. If a program does not meet 50%, KSDE then addresses whether funding is reduced or whether the program is required to submit a corrective action plan
- <sup>18</sup> For classes with 21 to 25 students, a third teacher must be added. This additional teacher can be an assistant teacher.
- <sup>19</sup> Grantees must make available screenings for hearing and vision as required by federal, state, and/or local law, and ensure that each child receives a developmental screening using an evidence-based screening tool. The program must share results with the child's family. KSDE recommends that programs use the ASQ:3 and ASQ:SE-2. Programs may determine timing of screenings.

- <sup>20</sup> Grantees must submit locally developed plans showing how they will provide parenting support or training; parent involvement activities; referral to social services; and transition to kindergarten activities. Also, all grantees must make available services such as transportation, health services, appropriate nutritional meals, in addition to screenings for hearing and vision as required by federal, state, and/or local law.
- <sup>21</sup> All grantees must provide developmentally appropriate opportunities for meaningful family engagement (i.e. family night, parent/teacher conference, field trips, parent volunteers). Programs are required to develop a plan for keeping families informed of their child's development, as well as opportunities to partner with district/ organization staff. Programs may encourage parents to attend existing councils in the building, or develop a Parent Advisory Council if one does not exist. All grantees must utilize the Local Interagency Coordinating Council (ICC) or an Advisory Committee that meets at least quarterly. The committee must include at least one currently enrolled parent, and may include Part C Infant and Toddler Services Early Intervention, Part B 619, other early learning programs, or local home visiting programs.
- <sup>22</sup> Beginning in the 2018-2019 school year, all kindergarten classrooms are required to partner with parents to administer both the ASQ:3 and the ASQ:SE-2. The tools are aligned with other birth-4 state initiatives and requirements to facilitate data-sharing between preschool and kindergarten teachers, shared professional development and aligned expectations within communities, and increased parental knowledge of child development using a common tool across programs.
- <sup>23</sup> For a child to qualify based on Limited English Proficiency, status must be documented. The student must qualify for bilingual weighting and ESOL services must be provided by qualified teachers. Process and criteria are found at: https://www.ksde.org/Portals/0/Title/ESOL/ESOLProgramGuidance.pdf
- <sup>24</sup> For more information, see: https://www.kn-eat.org/SNP/SNP\_Menus/SNP\_Guidance\_Wellness\_Policies.htm
- <sup>25</sup> Transportation is an allowable expense for Kansas Preschool Pilot funds. Students who are enrolled in the Kansas Preschool Pilot but do not either fill a Preschool-Aged At-Risk slot or have a disability do not generate transportation funding.
- <sup>26</sup> A list of alignments is posted at https://kskits.drupal.ku.edu/7-alignments. Also, Kansas revised the Kansas Family Engagement and Partnership Standards for Early Childhood in 2019: https://www.ksde.org/Portals/0/Early%20Childhood/Kindergarten/2019%20Kansas%20Family%20Engagement%20and%20Partnership%20 Standards%20for%20Early%20Childhood.pdf
- <sup>27</sup> The KSDE Early Childhood Team works with programs during the grant application process to ensure locally selected curricula and assessment tools are evidence-based and aligned with the Kansas ELS. Kansas Child Care Training Opportunities, Inc. (KCCTO) regularly provides in-person and online professional development workshops on the Kansas ELS. Beginning in 2018, the KSDE Career Standards and Assessments team includes an elementary consultant, who delivers professional development on a variety of topics, including the Kansas ELS. State agencies also collaborated with partners to develop an online toolkit to accompany the standards: http://kskits.org/ kels-toolkit. Finally, the Kansas Technical Assistance Support Network (TASN) has multiple projects to provide support for implementation of the Kansas ELS.
- <sup>28</sup> All grantees must implement an evidence-based curriculum, aligned with the Kansas ELS, and evidence-based assessment to measure children's developmental growth upon entry and exit of the program.
- <sup>29</sup> All school districts can access the TASN to support systematic implementation of evidence-based practices. Select school districts choose to participate in the Kansas Multi-Tier System of Supports, which includes state trainers who specialize in early childhood.
- <sup>30</sup> Preschool teaching staff must have a current teacher license and must have, at minimum, a current Elementary Education license. A Kansas license in ECE is recommended. KSDE encourages school districts to hire teachers who have one of the following: Early Childhood Unified, Birth to Grade 3 license (ECU); Childhood Unified, Birth to Kindergarten license (ECU); ECE license (EC); Early Childhood Handicapped (ECH) license; or Early Childhood endorsement with a license in Elementary Education. Other accepted qualifications for teachers include Elementary Education, K-6 or K-9.
- <sup>31</sup> It is strongly recommended that school districts employ paraprofessionals or aides who have at least a CDA or AA in early childhood education or a related field. Other accepted qualifications for assistant teachers are: HSD or GED with 48 credit hours at an institution of higher education; OR an AA (or higher); OR Pass a State approved assessment that determines an ability to assist in instructing reading, writing, and mathematics; or reading, writing, and mathematics readiness. For more information, see: https://www.ksde.org/Agency/Division-of-Learning-Services/Early-Childhood-Special-Education-and-Title-Services/Title-Services/Federal-Programs/Title-I-Part-A/ Paraprofessional
- <sup>32</sup> Teachers and assistant teachers must participate in at least 15 hours of in-service training annually. PD should address the curriculum model in use as well as other developmentally appropriate topics of early childhood learning. Examples include training through TASN, Kansas Child Care Training Opportunities (KCCTO).
- <sup>33</sup> Two years of mentoring is required for a licensed teacher (lead teacher) to move from a two-year initial license to the five-year professional license. One year of mentoring is also required for a licensed education leader (administrator) to move from an initial license to the five-year professional license. See: https://www.ksde.org/Agency/ Division-of-Learning-Services/Teacher-Licensure-and-Accreditation/Mentoring
- <sup>34</sup> The mentoring program provides one year of structured, intensive support for the new teachers/specialists, with a documented plan for providing a second year of support if needed. Support during the initial year of structured, intensive support must include: weekly communication; at least three annual observations (virtual or in person); and a system for mentor to provide reflective verbal dialogue and feedback.
- <sup>35</sup> The Kansas Preschool Pilot does not have a set reimbursement rate/per child rate. Programs submit grant applications in response to an RFP, and KSDE recommends grant award amounts to the Kansas State Board of Education.
- <sup>36</sup> The RFP application and review process requires programs to describe progress monitoring and assessment tools that will be used to determine the need for tiered interventions, as well as tools to assess the classroom environment. KSDE staff work with programs to ensure appropriate monitoring and assessment tools are in place. All programs must implement an evidence-based assessment to measure children's developmental growth upon entry and exit of the program.
- <sup>37</sup> Kansas Pre-K Pilot Programs providing preschool services funded by the Early Childhood Block Grant are required to conduct CLASS observations annually and report that data to inform quality improvement and program effectiveness. The W.K. Kellogg grant awarded to the Kansas Parent Information Resource Center included supports to conduct CLASS observations in classrooms. All CLASS observers are required to be certified as "reliable" on an annual basis.
- <sup>38</sup> Kindergarten Readiness and Early Childhood are a component of Kansas Education Systems Accreditation (KESA), which includes outside visitation teams. More information is available at https://www.ksde.org/Agency/Division-of-Learning-Services/Teacher-Licensure-and-Accreditation/K-12-Accreditation-Home/KESA.

#### KANSAS - Kansas Preschool-Aged At-Risk

- <sup>1</sup> Experience is required, but broadly defined, and does not have to be tied to a degree.
- <sup>2</sup> Professional learning is tailored based on staff needs and can include in-state and out-of-state conferences, access to peer learning networks, dedicated time for site visits/webinars/professional reading, leadership training, etc. Agency policy includes Professional Development Leave of up to 10 working days per year to attend college, university, or technical school classes or conferences, seminars, workshops, or other activities for which the department does not pay travel or per diem expenses and which are compatible with the objectives of individual development plans or beneficial to the department.
- <sup>3</sup> Early Childhood is one of 11 teams at the Kansas State Department of Education (KSDE). The Director of Early Childhood reports to the Deputy Commissioner of the Division of Learning Services (one of two Divisions), who in turn reports to the Commissioner. The 10-member elected Kansas State Board of Education appoints the Kansas Commissioner of Education. The KSDE is not part of the Governor's Cabinet.
- <sup>4</sup> Support from the Kansas Technical Assistance System Network (TASN) is provided through contracted individuals supported with federal funding. The goal of TASN is to increase the capacity of districts to implement and sustain the use of evidence-based practices to address priority areas and practices identified by the KSDE Special Education and Title Services. Many of the supports provided by TASN target district and building level systems and instruction that occurs in the general education classrooms where students who receive Title services and students with disabilities are served. See www.ksdetasn.org for additional details.
- <sup>5</sup> Annual performance metrics are embedded in the state budget process.
- <sup>6</sup> In 2018-2019, 215 of 286 school districts received Preschool-Aged At-Risk funding to serve students; this represents roughly 92 of 105 counties. County boundaries do not necessarily align to district boundaries. Funding is available to all school districts who are able to abide by the assurances, but only 215 out of the 286 school districts accessed this program in 2019.
- <sup>7</sup> Limited funding is available for a set number of slots; in 2018-2019, 8,064 slots were available. Districts apply for slots but typically do not get all of the slots they request if they request an increase. Auditors verified that districts served an additional 404 4-year-old students and an additional 684 3-year-old students who met at-risk criteria, but who did not generate funding due to the limited funding available.
- <sup>8</sup> Because preschool-aged students with IEPs already count once when calculating a district's enrollment, they cannot also fill Preschool-Aged At-Risk slots, even if they also

qualify as at-risk.

- <sup>9</sup> Districts blend and braid funds at the local level. The state does not have an early childhood integrated data system, and it is unknown how many students may be dually enrolled in state-funded preschool and Head Start.
- <sup>10</sup> Children are served in a combination of public and nonpublic settings, but an enrollment breakdown is not available.
- <sup>11</sup> This data is not connected to our state longitudinal data system and significantly underreports the number of students receiving services in an extended day or school day program.
- <sup>12</sup> Grantees must provide a minimum of 465 instructional hours of developmentally appropriate educational activities for each child during the school year. Programs are encouraged to build in additional days to ensure these minimum hours are met or exceeded. Please visit https://www.ksde.org/Agency/Fiscal-and-Administrative-Services/Fiscal-Auditing for additional resources to calculate the total number of instructional hours provided.
- <sup>13</sup> For the 2017-2018 school year, per Senate Bill 61, '4 Year Old At-Risk' changed to 'Preschool-Aged At-Risk'. For the 2018-2019 school year, House Substitute for Senate Bill 423 added 3-year-olds to the definition of 'Preschool-Aged At-Risk', but did not fund 3-year-olds. In 2018-2019, no 3-year-olds were served. Four-year-olds are students who are 4 years old on or before August 31. Students who are age-eligible for kindergarten may not be served with Preschool-Aged At-Risk funds.
- <sup>14</sup> To qualify for Preschool-Aged At-Risk funding, children must be enrolled on September 20, 2019. In addition, children must meet one of the following risk factors: (1) Qualifies for Free lunch program, or family income is below 130% of the FPL; (2) Single parent families; (3) Kansas Department for Children and Families (DCF) referral; (4) Teen parent(s); (5) Either parent is lacking a high school diploma or GED at the time of enrollment; (6) Limited English Proficiency; (7) Lower than expected developmental progress in at least one of the following areas: cognitive development; physical development; communication/literacy; social-emotional/behavior; adaptive behavior/selfhelp skills; (8) Child qualifying for migrant status. There is not a minimum percentage of students in each program who must qualify based on income alone.
- <sup>15</sup> If auditors determine children do not meet at-risk criteria, the district does not receive Preschool-Aged At-Risk funding for those students. The state reallocates funding from districts with unfilled slots to those with slots that are filled but unfunded once audits are finalized for the year.
- <sup>16</sup> Grantees must make available screenings for hearing and vision as required by federal, state, and/or local law, and ensure that each child receives a developmental screening using an evidence-based screening tool. The program must share results with the child's family. KSDE recommends that programs use the ASQ:3 and ASQ:SE-2. Programs may determine timing of screenings.
- <sup>17</sup> Grantees must submit locally developed plans showing how they will provide parenting support or training; parent involvement activities; referral to social services; and transition to kindergarten activities. Also, all grantees must make available services such as transportation, health services, appropriate nutritional meals, in addition to screenings for hearing and vision as required by federal, state, and/or local law.
- <sup>18</sup> All grantees must provide developmentally appropriate opportunities for meaningful family engagement (i.e. family night, parent/teacher conference, field trips, parent volunteers). Programs are required to develop a plan for keeping families informed of their child's development, as well as opportunities to partner with district/ organization staff. Programs may encourage parents to attend existing councils in the building, or develop a Parent Advisory Council if one does not exist. All grantees must utilize the Local Interagency Coordinating Council (ICC) or an Advisory Committee that meets at least quarterly. The committee must include at least one currently enrolled parent, and may include Part C Infant and Toddler Services Early Intervention, Part B 619, other early learning programs, or local home visiting programs.
- <sup>19</sup> Beginning in the 2018-2019 school year, all kindergarten classrooms are required to partner with parents to administer both the ASQ:3 and the ASQ:SE-2. The tools are aligned with other birth-4 state initiatives and requirements to facilitate data-sharing between preschool and kindergarten teachers, shared professional development and aligned expectations within communities, and increased parental knowledge of child development using a common tool across programs.
- <sup>20</sup> For a child to qualify based on Limited English Proficiency, status must be documented. The student must qualify for bilingual weighting and ESOL services must be provided by qualified teachers. Process and criteria are found at: https://www.ksde.org/Portals/0/Title/ESOL/ESOLProgramGuidance.pdf
- <sup>21</sup> For more information, see: https://www.kn-eat.org/SNP/SNP\_Menus/SNP\_Guidance\_Wellness\_Policies.htm
- <sup>22</sup> Districts are not required to provide transportation for preschool children. However, if a district chooses to transport preschoolers, it can claim transportation aid for costs attributable to providing transportation for Preschool-Aged At-Risk students. Districts are also allowed to use Preschool-Aged At-Risk funding to supplement transportation aid.
- <sup>23</sup> A list of alignments is posted at https://kskits.drupal.ku.edu/7-alignments. Also, Kansas revised the Kansas Family Engagement and Partnership Standards for Early Childhood in 2019: https://www.ksde.org/Portals/0/Early%20Childhood/Kindergarten/2019%20Kansas%20Family%20Engagement%20and%20Partnership%20 Standards%20for%20Early%20Childhood.pdf
- <sup>24</sup> The KSDE Early Childhood Team works with programs during the grant application process to ensure locally selected curricula and assessment tools are evidence-based and aligned with the Kansas ELS. Kansas Child Care Training Opportunities, Inc. (KCCTO) regularly provides in-person and online professional development workshops on the Kansas ELS. Beginning in 2018, the KSDE Career Standards and Assessments team includes an elementary consultant, who delivers professional development on a variety of topics, including the Kansas ELS. State agencies also collaborated with partners to develop an online toolkit to accompany the standards: http://kskits.org/ kels-toolkit. Finally, the TASN has multiple projects to provide support for implementation of the Kansas ELS.
- <sup>25</sup> All grantees must implement an evidence-based curriculum, aligned with the Kansas ELS, and evidence-based assessment to measure children's developmental growth upon entry and exit of the program.
- <sup>26</sup> All school districts can access the TASN to support systematic implementation of evidence-based practices. Select school districts choose to participate in the Kansas Multi-Tier System of Supports (MTSS), which includes state trainers who specialize in early childhood.
- <sup>27</sup> Preschool teaching staff must have a current teacher license and must have, at minimum, a current Elementary Education license. A Kansas license in ECE is recommended. KSDE encourages school districts to hire teachers who have one of the following: Early Childhood Unified, Birth to Grade 3 license (ECU); Childhood Unified, Birth to Kindergarten license (ECU); ECE license (EC); Early Childhood Handicapped (ECH) license; or Early Childhood endorsement with a license in Elementary Education. Other accepted qualifications for teachers include Elementary Education, K-6 or K-9.
- <sup>28</sup> It is strongly recommended that school districts employ paraprofessionals or aides who have at least a CDA or AA in early childhood education or a related field. Other accepted qualifications for assistant teachers are: HSD or GED with 48 credit hours at an institution of higher education; OR an AA (or higher); OR Pass a State approved assessment that determines an ability to assist in instructing reading, writing, and mathematics; or reading, writing, and mathematics readiness. For more information, see: https://www.ksde.org/Agency/Division-of-Learning-Services/Early-Childhood-Special-Education-and-Title-Services/Title-Services/Federal-Programs/Title-I-Part-A/ Paraprofessional
- <sup>29</sup> Continuous professional learning associated with the selected curriculum model must include assistant teachers. Learning opportunities should include models and strategies such as Universal Design for Learning (UDL) or MTSS to facilitate an inclusive classroom. Professional learning should also include training on social-emotional topics as well as trauma informed care practices. Online training is available for annually required child abuse and neglect training. First aid and CPR training is also recommended.
- <sup>30</sup> Two years of mentoring is required for a licensed teacher (lead teacher) to move from a two-year initial license to the five-year professional license. One year of mentoring is also required for a licensed education leader (administrator) to move from an initial license to the five-year professional license. See: https://www.ksde.org/Agency/ Division-of-Learning-Services/Teacher-Licensure-and-Accreditation/Mentoring
- <sup>31</sup> The mentoring program provides one year of structured, intensive support for the new teachers/specialists, with a documented plan for providing a second year of support if needed. Support during the initial year of structured, intensive support must include: weekly communication; at least three annual observations (virtual or in person); and a system for mentor to provide reflective verbal dialogue and feedback.
- <sup>32</sup> Preschool slots are counted as .5FTE and multiplied by the 2018-19 base amount of \$4,165. This does not include other weightings that students may trigger (e.g. FRL eligibility, transportation, etc.). Districts may choose to use these or other funding sources to supplement state preschool funding. In addition, during the 2018-2019 school year 52 districts received \$4,195,132.35 in Kansas Preschool Pilot Children's Initiatives Fund money; 50 of those districts participated in the Preschool-Aged At-Risk program. An additional 21 districts, plus nonprofit entity partners, received \$3,490,692 in Kansas Preschool Pilot federal TANF money. All 21 of those districts also participated in the Preschool-Aged At-Risk program.
- <sup>33</sup> State General Fund, as a part of the school finance formula. The important difference between the Preschool-Aged At-Risk program and most other components of the school finance formula is that there is a capped number of slots available each year. The Preschool-Aged At-Risk funding is used as state TANF match.
- <sup>34</sup> The RFP application and review process requires programs to describe progress monitoring and assessment tools that will be used to determine the need for tiered

interventions, as well as tools to assess the classroom environment. KSDE staff work with programs to ensure appropriate monitoring and assessment tools are in place. All programs must implement an evidence-based assessment to measure children's developmental growth upon entry and exit of the program.

- <sup>35</sup> Kansas State Pre-K programs providing preschool services funded by the Early Childhood Block Grant are required to conduct CLASS observations annually and report that data to inform quality improvement and program effectiveness. The W.K. Kellogg grant awarded to the Kansas Parent Information Resource Center included supports to conduct CLASS observations in classrooms. All CLASS observers are required to be certified as "reliable" on an annual basis.
- <sup>36</sup> Kindergarten Readiness and Early Childhood are a component of Kansas Education Systems Accreditation (KESA), which includes outside visitation teams. More information is available at https://www.ksde.org/Agency/Division-of-Learning-Services/Teacher-Licensure-and-Accreditation/K-12-Accreditation-Home/KESA

#### **KENTUCKY** - Kentucky Preschool Program (KPP)

- State staff may participate in local, state and national early childhood professional learning based upon individual learning needs and interests. Professional learning may be identified for staff based upon agency (or inter-agency) initiatives and policy priorities. Examples include early childhood assessment (child and environment), family engagement, social-emotional learning, birth-third grade alignment, early language and numeracy, budgeting, policy and evaluation.
- <sup>2</sup> The highest ranking officer with direct oversight of the state-funded preschool program is the School Readiness Branch Manager. The branch manager oversees the dayto-day state level administration of the state-funded preschool program and may oversee the preschool budget, IDEA Part B-619, special projects and low performing preschool programs. Also, the manager may direct and oversee school readiness branch staff and the Early Childhood Regional Training Centers (RTCs), ensuring they are fully engaged and effective in their respective roles. The manager reports to the division director. The KDE was recently reorganized, placing the School Readiness Branch in the Division of IDEA Implementation and Preschool (DIIP), located within the Office of Special Education and Early Learning (OSEEL).
- <sup>3</sup> The KDE contracts with five early childhood regional training centers to provide peer to peer training, consultation, technical assistance and materials to personnel for local school districts and other agencies operating programs for preschool children with disabilities and at-risk preschool children.
- <sup>4</sup> Children dually enrolled in preschool and Head Start are served using funds from both programs and are identified as Head Start Enhanced. Each year school districts and Head Start programs enter into full utilization agreements to coordinate services to eligible children and to avoid duplication of preschool services and supplanting of federal funds and to maximize the use of Head Start funds to serve as many 4-year-old children as possible. Only four-year-old students identified for enhanced Head Start services may be dually enrolled in state-funded preschool and Head Start.
- <sup>5</sup> The number of children dually enrolled in Head Start and state pre-K is not audited by KDE and may under-represent the actual number of students dually enrolled and/or participating in state-funded preschool and Head Start.
- <sup>6</sup> The Kentucky Preschool Program (KPP) is required to serve children for at least 2.5 hours per day plus a meal which usually totals at least three hours. In 2018-2019, there were 81 full-day programs, 74 half-day programs, 16 programs offering both full-day and half-day options, and 2 programs contracting for services. Statewide, in total, there were 474 half-day sessions and 710 full-day sessions offered.
- <sup>7</sup> The standard program operation is four to five days per week. Other schedules must be approved by the Kentucky Board of Education. Districts may use one of the weekdays for home visits, parent education, special education, and other work related to providing comprehensive preschool services.
- <sup>8</sup> The preschool program is required to follow the school year calendar. However, because of the comprehensive nature of the program, school districts are permitted to begin preschool classroom instruction later in the school year and end instruction earlier in the school year to ensure full implementation, including screenings, special education meetings, home visits and family education services.
- <sup>9</sup> Kindergarten children with disabilities may attend the preschool program under limited circumstances. The Admissions and Release Committee (ARC) decides the best placement for children with special needs. If the best placement option for a five-year-old child with disabilities is the preschool program, and space is available in the program, the child is placed in preschool but identified as a first-year primary student (kindergarten). No preschool funds may be used to support this child. In addition, non-age-eligible children may enroll if space is available.
- <sup>10</sup> Four-year-old children whose family income is up to 160% FPL are eligible to attend the preschool program. Three-year-old children with disabilities requiring specially designed instruction enroll on their third birthday, when transitioning from Part C to Part B services, or when they are determined eligible for special education services. Four-year-old children who are homeless or in foster care are categorically eligible for state-funded preschool.
- <sup>11</sup> If space is available, districts may charge tuition to non-eligible children. Some districts offer a sliding scale payment which is based on annual gross income and family size. Tuition children are not counted in enrollment figures as they are ineligible for KPP funding.
- <sup>12</sup> The school districts are required to serve breakfast or lunch for a half-day program. Full-day programs serve both breakfast and lunch.
- <sup>13</sup> A vision exam is required by January 1 of the year of enrollment by a qualified specialist. Districts are required to contact parents/legal guardians if any screening results indicate a need for further assessment by a specialist, follow-up, or referral for special education and related services or other appropriate resources. Information about preventative health exams is available on KDE's website: https://education.ky.gov/districts/SHS/Pages/Health-Forms.aspx
- <sup>14</sup> 704 KAR 3:410 requires school districts to provide at least three kinds of parent engagement activities: (1) parent participation opportunities in the classroom; (2) parentteacher conferences; and (3) a minimum of two home visits per child per year. Often these visits occur in the fall and spring.
- <sup>15</sup> Generally speaking, state-funded preschool programs are not required to provide transition to kindergarten activities (as per 704 KAR 3:410). School districts must ensure children with disabilities receive appropriate transition services, as required by IDEA, as well as children participating in preschool services funded by the Title I program. State-funded programs typically provide service and support to families and children as students transition from preschool to kindergarten. RTCs may provide school districts with technical assistance, guidance and best practices concerning kindergarten transition.
- <sup>16</sup> Two home visits are required each year. Also, the preschool program has access to Family Resource Centers (FRCs) for support services and referrals. For districts that blend with Head Start, additional services may be available to state-funded students.
- <sup>17</sup> 704 KAR 3:410 requires programs to provide a daily balance of indoor and outdoor activities. The regulation does not specify the number of hours per day.
- <sup>18</sup> School districts may use preschool funding to provide transportation but are not required to do so.
- <sup>19</sup> The standards are being revised by a subcommittee of Kentucky's Early Childhood Advisory Council with support from work groups and national experts. Revised standards may be released in 2020.
- <sup>20</sup> With support of PDG funds, progress is being made to revise Kentucky's standards and align them with other standards, including Kentucky's Academic Standards for Kindergarten and the Head Start Early Learning Outcomes Framework.
- <sup>21</sup> Kentucky uses PDG grant funding to support implementation of early childhood standards. Kentucky's Regional Training Centers provide support to school districts with curriculum decision-making and implementation, with specific focus on support for children with disabilities.
- <sup>22</sup> Based on a list of recommendations in the Kentucky Continuous Assessment Guide for classroom/instructional assessments, KDE has approved five assessments for preschool programs: (1) AEPS; (2) Carolina Curriculum for (Infants/Toddlers/Preschoolers) with Special Needs; (3) Teaching Strategies GOLD; (4) COR Advantage; and, (5) Work Sampling (WSS). Most programs have selected and implemented TS GOLD.
- <sup>23</sup> The Interdisciplinary Early Childhood Education (IECE) certification, birth to primary (kindergarten), is the unified special and general education certification for Kentucky early childhood teachers. When state-funded preschool and Head Start classrooms are blended, the higher standard applies, thus the lead teacher must have IECE certification even if the teacher is employed by Head Start.
- <sup>24</sup> In Title I schools, assistant teachers must complete two years of higher education, hold an Associate's degree or achieve an acceptable score on the Kentucky Paraeducator Assessment (KPA). Kentucky continues to review the possibility of recognizing the CDA as equivalent to the KPA for Title I qualification. All preschool assistant teachers are required to have 18 clock hours of training each year.
- <sup>25</sup> Classroom embedded support is determined locally for assistant teachers and non-certified lead teachers. Kentucky follows the Danielson Framework in promoting teacher professional growth and development, for more information about Kentucky's Professional Growth and Effectiveness System (PGES) see: https://education.ky.gov/ teachers/PGES/Pages/PGES.aspx
- <sup>26</sup> Out of a total of 1,148 lead teachers, 885 (77%) have IECE certification, 124 (11%) are emergency/other and/or probationary IECE certified teachers, 81 (7%) have letters of exemption, and 58 (5%) are preschool associate teachers.

- <sup>27</sup> A formula is used to distribute local funding. Amounts are based on the average number of children served on December 1 and March 1 of the previous academic year. The sum of this average is multiplied by per-child rates approved by the Kentucky Board of Education for the new school year. There is a standard "per-child" rate for three enrollment categories: speech, developmental delay and income eligible children. In 2018-2019, the per-child rate was \$3,491 for at-risk, speech and DD categories. The weighted rate for children with severe/multiple disabilities was \$6,634. There is a weighted category for children with severe/multiple disabilities. These rates do not differ based on other factors such as length of program day or year.
- <sup>28</sup> With funding in House Bill 303, KDE partnered with early childhood shareholders to develop a new grant program to incentivize cooperative public/private partnerships between public school districts and child care providers to develop full-day, high-quality programs for at-risk children. The grant is intended to increase the number of Child Care Assistance Program (CCAP) eligible preschool children served in high-quality, full-day settings. High-quality means participation in Kentucky All STARS. Full-day means at least six hours of operation four or five days per week.
- <sup>29</sup> Kentucky's choice of preschool assessments was developed with input from early childhood experts, and results are used in reporting children's progress towards meeting the Kentucky Early Childhood Standards and the Office of Special Education Program (OSEP) Child Outcomes. More about Kentucky's preschool assessments is available here: https://www.kedsonline.org/preschoolhome.aspx
- <sup>30</sup> In the spring of 2018, staff in two RTCs achieved anchor status with the Environment Rating Scales Institute (ERSI). These staff trained other staff in all five regions, ensuring Kentucky has a core of reliable assessors to evaluate preschool classroom quality. In addition, Kentucky established cross-agency reliability between state-funded preschool, Head Start and child care.
- <sup>31</sup> In 2018-2019, KDE implemented the Kentucky Preschool Evaluation System (KPES), a preschool monitoring system designed to evaluate classrooms and programs once every three years during a six-year cycle. Every year, the state-funded preschool program participates in consolidated monitoring of school district programs in collaboration with KDE's Title I office. Between 10 and 14 school districts are selected for monitoring based upon risk analysis of program data.

#### LOUISIANA - Louisiana 8(g) Student Enhancement Block Grant Program

- <sup>1</sup> The Kevin P. Reilly, Sr. Louisiana Education Quality Trust Fund, commonly known as the 8(g) fund, was established in 1986 in the state constitution by Louisiana voters to improve the quality of education in the state. This legislation permanently dedicated the proceeds from an oil and gas royalty settlement with the federal government for the benefit of elementary, secondary, and higher education. The Louisiana Board of Elementary and Secondary Education receives allocations annually from the earnings of the Trust fund to be spent for prekindergarten through 12th grade projects and programs. This grant program doesn't solely provide allocations for high quality early childhood education. This is one of four priority areas of the grant program that agencies can select to use their allocations for.
- <sup>2</sup> Professional learning opportunities include: staff observations of high quality early childhood classrooms and workshops and conferences hosted by the Department of Education.
- <sup>3</sup> The 8(g) Director (highest ranking officer with direct oversight) reports to the Executive Director of the Board of Elementary and Secondary Education. The 8(g) director is the supervisor of the 4 employees that work with the program.
- <sup>4</sup> BESE is part of the Division of Administration.
- <sup>5</sup> BESE 8(g) hires independent evaluators to conduct site visits and conduct overall project evaluations for assigned projects and programs.
- <sup>6</sup> BESE has a legislative audit every 2 years. BESE also has an operational plan that is submitted to the Division of Administration with performance indicators. These indicators have been established to evaluate components of the overall project effectiveness. The evaluations also are used to see if any changes need to be made in the implementation of the program.
- <sup>7</sup> Districts receive an allocation based on the October 1 count from the previous year and they determine whether to use the funds for the High Quality Early Childhood/ Pre-K focus area. In 2018-2019, 5 districts did not use their allocation for the High Quality Early Childhood/Pre-K focus area.
- <sup>8</sup> Expansion funds were used to fund seats in 2018-2019 while Improvement funds did not fund additional seats, but instead focused on targeted professional development, coaching and comprehensive services.
- <sup>9</sup> Many schools offer before- and after-school programs, but the state does not track or subsidize this activity.
- <sup>10</sup> Priority is given to students at or below 200% FPL (effective August 20, 2018, adjusted from 185% FPL previously). However, if all income-eligible children are otherwise served, additional students may also be served if they are screened and deemed 'developmentally unprepared.' After this, a decision could be made locally to serve a student with one of the aforementioned risk factors. Additional risk factors are locally determined.
- <sup>11</sup> Some districts may charge tuition for any child who does not meet eligibility requirements (at or below 200% FPL). Tuition will be no more than the average amount expended per pupil on those children from whom no tuition may be required, excluding any amount attributable to the provision of classroom space and utility costs.
- <sup>12</sup> All meals and snacks must meet USDA/CACFP guidelines.
- <sup>13</sup> This program strongly encourages vision and hearing screenings. Other screenings are determined locally. Since these screenings may be a requirement of other statefunded programs, those students identified as 8(g) usually receive the screenings.
- <sup>14</sup> Since most districts have other early childhood programs that require these services, 8(g) students benefit from them. However, 8(g) doesn't formally require that these services must be offered though they are strongly encouraged.
- <sup>15</sup> Collaborative sessions are conducted several times a year to support programs in implementation of assessment, observations, and utilizing the ELDS.
- <sup>16</sup> Providers are required to assess children using Teaching Strategies GOLD or they may submit a request to use an alternative assessment, which must be approved by the state.
- <sup>17</sup> All districts can purchase instructional materials that are best for their local communities. Effective the 2017-2018 school year, state funded pre-K programs are required to use a Tier I curriculum, as determined by the Louisiana Department of Education (LDE), in their publicly funded classrooms.
- <sup>18</sup> Effective June 1, 2002, Louisiana issued a Pre-K-3 license, instead of standalone Nursery School and Kindergarten licenses. A teacher with an elementary certification may be employed while working toward an approved early childhood certification within a maximum of three years.
- <sup>19</sup> All paraprofessionals/teacher assistants must meet LEA specific requirements for employment and one of the following requirements: (1) meet the definition of 'highly qualified,' which may include passing of the ParaPro test or achievement of a CDA or AA credential, (2) possess a high school diploma or equivalent, (3) have extended experiences of assuming responsibility and care for a group of preschool-age children (children younger than five years of age), or (4) possess proficient oral and written communication skills.
- <sup>20</sup> While most districts provide ongoing classroom-embedded support, there is no state policy that requires it.
- <sup>21</sup> This number represents the teachers that were listed in the proposals as the lead teacher. It is possible that they were not fully funded by 8(g).
- <sup>22</sup> The Board of Elementary and Secondary Education allocated \$9,639,432 to local education agencies for the 2018-2019 8(g) Student Enhancement Block Grant Program. There is not a state reimbursement rate. A total of \$9,129,499 was allocated for high-quality early childhood programs. Districts received a base amount of \$55,000 and \$9.04 per pupil amount. In addition, funds (\$246,045) were allocated to the LDE to administer the 8(g) Statewide Early Childhood Care and Education Network Expansion Program. Agencies are reimbursed for their approved expenditures up to their approved budget amount.
- <sup>23</sup> The state may not require site visits, but a regular monitoring cycle of site visits for 20-25 programs per year has been in effect since the 2013-2014 year. These evaluations and site visits are conducted by independent program evaluators employed by the oversight agency. In the interim years, programs will be visited by BESE staff to monitor progress.

#### LOUISIANA - Louisiana Cecil J. Picard LA 4 Early Childhood Program (LA 4)

- <sup>1</sup> Department staff participate in CLASS reliability training.
- <sup>2</sup> A total of 64 out of 70 geographic school districts, 37 charter schools, and one tribal school received allocations for the LA 4 program during the 2018-2019 school year. Any LA 4 provider not under the school district's jurisdiction operates as its own independent district. This results in a total of 102 LA 4 participating school systems.

- <sup>3</sup> Districts are not required to offer the program, though districts will receive funding if it is requested. Seats are allocated competitively based on demand, network performance and strategic planning. Due to limited funds, programs must apply for funding through the Coordinated Funding Request.
- <sup>4</sup> Expansion funds were used to fund seats in 2018-2019 while Improvement funds did not fund additional seats, but instead focused on targeted professional development, coaching and comprehensive services.
- <sup>5</sup> Many schools offer before- and after-school programs, but the state does not track or subsidize this activity.
- <sup>6</sup> Effective August 20, 2018, eligibility for this program was increased to 200% FPL. Previously, eligibility was based on 185% FPL (eligible for free or reduced price lunch).
- <sup>7</sup> Tuition may be charged for any child who does not meet eligibility requirements (at or below 200% FPL). The sliding tuition will be no more than the average amount expended per pupil on those children from whom no tuition may be required, excluding any amount attributable to the provision of classroom space and utility costs.
- <sup>8</sup> Schools are required to report twice a year who conducts screenings and when they are conducted. Screenings that are not required are strongly encouraged and determined at the local level.
- Programs should provide, at a minimum: parent conferences (at least two per year); opportunities for families to volunteer or participate in program activities; written information about the program including policies related to abuse/neglect, non-discrimination, complaint/grievance procedures, behavior management, etc. provided to families upon admission; an orientation process that may include a tour, opportunities to meet administrators and staff, and review written material such as curricula and special events, which should occur no later than 20 working days after the program commences; linkages to services such as G.E.D., adult literacy training, and referrals for medical, housing/utilities assistance, etc.; and family engagement activities that involve parents/caregivers in their child's education.
- <sup>10</sup> These activities are determined locally.
- <sup>11</sup> There is no state policy that governs pre-K. Thus, there is no policy that allows or disallows transportation services. As a programmatic guideline, we allow districts to provide transportation services, though the decision to do so is made at the local level.
- <sup>12</sup> Collaborative sessions are conducted several times a year to support programs in implementation of assessment, observations, and utilizing the ELDS.
- <sup>13</sup> Providers are required to assess children using Teaching Strategies GOLD in October, February, and May. They may submit a request to use an alternative assessment, which must be approved by the state.
- <sup>14</sup> All districts can purchase instructional materials that are best for their local communities. Effective the 2017-2018 school year, state funded pre-K programs are required to use a Tier I curriculum, as determined by the Louisiana Department of Education (LDE), in their publicly funded classrooms.
- <sup>15</sup> For mixed-delivery LA 4 programs housed in child care centers, teachers must meet the same qualifications as those in public school settings. A teacher with an elementary certification may be employed while working toward an approved early childhood certification within a maximum of three years. Effective June 2002, Louisiana issued a Pre-K-3 license instead of stand-alone Nursery School and Kindergarten licenses.
- <sup>16</sup> All paraprofessionals/teacher assistants must meet LEA specific requirements for employment and one of the following requirements: (1) meet the definition of 'highly qualified,' which may include passing of the ParaPro test or achievement of a CDA or AA credential, (2) possess a high school diploma or equivalent, (3) have extended experiences of assuming responsibility and care for a group of preschool-age children (children younger than five years of age), or (4) possess proficient oral and written communication skills.
- <sup>17</sup> While most districts provide ongoing classroom-embedded support, there is no state policy that requires it.
- <sup>18</sup> LDOE determines the per-pupil allocation annually based on number of available slots. Allocations are based on a per-pupil formula. Non-required local contributions are not determined or allocated by the state; instead, they are funds that may vary annually to support local community programs. Districts must agree to maintain, in each year of participation in LA 4, the same total level of funding from any source for programs or classes of early childhood education or child care provided in the year prior to participation in LA 4, therefore the local amount is an average as it varies from district to district.

#### LOUISIANA - Louisiana Nonpublic Schools Early Childhood Development Program (NSECD)

- <sup>1</sup> Department staff participate in CLASS reliability training.
- <sup>2</sup> Seats are awarded to programs through the Early Childhood Community Network Coordinated Funding Request. Inclusion in this request for the NSECD Program is open to all state-approved nonpublic schools and quality-rated child care centers statewide. Due to funding limitations, the Department prioritizes slot allocation to schools and centers located in parishes found to be in greatest need based upon the Early Childhood Risk and Reach Report. Not all parishes have representation in the application process.
- <sup>3</sup> Expansion funds were used to fund seats in 2018-2019 while Improvement funds did not fund additional seats, but instead focused on targeted professional development, coaching and comprehensive services.
- <sup>4</sup> Many schools offer before- and after-school programs, but the state does not track or subsidize this activity.
- <sup>5</sup> Effective August 20, 2018, eligibility for this program was increased to 200% FPL. Previously, eligibility was based on 185% FPL (eligible for free or reduced price lunch).
- <sup>6</sup> Nonpublic schools determine their own tuition rates for children who do not meet the program's eligibility requirements.
- <sup>7</sup> Other than those indicated, screenings are not required, but are strongly encouraged and determined at the local level.
- <sup>8</sup> Programs should provide, at a minimum: parent conferences (at least two per year); opportunities for families to volunteer or participate in program activities; written information about the program including policies related to abuse/neglect, non-discrimination, complaint/grievance procedures, behavior management, etc. provided to families upon admission; an orientation process that may include a tour, opportunities to meet administrators and staff, and review written material such as curricula and special events, which should occur no later than 20 working days after the program commences; linkages to services such as G.E.D., adult literacy training, and referrals for medical, housing/utilities assistance, etc.; and family engagement activities that involve parents/caregivers in their child's education.
- <sup>9</sup> These activities are determined locally.
- <sup>10</sup> There is no state policy that governs pre-K. Thus, there is no policy that allows or disallows transportation services. As a programmatic guideline, we allow districts to provide transportation services, though the decision to do so is made at the local level.
- <sup>11</sup> Collaborative sessions are conducted several times a year to support programs in implementation of assessment, observations, and utilizing the ELDS.
- <sup>12</sup> Providers are required to assess children using Teaching Strategies GOLD in October, February, and May. They may submit a request to use an alternative assessment, which must be approved by the state.
- <sup>13</sup> All districts can purchase instructional materials that are best for their local communities. Effective the 2017-2018 school year, state funded pre-K programs are required to use a Tier I curriculum, as determined by the Louisiana Department of Education (LDE), in their publicly funded classrooms.
- <sup>14</sup> Incumbent and new NSECD teachers must be certified in early childhood or working toward certification; those not already certified must have passed the Praxis I and taken all prerequisites to enroll in a Pre-K-3 or Early Interventionist alternate certification program. They must continually be enrolled and complete certification within three years of their hire date. Teachers with a kindergarten or Elementary Education Certificate must become an Early Childhood certified teacher by either taking the Praxis II or completing 12 hours of coursework within 18 months of their hire dates.
- <sup>15</sup> New NSECD teacher assistants must be certified with at least a CDA or AA or higher in Early Childhood, Education, or Family Studies. Incumbent NSECD teacher assistants who are not state-certified must be enrolled in a CDA program or Early Childhood associate degree program, be continually enrolled, and complete the certification within three years of hire dates.
- <sup>16</sup> While most districts provide ongoing classroom-embedded support, there is no state policy that requires it.

#### MAINE - Maine Public Preschool Program

- <sup>1</sup> State agency staff receive professional learning opportunities around national early childhood issues and practices as well as preschool curricula and assessments.
- <sup>2</sup> School administrative units (SAUs) have the following governance structures: cities or towns with individual supervision, regional school units, regional school units

doing business as school administrative districts and school administrative districts, community school districts, alternative organizational structures, unions of towns, Maine Indian education, Technology Center, Technology Region, and Education in the Unorganized Territory. The total number of SAUs changes regularly, due to new partnerships being formed or dissolved. Although there are 268 SAUs in Maine, only 196 could operate kindergarten and thus are eligible to operate pre-K.

- <sup>3</sup> Maine Public Preschool is funded through the Essential Programs and Services Funding Formula (EPS).
- <sup>4</sup> SAUs and Head Start programs blend funds, but the way funds are blended varies across the state. Thirty-five percent of public preschool programs are in partnership with Head Start.
- <sup>5</sup> The number of hours and days per week a program operates is a local decision, however programs must operate a minimum of 10 hours per week to receive a per-pupil subsidy through the school funding formula.
- <sup>6</sup> All eligibility, beyond age, is locally determined with the exception of the requirements of McKinney-Vento. Some SAUs without universal capacity select children on a first come, first served basis; use a lottery; or create a targeted program. In addition, districts in partnership with Head Start programs may have eligibility requirements for a certain ratio of enrolled children.
- <sup>7</sup> If a child has been screened and evaluated and the IEP team determines the public four-year-old program is not the least restrictive environment, another placement may be found.
- <sup>8</sup> Each classroom must have two adults: an early childhood certified teacher and an Ed Tech II (60 college credits).
- <sup>9</sup> The developmental screenings used must be research-based.
- <sup>10</sup> Programs must offer at least two parent-teacher conferences annually as well as show evidence of family engagement strategies.
- <sup>11</sup> Transition activities are determined locally, however programs must show evidence that transition strategies are in place and assessed each year for effect.
- <sup>12</sup> Transportation of all students is not required. If a district chooses to do so, it is recommended that they meet the standard of care as defined by "Guideline for the Safe Transportation of Preschool Age Children in School Buses."
- <sup>13</sup> The Maine DOE partners with Maine Roads to Quality (Maine's Professional Development Network) to create and deliver training on the ELDS.
- <sup>14</sup> A teacher who is certified K-3 or K-8 may apply for 'conditional' endorsement and may teach in a public preschool setting. If a public preschool program is in partnership with a Head Start or private preschool the teacher must meet the same requirements as a public school employee.
- <sup>15</sup> All assistant teachers must have an Educational Technician II (Maine DOE Certificate) that requires a minimum of 60 college credit hours, including at least 9 credits in ECE or a related field.
- <sup>16</sup> Other teachers include: 3 teachers with an advanced study certificate and 2 teachers with less than a bachelor's degree, it is unknown if these teachers have an AA or CDA.
- <sup>17</sup> The dollar amounts for Title 1, Head Start, and IDEA are not able to be disaggregated to only include state preschool students.
- <sup>18</sup> Schools are required to provide a local match to draw down the per-pupil state subsidy. The required local match is part of the school funding formula based on property wealth (state valuation) multiplied by a statewide mill rate.
- <sup>19</sup> Preschool assessments must be research-based and aligned with Maine's ELDS.
- <sup>20</sup> Frequency of evaluations may vary depending on the effectiveness level, but observations of professional practice, formative feedback and continuous improvement conversations are required throughout the year. Most districts require two observations each year (or more depending on the model chosen). In addition, state evaluations must occur at a minimum of once every three years.
- <sup>21</sup> The state only uses aggregate CLASS data for reporting. There is no requirement for a district to use the data but they are encouraged to use it for program improvement and to help guide PD planning.

#### MARYLAND - Maryland Prekindergarten Program

- <sup>1</sup> One Pre-K Monitor, included in the FTEs reported previously, resigned in April 2019 but the position was filled in July 2019.
- <sup>2</sup> State staff regularly attend early childhood symposia and conferences that address preschool curricula, early literacy, early math, coaching, formative assessment, etc.
- <sup>3</sup> The Assistant State Superintendent of Early Childhood has direct oversight of the pre-K program and reports directly to the State Superintendent of Education (who is appointed by the State Board of Education).
- <sup>4</sup> Community providers and Head Start agencies do some of this on their own.
- <sup>5</sup> The state's 3-year-old and 4-year-old Prekindergarten curriculum is being developed by a local university. The maintenance of the Early Learning Assessment (formative assessment) is also being provided by a local university.
- <sup>6</sup> Four out of 24 districts offer universal full-day pre-K to all 4-year olds.
- <sup>7</sup> The Bridge to Excellence in Public Schools Act of 2002 (Senate Bill 856) required that each school system offer pre-K programs to all at-risk students by fiscal year 2008. (The Act defines at-risk students as students who are eligible for free or reduced-price meals.) The Prekindergarten Expansion Act of 2014 (Senate Bill 332) was a statewide initiative to expand access to half-day and full-day public pre-K for 4-year-olds from families with household incomes at or below 185% of the Federal Poverty Guidelines.
- <sup>8</sup> The enrollment numbers represent all publicly-funded pre-K in the state, including local school systems and pre-K grant-funded community-based programs.
- In 2018, HB 1415, Education Commission on Innovation and Excellence in Education was passed by the Maryland legislature and signed into law. Beginning in FY2020, this Bill provides state funding to replace Federal PEG funding at FY2019 levels.
- <sup>10</sup> A total of 8,339 children (2,382 3-year-olds; 2,638 4-year-olds; 3,319 5-year-olds) received preschool special education services. This data is combined across children in public and non-public preschool (in other early childhood settings). It combines all early childhood settings where 3, 4, or 5-year-olds may be served. It is not currently possible to disaggregate preschoolers with disabilities who are in the state preschool program from those who are not.
- <sup>11</sup> Not all children were dually enrolled in state-funded preschool and Head Start. Some local school systems are the Head Start grantee, while others are the delegate. Each local system determines how state preschool funds and Head Start funds are used together.
- <sup>12</sup> PEG grant classrooms are funded for a full-day (6.5 hours)
- <sup>13</sup> Both full-day and part-day programs operate five days per week. Through House Bill 684, Education State Grants for Education Aid, the state provides additional funds for four districts that offer full-day pre-K. In 2018-2019, the state budget includes \$16 million for the bill's purposes.
- <sup>14</sup> Policy requires local school systems to have an early admissions policy to allow for enrollment of 3-year-olds who are otherwise eligible (economically disadvantaged or homeless) and who demonstrate educational needs warranting early admission into pre-K. Local school systems may create pre-K programs for 3-year-olds who are economically disadvantaged, homeless, or who lack school readiness. Early entrance to kindergarten is offered to children who demonstrate the need for grade acceleration to appropriately address their academic needs. Assessment for early entrance into kindergarten is locally determined.
- <sup>15</sup> All children must first meet the income (185% of Federal Poverty Guidelines), homelessness, or foster care requirement to qualify for enrollment. Remaining vacancies may be filled by enrolling 4-year-old applicants who are not from low-income families, but who exhibit a lack of readiness for school. Eligibility can be determined by other risk factors or criteria chosen by the local school system.
- <sup>16</sup> State policy stipulates an average of 20 students per classroom. Exceptions may occur where individual classrooms exceed this number, provided an overall program average of 20 is maintained. State child care regulations require a maximum class size of 20 and a staff to child ratio of 1:10 for 3- and 4-year-olds. In rare cases, if a classroom goes over 20, additional staff are added.
- <sup>17</sup> Developmental and dental screenings are locally determined. Vision and health screenings and referrals are the responsibility of the school health services program, in conjunction with the Health Department under Title I, which applies to all children enrolled.

- <sup>18</sup> Head Start programs are required to have transition to kindergarten activities. PEG programs are required to address transitions between child care and the local school system via a Memorandum of Understanding/Agreement. All other transition to kindergarten activities are locally determined. Additionally, the State ESSA plan requires local school systems and Head Start programs to address transitions. Local school systems are encouraged to work with community-based programs to support transitions.
- <sup>19</sup> Services for DLLs are locally determined.
- <sup>20</sup> The state provides guidance on developmentally appropriate practices. Programs develop their own daily schedule or use the schedule as per the curriculum they are implementing. Local school systems determine the amount of gross motor time provided in their pre-K classrooms.
- <sup>21</sup> Transportation service for preschool programs is locally determined.
- <sup>22</sup> The Maryland College and Career Ready Standards cover Pre-K –grade 12. Pre-K 4 standards are included as the early learning standards.
- <sup>23</sup> The Ready for Kindergarten (R4K) Assessment system, which includes the Early Learning Assessment (ELA) and Kindergarten Readiness Assessment (KRA), is aligned to ELDS. However, while kindergarten programs are required to use the KRA, preschools are not required to use the ELA.
- <sup>24</sup> Regulations also allow a CDA for assistant teachers. Paraprofessionals in Title I schools must also have completed two years of college, hold an AA, or have a qualifying score of 455 on the Para Pro assessment administered by the Educational Testing Service (ETS).
- <sup>25</sup> Coaching is being piloted in the state to a cohort of PEG classrooms implementing the state's new 4-year-old curriculum. During the 2018-19 school year, there were 61 classrooms/teachers who participated in the coaching pilot.
- <sup>26</sup> Coaching is highly individualized based on the needs of the teachers. At minimum, coaches saw teachers once per month, but there were cases where the coach visited the teacher more frequently to meet the teacher's individual needs.
- <sup>27</sup> One hundred percent of teachers have a minimum of a BA; however, there are teachers who also hold an MA.
- <sup>28</sup> All local school systems are pre-K-12 systems. Salaries and benefits apply to all pre-K teachers and are locally determined. The PEG grant requires parity in salary. Additionally, paid time for professional responsibilities and PD are provided but locally determined in community-based programs.
- <sup>29</sup> Maryland does not have a dedicated source of state funding for its pre-K program. Rather, pre-K funding is assumed to be adequately supported in K-12 funding distributed to the states via the Maryland school funding formula. Therefore, actual state spending on pre-K outside of the expansion grant was estimated based on the state per-child amount from the K-12 average per-pupil revenue multiplied by the number of FTE children enrolled in the program, not through the PEG. In addition, the Prekindergarten Expansion Act of 2014 provided \$4.3 million (SFY2018 \$10.6 million) to expand access to public pre-K for 4-year-olds from families with household incomes at or below 300% of FPL.
- <sup>30</sup> The local school systems receive a compensatory weighted percentage of the per-child reimbursement rate for K-12. PEG funded programs receive per child reimbursement rates of either \$7,344 and \$3,672 depending on whether slots are new full-day slots or existing half-day slots being converted to full-day.
- <sup>31</sup> Classrooms participating in Maryland EXCELS, the State's QRIS system, are assessed using CLASS and ECERS by reliable observers who are monitored by the MD EXCELS Branch which conducts fidelity checks on all assessors.
- <sup>32</sup> PEG classrooms are visited multiple times per year to provide technical assistance. Additionally, one monitoring visit per year is conducted for all grantees.

#### MASSACHUSETTS - Massachusetts Universal Pre-Kindergarten (UPK)

- <sup>1</sup> FY 2019 was an open competitive grant, and a new group of grantees were awarded based upon the competitive process.
- <sup>2</sup> The Governor and State Legislature allocated \$5,000,000 in the FY19 and FY20 state budgets for the Commonwealth Preschool Partnership Initiative (CPPI). CPPI is designed based on the model and lessons learned from the PDG. The state funds are used, in part, to sustain the work of several PDG sites and to expand access to include both public and community-based preschool programs. The \$5,000,000 in the FY19 state budget allocated for CPPI was used to fund preschool expansion. An additional \$5,000,000 allocated in FY20 has been used, in part, to sustain the current PDG programs.
- <sup>3</sup> Private settings include 40 center-based programs and 27 family child care programs.
- <sup>4</sup> The hours per day and operating schedule vary by type of program and setting. Programs can operate either a school-year or full-year schedule. UPK programs are funded for, and required to offer or provide, access to full-day, full-year services (defined as 231 days and 2,079 hours per year). On average, programs are in operation nine hours per day (range three to 12 hours per day), five days per week (range four to six days per week), and 2,271 hours per year (range 432 to 3,432 hours per year). The UPK Grant prorates the grant award amounts for programs providing less than full-day, full-year services.
- <sup>5</sup> Most public school programs use September 1st as the cut-off date for age-eligibility for kindergarten. Per State Special Education Regulations, the IEP team may allow a child to remain in a program designed for 3- and 4-year-old children for the duration of the school year in which the child turns 5 years old (including the summer following the date of the child's fifth birthday).
- <sup>6</sup> Any child may enroll in any program, but programs are selected to receive UPK funding based on program characteristics and on the characteristics of the children in the program. An 85% of SMI income requirement applies to all children in UPK receiving subsidy money, but does not apply to tuition-paying families. For families to enter the subsidy system, they can have incomes up to 50% of SMI and can continue receiving assistance up to 85% of SMI. For families with special needs, they can enter with incomes up to 85% of SMI and remain until 100% of SMI.
- <sup>7</sup> The sliding scale is determined by the UPK program if a child is part of the financial assistance system, and the sliding fee scale for parent co-pay is determined by income. Any programs receiving subsidy funds may use the Massachusetts sliding fee scale. If the program does not receive subsidy funds, they may use their own sliding fee scale.
- <sup>8</sup> Programs operating fewer than four hours per day must schedule snacks. Programs operating between four and nine hours must schedule a regularly scheduled meal in addition to a snack, while those operating more than nine hours must schedule two meals and two snacks. Parents or programs/providers may provide snack.
- <sup>9</sup> UPK does not specifically include a requirement for health screenings. Health screening requirements are regulated by the State agency(ies) with administrative authority. For public schools, all LEAs are required to offer screenings and referrals under Child Find. These developmental screenings are available to children in non-LEA programs through services provided in the public schools. Head Start Programs are required to meet the screening requirements for the federal Head Start Program (developmental, health, vision, and hearing). All EEC-licensed programs are required to obtain documentation of immunizations, proof of physical exam (completed within 12 months of program admissions); and documentation of screening for lead poisoning.
- <sup>10</sup> Programs must engage families as essential partners when providing services that promote children's learning and development, nurture positive relationships between families and staff, and support families. Programs should establish and implement family engagement policies and procedures that include, but are not limited to: Providing inviting families to participate in learning activities; Creating family friendly environments; Promoting family networks and social support ; Facilitating two-way communication about children's development (in the family's home language); Ensuring that interested families participate in planning, decision-making and oversight groups; and/or Providing family supports such as training or information sessions on topics that are of interest to families.
- <sup>11</sup> Programs must be knowledgeable of the expectations of kindergarten programs within its locality and provide transitional supports to preschool children and families moving to kindergarten. Programs should establish and implement transition to kindergarten policies and procedures that include, but are not limited to: Creating joint planning activities between preschool educators and kindergarten educators; Providing opportunities for kindergarten educators to visit the preschool classroom(s); Arranging field trips/visits to kindergarten classrooms; and/or Providing meetings with families to address kindergarten transitions.
- <sup>12</sup> Early Education and Care (EEC) Licensing Regulations include requirements for child records, curriculum, and family engagement based on language needs. Licensing regulations also require that 10% of educators' annual professional development time is focused on children who have special needs, including linguistic. The Massachusetts QRIS includes quality standards related to having classroom materials that reflect the language and culture of the children in the classroom, their communities, and represent the diversity of society.
- <sup>13</sup> EEC Licensing Regulations state "daily indoor and outdoor time periods, weather permitting, which include both small and large muscle activities ... at least 60 minutes of physical activity in full day programs".
- <sup>14</sup> The UPK Budget Guidelines allow grantees to utilize funds to support the transportation of students directly to/from their home to facilitate their participation in a specific grant activity. Vehicle costs related to transporting students, such as fuel and bus drivers/monitors, are permitted. However, the Budget Guidelines do not allow for costs

associated with transportation of children where transportation is a Related Service in any child's Individualized Education Plan (IEP).

- <sup>15</sup> Additional supports include: Detailed guidance and materials developed by the state and made available to local providers; Direct training or technical assistance by state staff, regional staff, or vendors paid by the state; A system of regular coaching for teachers; State grants (\$3.95 million) to local agencies or providers for training and other professional development. UPK programs can use TS GOLD, WSS, High/Scope, or Creative Curriculum which are all aligned with the ELDS.
- <sup>16</sup> The Educator and Provider Support (EPS) Grantees provide statewide professional development and coaching on how to implement curriculum in the classroom. A priority of this state-funded grant program is to provide professional development opportunities that align with EEC's Core Competencies, QRIS, and the early learning standards and guidelines.
- <sup>17</sup> Lead teachers in public schools are required to: (1) have a BA, (2) pass the Communication and Literacy Skills test, (3) pass the subject matter knowledge test(s) appropriate to the license sought, and (4) meet additional requirements for early childhood licensure, including seminars or courses that address teaching this population. Lead teachers in nonpublic schools are required to have certification which requires three credits in Child Development plus nine credits in three different categories of study within Early Childhood Education. Teachers are also required to have prior experience, the amount of which varies based on their other qualifications. All UPK programs are required to be, at a minimum, Level 3 in QRIS. For Level 3 programs, 75% of classrooms must have an educator with a BA. For Level 4 programs, 100% of classrooms must have an educator with a BA.
- <sup>18</sup> Instructional paraprofessionals in public schools are not required to be licensed in MA. Paraprofessionals must work under the direct supervision of a licensed teacher. The minimum requirements to be employed in this role are a HSD or equivalent and one of the following: AA degree; completion of 48 credit hours at an Institution of Higher Education; or passing completion of paraprofessional exam. Assistant teachers in nonpublic schools must have a HSD or equivalent and must work at all times under the direct supervision of at least a qualified teaching staff person.
- <sup>19</sup> All public school educators who hold a teacher license must renew their professional license every five calendar years in order to keep it active. The number of in-service professional development hours required is based on the type of license held and the type being sought or renewed. For teachers in public schools, the Educator License Renewal states that each standard educator certificate shall be valid for five years and continued every five years thereafter upon the successful completion of an individual professional development plan that meets the subject matter knowledge and teaching skill requirements set by the MA Department of Elementary and Secondary Education (DESE) board. Individual professional development that meets the subject matter and teaching skill requirements are designed to increase the ability of the teacher to improve student learning. A Professional Development Point (PDP) is equal to one clock hour of professional development. EEC regulations require that all licensees, certified assistants, and any educator who may be alone with children must maintain current certification of training in basic first aid and CPR. Training in first aid and CPR may not be counted toward professional development hours.
- <sup>20</sup> All UPK programs are required to be at Level 3 in the QRIS, which requires individualized PDPs, including formal PD in the components of the assessment process, including screening, observation, use of assessment tools, and IDEA processes.
- <sup>21</sup> The Educator and Provider Support (EPS) Grant provides statewide professional development and coaching to programs that request such services. The frequency of coaching or mentoring depends on the individual needs of the program or teachers.
- <sup>22</sup> This information is derived from an online site survey at the time of application.
- <sup>23</sup> Classroom rates vary depending on QRIS level, number of UPK children in the classroom, and annual operating hours. The maximum per classroom rate is \$20,000 (for a full-day, full-year classroom at QRIS level 4 and with at least 5 UPK children).
- <sup>24</sup> The UPK Grant does not require structured observations of classroom quality. MA reviews self-reported observation results for programs participating in QRIS at Levels 2 and 3. A site visit is required as part of the QRIS verification process at Level 3 and the ECERS-R is used as the observation tool. Programs are required to be at Level 3 or higher. When a program has multiple preschool classrooms, the classrooms observed are randomly selected. QRIS requires all programs, regardless of QRIS level, to observe their classrooms using the required measurement tools (ERS, CLASS, Strengthening Families, BAS, and/or PAS) each year to develop/update their Continuous Quality Improvement Plans (CQIPs).
- <sup>25</sup> The Program Quality Specialists perform technical assistance visits for those programs that are in the process of applying for Levels 3 and 4 in the QRIS. Additionally, the state's contracted vendor conducts site visits for programs that have completed a Level 3 or Level 4 QRIS application.

#### MASSACHUSETTS - Massachusetts Chapter 70

- <sup>1</sup> While Chapter 70 comes to the Department of Elementary and Secondary Education (DESE) through the state budget, the monies flow to districts and administration of the funds vary from community to community. Public school programs do not have separate oversight so it is impossible to identify the number full time equivalencies responsible for program administration.
- <sup>2</sup> Chapter 70 funds are available to all school districts based on enrollment, PK-12. There are 280 districts in Massachusetts that have preschool enrollment. Districts that do not have preschool enrollment include districts that regionalize at the middle/high school level and vocational technical high schools.
- <sup>3</sup> The Governor and State Legislature allocated \$5,000,000 in the FY19 and FY20 state budgets for the Commonwealth Preschool Partnership Initiative (CPPI). CPPI is designed based on the model and lessons learned from the PDG. The state funds are used, in part, to sustain the work of several PDG sites and to expand access to include both public and community-based preschool programs. The \$5,000,000 in the FY19 state budget allocated for CPPI was used to fund preschool expansion. An additional \$5,000,000 allocated in FY20 has been used, in part, to sustain the current PDG programs.
- <sup>4</sup> While the majority of children are enrolled in public school preschool settings, there may be some children with disabilities who receive their services at home, in a child care or Head Start setting and/or a separate school.
- <sup>5</sup> Public preschool generally runs 2 to 5 days per week for varying hours.
- <sup>6</sup> Students must be 3 years of age to enroll in preschool, but the cut-off date is determined locally. The exception is for students who turn 3 years old in the middle of the year and are determined eligible for special education services. The cut-off date for kindergarten is also set by each local school district. If more children seek the program than there are slots, districts will often use a lottery process for children without disabilities.
- <sup>7</sup> The class size and ratios are based on special education regulations which mandate a maximum class size of 15 with no more than seven children with IEPs, or 20 with no more than five with IEPs. If the class does not include children with IEPs, there is no state requirement for class size/ratios. These are locally determined.
- <sup>8</sup> School districts are required to screen for vision and hearing within a year of entry into a public school (https://www.mass.gov/files/documents/2017/09/11/105cmr200. pdf), and also screen vision annually through Grade 5 and hearing annually through Grade 3. Districts must also ensure that children have received a physical examination within one year prior to school entrance or within 30 days after. Other screening requirements are determined locally. Public schools are required to screen children as part of Special Education Child Find activities for all children in the community who seek a screening.
- <sup>°</sup> If students fail a hearing or vision screening, the school district must notify the family or legal guardian of the results.
- <sup>10</sup> The Look Act provides information on requirements for English language learners. For more information, see: www.doe.mass.edu/ell/look-act.html
- <sup>11</sup> State law (MGL Chapter 71, Section 3) states that "Physical education shall be taught as a required subject in all grades for all students in the public schools for the purpose of promoting the physical well-being of students."
- <sup>12</sup> Transportation is only required if specified in a child's IEP.
- <sup>13</sup> The state does not require child assessments. If conducted, assessments are selected by the local school/district.
- <sup>14</sup> Public preschool teachers seek the Preschool through Grade 2 license.
- <sup>15</sup> Professional development activities must be identified by the educator and supervisor during the development and review of the Individual Professional Development Plan (IPDP). IPDPs must include at least 150 Professional Development Points (PDPs). At least 15 PDPs are required in: (1) Content; (2) Pedagogy; (3) Sheltered English Immersion (SEI), ESL or Bilingual Education; and (4) Training in strategies for effective schooling for students with disabilities and the instruction of students with diverse learning styles. The remaining 90 PDPs may be earned through either "elective" activities that address other educational issues, or additional PDPs in the four areas requiring at least 15 PDPs. For more information on PDPs, see: http://www.doe.mass.edu/licensure/advance-extend-renew-license.html#renewing. For more information on IPDPs, see: http://www.doe.mass.edu/pd/01guideline/devel.html
- <sup>16</sup> All licensed public school teachers have a BA and then have five years to earn an MA.

- <sup>17</sup> Salaries, benefits, and paid time are negotiated locally through union contract negotiations. Preschool is usually, but not always, covered by the union.
- <sup>18</sup> This amount is the total allocation for preschool in the state's Chapter 70 foundation budget formula. The total required district spending for FY19 was \$11,153,457,652, including \$4,907,573,321 in state aid. The state budget line item for Chapter 70 is 7061-0008. For more about the line item and its funding history, visit: http://www.massbudget.org/browser/line\_item.php?id=7061000800&inflation=cpi
- <sup>19</sup> For additional information, please see: http://www.massbudget.org/report\_window.php?loc=Facts\_10\_22\_10.html
- <sup>20</sup> The state has a requirement that classroom teachers are observed, and provides districts with a model rubric, but what is evaluated and included in the observation is determined locally. Observations of teachers and feedback are part of the educator evaluation system. For more information, please visit: http://www.doe.mass. edu/edeval/. The state does not collect data on individual observations, but does receive ratings on the state's four standards of effective teaching practice, which are informed by observations (among other forms of evidence).

#### MICHIGAN - Michigan Great Start Readiness Program (GSRP)

<sup>1</sup> Fiscal staff have experience in federal and state grants, the federal food programs, audits, etc.

- <sup>2</sup> Program staff members have experience in public school and preschool teaching, directing child care centers, as licensing consultant's, public school academy administrators, in national child care chain administration, Head Start teaching and administration, Migrant Head Start, large early childhood agency administration, as a MDE Special Education consultant, and as trainers and adjunct faculty in early care and education.
- <sup>3</sup> Five employees administer the programmatic side of GSRP. All five have master's degrees in Early Childhood Education or Child Development. Having a degree in either ECE or Child Development is a requirement of the position. The remaining people fill other administrative, fiscal and support roles.
- <sup>4</sup> One GSRP Consultant position was open for six months and one GSRP Fiscal Analyst position was open for five months. These positions were included in the FTEs reported.
- <sup>5</sup> The Director and Manager are members of and attend ECE SCASS meetings. The Director, Manager and three GSRP Consultants are members of and attend summer meeting of NAECS-SDE. Several staff have taken part in a year long Education Policy Fellowship Program. One consultant became certified to offer ACE's training, another took part with the field in Pre-K Literacy Essentials TOT, consultants have updated their training in CLASS and PQA-R. Both managers have taken a series of managerial classes over the last year and other team members have taken classes offered through Civil Service.
- <sup>6</sup> Program and fiscal monitoring is done by Michigan Department of Education (MDE) GSRP staff as applied to the Intermediate School Districts (ISD) that serve as GSRP grantees. Program and fiscal monitoring is also required to be completed by the grantees of their local subrecipients.
- <sup>7</sup> The Intermediate School Districts (ISD), which cover the state, serve as grantees for GSRP, the state Pre-K program. GSRP sites are operated in all but one county. A total of 326 out of 545 districts (60%) operated GSRP in 2018-2019. Classroom programs are still operated in the areas of those districts that no longer operate the program directly. In some cases, the ISDs are now providing the program directly and in some, CBOs have taken over.
- <sup>8</sup> Legislation allows for a GSRP/Head Start Blend option, which receives \$3,625 in state funding per child to blend with federal Head Start funding to create a schoolday length program. This option requires adherence to all federal Head Start and GSRP policies and regulations, with the more stringent standard from either program prevailing.
- <sup>9</sup> GSRP school-day classrooms operate the length of day of the local first grade, which is typically 6.5-7 hours per day. GSRP/Head Start Blends operate those hours also. Part-day classrooms operate at least 3 hours per day.
- <sup>10</sup> School-day classroom programs are reimbursed at two slots per child (\$7,250); Part-day and GSRP/Blend programs are reimbursed at one slot per child (\$3,625). The minimum operating schedule is three hours per day for four days per week for 30 weeks per year. It is allowable for new grantees or newly licensed sites to operate only for 20 weeks during the first year. Subsequent years must operate 30 weeks per year. Legislation allows for a GSRP/Head Start Blend option which is included in the extended-day count. Legislation requires a tuition-based sliding scale for children who are over-income.
- <sup>11</sup> Operating schedule may vary depending on program option. The requirement for a part-day program is three hours per day, for a minimum of four days per week for 30 weeks. For school-day and GSRP/Head Start Blend, the formal partnership requires minimally 6.5 hours per day, four days per week for 30 weeks of teacher/child contact time.
- <sup>12</sup> GSRP is aligned to kindergarten age eligibility law and that allows for exceptions to the September 1 cutoff by parent request. Parents may request early entry into kindergarten for children with birthdates between September 2 and December 1. Therefore, there is early entry into GSRP as well for those dates.
- <sup>13</sup> At least 90 percent of the children enrolled in each grantee must meet the income requirement of 250 percent FPL or below, with exceptions for up to 300 percent if sufficient numbers of children cannot be recruited at 250 percent FPL. There are seven factors that determine eligibility: low family income (below 250 percent FPL), diagnosed disability or identified developmental delay, severe and challenging behavior, primary home language other than English, parent(s) with low educational attainment, abuse/neglect of child or parent, and environmental risk. All families above 250 percent FPL, except for children who qualify as homeless, in foster care, or with an IEP, must pay tuition based on a sliding scale. Families that are over income as part of the 10 percent allowed must have at least two other risk factors and pay tuition based on a sliding scales are determined locally, and may be included for review during monitoring. Children must meet at least one risk factor, including income to be eligible.
- <sup>14</sup> For classrooms that enroll 17 or 18 children, a third adult who meets licensing requirements for a caregiver is required at all times.
- <sup>15</sup> Minimally, part-day programs provide a snack, though many provide breakfast and lunch for morning classes and some also provide lunch and snack for afternoon classes. School-day programs typically provide breakfast, lunch, and snack. The minimum number of meals/snacks required is set by licensing, dependent on the length of the day.
- <sup>16</sup> The full physical exam includes: health history, birth history, meds taken, current/past diagnosis, measurements, essential findings, immunization record, and recommendations.
- <sup>17</sup> Programs develop local referral guides to support staff to make appropriate referrals for families.
- <sup>18</sup> Classroom teaching teams meet with parents for two home visits and two parent/teacher conferences per year. Parents are always welcome in classrooms and encouraged to volunteer in the classroom and on field trips. Events are planned locally for families, usually around a literacy theme several times per year. Parents have several ways to take part in decision making bodies at the local and ISD levels such as the parent advisory committees that receive presentations and help analyze program data around child assessment results and program quality evaluation. They assist programs on staff interview teams, serve on The Great Start Collaborative Parent Coalitions and School Readiness Advisory Committees helping to create the local early childhood system.
- <sup>19</sup> GSRP programs create and implement plans that transition families both into and out of the program. Transition planning committees have representatives from early childhood stakeholder groups, including parents. The plan features activities that support children and their families as they move into and out of preschool. Kindergarten transition activities could include casual discussions about the differences between GSRP and kindergarten, reading books about going to kindergarten, visiting a kindergarten classroom, or inviting a kindergarten teacher in to meet the children. Staff may support the transition for parents by inviting a panel of parents from the prior year to attend a Q&A period with the current GSRP parents. MDE also produces and posts a series of Transition to Kindergarten Parent Guides on its website that can be shared.
- <sup>20</sup> DLL immersion classes are allowed, and are locally determined.
- <sup>21</sup> Children are minimally provided 30 minutes of physical activity a day, outdoors if at all possible. Programs provide equipment and materials, and adults intentionally support and extend children's active play. Gross motor time is a combination of teacher-led and free play. School-day programs typically have a second outdoor period in the afternoon.
- <sup>22</sup> A \$10 million set-aside for transportation exists within GSRP funding. ISDs receive an allocation for transportation and it can be used for program provided transportation, or parent accompanied (not provided) transportation when there is no other transportation possible to get the child to and from school on a daily basis. Additional funding within the program budget can be accessed to cover these costs.
- <sup>23</sup> GSRP is currently going through a process to evaluate new comprehensive curricula for inclusion on the list of curricula able to be used in GSRP classrooms. Part of scoring is based on providing an alignment between the curriculum and the Early Childhood Standards of Quality for Pre-K (ECSQ-PK).

- <sup>24</sup> State policy provides an approved list of child assessments aligned with the ELDS.
- <sup>25</sup> Beginning in 2018-19, \$2 million was appropriated within GSRP legislation to allow programs to request funding to move to a new curriculum from the approved list or to purchase an updated version of the curriculum currently in use. Funding could be used for comprehensive curriculum materials and training in the curriculum. GSRP requires providers be trained directly by a certified trainer of the chosen curriculum.
- <sup>26</sup> All lead teachers must have Elementary teaching certification with an Early Childhood endorsement or a BA in Early Childhood Education or Child Development with specialization in preschool teaching. If training is incomplete, they may be considered out of compliance, but must be enrolled in a degree or endorsement program and in compliance within two years. ISDs must sign-off on and monitor the person's compliance plan.
- <sup>27</sup> An assistant teacher may have a CDA or an Associate's degree in Early Childhood Education or Child Development. If a suitable person cannot be hired, someone can start while out of compliance, but must have completed at least one credit-bearing course in child development and complete the requirements within two years. ISDs must sign-off on and monitor the compliance plan.
- <sup>28</sup> Lead teachers who are certified in public school settings must also complete 6 semester credit hours or 150 hours of education-related professional learning every five years to keep their teaching certification current. Newly certified lead teachers must complete 6 semester hours of reading methods course work and 3 semester credit hours of reading diagnostics in addition to the 16 clock hours of PD per year to renew their certificate for the first time.
- <sup>29</sup> All classrooms are assigned an Early Childhood Specialist (ECS, i.e., master's level coach) who has contact with each classroom at least monthly during the program year for the purposes of supporting the teaching team. The requirement is that each ECS is in regular contact with the teaching teams and does regular visits for support based on differentiated needs of teachers. ECSs are typically in the classroom anywhere from weekly to monthly depending on the needs of each teaching team. Classrooms with new lead teachers receive more frequent visits. Classrooms with lower scores on their program evaluation or other concerns also receive more attention. Visits should include time to coach teaching teams, e.g., modeling strategies with children, observing and providing immediate feedback on techniques or interactions, attending home visits/conferences, having informal conversations with teaching teams on self-assessment of their progress and areas where they desire additional support. See http://www.michigan.gov/gsrp for Implementation Manual and Early Childhood Specialist section for details.
- <sup>30</sup> At the point of reporting data to MDE in the Program Implementation Plan, 39 lead teacher positions were listed as "to be hired".
- <sup>31</sup> Programs are required to take part in federal food programs, if eligible, to offset costs to GSRP. Most local programs receive some type of local in-kind but they are not required to have or report in-kind.
- <sup>32</sup> GSRP funding comes from the General Fund and is appropriated in Sections 32d and 39 of the State School Aid Act.
- <sup>33</sup> State reimbursement rates are the same for all provider types. They differ only by program option: Part-day and GSRP/Head Start Blends receive \$3,625 per child, and School-day (6.5 hours) receives \$7,250 per child.
- <sup>34</sup> For additional information please see: http://www.michigan.gov/gsrp GSRP Implementation Manual Child Assessment Section
- <sup>35</sup> Program Quality Assessment (PQA), Program Quality Assessment-R and CLASS were tools approved for use; any of the three could be used. Every teaching team is assigned an Early Childhood Specialist (ECS, i.e., a Master's level coach). Teams with new Lead Teachers have a baseline observation in the fall and all teams have an End-of-Year observation. Together the teaching team and ECS set goals for growth from results. Each ECS is required to be in regular contact with the teaching teams and do regular visits to provide support based on the differentiated needs of teachers. ECSs are typically in the classroom anywhere from weekly to monthly depending on the needs of the teaching team. Classrooms with new lead teachers receive more frequent visits. Classrooms with lower scores or other concerns also receive more attention. Visits should include time to coach teaching teams, e.g., modeling strategies with children, observing and providing immediate feedback on techniques or interactions, attending home visits/conferences, having informal conversations with teaching teams on self-assessment of their progress toward team goals and areas where they desire additional support. See http://www.michigan.gov/gsrp for the GSRP Implementation Manual and Early Childhood Specialist section for details.
- <sup>36</sup> SEA monitors ISDs as GSRP grantees that are required to provide oversight and monitoring of subrecipient practices, such as local policies and procedures related to all aspects of fidelity of implementation of the program model. During site visits a sample of classroom are visited, usually with the assigned Early Childhood Specialist, the classroom coach.

#### **MINNESOTA** - Minnesota Head Start

- <sup>1</sup> The Head Start Collaboration Office resides in the Early Learning Division at the Minnesota Department of Education.
- <sup>2</sup> Professional learning opportunities include webinars provided by other organizations; Minnesota Head Start Association; and other state networking opportunities.
- <sup>3</sup> The Head Start Collaboration Office Director reports to an Early Learning Services Supervisor within the Early Learning Division. Head Start is monitored at the federal level. The state funded Head Start program must meet the federal Head Start performance standards as required by the state statute. The state agency is charged with implementation and oversight; authority within the state agency is decided within the Commissioner's Office in consultation with the Early Learning Services Director, ELS Supervisor and program staff.
- <sup>4</sup> The Head Start Collaboration office conducts annual needs assessment and uses the results to identify activities that are aligned to measurable goals in the Head Start Collaboration Office annual grant application.
- <sup>5</sup> By statute, state Head Start funding is non-competitively allocated to all federally designated Head Start grantees in Minnesota. This includes one school district, eight tribal governments, and 24 private, nonprofit agencies, each serving one or more counties. Head Start services are available to eligible residents in all parts of the state.
- <sup>6</sup> Federal Head Start grantees that receive state funding for Head Start can use state funds for either Head Start or Early Head Start. This decision is made at the local level based on their community needs. Over the last several years, state-funded Head Start slots have decreased while at the same time, the programs using state funds for Early Head Start B-3 slots have increased.
- <sup>7</sup> This state funded preschool is Head Start. All children were enrolled in Head Start. Head Start partners with a variety of partners at the local level which may vary by community, including local school districts and family or center-based child care.
- <sup>8</sup> Programs comply with the federal Head Start requirement of at least 3.5 hours per day, four days per week, for 32 weeks per year, which is the most common schedule. A formal process that approves the use of Child Care Assistance funding for Head Start Integrated full-day programming has been established. Extended-day services are also provided through collaborations with the Early Learning Scholarships program.
- <sup>9</sup> Children who turn 3 after September 1 may enroll if slots are available. Enrollment and eligibility are determined at the local level per Head Start performance standards.
- <sup>10</sup> State pre-K children, as defined by NIEER, must meet the federal Head Start income guidelines. Effective as of 2007, 35% of enrollment may be children whose family incomes are between 100 and 130% FPL after priority is given to children at or below 100% FPL. Other criteria for eligibility include homeless families and foster children. Families may also be income-eligible if they qualify for child-care services as a participant in the Minnesota TANF program. Risk factors reported in this report may be considered in prioritizing applicants for enrollment in a limited number of enrollment slots. Agencies must work with their parent council to establish additional priorities. Children must meet at least one risk factor, including income to be eligible.
- <sup>11</sup> Eligibility is reassessed between Early Head Start and Head Start, and before a third year of Head Start. Income and other family circumstances are reassessed and support is provided for finding other options if children are found to be no longer eligible.
- <sup>12</sup> Class sizes and staff-child ratio are defined in the Head Start performance standards. In mixed-age classrooms, if the majority of children are 3, then the maximum class size is 15.
- <sup>13</sup> Federal Head Start Performance Standards require part-day programs to provide children with at least one-third of their daily nutritional needs (breakfast or lunch), and full-day programs to provide one-half to two-thirds of daily nutritional needs (breakfast, lunch, and a snack). A program must use funds from USDA Food, Nutrition, and Consumer Services child nutrition programs as the primary source of payment for meal services.
- <sup>14</sup> Per Federal Head Start Requirements, a program must complete or obtain a current developmental screening to identify concerns regarding a child's developmental, behavioral, motor, language, social, cognitive, and emotional skills within 45 calendar days of when the child first attends the program or, for the home-based program option, receives a home visit. A program that operates for 90 days or less must complete or obtain a current developmental screening within 30 calendar days of when the child first attends the program.
- <sup>15</sup> Per federal Head Start requirements.

- <sup>16</sup> Parent involvement activities are required per federal Head Start performance standards 1302 Subpart B: https://eclkc.ohs.acf.hhs.gov/policy/45-cfr-chap-xiii/1302subpart-e-family-community-engagement-program-services
- <sup>17</sup> Transition to kindergarten activities are required per federal Head Start performance standards 1302.71: https://eclkc.ohs.acf.hhs.gov/policy/45-cfr-chap-xiii/1302-71transitions-head-start-kindergarten
- <sup>18</sup> The state has worked with WIDA for the past three years to deliver a "train the trainer" program that was offered to Head Start staff to build capacity in working with DLL children in Head Start.
- <sup>19</sup> Gross motor/physical activity time must meet requirements per federal Head Start Performance Standards 1302.31 (e) (4) and state childcare licensing regulations.
- <sup>20</sup> Transportation services must meet requirements per Head Start Performance Standards 1303 Subpart F: https://eclkc.ohs.acf.hhs.gov/policy/45-cfr-chap-xiii/1303-subpartf-transportation
- <sup>21</sup> Minnesota's Early Learning Standards are scheduled to be aligned with Head Start Early Learning Child Outcomes Framework: Ages Birth to Five.
- <sup>22</sup> Programs that participate in the state Quality Rating and Improvement System (QRIS) "Parent Aware" are required to use curriculum and assessment that are aligned with the Early Childhood Indicators of Process. All programs are required to participate in Parent Aware. The exception is for tribal grantees and six out of eight do participate.
- <sup>23</sup> Minnesota Head Start programs may utilize an automatic rating pathway for the state QRIS, Parent Aware. Participation in Parent Aware requires the use of aligned curriculum and approved assessments that are aligned with the Early Childhood Indicators of Progress.
- <sup>24</sup> Head Start Program Performance standard 1302.32 requires that center-based and family child care partners implement developmentally appropriate research-based early childhood curricula: https://eclkc.ohs.acf.hhs.gov/policy/45-cfr-chap-xiii/1302-32-curricula
- <sup>25</sup> Under the Head Start Reauthorization Act of 2007, all lead teachers were required to have at least an AA in Early Childhood Development by October 2011; by September 30, 2013, 50% must have at least a BA in ECE or a related field. By September 30, 2013, all assistant teachers must have at least a CDA or be enrolled in a program to receive a CDA, AA, or BA within two years. In a public school, teacher union rules require that teachers have at least a BA (if they are employed by the public school). Programs are scrutinized annually by the federal Office of Head Start to assess continuing progress toward meeting these goals.
- <sup>26</sup> Assistant teachers must meet Department of Human Services (DHS) licensed child care center regulations, in addition to the Head Start program performance standards, which includes a CDA.
- <sup>27</sup> The requirement for in-service professional development is 2% of total work hours. As of December 2007, however, the Head Start reauthorization required 15 clock hours of professional development per year for teachers and assistant teachers. By federal law, Head Start staff must follow the highest standard. For those working full-time, that will be the 2% standard.
- <sup>28</sup> Per Head Start Performance Standards, programs are required to implement a research-based, coordinated coaching strategy for education staff.
- <sup>29</sup> Salaries are determined by each federal Head Start grantee at the local level.
- <sup>30</sup> The state funding formula is based on federal resources and unmet need. The funding formula is calculated based on an agency's proportion of federal funds, enrollment and unmet need. The local level determines what proportion of funding goes to Birth-3 and three- to five-year-olds based on their community needs assessment. The state appropriated \$25.1 million to local Head Start programs, \$13.99 million of which was used for Early Head Start and \$11.11 for Head Start.
- <sup>31</sup> A total of \$25.1 million in State Head Start funds are allocated to programs using the allocation formula. The minimum number of children served is based on each Head Start agency's federally negotiated cost per child. The state average cost per child in 2019 was \$9,245. The state Head Start appropriation is allocated on a combination of a programs' share of federal funding, enrollment and the program's related share of statewide unmet need. Tribal and migrant programs' state allocations are calculated solely on share of statewide federal funding and enrollment. Unmet need is calculated based on US Census 5 Year ACS estimates of children in poverty under five in a program's service area less the number of children served federally by the program. For Non-Tribal programs, the program's share of federal funds and share of unmet need are added together and divided by two then multiplied by the total share of non-tribal federals funds. This ratio is used to determine the non-tribal programs' state allocations.
- <sup>32</sup> Programs are allowed to use state Head Start funds towards their non-federal share match.
- <sup>33</sup> Required assessments of preschool children are determined locally and must comply with federal Head Start requirements. Programs are not required to submit data to the state.
- <sup>34</sup> Many programs utilize CLASS at the local level to support teacher professional development and Practice Based Coaching. This information is not collected by or reported to the state. As part of the federal Head Start monitoring system, ACF conducts observations of multiple classes operated by the grantee based on a random sample of all classes and rates the conduct of the classes observed using the CLASS: Pre-K instrument.
- <sup>35</sup> Per federal Head Start monitoring protocol and, in addition, programs that are licensed though the Department of Human Services or non-licensed and receiving CCAP are subject to annual review by the DHS Licensing Division.

#### MINNESOTA - Minnesota Voluntary Prekindergarten (VPK) and School Readiness Plus (SRP)

- <sup>1</sup> The data person is not required to have previous experience in ECE.
- <sup>2</sup> Professional learning opportunities include webinars and conferences provided by state agencies, CCSSO, SCASS, Higher Education, Curriculum Companies, etc. on topics related to equity, assessment, curriculum, program quality.
- <sup>3</sup> Program design and funding decisions are made legislatively. The state agency is charged with implementation and oversight. Authority within the state agency is decided within the Commissioner's Office in consultation with the Early Learning Services director, supervisor, and program staff.
- <sup>4</sup> The annual Measuring Impact Report produced for all VPK sites surveys districts and asks about ways that MDE can better support the implementation of the program. That data is analyzed and used to determine and refine state program implementation practices.
- <sup>5</sup> The allocation of VPK funding is done through a process outlined in state statute to assure equitable distribution of funds throughout the state. The state is divided into four classifications: metro-St. Paul and Minneapolis (9%), metro suburban (40%), non-metro (42%), and charter schools (9%). The funding is dispersed as noted to these regions based on the percentage of state total kindergarten enrollment. VPK/SRP is available in 124 school districts, including 19 charter schools. VPK was in 114 districts/ charter schools and School Readiness Plus (SRP) was in 10.
- <sup>6</sup> This is a voluntary program. All districts and charter schools are encouraged to apply for funding through a yearly application process that allocates the legislatively determined number of seats. Prior to the application process, all elementary and charter school sites are ranked according to free and reduced (FRL) lunch student population. Schools with funding must renew to continue receiving funding and may ask for expansion funding. All schools may request new program funding. Additional points are awarded for sites: working with a mixed delivery partner and for sites that do not have 3- or 4- star rated child care sites within a 10- or 20-mile radius. Applications are then ranked and funding is allocated accordingly.
- <sup>7</sup> Programs may enroll children in part-day state-funded preschool and part-day Head Start. Children may be enrolled in both programs, but the child's funding cannot overlap for any portion of the day. Children may attend state-funded preschool and use Head Start for wrap-around services; this is most likely when they are co-located programs that are sharing resources in a mixed-delivery model. The Head Start enrollment count is separate from the VPK count.
- <sup>8</sup> Schools have the opportunity to design the schedule including the number of days and instructional hours for the year. This leads to a variety of schedules including fulland part-day options. All programs must offer a minimum of 350 instructional hours. The 0.6 ADM cap on programs funds up to 510 hours of program per year. Many programs elected to offer more hours and paid for those with other available funds.
- <sup>9</sup> VPK is funded as a grade level and therefore the days of operation per year follow the same guidelines as elementary schools in Minnesota.
- <sup>10</sup> Since the number of available seats for VPK are limited, schools may determine local eligibility requirements to help identify children with the greatest need. Many use the state school readiness criteria that exist such as eligibility for free lunch, homelessness, foster care, English Language Learners (ELLs), and developmental need as identified through health and screening processes.
- <sup>11</sup> If a child is assessed, referred for, and receives special education services, the child no longer qualifies for VPK and is funded through special education funding. Guidance from the state encourages that the child remains in the VPK classroom. When this happens, a new child can be enrolled in the vacated seat as long as the total classroom

enrollment does not exceed 20 students.

- <sup>12</sup> The maximum class size is capped at 20. At least one of adults in the classroom must be a teacher knowledgeable in early childhood curriculum content, assessment, native and English language development programs and instruction.
- <sup>13</sup> All VPK students qualify for free breakfast. Schools serving breakfast are reimbursed through designated state funds for enrolled children who do not qualify for FPL. VPK schools are not required to serve breakfast, however, state guidance encourages a focus on nutrition and most programs do provide at least one meal.
- <sup>14</sup> State statute allows a board to decide that additional components such as nutritional, physical and dental assessments, review of family circumstances that might affect development, blood pressure, laboratory tests, and health history are offered.
- <sup>15</sup> Individual and summary data must be reported to the district by the health provider who performs the screening services, for the purposes of developing appropriate educational programs to meet the individual needs of children and designing appropriate health education programs for the district. No data on an individual shall be disclosed to the district without the consent of that individual's parent or guardian.
- <sup>16</sup> Statute (section 124D.13) requires that programs involve parents in program planning and transition planning by implementing parent engagement strategies that include culturally and linguistically responsive activities in prekindergarten through third grade that are aligned with early childhood family education.
- <sup>17</sup> Statute (section 124D.13) requires that programs: (1) Coordinate appropriate kindergarten transition with families, community-based prekindergarten programs, and school district kindergarten programs, and (2) Involve parents in program planning and transition planning by implementing parent engagement strategies that include culturally and linguistically responsive activities in prekindergarten through third grade that are aligned with early childhood family education.
- <sup>18</sup> The state teacher licensing agency (PELSB) increased the scope of K-12 specialty teachers license to include pre-K. This included English Language staff who are recognized for work with pre-K. In addition, the state has worked with WIDA for the past 3 years to deliver a "Train the Trainer" program which certifies people to build capacity for work with DLL students throughout the state. This is an ongoing topic for resource development and support.
- <sup>19</sup> School districts are required to provide transportation to students enrolled in VPK/SRP for whom they receive general education aid if the student resides two miles or more from school, the same as for K-12 students.
- <sup>20</sup> Minnesota's Early Learning Standards will soon be aligned to Head Start standards.
- <sup>21</sup> MDE as part of the Prenatal-Grade 3 (P3) system reform/building initiatives hosted sessions throughout the state by MDE early learning staff during which district teams worked to identify ways to both horizontally and vertically align standards, curriculum, and assessments across grade level and community early learning partners, and vertically between grade levels (preK-3rd). In addition, through Parent Aware, state Quality Rating Improvement System, additional resources are available that may be accessed to support teacher learning about standards, curriculum, and assessment alignment.
- <sup>22</sup> According to VPK and SRP, each program must measure each child's cognitive and social skills using a formative measure aligned with the state's early learning standards when the child enters and again before the child leaves the program, using screening and progress monitoring measures from the state-approved menu of kindergarten entry profile measures. The voluntary pre-kindergarten program requires the use of a KEP-approved tool, the SRP statute does not require the use of a specific tool.
- <sup>23</sup> The state requires that VPK provide comprehensive program content including the implementation of curriculum that is aligned with the state early learning standards. If the district is also rated under the state Parent Aware program, it must use a curriculum from the approved list or complete the curriculum approval process if using a self-designed curriculum. In addition, during the 2018-2019 school year, MDE offered as part of the Prenatal-Grade 3 (P3) system reform/building initiative, a session throughout the state for district teams to identify ways to both horizontally and vertically align standards, curriculum, and assessments across grade level and community early learning partners and vertically between grade levels (preK-3rd).
- <sup>24</sup> VPK Statute requires that teachers are knowledgeable in early childhood curriculum content, assessment, native and English language development programs, and instruction. Statute also requires that VPK instructional staff receive salaries comparable to the salaries of local kindergarten through grade 12 instructional staff. These requirements apply to VPK public, charter, Head Start, or community mixed-delivery site partners. The preferred preparation and licensure for VPK teachers is Early Childhood Education (Birth-Grade 3) or a Pre-Primary endorsement (Age 3-Pre-K) or the older Pre-kindergarten (Pre-K) license. Implementation guidelines suggest that someone who is appropriately licensed be hired. At a local level, programs determine if a candidate has appropriate background and experience to teach in the program, this includes determining whether a teacher with an elementary teaching licensure has the background and experience appropriate for preschool. If a program has advertised but cannot find a licensed teacher meeting the requirements, they may request a variance for another fully licensed teacher to teach outside of their licensure area.
- <sup>25</sup> Assistant teacher requirements are determined by the district/charter school hiring and personnel practices. In the case of a mixed-delivery Head Start or communitybased partner, the assistant teacher would follow the regulatory agency requirements for that position.
- <sup>26</sup> By statute, VPK sites are required to provide high-quality coordinated professional development, training, and coaching for both school district and community-based early learning providers that is informed by a measure of adult-child interactions and enables teachers to be highly knowledgeable in early childhood curriculum content, assessment, native and English language development programs, and instruction. Four measures of adult-child interactions have been recommended: CLASS, Danielson, Marzano, and TPOT. Staff with teaching licensure have prescripted areas of professional development that must be met in order to renew a teaching license. Currently these requirements include: Positive Behavior Interventions, Reading Preparation, Mental Illness Awareness, Suicide Prevention Strategies, English Learners Best Practices, and Cultural Competency Training.
- <sup>27</sup> Professional development plans are informed by an observational measure of adult-child interactions and enable teachers to be highly knowledgeable in early childhood curriculum content, assessment, native and English language development programs, and instruction. Districts/charter schools must also implement strategies that support the alignment of professional development, instruction, assessments, and pre-kindergarten through grade three curricula. Districts/charters schools locally form practices that meet these requirements.
- <sup>28</sup> Frequency of coaching/mentoring varies by district/charter school established practices and meets local and state licensing and continuing education requirements. For child care centers this information is recorded in state DEVELOP system.
- <sup>29</sup> During the 2018-2019 school year the state's State Teacher Automated Rating System was under construction due to a legislated change to the Professional Educator Licensing Board structure and a move to a tiered teacher licensing system.
- <sup>30</sup> The VPK statute requires comparable pay for VPK teachers to K-12. All contracts are locally negotiated.
- <sup>31</sup> The revenue source for VPK/SRP is as a grade level based on head counts and Average Daily Membership (ADM). Students enrolled in the prekindergarten grade level and designated in MARSS (the state student data system) to generate funding will generate all pupil-driven formulas including compensatory, basic skills, sparsity. Elementary sites are approved for a capped number of students. Schools can only receive funding up to the approved number of students and ADM for each approved site. By law, VPK/SRP at participating sites, can generate up to 0.6 pupil unit. The actual pupil units per student is based on the program's submitted calendar (# of instructional days x # of instructional hours/day) and could be less than 0.6 per student, but not less than 0.41 to meet the required 350 hours of instruction. Funding flows like other K-12 general education revenue streams.
- <sup>32</sup> Districts and charter schools are encouraged to partner with Head Start and other community-based child care programs. In the case of a partnership, the public school must have on file a Memorandum of Understanding (MOU) and a contract that specifies duties, responsibilities and financial agreements between partners.
- <sup>33</sup> VPK programs are required to use a measure of adult-child interaction as a tool to provide formative feedback. MDE has identified CLASS, the Danielson Framework, Marzano, and/or TPOT as appropriate tools for use in an early childhood classroom. CLASS is noted as the tool specifically designed for use in an early childhood classroom. TPOT is available only for use in classrooms that are implementing the Pyramid Model. This tool, due to its social/emotional teaching focus is sometimes used in combination with one of the other tools. For districts using the Marzano or Danielson Framework, they are urged to use exemplars that are age appropriate and matched to early childhood classrooms. Professionals administering the tools should have a background in early childhood education and be trained in the use of the chosen teacher-child interaction tool.
- <sup>34</sup> MDE recommends following the reliability and validity practices designed by the tool's publisher. In the case of no reoccurring reliability or validity training, districts are urged to form PLC's or work groups that focus on developing the capacity of each tool observer and refine the exemplars that are used to benchmark observations. This model of continuous improvement supports better use of the results of the teacher-child interaction tools for coaching and mentoring teachers in meaningful ways.

#### **MISSISSIPPI** - Mississippi Early Learning Collaborative (ELCs)

<sup>1</sup> The state had a position vacant for three months.

- <sup>2</sup> Staff received training in OWL, CLASS, coaching methods, assessments, developmentally appropriate practice and English Learner strategies.
- <sup>3</sup> The majority of the Early Learning Collaboratives (ELCs) are led by school districts, but some are led by nonprofit organizations. A few ELCs include multiple school districts. ELCs operate in 14 out of 82 counties in the state.
- <sup>4</sup> An additional 100 3-year-olds and 172 5-year-olds were served but state funding supports only 4-year-olds. The state's breakdown by program location includes these children. An additional five 3-year-olds and eight 5-year-olds received special education services.
- <sup>5</sup> The children that are enrolled at Head Start partner sites are considered to be dually enrolled. The total number of children who are dually enrolled in the ELC and Head Start, including 75 3-year-olds and 103 5-year-olds, is 1,110.
- <sup>6</sup> Most programs operate on a full-time status (6+ hours), but they are permitted to operate for as few as 4 hours per day. Programs included in the ELCs do have the option to operate for more than 6 hours per day; however, funding does not increase should they elect to do so. Programs included in the ELCs do have the option to operate for fewer than 6 hours per day, however; funding is decreased by half should they elect to do so.
- <sup>7</sup> Eligibility at some of the Collaborative partner sites is determined by individual child or family characteristics in addition to age. Some of the ELC partners are Head Start sites, which have an income requirement for eligibility. Eligibility is coordinated with Head Start agencies in local areas and shall not cause a reduction in the number of children served by Head Start.
- <sup>8</sup> All programs provide a minimum of one meal per day. Meals meet nutritional requirements identified in the USDA Child and Adult Care Food Program (CACFP) Guidelines.
- <sup>9</sup> The developmental screener used for the 2018-2019 school year was the Brigance III. This assessment was used at least twice on each enrolled child during the school year. Scores from use of the Brigance III showed growth across all sites. Children are required to be referred to services when needs are identified.
- <sup>10</sup> The state has a number of requirements for parent involvement: 1) Family Handbook: Each pre-K program develops and distributes a family handbook that addresses the program philosophy, goals and specific information unique to the program (e.g. curriculum, credentials, and assessments). 2) Family Communication: Teacher/ parent conferences are conducted at least three times during the pre-K year to inform parents or guardians of child's progress. The first parent conference at the beginning of the year consists of an information gathering session from the parent. Additional winter and spring conferences consist of a progress update to the parent. If documented attempts to meet with parents or other responsible persons fail, telephone conferences, emails, and phone calls. 3) Volunteer Participation: Parents, guardians, and community members are encouraged to participate in various activities such as developing learning games for home or classroom use, sharing information with the class about their work skills or profession, or sharing their talents through conducting music and/or art activities.
- <sup>11</sup> Principals shall ensure that pre-K teachers discuss child progress with kindergarten teachers throughout the year. At a minimum, each classroom serving 4-year-old children must develop a transition folder to follow each child to kindergarten. The folder must contain the following: (1) end-of-year Kindergarten Readiness Assessment Score/Summary Sheet; (2) end-of-year developmental screening results (if the classroom completes a spring or end-of-term screening); (3) end-of-year results from other assessments used in the classroom; (4) a school-issued final report card/skills checklist or a completed Developmental Checklist for 4-Year-Old Students; and (5) a child information sheet.
- <sup>12</sup> Ten percent of the funding can be used for transportation.
- <sup>13</sup> Standards also include Social Studies and the Arts.
- <sup>14</sup> All programs are provided with developmental checklists, which are aligned with the Early Learning Standards for use with individual children and inclusion in kindergarten transition folders.
- <sup>15</sup> In order to serve as a lead teacher in a Pre-K classroom, educators must possess a Pre-K/K teaching license; or a K-3/K-4 teaching license with either 12 hours of ECE college credit, or completion of an approved educational program; or a K-6 teaching license with either an N-1 supplemental endorsement, or completion of an approved educational program; or an ECE degree required to obtain a Pre-K/K, K-3, K-4, K-6 teaching license with either 12 hours of ECD college credit, or completion of an approved educational program; or an ECE degree with no teaching license but with Praxis Core AND Praxis II and Praxis 5024. Currently approved educational programs include either a CDA, National Board Pre-K Certification, National Director's Credential, Montessori Credential, or the MDE Boot Camp course. ELC teachers at sites that are not accredited by the MDE are not required to obtain a license, but must have a bachelor's degree in early childhood, complete at least 12 hours of early childhood college credit, or complete an approved early childhood program. Any regular education teacher certified in kindergarten can take the Praxis 5024 exam "Education of Young Children" to gain a Pre-K endorsement, but few teachers take this route. Many take advantage of the "MDE Specialized Training" that is equivalent to 12 early childhood course credit hours MDE offers for free every year.
- <sup>16</sup> Assistant teachers are required to have an Associate's degree in Early Childhood Education, Child Development, or an equivalent field; or an associate degree in any field and a Child Development Associate credential, a Montessori certification, or an equivalent certification.
- <sup>17</sup> Coaches visit teachers weekly on a maximum basis and monthly on a minimum basis. Coaches spend 20-25 hours weekly coaching. In addition, teachers receive weekly (at a minimum), on-line MyTeachstone coaching videos to review as part of professional development.
- <sup>18</sup> These are the amounts provided by the Collaboratives that completed this portion of our survey. This is not a complete picture of federal spending using to support the pre-K program.
- <sup>19</sup> The state provides \$2,150 per full-time 4-year-old enrolled. The ELC provides a 1:1 dollar for dollar or in-kind match to make the total investment for each child \$4,300.
- <sup>20</sup> The Mississippi State KRA is required along with Brigance Screen III. Some Collaboratives use the Star Early Learning Assessment as their progress monitoring tool.
- <sup>21</sup> Data from observation are entered into the MyTeachstone system for the purposes of scoring individual observations and reporting on data collected across programs.

### MISSOURI - Missouri Preschool Program (MPP)

- <sup>1</sup> Staff participate in curriculum and assessment trainings and project management. Professional learning opportunities are encouraged based on the needs of the individual staff.
- <sup>2</sup> Information regarding the state funded pre-K is reported to the Assistant Commissioner, Office of Quality Schools.
- <sup>3</sup> The state agency contracts out the coaching activities and training opportunities that include Desired Results Developmental Profile (DRDP) training and Conscious Discipline for pre-K staff. In addition to these training opportunities, each classroom is assessed by contractors using the Early Childhood Environmental Rating Scale.
- <sup>4</sup> Missouri Preschool Program (MPP) contracts are awarded through a competitive bid process, with the grants limited to five years. Therefore, the number of programs and children served changes every year.
- <sup>5</sup> Programs must provide 6.5 hours of educational activities appropriate to the developmental level of the child per day between the hours of 7:30 AM and 5:00 PM. Only governmental entities or public school districts (awarded funding prior to FY16) can provide a part-day program (minimum of 3 hours) to better serve those children participating in other district programs, such as Title 1 and/or early childhood special education.
- <sup>6</sup> Preschool programs are required to operate five days per week. However, public schools that implement a four-day school week for their K-12 grade levels can also implement a four-day schedule for the preschool program. The length of the preschool day is expected to mirror the length of the K-12 day.
- <sup>7</sup> Preschool programs must provide educational activities appropriate to the developmental level of the child 12 months a year. Only governmental entities or public school districts may provide preschool services for the school year, but no less.
- <sup>8</sup> Kindergarten-age eligible children may enroll in preschool at the local program's discretion or with documented disabilities.
- <sup>9</sup> Eligibility is determined by age, with all other eligibility requirements determined locally.
- <sup>10</sup> If a preschool program charges a fee for preschool, they must implement a sliding scale fee.
- <sup>11</sup> Part-day programs are required to provide one meal or one snack. School-day programs are required to provide one meal and two snacks or two meals and one snack.
- <sup>12</sup> All preschool programs are required to partner with their local Parents as Teachers (PAT) program which provides parent education and health and developmental screenings. In addition, PAT also provides referrals to services that may be beneficial to the family based on need/request.

- <sup>13</sup> State funded pre-K programs are required to develop and implement a plan that supports parent involvement. This plan may include opportunities for parents to be informed about their children's development and how the preschool program will communicate with parents on an ongoing basis. Parent involvement could include serving on the parent advisory committee, classroom volunteer, forming a preschool parent organization, etc.
- <sup>14</sup> State funded pre-K programs are required to develop and implement a plan that supports children and families as they transition between programs. These plans may include opportunities to share information between programs; informational packets for parents; kindergarten orientation days; meet the teacher nights; home visits by preschool and kindergarten teachers; visits to child care centers and Head Start programs by the kindergarten teachers, etc.
- <sup>15</sup> The time for physical activity are addressed through state licensing requirements and the ECERS. One hour of outdoor time is required for children in full day attendance.
- <sup>16</sup> Missouri Early Learning Goals cover children from infants through kindergarten entry. New K-12 standards were approved in April 2016.
- <sup>17</sup> The state is in the process of revising the Early Learning Standards to include birth to pre-K. Once this is complete, anticipated in December 2019, additional training and supports will be provided.
- <sup>18</sup> Lead teachers must have Early Childhood Teacher Certification, Early Childhood Special Education Teacher Certification, or a four-year college degree in CD.
- <sup>19</sup> Assistant teachers must have a CDA, two-year Associate Degree in Child Care/Education or 60 college hours with a minimum of three college credit hours in early childhood, CD, or child/family related courses and experiences working in a program with young children and their families.
- <sup>20</sup> Certificated teachers have state certification requirements for individualized PD plans.
- <sup>21</sup> Programs in their 3rd year of funding were eligible for \$4,000 per child for a school year program and \$4,500 per child for a 12-month program; Programs in their 4th year of funding were eligible for \$3,950 per child for a school year program and \$4,450 per child for a 12-month program; and Programs in their 3rd year of funding were eligible for \$3,900 per child for a school year program and \$4,400 per child for a 12-month program; and Programs in their 3rd year of funding were eligible for \$3,900 per child for a school year program and \$4,400 per child for a 12-month program.
- <sup>22</sup> All classrooms are required to be accredited through NAEYC or Missouri Accreditation.
- <sup>23</sup> Consultant visits are required: first year programs (site visit); second year programs (10% are monitored); third year programs (100% are reviewed through the accreditation process); fourth/fifth year programs (monitoring based on ECERS-3 and consultant reports).

### **MISSOURI** - Pre-K Foundation Formula

- <sup>1</sup> Staff report to the Deputy Commissioner of Financial & Administrative Services.
- <sup>2</sup> The child must qualify for the USDA Free or Reduced Price lunch through the Missouri Department of Elementary and Secondary Education or be on the Direct Cert List (DSS/TANF) with the Missouri Department of Social Services.
- <sup>3</sup> Transportation is allowed, but is not required and is not common.
- <sup>4</sup> Missouri Early Learning Goals cover children from infant through kindergarten entry. New K-12 standards were approved in April 2016.
- <sup>5</sup> The state is in the process of revising the Early Learning Standards to include birth to pre-K. Once this is complete, anticipated in December, training will be provided. Additional supports will be put in place once the standards are completed.
- <sup>6</sup> A lead teacher in the Pre-K Foundation Formula classroom must have a teaching certificate in early childhood education or early childhood special education.
- <sup>7</sup> A teacher assistant or paraprofessional in the Pre-K Foundation Formula classroom must hold a child development associate's degree, associate's degree in early childhood, or sixty college hours with a minimum of three college credit hours in early childhood, child development, or child/family related courses and experience working in a program with young children and their families.
- <sup>8</sup> Certified Lead Teachers in Public and Accredited Nonpublic Schools: Total of 30 clock hours of professional development during years 1-4. For years 5 and on, 15 clock hours of professional development annually until exempt (exempt by meeting 2 of following 3: Master's degree, 10 years teaching experience, National Board certification). Experience as an assistant teacher does not count toward certification requirements. Approval of professional development is done by employing school district.
- <sup>9</sup> Certified Lead Teachers in Public and Accredited Nonpublic Schools: Individualized professional development plan is required during years 1-4 in order to upgrade to Career level certificate.
- <sup>10</sup> Certified Lead Teachers in Public and Accredited Nonpublic Schools: Mentoring is required for new teachers during years 1 and 2 in order to upgrade to Career level certificate.
- <sup>11</sup> Other represents Educational Specialist Degree (7 teachers, 1.12%); Paraprofessional that passed the ParaPro Assessment or passed the Paraprofessional Test (1 teacher, 0.16%); 60 College Hours (8 teachers, 1.28%); 5 Years Experience (1 teacher, 0.16%); and None (6 teachers, 0.96%).
- <sup>12</sup> \$14,007,603 was paid for pre-k state aid through the foundation formula in 2018-2019.

#### **MONTANA** - Montana STARS Preschool Pilot Program

- <sup>1</sup> Staff who work on the fiscal, data, and other aspects of program implementation are not required to have a background in ECE.
- <sup>2</sup> Full time STARS Preschool staff take some continuing education training on assessment.
- <sup>3</sup> Montana's state preschool program was a two-year pilot program. Each year of the program, data was collected from all of the required assessment and screener tools. The data were used to show progress, and additional questions were asked to evaluate processes so implementation could be evaluated as well as improved. Each year, all participating program staff and parents also completed surveys about efficiency and effectiveness, and this information was compiled and put into an evaluation document at the end of each year.
- <sup>4</sup> Enrollment by age is off by one child whose birth date was not supplied. Children under 4 were permitted under special circumstances specific to student and/or community needs. Three-year-olds could not displace age-eligible children.
- <sup>5</sup> Montana funds two classrooms entirely with state funds and the classrooms are located in Head Start grantees' buildings in two cities within one county.
- <sup>6</sup> Students were not dually enrolled even if they were in a Head Start program.
- <sup>7</sup> Programs are required to operate a minimum of 5.5 hours per day or 28 hours per week and operate in coordination with the local school calendar.
- <sup>8</sup> School districts may enroll children younger than 5 years old in kindergarten programs by special permission of the school board.
- <sup>9</sup> STARS Preschool Pilot programs were encouraged to enroll a minimum of 25% high needs students including, but not limited to: children who are low income; children receiving services from IDEA Part B or Part C; children who are engaged in mental health services and supports; children who are enrolled Tribal Members; and children who are homeless or at risk of becoming homeless.
- <sup>10</sup> The STARS Preschool Pilot program has a mixed-delivery model for 4-year-olds and 5-year-olds repeating their 4-year-old year. There are family, group and center childcare providers as well as Head Starts and LEA's. All private providers have additional limitations based on the number of children they are licensed to serve. Programs may request a waiver to serve up to 20 students in one classroom.
- <sup>11</sup> The STARS Preschool Pilot program doesn't address meal requirements, but all programs report providing both snack and lunch.
- <sup>12</sup> Programs must offer screenings or, at a minimum, connect parents and children through referral for screenings and support. A program may offer screenings, or refer children to be screened elsewhere. There is not currently a requirement for programs to act upon the results of the screening through referral.
- <sup>13</sup> Programs are required to select an evidence-based curriculum and, while a list was not provided, programs did receive guidance on what was acceptable. All programs were offered on-site support for curriculum implementation through coaching.
- <sup>14</sup> Teachers employed by public schools are required to have a BA and a P-3 endorsement. Teachers employed by nonpublic schools are required to have a BA and 20 credits in ECE.

- <sup>15</sup> Assistant teachers must have two years of study in higher education, or an AA, in a related field. Programs with teacher assistants who have specific ECE knowledge and experience are prioritized when programs are being evaluated for funding.
- <sup>16</sup> This number represents one point in time for the 2018-2019 school year.
- <sup>17</sup> When applicants applied to be part of the pilot program, they submitted budgets. The maximum dollar amount permitted was \$150,000 per classroom.
- <sup>18</sup> Programs were required to have a 10% match, either in-kind or cash.

#### NEBRASKA - Nebraska Early Childhood Education Program

- Professional learning opportunities include: SCASS, Reflective Practice, and the Environment Rating Scales national conference
- <sup>2</sup> Program evaluations are conducted by contracted observers; however, the feedback and monitoring based on these evaluations are done by state agency employees.
- <sup>3</sup> Early childhood programs are spread throughout the state in urban and rural areas. The school districts without preschool classrooms have very few students and cover a large geographic area.
- <sup>4</sup> Some school districts begin a program, or add capacity, with the help of competitive grants. Other school districts may start a program without grant funding and may receive state aid funding for their 4-year-olds after three years of program approval.
- <sup>5</sup> Programs not receiving grant funds or not qualified to receive State Aid must operate a minimum of 12 hours per week during the school year. Schools are encouraged to partner with Head Start and community providers, but there is no formal agreement at the state level. Programs must operate at least 12 hours per week. Additionally, if districts receive State Aid (TEEOSA) or an early childhood grant, the program must operate at least 450 hours per year.
- <sup>6</sup> Students who are age eligible for kindergarten should not be enrolled in the state funded preschool program unless the IEP team determines that accommodations cannot be met in kindergarten. Students who turn 6 by January 1 of the school year must be enrolled in kindergarten, based on the mandatory attendance law.
- <sup>7</sup> Eligibility may be determined by low income, disability or developmental delay, low parent education, non-English speaking family, teen parent, or low birth weight. Although all prekindergarten age-eligible children may be served in a school district early childhood program, funds are targeted to children with at least one risk factor. Some districts enroll all age-eligible children, while others may use locally determined risk factors in addition to those specified by the state.
- 8 If charging fees, districts must utilize a sliding fee scale, but may set the scale at whatever level they choose to fit with their community. Children who are receiving services through Head Start or IDEA pay nothing.
- <sup>9</sup> A meal and/or snack meeting USDA requirements must be served each session.
- <sup>10</sup> Each program is required to provide a family development and support component which includes written information for families about the program's philosophy, policies, and procedures; an orientation to the program for children and families; at least 2 home visits per year; specified opportunities for program staff to dialogue with families through such activities as parent conference, participation on advisory committees, needs assessments, participation as classroom volunteers, and flexible scheduling of meetings and events; services based on the family's needs and interests that include but are not limited to components that will enhance parent skills and the family's ability to access community resources.
- <sup>11</sup> Districts are required to link the pre-K to the district's kindergarten/primary program through a written transition plan insuring continuity, identification, and implementation of processes necessary to facilitate the transition of children.
- <sup>12</sup> Additional indicators are assessed in the child's assessment if child is a DLL. If a majority of the children in the classroom are DLL, at least one staff member must speak the language of the majority.
- <sup>13</sup> Outdoor and gross motor time is included as part of the required instruction time.
- <sup>14</sup> All school districts and ESUs are required to use a common child assessment to document child development and attainment of skills.
- <sup>15</sup> If teachers have endorsements other than those listed, they must take college coursework and make annual progress until they obtain an early childhood endorsement. Regardless of where the classroom is housed, it is considered a public school program.
- <sup>16</sup> Assistant teachers are required to have 6 college credit hours in early childhood or an approved equivalency by the end of the first year of employment and 12 college credit hours in early childhood or an approved equivalency by the end of the second year of employment. A CDA is considered an equivalency for the entire 12 college credit hours.
- <sup>17</sup> At least one staff member per class who has received pediatric first aid and CPR training is required to be on duty at all times.
- <sup>18</sup> Classroom embedded support is not required but is available for school district classrooms that participate in the state QRIS. Teachers in schools that are implementing the Pyramid Model program-wide must receive coaching.
- <sup>19</sup> 10 teachers are working towards the requirement as outlined in an agreement with a Head Start delegate.
- <sup>20</sup> School district personnel contracts are subject to collective bargaining agreements that cover both K-12 and Pre-K teachers. All collective bargaining agreements are locally determined. Early Childhood programs are operated by school districts but may be collaboratively operated with a community based provider or Head Start program. The NDE has no authority to require parity in private organization salary scales.
- <sup>21</sup> Required Local sources include match for the State Special Education Below Age Five Flex spending and the Early Childhood State grant.
- <sup>22</sup> General Funds are used for the state grant programs (i.e., 3-5 Grant and Below Age Five Flex Spending). 4-year-olds are included in the state-aid formula for districts along with several other factors, and are only available to districts who are non-equalized.
- <sup>23</sup> Local sources include local district funds, parent fees, community agencies and resources, and other sources. Funding for the program includes an allocation for the grant program, as well as funding in the state aid formula. In the third year of approval by the NDE, the count of 4-year-olds is put into the formula along with other data. Equalization aid is then calculated for the next year.
- <sup>24</sup> In addition to low performing classrooms and new classrooms/teachers, any district that receives grant funding for their 3-5 prekindergarten program or a grant for the Pyramid project, a percentage of other classrooms also received an observation each year. All classroom observations that did not meet the designated quality score received a second observation to continue to work towards improvement with the goal to meet the designated quality score. Observations continue biannually until the score is met.
- <sup>25</sup> All districts submit an annual program report. Visits are scheduled based on the responses. Districts that receive grant funding to support their prekindergarten program receive on-site visits at least annually.

#### NEVADA – Ready! State Pre-K

- <sup>1</sup> Four FTEs were hired with the federal PDG: one grant manager, one program person, one PD person, and one data person.
- <sup>2</sup> Three vacant FTE positions were filled during 2018-19 program year, two remained unfilled until 2019-20. The team is not fully staffed with five FTEs.
- <sup>3</sup> All staff are members of NAECS-SDE. There are no required professional learning opportunities for state staff related to ECE.
- <sup>4</sup> QRIS is contracted out of NDE to another agency and funded by CCDF. Currently, there are no funds for program evaluation.
- <sup>5</sup> State Pre-K grantees include 10 school districts and 1 community-based organization. Eleven districts/community organizations received State Pre-K funding this biennium that meet state pre-K guidelines; additional districts offer other pre-K programs funded through Title I, Zoom DLL, Victory, and/or PDG funding.
- <sup>6</sup> As of 2019-2020, state pre-K will not be awarded through competitive grants but rather through a funding formula to existing districts/programs.
- <sup>7</sup> A total of 2,139 children were served in classrooms that braided state pre-K and PDG funding. An additional 1,380 children were served in PDG only funded classrooms.
- <sup>8</sup> For 2019-2020, the state legislature increased state pre-K funding from \$3.3M to \$19.7M to help sustain the existing State/PDG seats. This will fund 3,071 seats for the 2019-2020 school year.

- <sup>9</sup> In 2018-2019, 400 4-year-olds in state pre-K and/or PDG had an IEP.
- <sup>10</sup> Enrollment by program location reflects all PDG-funded children including those outside of state pre-K.
- <sup>11</sup> All state pre-K programs are required to operate a minimum of 25 hours per week.
- <sup>12</sup> The majority of programs are 5 days per week; but some rural programs follow a 4 day per week schedule for their whole district.
- <sup>13</sup> Most pre-K programs follow the school year.
- <sup>14</sup> Districts/programs only receive PDG funding for 4-year-olds, so if 3-year-olds are served, programs must use other funding sources.
- <sup>15</sup> Children must be from families at or below 200% FPL and districts or programs determine other eligibility based on highest need (i.e., low income, DLLs, homeless, etc.).
- <sup>16</sup> State pre-K funds are awarded through competitive grants with those districts or programs serving the highest number of children in families at or below 200% of FPL receiving priority. Programs receive additional PDG funds for every child that meets the 200% FPL guideline.
- <sup>17</sup> Re-determination is not included in state policy, but is permitted at the discretion of districts if claims of irregular attendance are verified or if claims that a family moves outside of the district are substantiated and it is determined appropriate to fill the space with another child on the waiting list.
- <sup>18</sup> Programs are required to follow NAEYC guidelines.
- <sup>19</sup> Full-day programs, as supported by the PDG grant, must provide meals (i.e. all provide lunch and some provide breakfast as well).
- <sup>20</sup> Screenings are encouraged, and are locally determined. All programs are required to conduct the Brigance Screen III.
- <sup>21</sup> Districts/Programs are required to follow protocol for Child Find.
- <sup>22</sup> Through PDG, districts/programs are required to offer comprehensive services.
- <sup>23</sup> All state pre-K programs must report on required family engagement indicators, as reported on Harvard family/school relationship survey and use related data to create a family engagement plan. The target for programs are that they will make progress in 3 out of 6 domains of the Harvard family/school relationship indicators from beginning to end of the program as measured by the NDE family engagement surveys and that 75% of families will participate in the pre- and post-family engagement survey.
- <sup>24</sup> Districts receive additional funding to support DLLs that can be used for prekindergarten services (i.e. Zoom funding).
- <sup>25</sup> The state is in the process of creating birth-3rd grade standards as a more comprehensive document. The state also recently adopted SEL standards for K-12.
- <sup>26</sup> As a requirement of PDG, all programs were required to select at least one comprehensive child assessment to work towards implementation. The majority of the districts chose either TS GOLD or Brigance IED.
- <sup>27</sup> The current CEU approval system by NDE is being eliminated, and CEUs will be approved at the district level.
- <sup>28</sup> All teachers have a minimum of a bachelor's with ECE endorsement, it is unknown if any of these teachers have a master's degree.
- <sup>29</sup> Zoom DLL funding that also supports Pre-K that may or may not be braided with state pre-K totaled \$8,748,734 in 2018-2019.
- <sup>30</sup> For 2019-2020, Nevada is moving towards a per child reimbursement rate for state pre-K. Currently, the per child rate is different for each district/program pending numbers served and other funds utilized.
- <sup>31</sup> Additional assessment grants were awarded to 11 school districts/programs to implement a comprehensive assessment of their choosing: five selected Brigance IED; five used TS GOLD; and one selected Curiosity Corner.
- <sup>32</sup> All State Pre-K classrooms receive PDG funds and are required to participate in QRIS. Classrooms are randomly selected by school site that may be observed in a given year. This includes all classrooms at that site regardless of funding stream.
- <sup>33</sup> Half of classrooms were observed using the ERS and half were observed using the CLASS to determine their QRIS rating.

#### **NEW JERSEY** - New Jersey Former Abbott Preschool Program

- <sup>1</sup> Primary oversight for the preschool education program is through the state Department of Education's (DOE) Division of Early Childhood Education. The State Head Start Collaboration Office serves as a liaison between Head Start agencies and all other listed Departments. The Department of Children and Families (DCF) oversees the licensing of private preschool providers. The Department of Human Services (DHS) has oversight of the wrap-around program.
- <sup>2</sup> The four vacant FTEs include one Fiscal, one Director, and four Program Specialists. These FTEs were not included in the previously reported FTEs.
- <sup>3</sup> Training is provided in ECERS-3, TPOT, and the Pyramid Model.
- <sup>4</sup> Outside consultants are contracted to provide training for district staff in the Pyramid Model, to provide coaching for district master teachers and Preschool Intervention and Referral Team members (PIRT), and to conduct classroom quality observations.
- <sup>5</sup> Thirty-one districts are required to offer the program due to a state Supreme Court decision. Another four districts are required to offer the program after applying to expand their existing program, beginning in the 2008-2009 school year. The remaining districts included in this count represent districts that have been funded to expand their preschool programs to meet Abbott standards. Full-day slots in these districts are counted within the Abbott program. Any remaining half-day children in these districts are counted in the ECPA or ELLI programs.
- <sup>6</sup> In future school years, the districts that received PDG will be funded in a manner similar to those in the Abbott program.
- <sup>7</sup> The DOE funds the program for the school calendar year and day. All programs must operate for at least six hours per day. Some programs offer extended-day programs with an additional four hours of wraparound care for income-eligible children. The wraparound program is funded through DHS. Some districts have also used surplus or Title 1 funds to provide summer programs.
- <sup>8</sup> Only district residents are eligible for the program. Children who move outside of the district would no longer be eligible to attend the program. Districts continually monitor to ensure children are still district residents and are therefore still eligible for the program.
- <sup>9</sup> One certified teacher and one assistant for every 15 students are required in Abbott classrooms.
- <sup>10</sup> Nonpublic providers are required by licensing regulations to ensure that all children receive an annual physical exam.
- <sup>11</sup> Programs are required to employ a Community Parent Involvement Specialist (CPIS) to connect families with services such as mental health services and insurance. In addition, contracted private providers are required to employ Family Workers for this same purpose.
- <sup>12</sup> The district board of education must ensure that a coordinated system of social services is provided to families. Services must be provided by a combination of social worker(s), family worker(s), family worker(s), and CPIS. Districts are funded for one social worker for every 250-300 children, and a four-person PIRT team for every 750 children. Private providers are funded for one family worker for every 45 children. Districts are also required to establish an Early Childhood Advisory Council with parent representation.
- <sup>13</sup> The district board of education must include transition initiatives from program entry to kindergarten through grade three in its NJDOE-approved three-year Preschool Program Plan describing: The process for collaborating with other P-3 administrators in the school district; Methods for communicating information about the programs and about individual children to their new kindergarten and elementary teachers, including the results of comprehensive performance-based assessments; and the process for providing information to parents about the kindergarten program and the P-3 transition plan.
- <sup>14</sup> Districts must use a curriculum with systematic supports for language acquisition for all children, including approaches for helping ELLs acquire English while maintaining their home language within their regularly assigned preschool classroom. Districts must also adhere to the Preschool Program Implementation Guidelines, which provide specific strategies for supporting ELLs in the preschool classroom.
- <sup>15</sup> The New Jersey 2019 Preschool Classroom Teaching Guidelines recommend 30 minutes of gross motor time per day.
- <sup>16</sup> Districts must use the child assessments associated with their chosen curriculum model, which is aligned to the ELDS.
- <sup>17</sup> Nursery school (P-K) is no longer granted, but is still recognized for current holders. Teachers with a Standard Elementary School Endorsement (K-8 or K-5) may teach

preschool if they have an equivalent of two academic years of full-time experience teaching 3- and 4-year-olds or demonstrate content knowledge in line with districtestablished documentation requirements. Additionally, teachers with the following certifications may apply for preschool licensure, take the Praxis exam, and begin the process of obtaining a P-3 certificate: out-of-state certificate that includes preschool, Teacher of the Blind or Partially Sighted, Teacher of the Deaf or Hard of Hearing, Teacher of the Handicapped certificate, or Teacher of Students with Disabilities certificate.

- <sup>18</sup> In districts or schools supported by Title I funding, assistant teachers are required to meet the education/degree requirements specified for Title I.
- <sup>19</sup> Requiring individualized PD plans for assistant teachers is a district decision. Some districts have begun contracting with external entities for the assistant teacher position and may not require the outside entity to provide a PD plan.
- <sup>20</sup> Master teachers/coaches are provided at a ratio of one coach for 20 classrooms
- <sup>21</sup> The State's entire federal PDG funding is attributed to children served in districts captured within the Abbott program, however some of these children may actually be served in the ECPA and ELLI programs. The exact breakdown is not available.
- <sup>22</sup> Districts receive a per pupil amount for each projected child depending on where the child is being served (district, Head Start, or private provider setting). The base amounts for each of these settings is adjusted by county to account for geographical cost differences. For the original 31 Abbott districts, if the resulting state preschool aid amount provides less for the district than it received in the 2008-2009 school year, the district's aid reverts back to what it was in the 2008-09 school year.
- <sup>23</sup> Public schools can contract with faith based centers as long as the program and facility are non-secular.
- <sup>24</sup> Districts can choose between Danielson and Marzano for their teacher evaluations.
- <sup>25</sup> The Self-Assessment and Validation System (SAVS) is administered locally and submitted to the state. Annually, a subset of district assessments is directly validated by the state. District assessments are validated at least once every three years. The results of the SAVS are used as the basis for program planning and incorporated into the district's annual Preschool Program Plan.

#### NEW JERSEY - New Jersey Former Non-Abbott Early Childhood Program Aid (ECPA)

- <sup>1</sup> Primary oversight for the preschool education program is through the state Department of Education's (DOE) Division of Early Childhood Education. The State Head Start Collaboration Office serves as a liaison between Head Start agencies and all other listed Departments. The Department of Children and Families (DCF) oversees the licensing of private preschool providers. The Department of Human Services (DHS) has oversight of the wrap-around program.
- <sup>2</sup> The four vacant FTEs include one Fiscal, one Director, four Program Specialists. These FTEs were not included in the previously reported FTEs.
- <sup>3</sup> Training is provided in ECERS-3, TPOT, and the Pyramid Model.
- <sup>4</sup> Outside consultants are contracted to provide training for districts staff in the Pyramid Model, to provide coaching for district master teachers and Preschool Intervention and Referral Team members (PIRT), and to conduct classroom quality observations.
- <sup>5</sup> Some districts in this count are currently being funded to expand and enhance their programs to meet Abbott standards. Children in classrooms meeting Abbott standards are counted in the Abbott survey; children in classrooms not yet meeting Abbott standards are counted in this survey. As a result, enrollment numbers are unduplicated, but district numbers are not.
- <sup>6</sup> Required for specific districts where, in the late 1990's, between 20% and 40% of children were eligible for free or reduced-price lunch.
- <sup>7</sup> In future school years, the districts that received PDG will be funded in a manner similar to those in the Abbott program.
- <sup>8</sup> Districts may operate either a part-day (2.5 hours per day) or school-day (6 hours per day) program. DHS funding may be used to extend beyond a full-day for incomeeligible children, but the number of students is unknown. The DOE funds the program for the school year. If the district or provider runs a wrap-around program through DHS, the program would then extend services for the full calendar year.
- <sup>9</sup> All age-eligible children in districts offering the program may enroll.
- <sup>10</sup> Only district residents are eligible for the program. Children who move outside of the district would no longer be eligible to attend the program. Districts continually monitor to ensure children are still district residents and are therefore still eligible for the program.
- <sup>11</sup> Breakfast, lunch, and snack are required for at-risk students in school- and extended-day programs. For children in half-day programs, a "meal" (which can be breakfast, lunch or snack) is required for every 2.5 hours the children are present. Although not specified in the Early Childhood Administrative Code, meals provided in school programs must meet USDA guidelines.
- <sup>12</sup> Nonpublic providers are required by licensing regulations to ensure that all children receive an annual physical exam.
- <sup>13</sup> The district board of education must ensure that a coordinated system of social services is provided to families. Districts are also required to establish an Early Childhood Advisory Council with parent representation.
- <sup>14</sup> The district board of education must include transition initiatives from program entry to kindergarten through grade three in its NJDOE-approved one-year Preschool Program Plan describing: The process for collaborating with other P-3 administrators in the school district; Methods for communicating information about the programs and about individual children to their new kindergarten and elementary teachers, including the results of comprehensive performance-based assessments; and the process for providing information to parents about the kindergarten program and the P-3 transition plan.
- <sup>15</sup> Districts must use a curriculum with systematic supports for language acquisition for all children, including approaches for helping ELLs acquire English while maintaining their home language within their regularly assigned preschool classroom. Districts must also adhere to the Preschool Program Implementation Guidelines, which provide specific strategies for supporting ELLs in the preschool classroom.
- <sup>16</sup> The New Jersey 2019 Preschool Classroom Teaching Guidelines recommend 30 minutes of gross motor time per day.
- <sup>17</sup> Nursery school (P-K) is no longer granted, but is still recognized for current holders. Teachers with a Standard Elementary School Endorsement (preschool through grade eight) may teach preschool if they have an equivalent of two academic years of full-time experience teaching 3- and 4-year-olds or demonstrate content knowledge in line with district-established documentation requirements. Additionally, teachers with the following certifications may apply for preschool licensure, take the Praxis exam, and begin the process of obtaining a P-3 certificate. K-5 certificate, out-of-state certificate that includes preschool, Teacher of the Blind or Partially Sighted, Teacher of the Deaf or Hard of Hearing, Teacher of the Handicapped certificate, or Teacher of Students with Disabilities certificate.
- <sup>18</sup> In districts or schools supported by Title I funding, assistant teachers are required to meet the education/degree requirements specified for Title I.
- <sup>19</sup> Requiring individualized PD plans for assistant teachers is a district decision. Some districts have begun contracting with external entities for the assistant teacher position and may not require the outside entity to provide a PD plan.
- <sup>20</sup> The State's entire federal PDG funding is attributed to children served in districts captured within the Abbott program, however some of these children may actually be served in the ECPA and ELLI programs. The exact breakdown is not available.
- <sup>21</sup> All state aid is technically run from the state aid formula. However, ECPA districts were funded in a manner similar to prior years, which was not according to the funding formula. Districts may, but are not required to, contribute local funding to the operation of the program.
- <sup>22</sup> Funding for ECPA districts is determined by calculating an enrollment growth rate based on prior year enrollment figures, multiplied by the prior year enrollment. This enrollment estimate is then multiplied by the district's prior year per pupil rate with a cost of living increase.
- <sup>23</sup> School districts are permitted to contract with Head Start, private agencies, and faith-based centers (without religious content), but very few do so.
- <sup>24</sup> Districts can choose between Danielson and Marzano for their teacher evaluations. TPOT and ECERS are recommended but not required in ECPA districts.
- <sup>25</sup> Districts that are receiving funding to expand and enhance their program to meet Abbott standards must either participate in the state QRIS, or the Self-Assessment and Validation System (SAVS), which is administered locally and submitted to the state. Annually, a subset of district assessments is directly validated by the state. District assessments are validated at least once every three years. The results of the SAVS are used as the basis for program planning and incorporated into the district's annual Preschool Program Plan.

#### NEW JERSEY - New Jersey Former Early Launch to Learning Initiative (ELLI)

- <sup>1</sup> Primary oversight for the preschool education program is through the state Department of Education's (DOE) Division of Early Childhood Education. The State Head Start Collaboration Office serves as a liaison between Head Start agencies and all other listed Departments. The Department of Children and Families (DCF) oversees the licensing of private preschool providers. The Department of Human Services (DHS) has oversight of the wrap-around program.
- <sup>2</sup> The four vacant FTEs include one Fiscal, one Director, four Program Specialists. These FTEs were not included in the previously reported FTEs.
- <sup>3</sup> Training is provided in ECERS-3, TPOT, and the Pyramid Model.
- <sup>4</sup> Outside consultants are contracted to provide training for districts staff in the Pyramid Model, to provide coaching for district master teachers and Preschool Intervention and Referral Team members (PIRT), and to conduct classroom quality observations.
- <sup>5</sup> Some districts in this count are currently being funded to expand and enhance their programs to meet Abbott standards. Children in classrooms meeting Abbott standards are counted in the Abbott survey; children in classrooms not yet meeting Abbott standards are counted in this survey. As a result, enrollment numbers are unduplicated, but district numbers are not.
- <sup>6</sup> The ELLI program is targeted to low-income four-year-olds, but school districts are required to use other funding or charge tuition to serve three-year-olds or four-year-old children who are not income-eligible.
- <sup>7</sup> In future school years, the districts that received PDG will be funded in a manner similar to those in the Abbott program.
- <sup>8</sup> ELLI districts are allowed to contract with Head Start and private providers for services, but none did for this school year.
- <sup>9</sup> Some programs are part-day (at least 2.5 hours/day), some programs are school-day (at least six hours/day), and some programs offer a combination of both. Some programs participate in DHS wraparound programs for before- and after-care. If the district or provider runs a wrap-around program through DHS, the program would then extend services for the full calendar year.
- <sup>10</sup> Children are required to qualify for free and reduced-price lunch (185% FPL) and be a resident of the district. However, districts may make a case for establishing eligibility based on extenuating circumstances when submitting its annual Preschool Program Plan.
- <sup>11</sup> Only district residents are eligible for the program. Children who move outside of the district would no longer be eligible to attend the program. Districts continually monitor to ensure children are still district residents and are therefore still eligible for the program.
- <sup>12</sup> For half-day programs, only snack is provided. For a full-day program, breakfast and lunch may be provided.
- <sup>13</sup> Nonpublic providers are required by licensing regulations to ensure that all children receive an annual physical exam.
- <sup>14</sup> The district board of education must ensure that a coordinated system of social services is provided to families. Districts are also required to establish an Early Childhood Advisory Council with parent representation.
- <sup>15</sup> The district board of education must include transition initiatives from program entry to kindergarten through grade three in its NJDOE-approved one-year Preschool Program Plan describing: The process for collaborating with other P-3 administrators in the school district; Methods for communicating information about the programs and about individual children to their new kindergarten and elementary teachers, including the results of comprehensive performance-based assessments; and the process for providing information to parents about the kindergarten program and the P-3 transition plan.
- <sup>16</sup> Districts must use a curriculum with systematic supports for language acquisition for all children, including approaches for helping ELLs acquire English while maintaining their home language within their regularly assigned preschool classroom. Districts must also adhere to the Preschool Program Implementation Guidelines, which provide specific strategies for supporting ELLs in the preschool classroom.
- <sup>17</sup> The New Jersey 2019 Preschool Classroom Teaching Guidelines recommend 30 minutes of gross motor time per day.
- <sup>18</sup> Nursery school (P-K) is no longer granted, but is still recognized for current holders. Teachers with a Standard Elementary School Endorsement (preschool through grade eight) may teach preschool if they have an equivalent of two academic years of full-time experience teaching 3- and 4-year-olds or demonstrate content knowledge in line with district-established documentation requirements. Additionally, teachers with the following certifications may apply for preschool licensure, take the Praxis exam, and begin the process of obtaining a P-3 certificate. K-5 certificate, out-of-state certificate that includes preschool, Teacher of the Blind or Partially Sighted, Teacher of the Deaf or Hard of Hearing, Teacher of the Handicapped certificate, or Teacher of Students with Disabilities certificate.
- <sup>19</sup> In districts or schools supported by Title I funding, assistant teachers are required to meet the education/degree requirements specified for Title I.
- <sup>20</sup> Requiring individualized PD plans for assistant teachers is a district decision. Some districts have begun contracting with external entities for the assistant teacher position and may not require the outside entity to provide a PD plan.
- <sup>21</sup> The State's entire federal PDG funding is attributed to children served in districts captured within the Abbott program, however some of these children may actually be served in the ECPA and ELLI programs. The exact breakdown is not available.
- <sup>22</sup> Some districts may use local funding to supplement state funding, but amounts are unknown. All state funding is technically run from the state aid formula. However, for the 2018-2019 school year, the former ELLI districts were funded in a manner similar to prior years, which was not according to the funding formula. Districts must use local funds or charge tuition to serve regular income/general education students and must also use special education funding to serve children with IEPs.
- <sup>23</sup> ELLI funding was initially provided at a rate of \$3,300 per child for half-day slots and \$6,600 for full-day slots. However, each district's total ELLI funding has been frozen for many years, regardless of enrollment.
- <sup>24</sup> School districts are permitted to contract with Head Start, private agencies, and faith-based centers (without religious content), but very few do so.
- <sup>25</sup> Districts can choose between Danielson and Marzano for their teacher evaluations. TPOT and ECERS are recommended but not required in ELLI districts.
- <sup>26</sup> Districts that are receiving funding to expand and enhance their program to meet Abbott standards must either participate in the state QRIS, or the Self-Assessment and Validation System (SAVS), which is administered locally and submitted to the state. Annually, a subset of district assessments is directly validated by the state. District assessments are validated at least once every three years. The results of the SAVS are used as the basis for program planning and incorporated into the district's annual Preschool Program Plan.

#### NEW MEXICO - New Mexico PreK (4s) NM Early PreK (3s)

- <sup>1</sup> Training topics include: Social-Emotional, Curricula, Authentic Observation, Practice Based Coaching, Early Literacy, Fiscal, Strategies for working with Multi-Lingual children, and ECERS 3.
- <sup>2</sup> Through NM's CQI (Continuous Quality Improvement Process). Data are gathered with ECERS, TPOT (Teaching Pyramid Observation Tool), and Child Outcomes Data and Program Monitoring Reports.
- <sup>3</sup> The Children, Youth and Families Department (CYFD) funds NM Pre-K classrooms at Head Start sites. New Mexico Public Education Department (PED) does have a School District who have children enrolled in part-day State funded preschool and part-day Head Start.
- <sup>4</sup> NM's current ECIDS system (Early Childhood Integrated Data System) does not collect Head Start data but plans are underway for future data collection. Public school data system reports 10 children are dually enrolled in Pre-K and Head Start: half-day Pre-K, half-day Head Start.
- <sup>5</sup> New Mexico funds two program schedules: half-day which is 450 total classroom hours; and NM Extended-day which is 900 total classroom hours. Half-day programs must operate at least 2.5 hours per day; and NM Extended-day programs must operate at least 5 hours per day.
- <sup>6</sup> Only programs funded by CYFD are allowed to serve 3-year-olds and Mixed-Age (3s and 4s).
- <sup>7</sup> Funding priority is given to age-eligible children who live in the attendance zone of a Title 1 school.
- <sup>8</sup> Class sizes and staff to child ratios may be smaller in classrooms with children with IEPs, for example, one adult to four children.
- <sup>°</sup> One meal is required for half-day programs; two meals are required for NM Extended-day Pre-K and Early Pre-K programs.
- <sup>10</sup> All screenings must be completed by the third month of attendance. The components of a full physical exam are determined by the child's physician.

- <sup>11</sup> Programs are required to offer 90 hours of Family Engagement activities throughout the year. The following are required components: three Family/Teacher Conferences, one Home Visit, and at least four Family Activities including a Transition Meeting. Additional topics are locally determined.
- <sup>12</sup> Nurses who provide health services for children are available in public school settings only.
- <sup>13</sup> Programs are required to have a Transition plan to Kindergarten, however activities are determined locally. Public Schools are required to schedule Kindergarten site visits with families.
- <sup>14</sup> Screening and assessments are done in the child's home language. Programs must make every effort to ensure at least one adult educator in the classroom speaks the child's home language. In addition, guidance for serving DLLs is included in the state's QRIS and in the NM Early Learning Guidelines. One of the essential elements of the QRIS is Culture and Language, Including the Support of Dual Language Learners.
- <sup>15</sup> CYFD: The New Mexico Comprehensive Training and Consultation System provides monthly classroom visits, which include a 30-minute debriefing period with the teacher and educational assistant. PED: Implements the Practice Based Coaching Model in two week cycles with a 30-minute debriefing period with teacher and educational assistant.
- <sup>16</sup> All Pre-K programs must use the state developed child assessment which is aligned with ELDS.
- <sup>17</sup> Public School programs must adopt an evidence-based early childhood curriculum.
- <sup>18</sup> Teachers in nonpublic settings who do not yet possess a state-issued Early Childhood teaching license or BA degree must complete a minimum of six credit hours annually toward the degree or license. Teachers in public schools must hold at least a BA/BS and a teaching license in Early Childhood. If a public school teacher is hired who holds either a special education PreK-12 license or an Elementary K-8 license, that person must complete all requirements for an early childhood B-3rd grade or PreK-3rd grade teaching license within two years of hire. In addition, New Mexico offers a Birth-PreK license through PED.
- <sup>19</sup> Assistant teachers in both public and nonpublic settings are expected to have an AA in ECE, but may be hired without an AA with an approved PD plan to complete at least six college credits annually toward the requirement. New Mexico offers an Education Assistant license for P-12 in public settings only. For assistant teachers in nonpublic schools, training in ECE or CD is required upon hire.
- <sup>20</sup> Health and safety PD is required and provided by Child Care Licensing and school districts.
- <sup>21</sup> Other represents Ed Specialists.
- <sup>22</sup> Reimbursement rates are determined per child and differ by age and program hours (450 or 900 classroom hours). Part-Day (4-year-olds): \$3,206.20 per child; Extended-Day or School-day (4-year-olds): \$6,412.40 per child; Part-Day (3-year-olds or Mixed-Age): \$4,000 per child; Extended-Day (3-year-olds) or Mixed-Age): \$4,000 per child; Extended-Day (3-year-olds): \$6,412.40 per child; Part-Day (3-year-olds) or Mixed-Age): \$4,000 per child; Extended-Day (3-year-olds): \$6,412.40 per child; Part-Day (3-year-olds) or Mixed-Age): \$4,000 per child; Part-Day (3-year-olds) or Mixed-Age):
- <sup>23</sup> Faith-based programs cannot have religious content during Pre-K hours.
- <sup>24</sup> The required assessment for all NM Pre-K is the New Mexico Preschool Observational Assessment, which is based on the New Mexico Early Learning Guidelines.
- <sup>25</sup> Pre- and post-TPOT scores are used to set practice-based coaching goals.

#### NEW YORK - New York State Administered Prekindergarten Program

- <sup>1</sup> The New York State Education Department (NYSED) allows leave without charge to attend professional conferences or seminars that are directly related to an employee's profession or professional duties as an employee of NYSED. Employees are granted up to three days of professional leave per each calendar year to attend professional organizations.
- <sup>2</sup> New York State (NYS) has several separate pre-K funding streams, five of which are competitive awards. Universal PreK (UPK) is administered to school districts via an allocation grant award that is non-competitive. Of the approximately 700 school districts in NYS, roughly 440 districts have an award via this program. However, the funds and awardees for this program have been frozen for nearly a decade. For the last four years, school districts have been able to apply for additional funding via a competitive basis for five-year grant awards.
- <sup>3</sup> PDG Slots have been folded into the state Universal Prekindergarten funding program.
- <sup>4</sup> Both half-day and full-day programs are funded. Half-day programs must operate for a minimum of 2.5 hours per day. Full-day programs must operate for a minimum of 5 hours per day. Many programs opt to run a longer school-day or extended-day program using local funds or other funding sources.
- <sup>5</sup> Local districts may establish a date later in December to make more children eligible for kindergarten.
- <sup>6</sup> Age-eligible children must be residents of the respective school district in order to enroll in state-funded pre-K. For children served by the Federal Preschool Development Grant, eligibility is determined by an income requirement. Homeless children have priority for enrollment purposes.
- <sup>7</sup> No parent and/or guardian of a child participating in a Universal Prekindergarten program should be subject to a fee/charge for the instructional program.
- <sup>8</sup> The maximum class size for a Pre-K class is 20 children. For classes of up to 18 students, there must be one teacher and one paraprofessional assigned to each class. For classes of 19 or 20 students, there must be one teacher and two paraprofessionals assigned to each class.
- <sup>9</sup> Programs that are less than three hours require access to a nutritional meal or snack. Programs that are more than three hours require access to meals and snacks to ensure the nutritional needs of the children are met. When a school district participates in the National School Lunch or School Breakfast programs, Pre-K students who are on-site during the hours that meals are being served (whether half-day or full-day) must be offered breakfast and/or lunch, as applicable.
- <sup>10</sup> School districts shall provide, either directly or through referral, support services to children and their families necessary to support the child's participation in the prekindergarten program.
- <sup>11</sup> Each school operating a pre-K program shall develop procedures to ensure active engagement of parents and/or guardians in the education of their children.
- <sup>12</sup> All school districts receiving state funding for Pre-K must meet approved quality indicators. Some of these indicators pertain to the transition of students into Kindergarten, be it from Pre-K or other settings where children are the year prior to Kindergarten. For the 2018-2019 school year, the quality indicators for Transitions include: (1) establishing a contact at each of the early childhood programs located within the district's boundaries; (2) a kindergarten registration process that includes questions about a child's preschool experience; (3) district schools are accessible to families before children's enrollement in kindergarten; (4) providing parents with the opportunity to meet school staff before the first day of kindergarten; (5) outreach to families of those children not enrolled in its prekindergarten program; (6) meetings with directors and teachers from prekindergarten sites and principals and kindergarten teachers to discuss effective transitions; (7) district personnel visit the prekindergarten sites in the community and meet with staff there to share and learn about the curricular content of both prekindergarten and kindergarten.
- <sup>13</sup> NYS policy permits monolingual non-English classes, transitional bilingual programs, dual language immersion classes, summer language programs to support dual language learners, pull-out instruction for English language instruction and dual language PreK programs. NYS policy requires monitoring at either the program or state level that is specifically focused on the quality of the bilingual instruction. NYS policy requires preschool programs to screen and assess children in the home language. Programs are required to collect and use information on language inputs in the home.
- <sup>14</sup> The daily schedule must allow for a balance of intentionally planned active and quiet play; indoor and outdoor gross motor activities and individual small group activities. Approximately 1/3 of the daily schedule should be designated for children to engage in self-initiated activities.
- <sup>15</sup> If a school district provides transportation services for PreK classes in district classrooms, they must make these services available to students attending classes in community based organizations as well.
- <sup>16</sup> The NYS Early Learning Guidelines include Infants and Toddlers.
- <sup>17</sup> Assessments must be valid and reliable and assess language, cognitive, and social skills.
- <sup>18</sup> Other supports for curriculum implementation include the updated Planning for High-Quality Prekindergarten Programs, Summer Institute for Programs serving 3-yearolds in July 2018, and released guidance for school districts operating Pre-K programs for 3-year-olds. Website tools include tip sheets for setting up the environment and checklists to ensure curriculum opportunities across domains.
- <sup>19</sup> Lead teachers in public school settings are required to have a BA if hired prior to 1978 and an MA if hired after 1978. Lead teachers in nonpublic settings hired prior to 2004 are required to have an AA or CDA. Since 2004, programs in nonpublic settings have been required to meet the same certification requirements as those in public settings. A legislative amendment allowed certain community-based organizations to be exempt from this requirement until at least 2013. These teachers must also have

a plan to become certified within five years or by 2013. Effective July 1, 2010, all newly hired teachers in nonpublic settings must have a BA in Early Childhood Education or a related field and also have a written plan to earn a NYS teaching license or certificate valid for services in the early childhood grades within five years. Nonpublic programs lacking licensed/certified lead teachers must employ an onsite education director possessing a NYS teaching license or certificate in early childhood or childhood grades.

- <sup>20</sup> The Level I Teaching Assistant Certificate, the entry-level certificate for teacher assistants, permits the holder to provide direct instruction to students under the general supervision of a certified teacher. Assistant teachers in nonpublic settings are required to have a HSD or meet standards of the licensing or registering agency. Some nonpublic school settings require a temporary license, or continuing certificate, which permits the continued employment of an individual who has completed one year of experience under a temporary license and who has six semester hours of study in education.
- <sup>21</sup> Guidelines indicate that assistant teachers with the Level III Teaching Assistant certificate complete 75 hours per five years of in-service professional development in order to maintain certification. However, local public school districts make decisions regarding the appropriateness of activities to fulfill this requirement.
- <sup>22</sup> State policy does not specifically require ongoing classroom-embedded support but local districts can decide to provide it.
- <sup>23</sup> The per pupil rate for new prekindergarten seats is based on the state's foundation aid formula for K-12 students and differs from year-to-year and district-to-district. The foundation aid formula distributes funds to school districts based on the cost of providing an adequate education, adjusted to reflect regional costs and concentrations of pupils who need extra time and help in each district.
- <sup>24</sup> Agencies, other than public schools, who receive funds directly are not allowed to subcontract. School districts may subcontract with public schools, Head Start, Private agencies, Faith-based centers without religious content, family child care homes, and other agencies.
- <sup>25</sup> Preschool assessment is referred to as Progress Monitoring and is separate from assessment. Assessment must also include motor development in addition to language and cognitive development. Valid and reliable progress monitoring and assessment tools used are determined locally. Screening tools must cover language, cognitive and social skills. School districts are required to establish a screening process for assessing the developmental baseline whenever a new child enters the program. The ongoing progress of all children should be monitored at least three times per year in at least language, cognitive and social skill development.
- <sup>26</sup> Instruments to collect information on classroom quality are determined locally. Section 3602-e of Education Law has been amended for the 2017-2018 school year to require that all grantees receiving any State and/or federal prekindergarten grant must adopt approved quality indicators within two years, including, but not limited to, valid and reliable measures of environmental quality, the quality of teacher-student interactions, and student outcomes.
- <sup>27</sup> Some programs receive site visits annually and others have risk-based monitoring.

#### NORTH CAROLINA - North Carolina Pre-Kindergarten Program (NC Pre-K)

- <sup>1</sup> Although the North Carolina Department of Health and Human Services has authority over the state's pre-K program standards and fiscal components, the North Carolina State Board of Education Policy oversees the teacher licensure process.
- <sup>2</sup> ECE is one of the many requirements for staff in NCPK & EESLPD. They can have a combination of education and other human service experience. Staff working in Budget and Contracts do not have to meet these requirements.
- <sup>3</sup> Vacant FTEs were included in the total FTEs previously reported.
- <sup>4</sup> Staff are trained internally by other unit area experts and collaborate on special projects or other work related to NC Pre-K to help broaden their understanding and scope of knowledge as it relates to the services they provide to local NC Pre-K programs across the state. Several staff also attend local conferences to stay abreast of trending issues involving early childhood such as challenging behaviors, inclusion, transition, family engagement and trauma. Recently, staff were provided an opportunity to view and discuss material regarding Adverse Childhood Experiences (ACES). Overall, training for staff impacts services such as licensure, program support and direct services to children and families.
- <sup>5</sup> NC Pre-K is statewide and is available for families in every county. It is administered locally, but if a county agency chooses to not be a contractor, a different agency would be found in order to ensure that it was available in that county. All counties are not required to offer and administer the program, but it is required that the program is offered in every county.
- <sup>6</sup> Wraparound services are determined locally. A few programs based in public schools may operate on a year-round calendar, but funding is limited to 10 months (36 weeks) of services.
- <sup>7</sup> State statute allows for a child's early entry into kindergarten using state-established guidelines and based on information submitted by the child's parent or guardian that the child is gifted and has the maturity to justify admission to school.
- <sup>8</sup> The child must be 4 years old on or before August 31st of the program year. A child that meets the age requirement is eligible for NC Pre-K if the child is from a family whose gross income is at or below 75% of the State Median Income (SMI). Children of certain military families are also eligible without regard to income. In addition, up to 20% of age-eligible children enrolled may have family incomes in excess of 75% SMI if they have documented risk factors in specific categories including developmental disability, Limited English Proficiency, educational need, or chronic health condition. All children must meet at least one risk factor if they do not meet the income cut-off.
- <sup>9</sup> Classrooms that provide inclusive settings for children with disabilities may require an adult-to-child ratio lower than 1:9. For Local Education-administered public school exceptional children's preschool classrooms, ratios must be in compliance with the North Carolina Policies Governing Services for Children with Disabilities, Section 1508-2, (Appendix B) at: http://ec.ncpublicschools.gov/policies/nc-policies-governing-services-for-children-with-disabilities
- <sup>10</sup> Per the North Carolina Child Care Rules, each NC Pre-K child must be screened for developmental delays within 90 days of entering program. The screenings are used solely for the purpose of identifying children who should be referred for further evaluation and testing based on concerns in one or more developmental domains. State forms are provided to families for obtaining children's health assessments that include health care provider statements to refer children for further assessments and tests.
- <sup>11</sup> Other support services are provided as needed, such as family support and other types of health interventions (e.g., mental health, positive parenting services) for children with unique needs or challenging behaviors and their families.
- <sup>12</sup> NC Pre-K Contractors, in consultation with the local Committee, shall develop a comprehensive plan for family engagement to implement strategies in local NC Pre-K classrooms. Strategies should be designed to develop partnerships with families and build reciprocal relationships that promote shared decision making. The following are examples of meaningful opportunities for families to be engaged in their child's education: (1) Allowing NC Pre-K program teachers the opportunity for home visits; (2) Formal and informal parent/teacher conferences; (3) Classroom visits and options for parents and families to participate in classroom activities; (4) Parent education; (5) Allowing family members the opportunity for involvement in decision making about their own child and about their child's early childhood program; and (6) Opportunities to engage families outside of the regular school day. A log of activities, opportunities or communications made for family engagement must be on file at the NC Pre-K site.
- <sup>13</sup> The local NC Pre-K Committee serves in an advisory role to the Contract Administrator in the development, implementation and annual review of local policies, plans, procedures and practices for the NC Pre-K Program, including developing and implementing a written transition plan showing how the needs of participating children will be implemented as they transition into Pre-Kindergarten and then into Kindergarten. The written plan for transition activities should be developed by the Committee and Contractor and should include these components: a) Specify how children will transition into the NC Pre-K classroom; b) Specify how children will transition into the Generative and should include these components: a) Specify how children will transition at the activities; b) Specify how children will transition into the NC Pre-K classroom; b) Specify how children will transition into Kindergarten; c) Reflect the diversity and uniqueness of children, families and communities; d) Be revised as ongoing transition efforts are expanded.
- <sup>14</sup> The Division of Child Development and Early Education (DCDEE) has developed a plan to better serve ELLs, with additional efforts made at the local level to accommodate ELLs and to comply with Title VI laws. Birth – K licensed teachers receive formal, needs-based mentoring/coaching support linked to child assessment and teacher evaluation to improve instructional practices for children served. Coaches/mentors who support Birth - K licensed teachers are required to use a variety of resources and strategies defined by the North Carolina ELDS. Program requirements state that sites serving children and families who do not speak English or have limited English proficiency are encouraged to hire staff that are fluent in the child's native language.
- <sup>15</sup> No fewer than 45 minutes per day, outside when permitted based on weather conditions. Classrooms shall provide high-quality indoor and outdoor learning environments that support the implementation of the ELDS, as well as the chosen curriculum. The outdoor classroom is considered an extension of the learning environment. Both indoor and outdoor environments shall address curricular objectives by encouraging child-initiated, teacher-supported, active learning experiences. During the NC Pre-K day, classrooms serving NC Pre-K children shall provide outdoor time, either as part of a small group, whole group, or individual activity when permitted based on weather conditions.
- <sup>16</sup> The North Carolina ELDS are aligned with the state Standard Course of Study (Common Core State Standards and North Carolina's Essential Standards), the standards

for what kindergarten children should know and be able to do. The focus of NC's ELDS is on the early precursor skills that research suggests are important or lay the foundation for what children learn later. The ELDS domains addressed in the standards include: Approaches to Play and Learning, Emotional-Social Development, Health and Physical Development, Language Development and Communication, and Cognition Development.

- <sup>17</sup> Birth K licensed teachers are assigned mentors to support the implementation of curricula and formative assessments that is informed by and aligned with the ELDS to support children's development and learning needs.
- <sup>18</sup> All lead teachers in NC Pre-K classrooms are required to hold a BA/BS in early childhood education/child development (ECE/CD) or a related field, as well as a NC Birth K or PK/K add-on license. Teachers in public or nonpublic settings may begin in an NC Pre-K classroom with a minimum of a BA/BS in child development, early education or related field, and be eligible to hold a NC Lateral Entry Birth K license while working to attain an NC Birth K or Preschool initial and continuing license within three years. Teachers holding an NC Birth K initial or continuing license are formally mentored and required to receive formative and summative evaluations annually and according to the licensure cycle. The AA degree in ECE/CD is permitted only as the minimum education/degree requirement for a long-term substitute teacher (up to 12 weeks).
- <sup>19</sup> All teacher assistants must have a high school diploma or GED and must hold, or be working toward, a minimum of an AA in ECE/CD or a Child Development Associate (CDA) credential. Teacher assistants working toward the AA or CDA shall make progress by completing a minimum of six documented semester hours per year. Teacher assistants employed by public schools may meet the employment requirements outlined by the federal Every Student Succeeds Act (ESSA) legislation and have one of the following: (1) Six documented semester hours of coursework in ECE, or (2) Two years of work experience in an early childhood setting.
- <sup>20</sup> Teachers holding a Lateral Entry license and working toward the NC Birth K Continuing licensure requirements will participate in a minimum of six documented semester hours per year prescribed by a Plan of Study, a professional development plan, and the three-year Beginning Teacher Support Program (BTSP). The BTSP requires mentoring/performance evaluation. The BTSP is a three-year, in-service PD requirement for any teacher holding less than a continuing license (initial or lateral entry). All DCDEE regulated (licensed) programs are required to meet health and safety training requirements as stipulated under the NC Child Care Rules, which would include any NC Pre-K Programs. Professional development for assistant teachers applies only to those working toward the AA in ECE or CDA degrees. For assistant teachers who are not working towards licensure, the annual hours are based on their educational attainment. The range is from 20 hours annually to 5 hours. CPR and First Aid would be completed in addition to those hours.
- <sup>21</sup> All teachers are required to have training on the 10 health and safety topics the first year of employment and every 5 years thereafter; however, there is no set number of hours required regarding health and safety.
- <sup>22</sup> The amount of mentoring or coaching a NC Birth K licensed teacher receives is based on formally assessed needs that result in different types of professional development plans, including specific strategies designed in collaboration with the teacher, evaluator, and site administer (private sites). Teachers need different amounts of onsite coaching/mentoring (scaffolding, role modeling, etc.), based on each teacher's formally assessed needs. Approximately 50 contact hours are budgeted per teacher with less than a Birth K Continuing License.
- <sup>23</sup> North Carolina has a per pupil rate depending on the auspice (private site, public school site, or Head Start site). Allocation is determined by the number of available classrooms for each site.
- <sup>24</sup> Faith-based centers must also meet 4- or 5-star licensing requirements and they cannot use religious content in the state pre-K classrooms.
- <sup>25</sup> Staff are required to conduct ongoing formative assessments to gather information about each child's growth and skill development, as well as to inform instruction. All formative assessments used by the NC Pre-K Program must be approved by the NC Child Care Commission based on the assessment tool's ability to collect information on children's behaviors, development, skills, knowledge, strengths, needs and interests across all domains of development. Assessment tools must be aligned with the NC ELDS to meet this requirement. Classroom staff may select from a list of approved formative assessments found under this link: https://ncchildcare.ncdhhs.gov/Services/NC-Pre-K-Program/Approved-Curricula-and-Formative-Assessments
- <sup>26</sup> All classroom observations are on a cycle; however, targeted observations are made if necessary. Observations are completed as part of licensing.
- <sup>27</sup> Teachers are required to be formally observed and assessed using the NC Professional Teaching Standards, as measured Rubric for Evaluating NC Teachers, based on a formal observation schedule determined by the NC Department of Public Instruction (per State Board of Education Policy). Teachers develop and follow an individual PD plan, which may address classroom quality needs. Documentation of children's learning (formative) is collected by each local NC Pre-K program and DCDEE child care consultants monitor for classroom and site compliance with collection of data. Mentors and Evaluators (for Birth K licensed teachers) check to ensure use of formative assessment data to inform child learning (includes families), teacher planning and professional development. Results of classroom quality (ECERS-R assessments) are collected and reported by an independent assessor to DCDEE.
- <sup>28</sup> There are multiple State licensure visits, as well as local contractor monitoring visits.

#### NORTH DAKOTA - North Dakota Early Childhood Education Grant Program

- <sup>1</sup> The ND Department of Public Instruction (NDDPI) approves the Pre-K programs prior to Commerce awarding the funds. NDDPI also collects child enrollment in STARS (State Automated Reporting System).
- <sup>2</sup> NDDPI staff have the early childhood education background and experience. The Department of Commerce staff have the financial and grants management background.
- <sup>3</sup> The funding of this program is to promote community collaboration and to include public, parochial and private daycares that may be eligible for funding.
- <sup>4</sup> Only 4-year-old children eligible for free/reduced lunch are eligible to generate funding.
- <sup>5</sup> The Head Start programs in the state have a maximum number of children funded for Head Start. The state funding is contributed for non-Head Start students who meet the eligibility requirements for state funds.
- <sup>6</sup> Head Start eligible and enrolled children are not eligible to participate in state pre-K.
- <sup>7</sup> Programs must operate for at least 400 hours over the duration of at least 32 weeks, and incorporate at least 10 hours of research-based parent involvement activities.
- <sup>8</sup> Children who turn 5 years old within the school year, but were 4 years old prior to August 1, are still eligible for preschool funds. Preschool programs may enroll 5-yearolds, but they cannot be supported by grant funding.
- <sup>9</sup> Programs are permitted to charge tuition to supplement state funding, but are not required to do so.
- <sup>10</sup> Programs are encouraged to provide meals, however they are not required to do so because of short programming hours.
- <sup>11</sup> The new 2018 version replaces the B-5 Early Learning Guidelines (ELGs), is aligned and mirrors the Early Learning Outcomes Framework (ELOF), and is also aligned to the Kindergarten Standards.
- <sup>12</sup> The NDDPI and North Dakota Department of Human Services (NDDHS) collaborate to print, disseminate, and provide PD on the B-K Standards.
- <sup>13</sup> State-funded preschool programs must be approved through NDDPI to operate and must maintain teachers with an ND license qualifying them to teach pre-K.
- <sup>14</sup> A lead teacher with an Elementary Education degree must also obtain a Kindergarten Credential in order to teach pre-K in ND in both public and nonpublic settings.
- <sup>15</sup> There is not one set of hours required. North Dakota offers different types of licenses, each of which has unique requirements for in-service professional development.
- <sup>16</sup> School districts may subgrant to Head Start sites that serve non-eligible Head Start children.

#### **OHIO** - Ohio Early Childhood Education

- <sup>1</sup> Staff participate in all state-provided professional development on topics, including, but not limited to: Early Learning & Development Standards, Early Learning Assessment, Kindergarten Readiness Assessment, Formative Assessment, English Language Learners, Addressing Challenging Behaviors, Trauma-Informed schools, Family Engagement. They also participate in Early Childhood Education group of the Council of Chief State School Officers and its community of practice and meetings as well as state and national conferences related to early childhood, including those focused on Children with Disabilities, Assessment, and Tiered Quality Rating and Improvement Systems.
- <sup>2</sup> Contractors monitor and inspect for licensing and Step Up to Quality, Ohio's Tiered Quality Rating and Improvement System.

- <sup>3</sup> Ohio engages in statistical analyses around school readiness and third grade assessments in reading and math. The state also participates in a third-party evaluation of Step Up to Quality, Ohio's TQRIS. One evaluation was conducted in 2017 and another is under way now with anticipated results in 2020.
- <sup>4</sup> Since 2006-2007, grants have been awarded based on a poverty index. With new funds added in 2016-2017, grants were awarded to high-quality preschool programs located within district boundaries that have high needs (i.e., high poverty and low achievement). Ohio expanded its eligible providers to also include public districts, chartered nonpublic districts, charter schools, and child care programs.
- <sup>5</sup> Ohio funded 17,870 children with a per-child allocation of \$4,000. Although legislation says that children should not be age-eligible for kindergarten (age 5) when in pre-K, there are two locally determined school entrance dates in Ohio (August 1 or September 30), so 5-year-olds may enroll in the program if they are not age-eligible for kindergarten. Children can turn five after August 1 but before September 30, depending on the district of residence.
- <sup>6</sup> All Early Childhood Education programs must provide services for a minimum of 455 hours per academic year, approximately 12.5 hours/week.
- <sup>7</sup> Age eligibility requirements changed at the start of the 2016-2017 school year such that 3-year-old children are not eligible without prior approval from the Ohio Department of Education (ODE) after October 1 for slots unfilled by 4-year-old children.
- <sup>8</sup> Family income is the determining eligibility factor for this program. The program is free for families with incomes up to 100% FPL. Families between 101% and 200% FPL may pay a fee based on the district's sliding-fee scale.
- <sup>9</sup> All programs are required to participate in Ohio's QRIS, Step Up To Quality (SUTQ), and are given additional points for meeting a 1:10 staff-to-child ratio or maximum class size of 20. Most of these programs are meeting this requirement, rated four or five, and are receiving points for meeting these ratios.
- <sup>10</sup> Programs are required to provide breakfast, lunch, or snack depending on hours of attendance.
- <sup>11</sup> Each program must conduct one educational training, workshop, or event for families annually. Programs must have a written policy on health screenings and the referral process to community resources. Programs can earn extra points toward their SUTQ rating for the following: At least two documented community partners/entities; Formal model or process for family engagement; and Parent volunteer group.
- <sup>12</sup> Each child must have an individualized transition plan. Programs can earn extra points toward their SUTQ rating for written transition policies and procedures.
- <sup>13</sup> Policy and guidance related to services for preschool DLLs are available here: http://education.ohio.gov/Topics/Student-Supports/English-Learners
- <sup>14</sup> Programs are required to adopt a curriculum but the decision on which curriculum to use is determined locally.
- <sup>15</sup> In all programs, at least 50% of teachers must have a BA in Early Childhood Education. Teachers who have a K-3 or K-8 license are required to have 12 college credits in ECE. All teachers in ECE programs are required to complete a Professional Development certificate that gives extra points for exceeding the minimum number of contact training/PD hours.
- <sup>16</sup> Programs are now required to participate in SUTQ, and are given extra points for attaining 30 hours of PD every two years at the star four and five levels. Most programs are attaining these levels.
- <sup>17</sup> The per child amount is set in state law and does not differ by provider type or other factors. The grantee must meet requirements for length of program and meet all requirements to be Step up to Quality rated at 3, 4, or 5 stars.

#### **OKLAHOMA** - Oklahoma Early Childhood Four-Year-Old Program

- <sup>1</sup> Professional learning opportunities have been provided to state staff in several forms the past two years. The Oklahoma State Department of Education (OSDE) has worked with Regional Education Laboratories SouthWest (REL-SW) to provide coaching, technical assistance and capacity building on the following topics: curricula, screeners, assessments, budgeting, cognitive interviews and surveying for guidance. We have reviewed professional development opportunities for quality and are working to increase online training for Oklahoma teachers and teacher assistants. OSDE worked with the Oklahoma Partnership for School Readiness (OPSR) to allow OSDE professional development be accepted for Early Head Start/Head Start and Early Childhood Care staff.
- <sup>2</sup> Oklahoma has an elected Superintendent of Public Instruction, Joy Hofmeister. Oklahoma also has an appointed Cabinet member, Steve L. Buck, Secretary of Human Services and Early Childhood Initiatives.
- <sup>3</sup> Oklahoma offers universal pre-kindergarten classes to all children. There are no enrollment qualifiers or competitive grants to award to school districts or school sites.
- <sup>4</sup> Children under 3 years old are supported through funding from the Oklahoma Early Childhood Program (OECP) funding.
- <sup>5</sup> Students with an IEP carry additional weight in the school funding formula.
- <sup>6</sup> OSDE does not capture Head Start enrollment numbers in the public school student information system (SIS). There are 90 school sites offering Head Start public school preschool collaborations.
- <sup>7</sup> Determined locally includes the 3-year-olds.
- <sup>8</sup> Programs have the option of operating a part-day or a school-day program or a combination of both within each district. Most school districts operate five days per week. Programs must be offered at least 175 days per year or 1,080 hours per school year. Districts can choose to offer a longer day or year but will not receive additional state funding through the state aid formula.
- <sup>9</sup> A child who has not reached the age of five years on or before September 1 and who resides in a district which does not offer an early childhood program is eligible for transfer to a district where an early childhood program is offered if the district that offers the early childhood program agrees to the transfer.
- <sup>10</sup> All children who are at least four years of age but not more than five years of age on or before September 1, and who have not attended a public school kindergarten, are entitled but not required to attend half-day or full-day early childhood programs at any public school in the state where such programs are offered.
- <sup>11</sup> Full-day programs provide breakfast and lunch. Part-day programs provide breakfast or lunch, depending on the session the child attends.
- <sup>12</sup> Current immunization records are required for pre-K entry. If a pre-K program is in collaboration with an Early Head Start or Head Start, they must meet those requirements as well.
- <sup>13</sup> The OSDE recommends and provides resources for parenting support and training, health services for children, information about nutrition, and transition-to-kindergarten activities, but allows local districts to make decisions related to local communities. If a pre-K program is in collaboration with Head Start, they must meet Head Start requirements.
- <sup>14</sup> State regulations require programs to encourage family involvement, and programs collaborating with Head Start must meet Head Start requirements. The Oklahoma School Readiness Toolkit (OSRT) is available to schools to make plans for students moving between pre-k3, pre-k4, child care and kindergarten. The funding for the development of the OSRT was provided by the 2019 OKFutures PDG B-5 grant.
- <sup>15</sup> Districts receive program funding from the state's school finance formula on a per-pupil rate, with additional resources allocated if a child is considered a DLL. Because Oklahoma offers universal enrollment in pre-k through public schools, programs must also follow federal Title III-A compliance regulations (see, https://sde.ok.gov/title-iii).
- <sup>16</sup> State regulations require preschool programs to provide a playground area that is accessible and safe.
- <sup>17</sup> Local school boards and districts make decisions regarding bussing for children in early childhood classes in their school boundaries. If a parent enrolls their child outside of their home district, the accepting district is not required to provide transportation.
- <sup>18</sup> The Oklahoma Curriculum Frameworks provide support for state standards: http://sde.ok.gov/sde/oklahoma-curriculum-frameworks. The statewide summer conference, EngageOK, provides PD to support the implementation of state standards.
- <sup>19</sup> Pre-k assessments are locally determined.
- <sup>20</sup> The OSDE supports the specific needs of school districts to provide resources for special education services and assistive technology along with curriculum interventions for low-performing schools.
- <sup>21</sup> All pre-K teachers are required to hold a BA in Early Childhood Education. There is a paraprofessional route to becoming an Early Childhood certified teacher in which a person holding a BA in any area of study can work for a minimum of a year as a paraprofessional in an early childhood classroom and pass the Oklahoma General Education Test, Oklahoma Professional Teaching Exam, and the Oklahoma Subject Area Test. First year teachers are supported through the Teacher Induction Program,

which provides annual support through mentorship and coaching. More information on the Teacher Induction Program can be found at this site: https://sde.ok.gov/ teacher-Induction-program. Teachers with a BA in Child Development may obtain a Birth-Age Three certificate to teach in 3-year-old classrooms.

- <sup>22</sup> Teacher assistants are only required to hold a high school diploma or GED and pass the FBI criminal history check. Teacher assistants employed in a Title I school must be highly qualified using one of the following methods: (1) An AA or higher; (2) At least two years or 48 credit hours of study at an institution of higher education; (3) Pass the Oklahoma General Education Test; or (4) Pass the ETS Para Pro Assessment Test or the Work Keys Assessment. About 69% of schools are Title I. Oklahoma is working on an updated policy for teacher assistants in Oklahoma pre-k. In programs located in Head Start/Early Head Start classrooms, teacher assistants must meet all Head Start/ Early Head Start requirements. School districts must ensure teacher assistants are provided professional development in early childhood education.
- <sup>23</sup> PD in the following areas is required for lead and assistant teachers: autism, blood borne pathogens, bullying prevention, child abuse, FERPA, hazardous communications, English Learners, and racial and ethnic education. School districts must provide teacher assistants with PD in early childhood education. Required annual PS courses may be found at this site: https://sde.ok.gov/professional-development
- <sup>24</sup> In the 2016-2017 school year, the OSDE developed policies for individualized PD plans. The program was piloted statewide in 2017-2018. Full participation by all districts and teachers was required in 2018-2019. For additional information, see: http://sde.ok.gov/sde/professional-learning-focus
- <sup>25</sup> For additional information, see: https://sde.ok.gov/professional-learning-focus
- <sup>26</sup> School districts are responsible for monitoring compliance. Documentation templates are available, but districts may choose to create their own. At least one specific indicator/element should be included as the primary focus of documentation for professional learning. Participants are supported by resources available and supplied by districts and OSDE.
- <sup>27</sup> For additional information, see: https://sde.ok.gov/state-minimum-teacher-salary-schedule and https://sde.ok.gov/sites/default/files/documents/files/FY%202019%20 State%20Salary%20Schedule%20Book.pdf
- <sup>28</sup> For additional information, see: https://sde.ok.gov/sites/default/files/documents/files/Support%20FTE.pdf
- <sup>29</sup> Included in state funding is \$10.65 million allocated to the 3-year-old program. It is not based on the state aid funding formula.
- <sup>30</sup> Pre-K is funded in Oklahoma through the school funding formula. Students carry a weight as any other student and are funded through the state. Most school districts in Oklahoma receive more money from the state for the support of their schools than from any other source. The money comes in a number of different ways. The two major categories of state money are the monies that come from dedicated revenues and those that come from appropriations by the Legislature. In the case of the former, certain portions of certain taxes or other revenue sources have been earmarked for use by the schools. These provisions have been incorporated in the statutes, and there is usually little or no discussion about them each year as the Legislature meets. However, use of these earmarked taxes occurs when the state aid formula is calculated for state appropriation purposes. The second category, the money that is received by the schools from appropriations by the Legislature makes each year. The principal sources of state-dedicated revenues are established in law and are very rarely changed by the legislature. These revenue sources are: Gross Production Tax, Motor Vehicle Collections, Rural Electrification Association (R.E.A.) Tax, State School Land Earnings. For further information, see: https://sde.ok.gov/sites/default/files/documents/files/ FY%202019%20TAD%20TAD%20TAD%20TA.18%20mp\_1.pdf
- <sup>31</sup> See https://sde.ok.gov/notice-allocation for more detailed information.
- <sup>32</sup> Tulsa Teacher Leader Effectiveness and Marzano Teacher Evaluation Model are the two most commonly used assessment instruments. More information may be found at the following site: https://sde.ok.gov/tle-qualitative-components.
- <sup>33</sup> School sites that are collaboration sites with either Early Head Start or Head Start use the structured observations required for their program specifications.

#### **OREGON** - Oregon Pre-Kindergarten

- <sup>1</sup> Professional learning opportunities include: regular in-service meetings, workshops, and conferences.
- <sup>2</sup> The Early Learning Systems director, appointed by governor, works with governor's appointed Early Learning Council.
- <sup>3</sup> These numbers reflect funding by different program options. It does not add up to total cumulative enrollment because it does not include children who attended for part of the year. This is the best information available about the operating schedules of the programs.
- <sup>4</sup> Minimum required contact time is determined by the classroom hours combined with home-visit hours offered. School- and extended-day programs (more than 6 hours) are generally supported with other funding. Most programs operate 3.5 to 4 hours per day for a school year using state funding. Enrollment by operating schedule information collected by the state does not fully align with NIEER definitions for part-, school-, and extended-day programs. Programs must offer at least 3.5 hours per day for a minimum of 32 weeks per year, plus required home visits which are 1.5 hours each.
- <sup>5</sup> The number of days per week is dependent on the service models/options adopted by the program and can range from no class days per week (home-based) to five days per week. Programs must offer at least 3.5 hours per day for a minimum of 32 weeks per year, plus required home visits which are 1.5 hours each. Most programs operate 3.5 hours per day, 4 days per week, 32 weeks per year. School- and extended-day programs (more than 6-hours) are generally supported with other funding.
- <sup>6</sup> Oregon Pre-Kindergarten follows federal Head Start guidelines. Enrolled children must meet the federal Head Start income requirements. After priority is given to families whose income is at or below 100% FPL, up to 35% of children can be enrolled whose family income is between 100% FPL and 130% FPL. If a grantee has both state pre-K and federal Head Start funds, 90% of children must meet the income requirement. If a grantee has only state pre-K funding, 80% of children must meet the income requirement. Children in foster care or who are homeless are categorically eligible. A minimum of 10% of total enrollment must include children with disabilities. Locally determined risk factors determine priority for services. Risk factors are prioritized by local boards and policy councils.
- <sup>7</sup> For part-day programs: lunch and either breakfast or snack. For full-day programs: breakfast, lunch, and snack. Programs are required to offer meals and a snack that provide one-third to one-half of the daily nutritional needs for children in part-day programs.
- <sup>8</sup> Screenings are required to be completed within 45 days of enrollment, except immunizations which are required prior to enrollment. Requirements for screenings follow Head Start screening requirements.
- Parent involvement activities are per the Office of Head Start regulation 1302.50 Family engagement. Transition to kindergarten activities are per the Office of Head Start regulation 1302.71 Transitions from Head Start to kindergarten.
- <sup>10</sup> Per the Office of Head Start regulation, 1302.31 Teaching and the learning environment: For dual language learners (DLLs), a program must recognize bilingualism and biliteracy as strengths and implement research-based teaching practices that support their development. For a preschool age DLL, include teaching practices that focus on both English language acquisition and the continued development of the home language. If staff do not speak the home language of all children in the learning environment, include steps to support the development of the home language for DLLs such as having culturally and linguistically appropriate materials available and other evidence-based strategies. Programs must work to identify volunteers who speak children's home language/s who could be trained to work in the classroom to support children's continued development of the home language.
- <sup>11</sup> Per the Office of Head Start regulation 1302.31 Teaching and learning environment: A program must recognize physical activity as important to learning and integrate intentional movement and physical activity into curricular activities and daily routines in ways that support health and learning. A program must not use physical activity as reward or punishment.
- <sup>12</sup> The most recent Request for Application for the Oregon Prekindergarten Prenatal to Three Program provides funding to be used specifically for transportation services for the first time. The Early Learning Division has been able to provide this funding because of legislation passed in 2019.
- <sup>13</sup> While Oregon's ELDS do not address physical and motor development, the Head Start Early Learning Outcomes Framework does address physical and motor development. Both documents guide Oregon Pre-Kindergarten programs.
- <sup>14</sup> Under the Head Start Reauthorization Act of 2007, all lead teachers were required to have at least an AA by October 2011; by September 30, 2013, 50% must have earned at least a BA. Some programs have participated in local partnerships (e.g., school districts) where BA-level degrees and early childhood licensure with or without special education are required as locally determined. Teacher licensure options for public schools include Birth-3rd grade and Pre-K-K (Birth-K).
- <sup>15</sup> Per Head Start Performance Standards.
- <sup>16</sup> Per Head Start Standards, each teacher who does not have an AA must request a wavier and show evidence that the teacher is enrolled in a program that grants a

qualifying associate or higher degree and that the degree will be awarded in a reasonable time, not to exceed 3 years.

- <sup>17</sup> Originally, OPK slots matched federal awards. However, the state stopped funding directly based on federal awards in the early 2000s. Individual grantee costs/slot therefore vary somewhat, based on historical trends. For state-funded extended duration slots, the Early Learning Division funds at 165% of a grantee's ½ day cost/slot, based on cost-modelling we conducted using CEELO's Cost of Quality Tool.
- <sup>18</sup> Local grantees partnering with agencies may receive Title I and IDEA funding but are unable to directly access those funds. Faith-based programs free of religious content are eligible to receive funding.

#### **OREGON** - Oregon Preschool Promise

- <sup>1</sup> The Early Learning Division is housed in the Department of Education (DOE), but the DOE does not have authority over the Early Learning Division. The Director of the Early Learning Division is appointed by and reports to the Governor.
- <sup>2</sup> The three positions that have oversight of the program include the Director of Early Learning Programs, the Program Specialist, and a Grant Specialist. The Director of Early Learning Programs position requires a background in ECE and that individual does have a degree in ECE. The Program Specialist position requires a degree in ECE, education, or other related field and experience in ECE. The individual in that position has a business degree and also has experience in implementing early learning programs. The Grant Specialist position does not require a degree in ECE or other related field. This position is designed to support the grant management oversight. The individual in that position does not have a degree in ECE, but has experience implementing early learning programs.
- <sup>3</sup> ELD staff have the following professional learning opportunities: attend regional and national conferences, receive consultation from national content experts, receive internal technical assistance and mentoring.
- <sup>4</sup> The Early Learning Division Director is governor appointed and works directly with a governor appointed early learning council.
- <sup>5</sup> The state agency contracts out for direct preschool program services, site-level monitoring, site level assessments, coaching and other professional learning opportunities; and provider level contract administration.
- <sup>6</sup> Early Learning Hubs are intermediaries between the state and providers created to ensure fiscal and specified performance metric accountability of providers.
- <sup>7</sup> Children receiving Preschool Promise services cannot be concurrently enrolled in a Head Start program. Yet, a child could potentially receive Preschool Promise services September through May and then participate in a summer Migrant/Seasonal Head Start program.
- <sup>8</sup> Providers must offer, at minimum, 900 hours of service in a program year (July 1-June 30). Programs operate on the same schedule as kindergarten programs and most operate on a school-day, school-year schedule. Based on parent need, some providers choose to offer services year-round and other providers follow a September through early June schedule. Similarly, some providers offer a 4- or 5-day per week option. These variations in program calendar create variations in the number of hours per day offered.
- <sup>9</sup> Risk factors are determined locally. The state has identified priority populations that include children of color, children who are emergent bi/multilingual, and children with identified special education and health needs. Beyond the age and income requirements, additional risk factors are determined locally based on community assessments.
- <sup>10</sup> Eligibility is valid for two years. For the 2018-2019 program year, income (0-200% FPL) and age (3- & 4-year-olds) are the only eligibility factors. Children who are in the foster care system are considered a family of one with no income, therefore they meet the income eligibility requirements. Early learning hubs develop regional priorities for selection. Children with disability or developmental delay are not considered categorically eligible, but would be considered a priority for selection.
- <sup>11</sup> The staff-child ratio is based on the Oregon Child Care Licensing regulations. Preschool Promise providers must obtain a top two tier rating in the Oregon Quality Rating Improvement System (QRIS). The top two tiers require a class size of less than 20 and/or a staff-child ratio better than 1:10.
- <sup>12</sup> In order to meet licensing requirements, programs provide at least one meal and one snack or two meals. The number of meals and snacks is dependent upon daily service hours.
- <sup>13</sup> In future program years, the standards will include more required screenings. Currently, the required developmental screenings are: ASQ & ASQ-SE.
- <sup>14</sup> Program operating guidelines and the QRIS require parent and child orientation, parent/teacher conferences, and transition activities for children entering kindergarten. Transition activities are locally designed and implemented by both the early learning hubs and program service providers.
- <sup>15</sup> Program standards include inclusionary practices, but do not provide specifics on planned language approaches.
- <sup>16</sup> State licensing regulations include requirements for gross motor activities in age appropriate program schedules, but not all providers are required to follow these regulations (e.g., school districts are exempt).
- <sup>17</sup> While Oregon's ELDS do not address physical and motor development, the Head Start Early Learning Outcomes Framework does address physical and motor development. Both documents guide Oregon Pre-Kindergarten programs.
- <sup>18</sup> The state QRIS has an approved list of assessments and if a provider chooses to use a different assessment, it must be aligned with the ELDS and approved by QRIS evaluators.
- <sup>19</sup> Lead teachers are required to have a BA in ECE or a related field, but waivers for this requirement are permitted if the teacher has submitted a plan to attain a BA and is demonstrating progress towards the BA degree. Approximately 50% of lead teachers have requested a waiver for the BA requirement. Teachers must have a minimum of a CDA.
- <sup>20</sup> The following related degrees -- sociology, psychology, social services -- require an examination of transcripts to determine content related to early learning core knowledge areas. Also, ongoing requirements for PD require training in inclusionary classrooms (preschool special education).
- <sup>21</sup> The minimum requirement for an assistant teacher is Step 3 in the Oregon Registry Online. Licensing regulations for an Aide II: (a) Be at least 18 years of age; (b) Have worked at least six months at the center where they are now employed; (c) Have current certification in first aid and CPR. Training must have practical hands-on instruction; therefore, online training is not acceptable.
- <sup>22</sup> Per Preschool Promise Operating Guidelines, all Preschool Promise teaching staff are required to participate in at least 20 hours of PD activities per program year.
- <sup>23</sup> If teachers and/or assistant teachers do not meet the minimum education requirements, a PD plan is required.
- <sup>24</sup> Providers are connected to a Quality Improvement Specialist to support continuous quality improvement related to QRIS standards. Some of the support includes job embedded PD opportunities. Coaching is not yet provided systematically, but the program is working towards this goal.
- <sup>25</sup> Other captures unspecified degrees, and no other details are available.
- <sup>26</sup> Preschool Promise requires pay parity and provides guidelines, but not all providers are able to implement due to collective bargaining agreements and existing salary structure for other non-Preschool Promise staff.
- <sup>27</sup> The state utilized a cost modeling tool to develop the funding formula. Factors that impact variations include, economy of scale based on provider type, compensation based on educational levels and varying benefits, transportation services, and local subcontracting decisions made by early learning hubs.
- <sup>28</sup> All funds for services are awarded to Early Learning Hubs (ELH) and the ELHs are required to subcontract with providers to implement the program services.
- <sup>29</sup> The state's QRIS provides the following options: Teaching Strategies GOLD or Evaluation and Programming System (AEPS). Other assessments require a written description of how assessment tool aligns with the Head Start Child Development and Early Learning Framework and/or the Oregon Early Learning Standards.

#### PENNSYLVANIA - Pennsylvania Ready to Learn Block Grant (RTL)

- <sup>1</sup> Programs must operate 180 days per year.
- <sup>2</sup> Eligibility for RTL is locally determined.
- <sup>3</sup> For additional information, see: https://www.education.pa.gov/Policy-Funding/BECS/PACode/Pages/EducatingELs.aspx
- <sup>4</sup> The PA State Board of Education passed English Development Standards in 2017. OCDEL has partnered with WIDA Early Years to provide support, resources, and PD for

English language instruction for young children.

- <sup>5</sup> Supports are available to districts, but districts need to request the services.
- <sup>6</sup> For more information, see: https://www.education.pa.gov/Early%20Learning/Early%20Learning%20Standards/Pages/default.aspx
- <sup>7</sup> The curriculum must be standards-based, but the selection is decided locally. The state provides a list of curricula which has shown alignment with PA ELS as well as technical assistance at the request of the LEA.
- <sup>8</sup> Beginning in 2009-2010, assistant teachers had to meet NCLB requirements and were required to have two years of post-secondary education/60 college credits, an AA or higher, or the ability to meet a rigorous standard of quality and to demonstrate through formal state or local assessments knowledge of the ability to assist in instruction.
- <sup>9</sup> First year instructionally certified teachers are required to participate in induction.
- <sup>10</sup> Child assessments are locally determined, but PDE provides listing of assessments aligned with PA ELS: https://www.education.pa.gov/Early%20Learning/Early%20 Learning%20Standards/Pages/default.aspx
- <sup>11</sup> Summaries of teacher evaluations are used as part of formal state teacher evaluation system.

#### PENNSYLVANIA - Pennsylvania Head Start Supplemental Assistance Program (HSSAP)

- <sup>1</sup> The team of specialists and administrative staff for Pre-K Counts and the Head Start Supplemental Assistance Program are the same for both programs.
- <sup>2</sup> One vacant Pre-K Program Specialist position is included in the total FTE's reported previously.
- <sup>3</sup> Trainings include: OCDEL Shared Leadership event, local PD and collaboration events that provide an abundance of information, McCormick Institute events, Pyramid Model National Event, Coach Approach, WIDA Early Years, CLASS Certification.
- <sup>4</sup> Direct report to State Agency Senior Staff member: Deputy Secretary of Office of Child Development and Early Learning (OCDEL).
- <sup>5</sup> A steering team meets bi-weekly to review data sets/metrics, and program needs.
- <sup>6</sup> Programs must operate according to federal Head Start Performance Standards, which require a minimum of 3.5 hours per day, four days per week. Full-day for HSSAP is considered more than 5.5 hours per day. Center-based programs can operate four or five days per week; home-based programs offer home visits once per week with socialization days. Most programs operate between 128 and 180 days per year with a few offering full-year services of approximately 240 days per year. Collaboration with other agencies and programs is required per program regulation, but implementation is locally determined.
- <sup>7</sup> Age-eligibility follows federal Head Start eligibility requirements. Most children who are age-eligible for kindergarten will not be eligible for HSSAP. The recommended age cutoff is five by September 1, but this is determined locally. If a child with special needs remains in the pre-K program when they are age-eligible for kindergarten, they are not funded by HSSAP, but instead by other resources.
- <sup>8</sup> State pre-K children must meet the federal Head Start income guidelines. Effective as of December 2007, 35% of the enrollment may be children whose family incomes are between 100% and 130% FPL after priority is given to children at or below 100% FPL. In addition to income requirements, individual Head Start agencies determine eligibility requirements based on their community assessments and give priority based on multiple risk factors.
- Programs are required to follow Federal Head Start Performance Standards 1302.50-1302.753 (Subpart E).
- <sup>10</sup> Programs are required to follow Federal Head Start Performance Standards 1302.70-1302.72 (Subpart G).
- <sup>11</sup> The PA State Board of Education passed English Development Standards in 2017. OCDEL has partnered with WIDA Early Years to provide support, resources, and PD for English language instruction for young children.
- <sup>12</sup> Additional resources include face to face and asynchronous trainings in the ELDS.
- <sup>13</sup> For more information, see: https://www.education.pa.gov/Early%20Learning/Early%20Learning%20Standards/Pages/default.aspx
- <sup>14</sup> Under the Head Start Reauthorization Act of 2007, all lead teachers were required to have at least an AA by October 2011; by September 30, 2013, 50% must have had at least a BA. By September 30, 2013, all assistant teachers must have had at least a CDA or be enrolled in a program to receive a CDA, AA, or BA within two years. If teachers are employed by a school district, ECE certification is required.
- <sup>15</sup> EdD/PhD would be included in the Master's count.
- <sup>16</sup> Cost per child rates are determined by the HSSAP agency, and approved by the state agency.
- <sup>17</sup> Per federal Head Start guidelines.

#### PENNSYLVANIA - Pennsylvania Kindergarten for Four-Year-Olds (4K) & School-Based Pre-K (SBPK)

- <sup>1</sup> Due to integration with general school district accountability and technical assistance, information on the administrative capacity of K4 & SBPK is unable to be determined.
- <sup>2</sup> This level of authority relates to compliance to school code only. This is not specific to PK but to all general LEA oversight, and most of issues are determined at local level.
- <sup>3</sup> Programs are required to operate 180 days per year. School code allows pre-K to be exempted from this requirement when approved, which is a locally determined decision.
- <sup>4</sup> For additional information, see: https://www.education.pa.gov/Policy-Funding/BECS/PACode/Pages/EducatingELs.aspx
- <sup>5</sup> The PA State Board of Education passed English Development Standards in 2017. OCDEL has partnered with WIDA Early Years to provide support, resources, and PD for English language instruction for young children.
- <sup>6</sup> For more information, see: https://www.education.pa.gov/Early%20Learning/Early%20Learning%20Standards/Pages/default.aspx
- <sup>7</sup> School code requires that pre-K curriculum and instruction must be standards-based. State supports are available to LEAs who request TA.
- <sup>8</sup> Elementary (K-6) certification is allowed for teachers in public school settings.
- <sup>9</sup> As of the 2009-2010 school year, assistant teachers in SBPK must meet NCLB requirements and are required to have two years of post-secondary education/60 college credits, an AA or higher, or the ability to meet a rigorous standard of quality and to demonstrate through formal state or local assessments knowledge of the ability to assist in instruction. There is no minimum degree required for K4 programs.
- <sup>10</sup> Teachers with Instructional Certification are required to complete 180 hours per five years. This is required in public school classrooms (SBPK), but not nonpublic schools (K4). An induction plan is required for teachers with Instructional Certification.
- <sup>11</sup> New teachers with Instructional certification must undergo an induction program which includes mentoring.
- <sup>12</sup> Determined locally; for more information, see: https://www.education.pa.gov/Early%20Learning/Early%20Learning%20Standards/Pages/default.aspx
- <sup>13</sup> Teacher evaluations are required twice a year for all teachers holding Instructional I certifications. Most use Danielson Framework, but other tools can be approved by PDE for use as well.
- <sup>14</sup> Summaries of teacher evaluations are used as part of formal state teacher evaluation system.
- <sup>15</sup> LEAs may request a site visit for CQI purposes.

#### PENNSYLVANIA - Pennsylvania Pre-K Counts (PKC)

- <sup>1</sup> The team of specialists and administrative staff for Pre-K Counts and the Head Start Supplemental Assistance Program are the same for both programs.
- <sup>2</sup> One vacant Pre-K Program Specialist position is included in the total FTE's reported previously.
- <sup>3</sup> Trainings include: OCDEL Shared Leadership event, local PD and collaboration events that provide an abundance of information, McCormick Institute events, Pyramid Model National Event, Coach Approach, WIDA Early Years, CLASS Certification.
- <sup>4</sup> Direct report to State Agency Senior Staff member: Deputy Secretary of the Office of Child Development and Early Learning (OCDEL).
- <sup>5</sup> A steering team meets bi-weekly to review data/metrics, and discuss program/policy decisions.
- <sup>6</sup> School-day programs operate for a full-day of programming which includes at least five instructional hours per day; part-day programs operate for a half-day program which includes at least 2.5 instructional hours per day.
- <sup>7</sup> Programs are required to operate 180 days per year.
- <sup>8</sup> Children must be at least 3-years-old and no older than 5-years-old by the beginning of the program year. Children who are kindergarten age-eligible are not eligible for Pre-K Counts. The recommended kindergarten age cutoff is five by September 1, but this is locally determined. In addition, local boards may decide exceptions for kindergarten. Children whose IEPs recommend an additional third year of pre-K may continue in the Pre-K Counts program, but they may not be funded through Pre-K Counts but rather by a non-state source.
- <sup>9</sup> Children must meet the state-specified income requirement. Prioritization based on additional risk factors beyond income and age is locally determined.
- <sup>10</sup> A class size of 17 students is recommended. The recommended staff to child ratio is 2:17; if the 1:10 ratio is used; other qualified staff must be present on-site in case of emergency.
- <sup>11</sup> Regulation guidance was updated in 2015 to include the meal requirement for half-day programs.
- <sup>12</sup> The program is required to share screening results with families and discuss/support referral options.
- <sup>13</sup> Programs are required to have and implement a parent involvement plan aligned with Partnership for Learning Standards which is reviewed by the PK program specialist during annual site visit.
- <sup>14</sup> Programs are required to have and implement a transition plan which is reviewed by the PK program specialist during annual site visit.
- <sup>15</sup> While not "technically" required, PKC programs are expected to offer a comprehensive curriculum which includes all domains of the Early Learning Standards.
- <sup>16</sup> The PA State Board of Education passed English Development Standards in 2017. OCDEL has partnered with WIDA Early Years to provide support, resources, and PD for English language instruction for young children.
- <sup>17</sup> For more information, see: https://www.education.pa.gov/Early%20Learning/Early%20Learning%20Standards/Pages/default.aspx
- <sup>18</sup> The state aligned list reflects those who have voluntarily undergone the alignment process. Curriculum companies may choose to submit an alignment at any time.
- <sup>19</sup> Lead teachers in all settings were required to have a BA and ECE certification by December 2011. The N-3 certification will no longer be issued, though teachers who currently have it will still be able to work in the program. Teachers who do not meet this requirement are considered not in compliance, which can lower the program score on the Program Review Instrument and affect future funding.
- <sup>20</sup> Assistant teachers must meet NCLB requirements and are required to have two years of post-secondary education/60 college credits, an AA or higher, or the ability to meet a rigorous standard of quality and to demonstrate through formal state or local assessments knowledge of the ability to assist in instruction.
- <sup>21</sup> First year teachers are required to have induction plans; teachers in child care centers are required to have PD plans as part of QRIS requirements.
- <sup>22</sup> Other refers to "No Qualification."
- <sup>23</sup> Teacher evaluations are required and most programs use the Danielson Framework. One tool that assesses the classroom environment must be used, but programs may choose which tool to use.

#### **RHODE ISLAND** - Rhode Island State Prekindergarten Program

- <sup>1</sup> Employees are offered Professional Development and Technical Assistance. Both employees attended the Inclusion Institute this year in North Carolina and received technical assistance in reviewing curricula.
- <sup>2</sup> Both Pre-K staff report to the Director of Instruction, Assessment and Curriculum. That position reports to the Chief of Teaching and Learning, who reports directly to the Commissioner of the Department of Education.
- <sup>3</sup> The Rhode Island Department of Education (RIDE) uses consultants to administer ECERS and CLASS and for on-site monitoring in conjunction with state employees and PD/TA services.
- <sup>4</sup> The Department of Education Early Learning staff conduct a comprehensive self-assessment using ECERS and CLASS data, survey data from the field and child outcome data from TS GOLD to monitor the effectiveness of the program and to create a quality improvement goal.
- <sup>5</sup> No new children were served using PDG funding in 2018-2019. The PDG funds supported PD/TA and ECMH contracts for the existing preschool classrooms.
- <sup>6</sup> RI had a plan to add state dollars to the program as the amount of federal dollars available from PDG decreased. By scaling up state funding while stepping down the federal funding RI has been able to sustain all of the growth made during the PDG period.
- <sup>7</sup> Children must reside in the district, town, or community in which the program is offered and be four on or before September 1st.
- <sup>8</sup> Meals must be USDA compliant.
- <sup>9</sup> Programs are required to offer these services utilizing existing state programs and systems.
- <sup>10</sup> Each state-funded Pre-K program must meet RI's Early Childhood Comprehensive Education Regulations which include a section on Family Engagement.
- <sup>11</sup> State-funded Pre-K programs must have written policies and procedures that are given to families and staff. Enrollment policies shall be explained to all families and staff on transitioning children from Pre-K to Kindergarten including communication with community school.
- <sup>12</sup> Children must go outside each day unless there is inclement weather as defined by the Environmental Rating Scale (ECERS-R).
- <sup>13</sup> State Pre-K does not provide or finance transportation but if programs wish to take that on as an in-kind service it is allowed.
- <sup>14</sup> State Pre-K teachers are required to participate in comprehensive PD focused on understanding and using the Rhode Island Early Learning and Development Standards (RIELDS).
- <sup>15</sup> State policy provides an approved list of child assessments aligned with the ELDS.
- <sup>16</sup> All lead teachers must have a Pre-K-2 state teaching certification. Rarely, an approved, interim exception is given to complete the required courses by taking six credits per year. Teachers are also required to have a state certificate on the RIELDS.
- <sup>17</sup> Beyond the required 20 hours per year, teachers may choose from numerous optional PD offerings based on their needs.
- <sup>18</sup> The state contracts with a vendor who is available to provide in-program/classroom support as well as large group support. Monthly onsite visits are required, at a minimum, as is attendance at a portion of the group communities of practices.
- <sup>19</sup> State Pre-K teachers in nonpublic schools are paid on par with public school teachers at step 1 to 3. Budgets are reviewed yearly to ensure annual increases are applied to those salaries. Retirement benefits and health care are available for both.
- <sup>20</sup> Nonpublic assistant teachers receive a higher salary than public school assistant teachers. The only difference is in retirement benefits; though most nonpublic schools do offer retirement options such as 401K.

- <sup>21</sup> The Rhode Island Education Aid Foundation Formula (2010) includes a categorical expense line for State Pre-K. The goal, which was achieved, was to add \$1M a year to total \$10M in 10 years. The PDG funds allowed the program to expand more quickly and the state continued to invest dollars towards sustaining the program at the conclusion of the PDG funds.
- <sup>22</sup> The cap on per classroom reimbursement is \$200,000 for a classroom of 18 children. The provider type does not matter. The rates are determined by budget submission, pay parity, quality supports included and material and equipment need. All programs submit a budget that is reviewed and approved before the contract is issued.

# SOUTH CAROLINA - South Carolina Child Early Reading Development and Education Program (CERDEP)/Education Improvement Act Child Development Program (EIA 4K)

- <sup>1</sup> South Carolina's state-funded preschool programs are jointly administered by two state agencies. The South Carolina Department of Education (SCDE) oversees delivery within public school districts (CERDEP 4K and EIA 4K) and South Carolina First Steps to School Readiness oversees delivery of the CERDEP 4K program in private settings (First Steps 4K). Both public and private CERDEP classrooms must be licensed by the South Carolina Department of Social Services (DSS) or be federally licensed.
- <sup>2</sup> The SCDE has 11 full time employees in the Office of Early Learning and Literacy (OELL) who oversee early learning. There are two additional FTEs in OELL that dedicate 50% of their time to assisting with state 4K reporting requirements. The OELL employs 22 Literacy Specialists who support 4K classrooms through monitoring and support visits, accounting for 25% of their time. First Steps has 15 FTEs.
- <sup>3</sup> Trainings include: Monday Minis, Office of Early Learning and Literacy team meetings, webinars and reports from research laboratories, early childhood summits, state and national conferences, CCSSO roundtables (SCDE); Formal training on curriculum and assessment, participation in state and national early childhood conferences, support for graduate work (First Steps).
- <sup>4</sup> The OELL is under the College and Career Readiness Division of the SCDE. First Steps is both a state agency and a non-profit 501c3. It is the only dedicated comprehensive early childhood agency in SC. The Board of Trustees is mandated with designated legislators, heads of state agencies, current and former educators, members of the business community, and parents of young children. The Chairman is appointed by the SC Governor.
- <sup>5</sup> The SCDE contracts out 4K assessments to three vendors; First Steps contracts out for program evaluation.
- <sup>6</sup> 4K and 5K assessment results and monitoring data are used to measure program effectiveness and to plan for support and professional development.
- <sup>7</sup> A total of 62 school districts participate in the South Carolina Early Reading Development and Education Program (CERDEP). An additional two eligible districts do not participate in CERDEP, but offer district-level 4K, bringing the total to 64. The remaining districts do not meet the poverty level to participate in CERDEP, but they must offer, at a minimum, one half-day EIA 4K class. Twenty school districts have at least one EIA 4K classroom. First Steps 4K offers the program in all 64 districts even if the school district opts out for their public schools.
- <sup>8</sup> Enrollment totals include CERDEP and EIA 4K students served during the 2018-2019 school year.
- <sup>9</sup> While not included in Head Start enrollment counts, several Head Start grantees serve as private CERDEP 4K providers via SC First Steps. These students meet 4K eligibility requirements and are included in 4K enrollment counts (as opposed to Head Start enrollment counts).
- <sup>10</sup> EIA 4K classrooms must operate for at least 4 hours per day, but individual districts can choose to extend the number of hours per day. CERDEP programs operate a minimum of 6.5 hours per day, five days a week, for at least 180 instructional days. A state budget proviso introduced for the 2017-2018 school year permitted CERDEP providers to: a) extend the school day up to 8.5 hours per day, b) extend the school year to 220 days (6.5 hours daily), or c) extend the traditional school year with up to 10 weeks of summer programming at 8.5 hours daily. No districts opted to extend the school day during the 2018-2019 year; however, two CERDEP districts participated in the extended year program and 32 chose to offer summer programming. More than 81% of participating private providers offered an extended day or extended, year round model during 2018-2019.
- <sup>11</sup> Three-year-olds may enroll in EIA 4K when receiving special education services. Children are eligible to enroll in CERDEP for one year only. A waiver of this requirement may be sought from the SCDE in the rare event that a child is deemed unable to advance to kindergarten for developmental or other reasons. For EIA 4K, this determination is made at the district level based upon local school board policy.
- <sup>12</sup> Eligibility for CERDEP is based on residence in a CERDEP-eligible district, and family income at/or below 185% of FPL or eligibility for Medicaid. Districts are eligible for CERDEP funding if the district is at a 70% or greater poverty index, 64 out of 81 school districts in SC currently meet that index. Eligibility for EIA 4K is based on qualifying for FRPL or Medicaid. Children with developmental delays documented through state approved screening assessments or children with medically documented disabilities who do not already qualify for special need services should also be considered for enrollment. If more students seek to enroll than available space permits, districts shall prioritize students (at the time of acceptance) on the basis of family income, with the lowest family incomes given the highest enrollment priority. After spots have been filled by income-eligible students, any available spots are then offered to students with low DIAL scores or students with district-determined risk factors.
- <sup>13</sup> One hundred percent of students served in First Steps 4K classrooms met the CERDEP income requirement.
- <sup>14</sup> CERDEP Providers maintain classrooms with at least ten 4-year-old children, but no more than twenty 4-year-old children, with an adult to child ratio of 1:10. Waivers of the minimum class size requirement may be granted by the SCDE or SC First Steps. Flexibility of this ratio requirement during naptime is allowed by DSS. Private providers adhere to the 1:10 ratio during the day, including rest and outdoor time.
- <sup>15</sup> All CERDEP students shall be offered breakfast, lunch and a snack that meets USDA requirements daily. EIA 4K classrooms must provide either breakfast or lunch that meets USDA requirements daily.
- <sup>16</sup> South Carolina Department of Health and Environmental Control (DHEC) recommends vision and hearing screenings for all preschool children. Many state-funded programs comply with this recommendation. If CERDEP schools have resources for health screenings available, it is recommended that they should occur during the first 90 days of school. Children should be referred to an appropriate health-care provider or the local health department when a health problem is suspected or detected. All health-related referrals are noted in the child's health file on site and the results of all screenings are shared with parent(s)/guardian(s).
- <sup>17</sup> First Steps 4K families are also supported by the First Steps Local Partnership services in all counties of SC.
- <sup>18</sup> All CERDEP schools must incorporate parenting education that promotes the school readiness of preschool children by strengthening parent involvement with an emphasis on interactive literacy and numeracy. The CERDEP providers must offer family workshops, materials, and resources that include information on how family members can help the child at home. CERDEP schools are strongly encouraged to coordinate with local district parent education programs and First Steps County Partnerships. CERDEP schools must also identify community and civic organizations that can support early learning efforts. Providers are encouraged to maintain documentation of family workshops and resources, as well as, community and civic partnerships that promote early learning. All First Steps 4K classrooms participate in ReadyRosie, a video modeling & mobile technology to build partnerships between families & educators to promote school readiness. Teachers build playlists for parents based on children's growth plans and the current study focus.
- <sup>19</sup> Schools with local Head Start collaborations must meet federal requirements for transition to kindergarten activities. In addition, to support school readiness and transition, the General Assembly funded summer or extended year 4K opportunities.
- <sup>20</sup> SC fully adopted new Early Learning Standards (SC-ELS) which are developmentally, culturally, and linguistically appropriate. The SC-ELS were designed to support each and every child in the state in any early care and learning setting. Diversity is valued to encourage family and community involvement in promoting children's success. Strategies provide ideas for teachers who are working with Dual Language Learners.
- <sup>21</sup> Private providers in First Steps 4K classrooms may qualify for transportation reimbursement.
- <sup>22</sup> Proviso 1A.58: Each school district and private provider participating in a publicly funded prekindergarten program will administer one of the formative assessments selected by the department and SC First Steps to each child eligible for and enrolled in a publicly funded prekindergarten program during the first forty-five days of the school year and during the last forty-five days of the school year. Accommodations that do not invalidate the results of these assessments must be provided in the manner set forth by the student's IEP or 504 Accommodations Plan. First Steps 4K has selected Gold by Teaching Strategies as the student assessment system which is aligned to the SC-ELS.
- <sup>23</sup> CERDEP districts: both public and private programs, are required to choose from a state-provided list of evidence-based curricula.
- <sup>24</sup> Each First Steps 4K lead teacher must possess, at minimum, a two-year degree in early childhood education or a related field. All lead teachers must have completed or be enrolled and demonstrating progress toward the completion of a teacher education program within four-years. Teachers holding a four-year-degree or higher in Early Childhood Education are preferred. For public teachers, the grade span for EC certification is Pre-K to Third grade. Programs electing to use Montessori as a curriculum

model must have a Montessori-credentialed lead teacher and pre-service is supported.

- <sup>25</sup> Assistant teachers in both public schools and private centers are required to enroll in the ECD 101 TEACH college class within one year of being in the position. All First Steps 4K Assistant Teachers engage in a four-day pre-service professional development offering, SC First Steps Teacher Academy.
- <sup>26</sup> CERDEP only: By law, personnel must participate in professional development on topics related to teaching children living in poverty, and strategies and techniques to address the age-appropriate progress of emergent literacy (oral communication, knowledge of print and letters, phonemic and phonological awareness, vocabulary and comprehension development). In addition, CERDEP legislation requires that CERDEP teachers and instructional assistants meet the South Carolina Child Care Licensing Regulation training requirements. Teachers and instructional assistants participating in CERDEP are required to attend at least fifteen hours of approved professional development annually to include South Carolina Center for Child Care Career Development (CCCCD) approved training in the following areas: at least five hours in curriculum, five hours in CD, and five hours in health and safety, guidance, or other related topics. All lead teachers and teaching assistants must complete PD with the Occupational Bafety and Health Administration (OSHA) annually. SC First Steps 4K provides a minimum of 7 days of professional development for Lead and Assistant Teachers annually. All First Steps 4K Lead Teachers engage in a four-day pre-service professional development offering, SC First Steps Teacher Academy.
- <sup>27</sup> Coaching is focused on literacy. In addition to the various PD opportunities at the district and state levels, there are 22 literacy specialists, 6 early childhood specialists, and over 650 reading coaches across the state that provide job-embedded, on-going professional learning for teachers and administrators, including at the preschool level. First Steps 4K teachers are supported through our Building Learner Outcomes through Opportunities and Models (BLOOM). BLOOM provides active and sustained learning as a collaborative tool between teachers and their 4K Coaches. Personal goals, action plans and reflections provide accountable practices for quality instruction and student achievement.
- <sup>28</sup> The frequency of coaching or mentoring in public schools varies based on district and teacher need. First year teachers are required to receive first year teacher induction and mentoring. SC First Steps 4K Coaches make announced and unannounced classroom monitoring and technical support visits to each classroom at least twice monthly. All teachers participate in an individualized growth and development plan, BLOOM.
- <sup>29</sup> Other includes teachers with a Bachelor's degree plus an additional 18 hours of credits and teachers with a Master's degree plus an additional 30 hours of credit. One teacher has a Juris Doctorate as her highest degree. All public pre-k teachers must have a minimum of a Bachelor's degree in Early Childhood Education.
- <sup>30</sup> Lead and assistant teacher salaries are determined by each private provider. First Steps guidelines require paid time for professional responsibilities. First Steps 4K teachers and assistants receive a stipend for PD participation with all costs being covered.
- <sup>31</sup> The state total represents the amount appropriated by the SC Legislature for public 4K. CERDEP: \$47,424,102 (public), \$19,713,584 (First Steps), EIA: \$15,513,846. The \$62,937,948 used in public schools includes \$13,099,665 from the general fund and \$49,838,283 from Education Improvement Act funding which is derived from sales tax. First Steps is supported by general funds appropriation for the SC Child Early Reading and Education Program (CERDEP).
- <sup>22</sup> CERDEP providers are funded for instructional costs at a rate of \$4,600 per student enrolled. For EIA 4K, districts receive a per-pupil allocation annually based on the number of kindergarteners within the district who are eligible under the current poverty definition. No districts receive less than 90% of the previous year's allocation. First Steps: \$4,510 for instructional costs per CERDEP student enrolled and private providers may be eligible for \$574 per student transported. Funding is on a pro rata basis. These rates are based on a 6.5-hour day for 180 days, differing rates are accommodated for up to an 8.5-hour day and for a 220-day school year.
- <sup>33</sup> CERDEP does not permit subcontracting. During the current fiscal year, South Carolina First Steps may extend four-year-old kindergarten provider eligibility to military child care settings regulated by the United States Department of Defense. State funds appropriated for use in military child care facilities must be used to expand service to CERDEP eligible children residing in school districts approved for participation during the prior fiscal year and may not be used to supplant any existing federal child care investment.
- <sup>34</sup> CERDEP teachers must monitor progress in all domains. Instructional assessment used for progress monitoring may include the following options: Phonological Awareness Literacy Screening (PALS Pre-K<sup>TM</sup>); Individual Growth and Development Indicators (myIGDIs<sup>TM</sup>); Teaching Strategies® GOLD Work Sampling System (WSS) (On-line or paper assessment forms); Creative Curriculum Developmental Continuum, Ages 3–5; HighScope Preschool Child Observation Record (COR) (second edition); and Montessori assessment (only approved for Montessori classrooms). All 4K teachers must assess students using PALS, myIGDIs, or Teaching Strategies GOLD within the first 45 days of the school year and the final 45 days. Montessori classrooms may also use a Montessori assessment. Read to Succeed requires that all public pre-K students are given a readiness assessment upon entering school. Information on the chosen assessments can be found here: https://ed.sc.gov/instruction/early-learningand-literacy/assessment within the first 45 days of entering school. SC First Steps 4K classrooms use Gold by Teaching Strategies for student assessment. All of the First Steps classrooms have used GOLD.
- <sup>35</sup> There are several districts in South Carolina that are participating in the initial Pyramid Model cohort. The pre-k classrooms in these school districts are also using the TPOT instrument. First Steps uses Teaching Strategies Coaching to Fidelity, Preschool Edition.
- <sup>36</sup> Data are used at the state level for annual reports and publications on the growth and progress in First Steps 4K classrooms.
- <sup>37</sup> Annual site visits to all classrooms by the SCDE are not required, but OELL attempts to visit as many public classrooms as possible based on district and teacher need. All private First Steps 4K CERDEP classrooms receive, at a minimum, twice a month visits by their 4K Coach.

#### **TENNESSEE - TENNESSEE VOLUNTARY PRE-K (VPK)**

- <sup>1</sup> Training is provided in CLASS, ECERS-3, curriculum, and observation.
- <sup>2</sup> Contractors were hired to score the competitive application process.
- <sup>3</sup> Voluntary Pre-K (VPK) has eligibility requirements for 3- and 4-year-old children that is set by state law.
- <sup>4</sup> Programs are required to operate 5.5 hours per day, excluding nap time.
- <sup>5</sup> Tennessee operates on a 180-day school calendar year.
- <sup>6</sup> First priority for preschool eligibility goes to low income 4-year-old children.
- <sup>7</sup> Grantees must enroll children residing in the geographic area served by the Grantee who are four years of age on or before August 15 for the current school year and who are at risk. For purposes of this program, at risk is defined as: a) Children who qualify as economically disadvantaged per the Income Eligibility application and income guidelines set by the U.S. Department of Health and Human Services, regardless of the student's Individualized Education Program (IEP) status; or b) Are dependent children, as defined by T.C.A. § 49-6-101(f)(1)(A) whose parent was killed, died as a direct result of injuries received as a result of war, or is or has been officially reported as a prisoner of war or missing in action. If a district has exhausted all efforts to enroll 100% income eligible 4-year-olds, other children may enroll according to the established criteria set forth by the district's Community Pre-K Advisory Council (CPAC).
- <sup>8</sup> Tennessee has a 3-tier eligibility system. The first tier includes children whose income would qualify them for free or reduced-price lunch, as well as children who are homeless or in foster care. The second tier includes children who are not income eligible, but are screened and identified as at-risk due to an IEP, or who are ELLs. The third tier includes locally determined factors, which include (among other possibilities): parents with low education levels, parental substance abuse, risk that the child will not be ready for kindergarten, children born to teen parents, low birth weight or other health risk, or a parent on active military duty.
- <sup>9</sup> VPK is free of charge to all enrolled children.
- <sup>10</sup> Breakfast and lunch are required and snack is determined on the length of the day.
- <sup>11</sup> The full physical exam includes vision, hearing, height/weight, BMI, blood pressure, immunizations, psychosocial/behavioral, and developmental screening.
- <sup>12</sup> Parent involvement activities include: 1) A plan to introduce each child and family to the VPK program prior to the first day of school; 2) A plan that supports family engagement that may include, but is not limited to, family consultation, parenting skills training, home visits, and opportunities for parents/family members to volunteer; 3) Parent/teacher or family/teacher conferences are required two times each school year.
- <sup>13</sup> The requirement is that they implement a transition plan to enhance promotion and smooth transition for each child and family into the kindergarten setting. Decisions on how that is completed is made at the local level.
- <sup>14</sup> Other comprehensive services are encouraged. Implementation of extra services varies by districts.
- <sup>15</sup> In the VPK Scope of Services it states that districts must ensure that teachers have the training and support they need to meet the needs of DLL children.

- <sup>16</sup> Guidance documents and PD opportunities to support the use of the ELDS were provided and state training, guidance and support will continue with the implementation of the revised ELDS. The Portfolio assessment is required to follow Tennessee's ELDS.
- <sup>17</sup> The TN Pre-K Student Growth Portfolio is required for all teachers to complete and it must be aligned with the ELDS and developmental domains.
- <sup>18</sup> The state revised the approved curricula from 37 to three in 2017-2018: Big Day for Pre-K, Creative Curriculum, and Connect 4 Learning. All districts were provided money to purchase a new curriculum as well as sponsored trainings and ongoing assistance with their new curriculum. A school may request a waiver to use a different curriculum. An example of this would be Montessori.
- <sup>19</sup> Tennessee requires that pre-K teachers in state funded classes are certified to teach pre-K. Any exceptions to this would require a one-year waiver from the TN Department of Education (TDOE).
- <sup>20</sup> State law passed in 2005-2006 requires that at least one educational assistant per classroom hold a CDA or AA, or be actively working toward such credentials. If no person with these credentials is available, state law allows a person with a high school degree and relevant experience working with pre-K children or other early childhood program to be employed. Assistants must demonstrate progress toward completion of a CDA to be rehired. Assistant teachers are required to receive a minimum of 30 hours of state approved PD on ECERS, ELLCO, Personal Safety, ELDS, Child Care Rules and Regulations, and Social Emotional Learning Foundations. At least six hours of the training must be in developmentally appropriate literacy practices. Training may occur prior to, or during employment.
- <sup>21</sup> In 2018-2019, the requirements increased from 24 to 30 clock hours per year for directors, teachers, and assistants. Six of the 30 hours must be developmentally appropriate literacy practices.
- <sup>22</sup> Yes, some private school teachers and assistants receive job-embedded support through Early Literacy Matters, TN's teacher training program in early literacy.
- <sup>23</sup> A coaching cycle is four-six weeks. A coach will meet with each teacher three times in a one-two week period before starting a new cycle.
- <sup>24</sup> According to the VPK Scope of Services, "Salaries for personnel in community-based agencies shall be reasonably comparable to those currently in effect in the LEA where the respective VPK program is located. Reasonably comparable is defined as a range of compensation that would ordinarily be paid for like services within the school system. Final salaries within the range may be commensurate with qualifications and experience."
- <sup>25</sup> The funding benchmark is \$117,490 per class. The amount provided by the state varies depending on the Basic Education Plan (BEP) funding formula used in all grades. The district is required to provide a local match for any portion not provided by the state. The local match amount is determined by the BEP funding formula, which is based on 45 different components. Districts may use local funds, federal funds, or in-kind services to meet their required match.
- <sup>26</sup> The law requires (outside of a school) that child care centers under the jurisdiction of the TN Department of Human Services to have received three stars on the Quality Rating System to house a VPK classroom. Institutions of higher learning may serve children under a subcontract with a school district.
- <sup>27</sup> In 2017-18, the state-developed Pre-K Student Growth Portfolio was implemented. According to Tennessee's Pre-K Quality Act, Teachers and districts must choose an assessment from a state-approved list to demonstrate student achievement. Student achievement scores count as 15% of a teacher's evaluation; 50% of the evaluation is based on classroom observation and the remaining 35% is based on student growth. The Pre-K Student Growth Portfolio measures English language arts and math only, but districts can choose to select other assessments to assess additional domains.
- <sup>28</sup> In 2018-19, schools were required to conduct ECERS and ELLCO observations on all new teachers (during first year) and every seasoned teacher (every third year). A sampling of CLASS observations was conducted by Teachstone partners, and moving forward 20% of all VPK classrooms are being observed by the Early Learning Division at TDOE.
- <sup>29</sup> Early childhood walk-through tool (TDOE developed).
- <sup>30</sup> In 2019, the state invested in CLASS train-the-trainer for seven individuals. This team has provided CLASS pre-k Observation training to reliability to over 275 individuals with a 99% success rate. In 2019, TDOE made an additional investment to get all VPK Directors trained to reliability on ECERS-3.
- <sup>31</sup> The state does not require site visits by the LEA, but does require the LEA to ensure all classrooms are following the law, VPK Scope of Services, and the Standards for School-administered Child Care. It is a local decision on how they monitor those processes. All classrooms receive a minimum of two visits per year by their program evaluator and an additional six visits by their educational consultant in the PDG districts.

#### **TEXAS - TEXAS PUBLIC SCHOOL PREKINDERGARTEN**

- <sup>1</sup> Yes, the division has milestones and metrics within the agency's strategic priorities.
- <sup>2</sup> A district must offer half-day pre-K classes if the district identifies 15 or more eligible children who are at least 4 years of age by September 1 of the current school year. A school district may offer half-day pre-K classes if the district identifies 15 or more eligible children who are at least 3 years of age.
- <sup>3</sup> Children enrolled in Head Start are automatically eligible for pre-K. However, they are not required to be enrolled in both.
- <sup>4</sup> The state requires 180 minutes per day or 32,400 minutes per year.
- <sup>5</sup> Additional eligibility criteria include: (1) Being unable to speak and comprehend the English language; (2) Being educationally disadvantaged (eligible to participate in the national free or reduced-price lunch program); (3) Homelessness; (4) Child of an active duty member of the armed forces of the United States; (5) Child of a member of the armed forces of the United States who was injured or killed while serving on active duty; (6) In, or have been in, the conservatorship of the Department of Family and Protective Services (DFPS) following an adversary hearing; or (7) Child of a person eligible for the Star of Texas Award.
- <sup>6</sup> Children must meet at least one risk factor, including income, to be eligible.
- <sup>7</sup> There is no rule regarding pre-K class size or staff-to-child ratio, though school districts are encouraged to follow the requirements for kindergarten. If a school district contracts with a private entity to operate the district's pre-K program, the program must comply with child care licensing standards. The recommendation is a child to staff ratio of 11:1 with a limit of 22 children per classroom, but this is not required.
- <sup>8</sup> Some districts serve either breakfast or lunch, and some offer both meals. Districts offering full-day pre-K are required to provide lunch.
- <sup>9</sup> Other health screenings are determined locally.
- <sup>10</sup> Transportation for prekindergarten is not required, however, district may use transportation funds if they choose.
- <sup>11</sup> Approaches to Learning is covered throughout the ELDS, but not an explicit, separate chapter.
- <sup>12</sup> Generally, the required certification is an EC-6. However, if the teacher is teaching in a preschool bilingual or special education classroom, he or she would need a bilingual or special education certification as well.
- <sup>13</sup> Paraprofessionals serve as Educational Aides I, II, and III. Educational Aide I requires at least a HSD and experience working with students or parents. Educational Aide II requires at least a HSD and one of the following requirements: two creditable years of experience; a minimum of 15 college credit hours with emphasis on CD or related subject areas; demonstrated proficiency in a specialized skill area, as determined by the school district; or experience working with students or parents. Educational Aide II requires at least a HSD and one of the following: three creditable years of experience; 30 college credit hours with some emphasis on child growth and development or related subject areas; or experience working with students or parents. There are no specific requirements for lead teachers or assistant teachers in nonpublic school settings.
- <sup>14</sup> All districts are expected to meet the High-Quality Prekindergarten program requirements which expects teachers to have 30 hours each year in ECE including 15 hours of mentoring or instructional coaching.
- <sup>15</sup> The development of teacher professional development plans is embedded within the state's teacher evaluation system.
- <sup>16</sup> All state-funded prekindergarten teachers are subject to additional state teacher qualifications which include ongoing support.
- <sup>17</sup> Foundation School Program Funds are generated based on Average Daily Attendance (\$853,234,186). Additional funding is then provided by a state grant which increases funding to \$854,984,186.
- <sup>18</sup> The primary source of state funding for Texas school districts is the Foundation School Program (FSP). This program ensures that all school districts, regardless of property wealth, receive "substantially equal access to similar revenue per student at similar tax effort."

- <sup>19</sup> For additional information, see: https://tea.texas.gov/sites/default/files/Appendix\_H\_Final\_List\_of\_Pre-K\_Recommendations.pdf
- <sup>20</sup> State developed T-TESS (https://www.teachfortexas.org/) or a similar locally-approved instrument.
- <sup>21</sup> No site visits were conducted, but districts were required to submit data directly into the Texas Education Agency's data system.

#### **VERMONT - VERMONT UNIVERSAL PREKINDERGARTEN EDUCATION (ACT 166)**

- <sup>1</sup> Expertise is also held in statewide systems building for MTSS and statewide policy guidance and development.
- <sup>2</sup> State staff are provided access to national technical assistance centers and in-house professional development opportunities to support and increase their understanding of program needs and policy priorities. These opportunities are part of staff members' professional learning plans and professional evaluations.
- <sup>3</sup> Act 166 requiring Universal Prekindergarten (PreK) was partially implemented during the 2015-2016 school year. Full implementation of Act 166 was required in the 2016-2017 school year, making the 2018-2019 school year the third year of full implementation of Act 166. In 2018-2019, school districts developed agreements with private prequalified PreK programs in towns/communities including public and private prequalified PreK programs.
- <sup>4</sup> Districts are required to offer 10 hours of PreK per week over 35 weeks for each child enrolled in their district. Some children attend school-based PreK programs and some children attend private PreK programs that have been approved by the state. This is required for all 3-, 4-, and 5-year-olds not yet enrolled in kindergarten (Act 166). Aside from age, there are no additional eligibility criteria for Vermont's universal Pre-K.
- <sup>5</sup> There were 155 children whose ages were unidentified.
- <sup>6</sup> Decisions to maintain PDG-funded classrooms are made at the district level, and 68% of school districts that participated in PDG for the 2018-2019 school year have sustained full-day pre-K for their students.
- <sup>7</sup> There were 67 children receiving services whose ages were unidentified.
- <sup>8</sup> Programs operate up to five days per week, but this is determined locally.
- <sup>9</sup> Kindergarten-age eligible children may enroll in preschool at the local program's discretion. Placement of kindergarten-age eligible children with documented disabilities is determined by the IEP team and school district. Some placements may be in pre-K.
- <sup>10</sup> Vermont child care licensing regulations stipulate that the interior space licensed for use by children shall provide a minimum of 35 square feet of safe usable space per child for the maximum number of children using the space at one time.
- <sup>11</sup> Many of the programs provide snacks, breakfast, and/or lunch.
- <sup>12</sup> As part of Child Find, programs screen children on their developmental growth. Vision and hearing screenings are required under child care regulations as well. Screening information is not collected at the state level. Child Find must be conducted annually by all school districts.
- <sup>13</sup> Vermont's childcare licensing regulations stipulate that programs must offer parents opportunities for involvement in their child's PreK program. However, these opportunities are determined locally.
- <sup>14</sup> Transition to kindergarten activities are determined locally, however, all activities need to be evidence-based per ESSA.
- <sup>15</sup> Stakeholder groups are in the process of defining state policy for early childhood DLL.
- <sup>16</sup> Vermont Childcare Licensing Regulations require that children are provided opportunities for moderate-to-vigorous play and gross motor activity outdoors for at least 60 minutes per day (Section 6.1.1.2.1). Licensed teachers are required to align curriculum including health, motor, physical activity, and outdoor movement opportunities with the Vermont Early Learning Standards (VELS). This is assessed through our state approved child progress monitoring system.
- <sup>17</sup> Vermont has adopted TS GOLD as its child progress monitoring measure. TS GOLD is aligned with VELS. The Vermont Agency of Education (VAE) is providing technical assistance and training to school districts and private pre-K programs on VELS, TS GOLD, CLASS, ASQ-3, ASQ-SE, curriculum, etc.
- <sup>18</sup> Curricula is selected on a local basis. However, in compliance with ESSA, all curricula need to be evidence-based. Detailed guidance, materials developed by the state, and direct training or technical assistance by state and regional staff are made available to local providers. Additionally, programs can access funding to support professional development.
- <sup>19</sup> All licensed teachers in public settings are required to have a BA. In nonpublic settings, at least one teacher who holds a BA/MA and a valid VAE educator license with an endorsement in either ECE or early childhood special education, must be on site and physically present to oversee and ensure that curriculum is aligned with the VELS and PreK instruction is provided by the classroom teacher during designated PreK hours. The licensed teacher must be present for the ten hours of PreK education paid for by tuition from districts.
- <sup>20</sup> Vermont has teacher associates and teacher assistants, both of whom are required to have a high school diploma or GED and preservice training in early childhood development or education.
- <sup>21</sup> Additional PD hours may be required by specific schools on a locally determined basis.
- <sup>22</sup> Vermont does not currently require coaching as a PD component, however, it is frequently utilized within VT's PD system and teachers who are identified as specifically in need of coaching support are required to utilize it. There are multiple PD offerings that include coaching to support and increase implementation of evidence-based practices in the early childhood setting. Additionally, teachers working under Provisional Licenses must be mentored and supervised during the two-year period of the Provisional License by a professionally licensed Vermont educator.
- <sup>23</sup> The annual rate for the PreK education tuition voucher is \$3,445. Act 166 requires school districts to fund school-operated PreK programs as well as make payments to offset tuition costs for families whose children attend a private PreK program.
- <sup>24</sup> The Ready for Kindergarten! Survey is a required Kindergarten assessment and was administered in fall of the 2018-2019 Kindergarten year. Although PreK programs do not directly administer the survey, the data is utilized to assess children's school readiness at entry to Kindergarten and to inform PreK programming. Programs also use the Ages and Stages Questionnaire (ASQ-3) screening tool. For more information, see https://education.vermont.gov/student-support/early-education/assessment
- <sup>25</sup> ECERS and CLASS are incorporated into annual PD training opportunities targeted toward both public and private programs. As part of our Step Ahead Recognition System (STARS), the results of these classroom observations are considered for program improvement and increased STARS level.
- <sup>26</sup> The 2019-2020 school year marks the first year of PreK monitoring site visits through the implementation of Vermont's new PreK monitoring system.

#### VIRGINIA - VIRGINIA PRESCHOOL INITIATIVE (VPI)

- <sup>1</sup> The Virginia Department of Education recently established the Division of School Readiness, under which is the Office of Early Childhood. As one of the VDOE's three divisions, Early Childhood has gained an increased role in the strategic planning for the Department. The Office of Early Childhood now oversees the administration of VPI, Early Childhood Special Education (IDEA funded) and the PDG B-5. This year Virginia was awarded \$9.9 million through PDG B-5 to support the work of unifying early childhood in Virginia through increased quality and access. As part of the PDG B-5 grant, the VDOE has increased the Office of Early Childhood to now be comprised of ten full time employees. Leadership changes have taken place in the instatement of Jenna Conway, the Commonwealth's first Chief School Readiness Officer, a joint position between the Governor's Office and the VDOE, and Erin Carroll was hired as Director of the Office of Early Childhood at the Virginia Department of Education.
- <sup>2</sup> In building a unified system, some positions require/prefer candidates with a background in ECE, and some positions may not hold the same requirement/preference.
- <sup>3</sup> State staff participate in local, state, and national professional development opportunities related to building a statewide unified early childhood system and other related ECE topics. State staff attend a variety of conferences and state-run professional development opportunities, as well as conduct peer learning amongst the team. State staff are trained in classroom observation tools, such as the CLASS, and participate in curricular reviews to maintain understanding of quality instructional materials.
- <sup>4</sup> The State contracts with University of Virginia for PALs-Pre-K, external CLASS preschool observations, and individualized consulting regarding professional development planning and supports. Site level monitors are contracted to assist with VPI Monitoring.
- <sup>5</sup> There are several self-assessments and evaluations that take place to support the administration of state pre-K. In 2018-20109 the VDOE was requested to submit

Virginia's Plan to Ensure High Quality Instruction in All VPI Classrooms to the state legislature, which provided an assessment of practices and a plan for improving quality. Since then the VDOE has implemented CLASS observations for all VPI classrooms, which are conducted once every two years by external observers (though Divisions are encouraged to complete local observations more frequently). These CLASS observations have provided a basis for self-evaluation of the quality of teacher-child interactions within VPI programs, and have informed the professional development supports provided this year. Additionally, the VDOE has set forth the expectation that programs implement an aligned and comprehensive curriculum, selected from a set of pre-approved options. The VDOE has monitored the increase in use of curriculum to designate professional development supports. Finally, the VDOE completes a number of analyses and reports to monitor program change over time including legislative VPI Income Reports and VPI Eligibility Reports.

- <sup>6</sup> 128 of 135 school divisions are eligible for state VPI funds. Of those 128 eligible divisions, 123 provide VPI services.
- VPI funds are available to school divisions where there are at-risk 4-year-olds not served by Head Start. School divisions can choose whether or not to take the funds.
- <sup>8</sup> Virginia's PDG slots, called VPI+, were provided in VPI classrooms; however, the slots were not included in any state VPI enrollment counts as these slots were only funded by the federal grant.
- <sup>9</sup> The 2019 General Assembly provided \$6,139,559 to sustain PDG funded slots in school year 2019-2020. In 2018-2019 1,485 PDG slots (called VPI+ in Virginia) were filled with at-risk four-year-olds. In the 2019-2020 school year, over 1,485 of these slots have been sustained and filled with at-risk four-year-olds across the 13 communities that participated in the PDG (VPI+) grant.
- <sup>10</sup> A minimum of three hours per day is required for part-day programs. School-day programs are required to operate for a minimum of 5.5 hours per day.
- <sup>11</sup> Eligibility for VPI is based on: (1) family income at or below 200% of FPL, (2) homelessness, (3) student's parents or guardians are school dropouts, or (4) family income is less than 350% of FPL in the case of students with special needs or disabilities. A total of 15% of slots can be filled using locally determined criteria. Children must meet at least one risk factor, including income, to be eligible.
- <sup>12</sup> The Appropriation Act language does not mandate meals. All programs are encouraged to provide access to healthy meals and snacks to all students.
- <sup>13</sup> Vision and Hearing are required through state legislation. Immunizations and physical exam are included in the program guidelines.
- <sup>14</sup> It is a local decision as to who screens and refers and when. The state does not specifically require, but encourages the programs to refer for services as needed.
- <sup>15</sup> All programs follow state pre-elementary statute and regulations. School districts partnering with Head Start programs must follow federal Head Start requirements. Support services include parenting support or training, health services for children, and nutrition information.
- <sup>16</sup> VPI programs should have an intentional plan for implementing meaningful parental involvement and family engagement strategies in the areas of 1) building a community of respect that considers the various cultural, racial, and linguistic backgrounds of parents and caregivers, 2) promoting parenting skills and coaching parents as their children's first teacher, and 3) listening to parents feedback and building partnerships with them. At minimum, VPI programs should seek to schedule parent-teacher conferences at least twice a year, as well as consider strategies for ongoing routine communication, such as newsletters, family engagement apps, or recurring family-school activities.
- <sup>17</sup> The VPI program guidelines require programs to complete activities from the following strategies: collaborative meetings between preschool and kindergarten teachers, student visits to kindergarten, transitioning to kindergarten toolkits for parents, and providing engaging kindergarten registration/orientation meetings for parents. Additionally, preschool teachers are able to participate in training on the Virginia Kindergarten Readiness Program, Virginia's kindergarten screening assessment which is shared with families.
- <sup>18</sup> Virginia expanded the VPI Guidelines for DLL in 2019-2020.
- <sup>19</sup> Virginia is currently working on a document that will unify all standards for children birth through five regardless of setting.
- <sup>20</sup> The Early Learning Standards are being updated to include college and career ready standards for preschoolers.
- <sup>21</sup> The State mandates the use of the Phonological Awareness Literacy Screening tool.
- <sup>22</sup> The VDOE has provided a list of approved curriculum with instructions to implement an approved curriculum no later than the 2020-2021 school year.
- <sup>23</sup> Nonpublic employers determine required credentials and specializations. In Virginia, all teachers have at least a CDA and 97% of teachers have a BA or higher. School divisions determine training and specialization requirements for assistant teachers. The instructional lead, who must hold a BA and appropriate specialized training, supervises the classroom teachers and is responsible for management and oversight of the program curriculum and instructional practices.
- <sup>24</sup> Lead teachers in public schools VPI programs are required to have a VA license with a pre-K endorsement. A teacher with an Early Childhood Special Education endorsement AND an Early Childhood Add-On Endorsement is permitted to teach VPI. Nonpublic employers determine required credentials and specializations. In Virginia, all teachers have at least a CDA and 97% of teachers have a BA or higher. School divisions determine training and specialization requirements for assistant teachers. The instructional lead, who must hold a BA and appropriate specialized training, supervises the classroom teachers and is responsible for management and oversight of the program curriculum and instructional practices.
- <sup>25</sup> State guidance requires all 15 clock hours in specific topics related to early childhood education. This includes health and safety.
- <sup>26</sup> The VDOE contracts with the University of Virginia to provide professional development planning support. In 2018-2019, VPI programs were provided intensive professional development on using data to inform teacher feedback protocols and make professional development selections. This year, every VPI program has been assigned a PD Consultant. The PD Consultants are reviewing PD plans for all divisions and provided one-on-one coaching and follow up to improve PD goal setting, using a research based, Virginia-developed, rubric.
- <sup>27</sup> All classrooms receive at least one CLASS observations every two years from an external observer. This results from this observation are provided as part of a detailed feedback report with guidance on next steps. All VPI program coordinators have been trained to provide action planning and feedback based on these observation reports. Additionally, VPI programs have been encouraged to begin providing local CLASS observations at least twice a year. Next year this will be required for all VPI programs. External observations are used to provide a statewide baseline and in the future may be used to measure the accuracy of local observers.
- <sup>28</sup> State lottery funds are used for VPI. The total spending reported may not fully represent actual total VPI spending as these figures account for the state contribution plus the local required match. Localities can spend more local funds on VPI than their match requires, but data are not available. The state funding formula for the VPI provides a per-pupil rate of \$6,326, of which state pays a portion and requires a local match based on the composite index of local ability to pay. The local match is capped at half the per-pupil amount. Funds are provided to localities based on the number of at-risk 4 year-olds not served by Head Start. VPI funding for each biennium is based on projected Kindergarten enrollment, the number of four-year-olds served by Head Start, a division's free lunch eligibility percentage, and composite index. These factors are updated in the formula each biennium.
- <sup>29</sup> Before beginning live observations, all observers were required to recertify with a pass rate of 85% overall. Across the observation window, inter-rater reliability checks occurred through regular double-coding sessions as well as weekly video coding calibrations, and 10% of the Spring 2019 CLASS observations were double-coded. Altogether, these robust approaches promoted inter-rater reliability, safeguarding the value and utility of baseline external CLASS ratings.
- <sup>30</sup> The VPI monitoring process takes place over a two-year period (first year desk review with self-study and improvement plan, second year onsite visit with follow-up from year 1) for all VPI programs and occurs once every four years.

#### WASHINGTON - EARLY CHILDHOOD EDUCATION AND ASSISTANCE PROGRAM (ECEAP)

- <sup>1</sup> The Department of Early Learning merged into the new Department of Children, Youth, and Families on July 1, 2018.
- <sup>2</sup> State pre-K administrative staff also have expertise in trauma informed care, family engagement, early learning environments, executive function, behavior management and support, interactions, and program licensing. Three staff members who have a formal background in early childhood education (ECE), but were not formally teachers, worked as family support staff within in state and federal early childhood education programs. One staff member who has a formal background in ECE, but was not formally a teacher, worked as a mental health specialist in a combined ECEAP/Head Start program. Most state positions related to data coordination and program operations, such as contract management, that do not require a background in ECE.
- <sup>3</sup> Staff are given professional learning opportunities in preschool curricula and assessments, coaching, Haring Center for Inclusive Education Internships, Mobility Mentoring, executive function, plain talk, tribal government relations, racial equity, and state and national early learning conferences.
- <sup>4</sup> The ECEAP Administrator has direct oversight over the state program and reports to the Early Learning Programs Director. The previous ECEAP Administrator is now the

Early Learning Programs Director and is an authorizing official in the agency, which is a division within the Department of Children, Youth, and Families.

- <sup>5</sup> ECEAP participates in the Partnership for Pre-K Improvement funded by the Bill and Melinda Gates foundation and coordinated by the Ounce of Prevention. The completed assessment is posted on the DCYF website and resulted in five areas of improvement for ECEAP. Robust planning, implementation, reflection and improvement has occurred as a result of this work.
- <sup>6</sup> Of the remaining two counties, one is served by Head Start and the other is sparsely populated.
- <sup>7</sup> Slots are awarded through open competitive RFPs. The criteria include prioritizing new slots in communities that are currently underserved by ECEAP and Head Start.
- <sup>8</sup> A total of 595 ECEAP children are counted toward Head Start Non-Federal Share and reported on the Head Start PIR as Non-ACF Funded Enrollment. No child is supported with both ECEAP and Head Start funding simultaneously.
- \* Enrollment in tribal sites was included in the Other Public Settings category. Enrollments in non-profit sites were included in the Private Settings category.
- <sup>10</sup> Washington has four operating schedule options: (1) old part-day model at 2.5 hours per day minimum and 320 hours per year; (2) new part-day model (beginning with slots awarded in 2015) at 3 hours per day minimum and 360 hours per year; (3) full school-day model at 5.5 or more hours per day and 1,000 hours per year; and (4) extended day at 10 or more hours per day and 2,370 hours per year. Full school-day programs must be four or five days per week and extended-day programs must be five days per week. A typical part-day program operates three hours per day, three or four days per week for the school year. Many children in wrap around child care at the same site are not counted in the school day category because ECEAP program standards are not in operation during those hours. In 2019-2020, all part-day model classes require a minimum of three hours per class session.
- <sup>11</sup> In 2018-2019, 20 classes met two days per week (part-day model, with longer hours and a three-day class sharing the room). A total of 87 classes met three days per week, 638 classes met four days per week, and 196 classes met five days per week.
- <sup>12</sup> Children are eligible for ECEAP if they are at least 3-years-old, but not yet 5-years-old, by August 31 of the school year, and meet one of the following criteria: (1) Returning to the same ECEAP Contractor from the previous school year; (2) Qualified by their school district for special education services. All children with a school district IEP meet this requirement; (3) Receiving Child Protective Services or Family Assessment Response Services; (4) From a family with income at or below 110% FPL; (5) From a family with income that exceeds 110% FPL and is impacted by specific developmental or environmental risk factors determined by DCYF to be linked by research to school performance.
- <sup>13</sup> A priority point system based on a combination of income and other risk factors is used to determine eligibility and priority for enrollment in the limited slots. Additional risk factors include: expulsion due to behavior, in kinship care, single parent, transferring from Head Start or Early Head Start, parent deployed to combat zone in last year, parent incarcerated, mental illness, health care access, or migrant status.
- <sup>14</sup> Contractors offering sessions lasting less than three hours must provide breakfast or lunch. An additional snack or meal must be offered when round-trip transportation extends the time children are away from home by an hour or more. For class sessions lasting between three and five hours, one meal and one snack must be provided. For class sessions lasting more than five and up to nine hours, one meal and two snacks or two meals and one snack must be provided. For class session lasting more than nine hours, two snacks and two meals, or three snacks and one meal must be provided.
- <sup>15</sup> Parent involvement activities include quarterly parent-teacher conferences, as well as a variety of opportunities for ECEAP families to volunteer, connect with other families, learn about parenting, and grow leadership skills. Opportunities offered must include voluntary participation in classroom, site, community, family, committee, and leadership activities. Contractors must provide written materials to parents, such as a parent handbook or calendar, to inform parents of program opportunities and policies. Contractors must write and implement a plan to encourage involvement from all families, including but not limited to families whose primary or home language is not English, parents or guardians working full time, fathers or father figures, family members who are not living at home, including deployed or incarcerated parents or guardians and other underrepresented families as applicable. Contractors must ensure that participation in family engagement opportunities is encouraged, but is not a condition of a child's enrollment. Contractors must select and provide family engagement opportunities based on enrolled families' expressed interests. See ECEAP 2018-19 Performance Standards for more information.
- <sup>16</sup> Contractors must write a kindergarten transition plan with an annual schedule including activities to assist children and families in the transition from ECEAP to kindergarten, information-sharing about local kindergartens and discussion during parent-teacher conferences to help families understand their child's progress towards kindergarten readiness. Contractors must coordinate with schools in their service areas to plan joint family events when possible, connect ECEAP families to school kindergarten readiness events provided by schools, inform ECEAP families of kindergarten registration processes, build relationships with kindergarten teachers to promote successful transitions, exchange child information, such as child assessments, with parent permission.
- <sup>17</sup> Contractors must ensure a culturally relevant curriculum that supports ongoing development of each child's home language, while helping each child learn English. Contractors must ensure teaching staff: (1) Use Teaching Strategies GOLD Online for their child assessment tool. Staff must enter and maintain accurate information in TS GOLD; (2) Complete the Home Language Survey on all ECEAP children, and assess the child's English language acquisition, if indicated, using TS GOLD objectives 37-38. Contractors must have written policies and procedures for recruitment and selection of staff and encourage applicants who reflect the ethnicity, culture, and language of children and families served. Materials and equipment must reflect the daily life, family culture, and language of enrolled children and the diversity found in society, while being respectful of the cultural traditions, values, and beliefs of enrolled families. In 2018-2019, ECEAP began collecting child level data on English proficiency and class level data on approaches to dual language learners. ECEAP is currently analyzing this data as it works towards related policy.
- <sup>18</sup> The daily routine must include outdoor or large motor time. No specific number of hours are required.
- <sup>19</sup> When ECEAP children are served by school district bus service, transportation is regulated by the Office of Superintendent of Public Instruction minimum standards. If transportation of children in non-school district vehicles occur, they must follow specific ECEAP safety standards.
- <sup>20</sup> The ELDS were completed in 2012 and Head Start Early Learning Outcomes Framework was completed in 2015, so there is not complete alignment.
- <sup>21</sup> Contractors must use an approved, comprehensive, research-based curriculum (Creative Curriculum or HighScope). The state purchases full sets of either curriculum for each classroom. If an ECEAP contractor wishes to use an alternative research-based curriculum they must complete the Alternative Curriculum Approval Form. The contractor must ensure staff supporting teachers implementing Creative Curriculum attend a Coaching to Fidelity training provided by UW Cultivate Learning staff. The contractor must ensure ECEAP lead teachers participate in the state's in-person curriculum training.
- <sup>22</sup> All persons serving in the role of ECEAP lead teacher must meet one of the following qualifications: (1) An associate's or higher degree with the equivalent of 30 college quarter credits in early childhood education. These 30 credits may be included in the degree or in addition to the degree; or (2) A valid Washington State Teaching Certificate with an endorsement in Early Childhood Education (Pre-K-Grade 3) or Early Childhood Special Education.
- <sup>23</sup> All persons serving in the role of ECEAP assistant teacher must meet one of the following qualifications: (1) Employment as an ECEAP assistant teacher in the same agency before July 1, 1999; (2) The equivalent of 12 college quarter credits in early childhood education; (3) Initial or higher Washington State Early Childhood Education Certificate (a 12 credit module equivalent to a CDA); or (4) A current Child Development Associate (CDA) credential awarded by the Council for Early Childhood Professional Recognition.
- <sup>24</sup> Lead teachers and family support specialists must complete a minimum of 20 hours of professional development (PD) per year, such as workshops or classes, but not including individual mentoring. Assistant teachers must complete a minimum of 15 hours of professional development (PD) per year, such as workshops or classes, but not including individual mentoring.
- <sup>25</sup> The state requires individualized annual PD plans for any lead or assistant teacher who does not yet full meet the required qualifications for their position.
- <sup>26</sup> Each ECEAP contractor must provide, or have access to, a practice-based coach trained on the Early Achievers Coach Framework to: (1) Support rating readiness and ongoing continuous quality improvement. (2) Assist the Contractor in identifying goals and making quality improvement plans to achieve goals. (3) Assist the Contractor in completing remedial activities within the identified timeline, when applicable. Whether assistant teachers are involved with the coach may vary by local decision. Coaches are required to do what is necessary to support each site to attain or maintain a level 4 or 5 in Early Achievers-Washington's QRIS.
- <sup>27</sup> The frequency of coaching/mentoring varies by ECEAP contractor and site needs. It is not specified in statewide requirements.
- <sup>28</sup> In 2018-2019, the state child care workforce development technical workgroup released a report to the Governor and legislature with recommendations for a competitive compensation package comparable to K-3 educators, access to a state-sponsored substitute pool and expansion of Working Connections Child Care (WCCC) eligibility. The recommendations support increased child care workforce wages, reduce turnover, enable child care providers to recruit more qualified educators, and maintain the diversity of the current workforce.
- <sup>29</sup> In addition, WA received \$85,760 from Partnership for Pre-K Improvement funded by the Bill and Melinda Gates foundation and coordinated by the Ounce of Prevention. These funds paid for a project position of Early Learning Management System (ELMS) Product Owner.

- <sup>30</sup> Formal observations by University of Washington (UW) are done as part of the QRIS rating, every three years, using ERS and CLASS. Coaches conduct structured observations at their discretion in between formal QRIS ratings using these same tools. Coaches are strongly encouraged to attend reliability training in ERS and CLASS.
- <sup>31</sup> In 2018-2019, ECEAP continued to require child care licenses for all ECEAP sites with the exception of sites operated by a government entity (school districts, county and city governments) that are exempt from the requirement. Licensed sites are monitored annually for compliance with child care licensing requirements. ECEAP contractors are scheduled to be monitored by DCYF ECEAP staff every 4 years. When visiting a contractor 60% of sites are visited. ECEAP sites are visited based on risk assessment, which may indicate more frequent or less frequent visits because a representative sample of contractor sites are visited. In the future, it is anticipated that all sites will be visited annually by child care licensors.

#### WEST VIRGINIA - West Virginia Universal Pre-K

- <sup>1</sup> The West Virginia Department of Education (WVDE) is responsible for the West Virginia Board of Education (WVBE) Policy 2525 overseeing WV Universal Pre-K. However, the WVDE Office of Early & Elementary Learning works collaboratively with the West Virginia Department of Health and Human Resources (WVDHHR) and the West Virginia Head Start State Collaboration Office to implement WVBE Policy 2525.
- <sup>2</sup> A background in ECE is required for the state Pre-K Coordinator, School Readiness Coordinator, and Curriculum and Professional Development Coordinator.
- <sup>3</sup> Opportunities are based on individualized needs and job priorities. Professional learning opportunities have included coaching, fiscal/school aid funding, educational leadership, data-driven decision making.
- <sup>4</sup> In West Virginia's collaborative model, all students are considered enrolled in public settings. All settings are required to meet all requirements of WVBE Pre-K Policies (2525 and 2520.15). The total count includes 1,150 3-year-olds who are eligible with an IEP. An additional 1,616 3-year-olds (also referred to as in the exclusion category) enrolled in pre-K through collaborative programs (such as Head Start or child care) were not included in the enrollment total. Children in the exclusion category are funded by a collaborating partner but participate in pre-K funded classrooms when space is available. Children under 3 are those who transition into the pre-K program through IEP eligibility and usually transition from a Birth-to-Three program. These children are 3 after the eligibility cut-off date. The enrollment decrease may be attributed to change in pre-K enrollment cut-off date from prior to September 1 to prior to July 1 beginning with the 2018-2019 school year.
- <sup>5</sup> Each pre-K classroom, including special needs classrooms, must provide at least 1,500 minutes of instruction per week and 48,000 minutes of instruction annually. The number of hours per day is determined locally with a minimum of 25 hours per week. Programs must operate no fewer than four days per week to meet annual and weekly operational requirements. No programs are part-day; however, children may attend part-day, as determined by IEP teams. That is the case for the 501 children reported to be in part-day programs.
- <sup>6</sup> During the 2017 state legislative session, a bill was signed into law, which amends West Virginia code regarding pre-K and kindergarten age eligibility. These changes adjust the early childhood education program age attainment date requirement from age four prior to September 1 to age four prior to July 1 for pre-K enrollment, with the July 1 date becoming enforceable with the 2018-2019 school year. For kindergarten enrollment, the changes adjusted the age attainment date from age 5 prior to September 1 to age 5 prior to July 1 for, with the July date becoming enforceable with the 2019-2020 school year. Children who are 5 years old prior to September 1 shall be enrolled in kindergarten, unless assessment data can determine that kindergarten placement for that child is not in the child's best interest. The WV Pre-K Child Assessment System data can be utilized for 5-year-old children previously enrolled in WV Pre-K; alternative assessment data will be necessary for 5-year-old children who are newly enrolled. Local school districts can allow for early entrance to kindergarten based on an assessment.
- <sup>7</sup> The maximum class size is 20 children as long as there is 35 square feet of useable space per child available. The maximum staff-child ratio is 1-10; however, two adults must be present with children regardless of class size.
- <sup>8</sup> For children enrolled in a WV Pre-K classroom, breakfast and lunch must be provided. Meals in community programs may include lunch and snack, rather than breakfast and lunch if a classroom's regular operation times occur when breakfast is not required.
- <sup>9</sup> The full physical exam must examine neurological functions, head, eyes, nose, lungs, abdomen, back, strabismus, ears, heart, skin, reflexes, neck, throat, and pulse.
- <sup>10</sup> WV Pre-K classrooms must incorporate meaningful ways of communicating with and involving parents/guardians that includes at a minimum: (1) opportunities for parents/guardians to participate in decision making about their child's education through a minimum of two documented face to face conferences annually with each child's parents/guardians. Home visits are recommended for these conferences; (2) documented methods of communicating with parents/guardians such as newsletters, child activity reports, phone calls, home visits, e-mail and conferences; (3) services to children and their families necessary to support children as they transition into, participation in, and transition out of the program; (4) services for children who come from homes where languages other than English are spoken, support services pursuant to Policy 2419 are provided in accordance with the needs specified in the child's IEP for preschool children with disabilities who are integrated into the program; and (6) classrooms that are open to parents/guardians and where parents/guardians are encouraged to participate in classroom activities.
- <sup>11</sup> Health services for children are based on needs, as determined by specialized health care plans coordinated with school nurses, when necessary.
- <sup>12</sup> Each county collaborative early childhood team must have a written plan for transitioning children into WV Pre-K and out of WV Pre-K into kindergarten, as described in WVBE Pre-K Policy 2525, that includes: (1) opportunities for children and their family to visit the setting into which the child is transitioning; (2) provision of written information to parent/guardian as appropriate about WV Pre-K or kindergarten registration and what to expect in WV Pre-K or kindergarten; (3) an opportunity for teachers/providers in the WV Pre-K system and the kindergarten program in that county to meet at least annually to discuss how to facilitate successful transition and support the reciprocity of readiness practices; (4) a county system for transferring assessment data, including but not limited to the WV Pre-K Child Assessment System Kindergarten Transition Report, for each child who has participated in an eligible program to the kindergarten teacher to assist the kindergarten teacher in identifying areas of development and areas for growth to meet the individual needs of each child; (5) policies and procedures for the transition of children with IEPs into and out of the WV Pre-K to ensure compliance with state and federal requirements; and (6) county collaborative early childhood team transition plans shall utilize best practices for successful transitions, including the Ready, Set, Go! WV School Readiness Framework. The framework and is accessed at https://wvde.us/early-and-elementary-learning/ ready-set-go-wv-school-readiness/
- <sup>13</sup> WVBE Policy 2417: Regulations and English Language Proficiency Standards for English Learners, addresses supports for dual language learners (DLL). This policy requires state pre-k programs have an approved written plan for supporting children who are DLL. Additional funding is allocated to support programs serving children who are DLL.
- <sup>14</sup> WVBE Policy 2525 requires one hour of outdoor time daily, weather permitting. A combination of indoor and outdoor gross motor time may be utilized when weather conditions are conducive. Gross motor time is considered instructional time.
- <sup>15</sup> In WV Universal Pre-K programs, transportation is considered a support, not a mandated service, unless it is a related service for children with disabilities in accordance with state and federal requirements.
- <sup>16</sup> The Early Learning Standards Framework: Content Standards and Learning Criteria for West Virginia Pre-Kindergarten were replaced with WVBE Policy 2520.15: West Virginia Pre-K Standards (Ages 3-5) Effective July 2019. The WV Pre-K Standards Resource Booklet for Universal Pre-K was provided as a support document for the revised West Virginia Pre-K Standards (Ages 3-5). It includes standards and alignments. It can be accessed at https://wvde.us/wp-content/uploads/2019/05/ PKStandardsBookletUPDATE-Final-May-2019.pdf. Content related to cultural awareness and supports for children's home language are located in the Foundards effective during the 2018-2019 school year). Content related to cultural awareness and supports for children's home language are located in the Guiding Principles of the WV Pre-K Standards (Ages 3-5) and include foundations and descriptions (standards effective 2019-2020 school year).
- <sup>17</sup> For a copy of the 2015 standards, please email the NIEER Yearbook team.
- <sup>18</sup> The West Virginia Pre-K Early Learning Standards Framework (WV ELSF) Professional Development System is a statewide PD system designed for all early childhood educators, administrators and families as part of WV Universal Pre-K. The system provides content which is research-based and aligned with the WV Early Learning Standards Framework and the WV Pre-K Child Assessment System. This system is available in the following domains: Language and Literacy, Math and Science, Arts and Physical Development, and Social and Emotional.
- <sup>19</sup> The West Virginia Early Learning Reporting System: Pre-K (WV ELRS: Pre-K), inclusive of the Early Learning Scale, must be utilized with all children enrolled in WV Pre-K programs, as per WVBE Policies 2520.15 and 2525.
- <sup>20</sup> Teachers employed by nonpublic schools must hold a minimum of a BA and either certification or a Community Program Permanent Authorization. A small percentage of teachers hired before 2013 (when policy changed to require all new teachers hold a BA) have an AA.

- <sup>21</sup> All assistant teachers must have a CDA or equivalent, determined by the WVBE. The Early Childhood Classroom Assistant Teacher Authorization is a license required for all pre-K and kindergarten assistant teachers who complete a CDA or state equivalent.
- <sup>22</sup> State policy requires all county WV Pre-K staff, including teachers and teacher assistants/aides/paraprofessionals, to participate in at least 15 hours of staff development annually, based on the needs determined in the county continuous quality improvement process. Policy 5500.02 County Service Personnel Staff Development Councils provides guidance for the support and delivery of PD for service personnel, including pre-K assistant teachers. The policy requires coordination of 18 hours of job related staff development annually.
- <sup>23</sup> An orientation for new staff in a WV Pre-K classroom will be provided within the first 30 days of employment that includes a review of: Policies 2525 and 2520.15; classroom operational requirements; policies and procedures for confidentiality and information disclosure; behavior management; reporting child abuse and neglect and emergencies; policies and procedures for basic sanitation and infection control; policies and procedures for safety, including prevention of injury both indoors and outdoors; fire safety, including the use of fire extinguishers; and training in abuse recognition and prevention. Existing staff members shall be knowledgeable of the above policies and procedures.
- <sup>24</sup> The WV Educator Evaluation System was developed using The Framework for Teaching (Danielson Group). All public school principals must complete the ongoing annual process with teachers in accordance with WVBE Policy 5310: Performance Evaluation of School Personnel. Assistant Teachers must have a PD plan that is linked to predetermined needs, reflect program goals and policies, and include a systemic evaluation process. All classroom staff employed by collaborating child care centers must have a PD plan that includes staff evaluation in the process in accordance with state child care licensing regulations. PD and evaluation formats are designed by the Child Care Directors. Head Start Performance Standards require grantees to maintain a system of training and PD for all collaborative staff employed by Head Start. Tools are determined by each partnering Head Start Grantee.
- <sup>25</sup> All Lead Teachers are required to have a minimum of a bachelor's degree; however, data is not available on various education levels.
- <sup>26</sup> All teachers (lead and assistant) employed as Public School employees are required by state code to receive the same salary and fringe benefits as K-12 lead teachers. Nonpublic school employees in collaborative programs receive salaries and fringe benefits according to program with which they are employed.
- <sup>27</sup> WV Universal Pre-K is included in state aid funding. It is allocated as part of the K-12 state aid funding process and is the same for pre-K through grade 12 students. WV School Aid funding is determined by enrollment totals on October 1st annually.
- <sup>28</sup> County board of education receive state aid funding. The LEA must provide sufficient assistance/funding to a collaborative community partner to enable the partner to offer services that meet this policy at no cost to parents and at no deficit to the program. In calculating costs and resources, the county collaborative team should consider a number of issues and costs, such as personnel, facilities, materials and equipment, curriculum, needed improvements, and professional development. A budget and cost allocation worksheet must be completed for each collaborative pre-k classroom as part of the collaborative contract to illustrate specific costs and allocations of contracts.
- <sup>29</sup> All collaborative partners with county boards of education must hold a current child care center license in order to participate in WV Pre-K. Faith-based centers must exclude religious content during designated public pre-K hours.
- <sup>30</sup> Counties may use PALS in addition to the ELS. West Virginia requires assessment reports for physical health and development and the arts based on the WV Early Learning Standards Framework: Content Standards and Learning Criteria for West Virginia Pre-Kindergarten. West Virginia offers PALS to all counties who wish to utilize it for pre-K in addition to the ELS. The state pays costs of PALS training and materials.
- <sup>31</sup> The West Virginia Universal Pre-K Health and Safety Checklist must be conducted in all pre-K classrooms within 45 calendar days of the first day of school, annually. Additionally, state policy requires each county to develop and maintain a continuous quality improvement process that utilizes annual classroom observations such as ECERS or CLASS, and aggregated child assessment data in programmatic decision-making. Some use their curriculum implementation checklists (High/Scope PQA or the Creative Curriculum Fidelity Tool Administrator Checklist) and alternate years with CLASS or ECERS. Classroom observation tools are locally determined.
- <sup>32</sup> Each district is required to maintain a continuous quality improvement process that includes an annual plan that utilizes data from classroom observation results and aggregated child assessment data for program planning and professional learning. Each district must participate in a Pre-K Program Review that is conducted by the state Pre-K Steering Team. The continuous quality improvement process and program records are reviewed during these program reviews. Follow-up is conducted prior to three years, as necessary. Districts can also request state technical assistance to support implementation of WV Universal Pre-K, classroom observations, and professional learning based on the identified needs determined through the CQI process.
- <sup>33</sup> Each district is required to conduct a formal classroom observation annually, in addition to site visits at the beginning of the school year for completion of the WV Universal Pre-K Health and Safety Checklist. Results from classroom observations must be included in their continuous quality improvement process, along with aggregated child assessment data. This information is utilized to determine individualized supports for teacher, as well as programmatic professional learning opportunities.

#### WISCONSIN - Wisconsin Four-Year-Old Kindergarten (4K)

<sup>1</sup> The core early childhood consultant is required to have a background in ECE. Team supervisors and Division leaders are not.

- <sup>2</sup> Internal professional development (data collection and analysis, learning series-equity, optional communities of learning); Statewide workshops and conferences; National conferences
- <sup>3</sup> The enrollment number reflects the number of children reported by districts as enrolled in 4K. Data submitted by districts does not include an age breakdown. Districts can determine if they choose early enrollment by age, per their district policy.
- <sup>4</sup> School districts can contract with Head Start programs to implement 4K.
- <sup>5</sup> School districts are allowed to choose how they schedule their 4K programming. Some have full-day programming for two to three days a week, while others have halfday programming for four to five days a week. State funding is either a .5 or .6 FTE for membership count and state funds.
- <sup>6</sup> The state funds a total of 437 hours per year. Districts determine how many days per week the program operates. Districts must provide a minimum of 437 hours of direct instruction per year, or 349.5 hours of instruction plus 87.5 hours of parent outreach. Most programs are part-day, four to five days per week, but an increasing number of rural districts may offer school-day programs two or three days per week. State policies support partnerships with child care and Head Start to extend the number of hours per day or weeks per year. The 4K community approach models allow district contracts with child care, Head Start, and private schools. Additionally, most operating schedules are school year, but some districts extend the program through Head Start partnerships or local calendars.
- <sup>7</sup> The state law is that children are eligible for 4K if they are four years of age on or before September 1 of the school year, but it does allow districts to have early entrance policies. Districts that do allow this usually only enroll children who are three years of age by October or November upon parental request. Sometimes children with disabilities who are under four years of age are also counted if they were placed in 4K. Districts are also allowed to establish policies for maximum ages.
- <sup>8</sup> If a district offers 4K, it is open for all age-eligible children. No wait lists can exist.
- 9 There are no state requirements for class size or staff-child ratios. 4K programs partnering with child care or Head Start follow those requirements.
- <sup>10</sup> Head Start programs must follow Head Start requirements. If a school-based program operates more than 2.5 hours per day, it must provide a meal or snack through the school nutrition program.
- <sup>11</sup> Literacy screening is a state requirement. Children are required (with exceptions) to have immunizations and a medical examination that may include vision, hearing, blood pressure, etc. Developmental and psychosocial screenings are routine practice. Some districts provide vision screening.
- <sup>12</sup> If there are screening results of concern, it is recommended that follow-up information and possible referrals be made. Parents have a choice in deciding if they would like to pursue next steps.
- <sup>13</sup> Requirements depend on how the services are defined. Parent involvement is required when districts obtain additional funds for parent outreach. Referrals for special education are required as needed. State law requires referral to social services in cases of abuse or neglect. When districts partner with Head Start, they must provide services per federal Head Start standards.
- <sup>14</sup> The state does not have specific policies, however provides information and guidance regarding providing services to children who are dual language learners.
- <sup>15</sup> The amount of time is not specified, however the following is recommended: Math, social studies, science, health, physical education, art, and music should make up

approximately 10% each of the teacher-directed curriculum activities, for a total of 70% of the curriculum.

- <sup>16</sup> Transportation is required, however if a child is attending a program with wrap-around care or at community setting, districts are only responsible for transportation to the 4K portion of the programming.
- <sup>17</sup> The state does not have stand alone K-3 or college and career ready early grades standards. Infant and toddler standards are included in Wisconsin Model Early Learning Standards.
- <sup>18</sup> The state has a training and technical assistance system that includes cross sector trainers, a 15-hour training, and a variety of resources.
- <sup>19</sup> The state does not require child assessments; however, districts are encouraged to actively assess development to support and plan for ongoing learning. Districts are encouraged to align chosen assessment with the WI Model Early Learning Standards.
- <sup>20</sup> Provision of information is through early learning standards training, at conferences, through some technical assistance providers, and through web-based resources.
- <sup>21</sup> While the 4K programs are all under the administrative authority of the school, the school can contract with child care, Head Start, and/or private schools for 4K. The teachers in these community programs need to follow the public school requirements for personnel.
- <sup>22</sup> Assistant teachers can meet one of three requirements: (1) at least two years of higher education, (2) an AA or higher, or (3) meet a rigorous standard for quality through a state or local academic assessment regardless of degree. The requirements for assistant teachers in nonpublic settings reflect child care licensing regulations. School districts that are federal Head Start grantees may require assistant teachers to have an AA and assistant teacher license.
- <sup>23</sup> There are no statewide required hours for PD. Districts, however, may have their own requirements. These are not submitted to the Department of Public Instruction (DPI). Licensed teachers have the option of doing a performance-based system that includes writing PD plans, working with a mentor, and having a team review and approval. Educator effectiveness practices for licensed teachers involve individualized PD plans. For assistant teachers, requirements for individualized PD plans depend on the employing agency. If they are employees of the public school districts, then they do need to have individualized PD plans. If a community partner hires them, then evaluation is required, but the employer defines the format. It does not have to be an individualized PD plan.
- <sup>24</sup> For public schools, coaching and mentoring may be built into the state teacher effectiveness process, for those who choose to access the resources. For non-public schools, state policy requires that programs provide support as identified by the authorizing agency. For example, some programs are required to have embedded supports based on their Head Start Performance Standards or based upon the state child care QRIS.
- <sup>25</sup> Not known, however 4K teachers need to have at least a Bachelor's of Education but it does not need to be in EC. They can apply for a Provisional License and work toward the EC subject area. Provisional licenses are valid for three years.
- <sup>26</sup> The State does not require paid time for PD. Local districts can determine if they want to provide this within their own contracts.
- <sup>27</sup> The State does not require districts to have parity. Decisions for how and if districts want to do that are determined by each district.
- <sup>28</sup> IDEA is used to support special education costs for 4K pupils. McKinney-Vento, Title 1, and Title II are used but not directly for the 4K program. Federal HS grant and the state-funded HS supplement support actual Head Start programs, not 4k programs in public schools.
- <sup>29</sup> Additional information about funding: (1) The bulk of funding for 4K programs comes from state General/Equalization Aid (state's General Fund) and local property tax revenue. (More detail below). (2) All school districts receive "Per Pupil Aid" (state's General Fund), a flat dollar amount for each revenue limit member (i.e., pupils who are residents of the school district and for whom the district pays the cost of education). In 2018-19, that amount was \$654 per FTE member, regardless of grade level. (3) The 4k Start-Up Grant program (state's General Fund) provides state funding to school districts that are newly implementing a 4K program: up to \$3,000 per 4K pupil in the first year, and up to \$1,500 per 4K pupil in the second year. The grant funds are intended to replace local tax revenue that the district is not able to raise in the first two years of the 4k program, due to revenue controls on school districts that uses a three-year rolling average membership (pupils counted by the district). (4) School districts are eligible/participating districts (e.g., sparsity aid for small rural districts). The expenditures/total number of members [pupils] for which districts receive aid under these programs would include their 4K pupils, but the aid amounts are not split out by grade level. (Most state categorical aid programs are supported by the state's General Fund); one exception is the aid for school libraries [\$36.2 million in 2018-19], which is supported by the state's Common School Fund.)
- <sup>30</sup> .5 of a district's 1.0 FTE or .6 of a district's 1.0 FTE (includes additional hours for Parent Outreach)
- <sup>31</sup> The state requires screening for early literacy development; however, no specific tool is required. Screening instruments are a local decision.
- <sup>32</sup> Site visits depend upon where the 4K program is located. WI has 4K Community approach sites. Based on location (such as child care or Head Start)-programs may be monitored via the location's required regulations.

#### WISCONSIN - Wisconsin Head Start State Supplement

- <sup>1</sup> Staff have many opportunities to attend training in state and required federal travel.
- <sup>2</sup> Review of process, modification based on feedback, revise application to gather additional information.
- <sup>3</sup> One previous grantee relinquished their grant and the funding went for re-competition. These numbers include Tribal and Migrant Head Start programs all receiving state supplemental Head Start funds.
- <sup>4</sup> Funds are available to federal Head Start grantees in good standing choosing to implement the program.
- <sup>5</sup> The Wisconsin Head Start Supplement provided services for 791 children including 615 children in Head Start, seven children in Migrant and Seasonal Head Start, and 169 children in Early Head Start.
- <sup>6</sup> Enrollment by grantee type: three Cooperative Educational Services Agency, 22 Private or public agencies, five Public Schools, nine Tribal grantees
- <sup>7</sup> Programs follow the federal Head Start Performance Standards and the grant-approved program design.
- <sup>8</sup> Programs follow federal Head Start eligibility requirements and local selection criteria. Children must meet the federal Head Start income guidelines. Effective as of 2007, 35% of enrollment may be children whose family incomes are between 100% and 130% FPL after priority is given to children at or below 100% FPL. Income is the primary determinant of eligibility. However, children in foster care, as well as those who are experiencing homelessness, are also eligible. With a federal waiver, children eligible for free lunch are also eligible for the program. Regulations also allow 10% of the children to be over income and 10% with disabilities to be enrolled. Each Head Start grantee can prioritize risk in their selection process. Children with more risk factors have greater priority for enrollment. Head Start grantees establish their eligibility priorities.
- <sup>9</sup> The federal Head Start Performance Standards require that part-day programs provide children with at least one-third of their daily nutritional needs and school-day programs provide one-half to two-thirds of daily nutritional needs, depending on the length of the program day.
- <sup>10</sup> Screenings follow federal Head Start requirements. Medical screening is done by a physician that may be the family physician or arranged by Head Start. Referrals can include medical follow-up or referrals for evaluations under IDEA.
- <sup>11</sup> Per performance standards and licensing, as applicable.
- <sup>12</sup> WIDA the Early Years are aligned with the WI Model Early Learning Standards.
- <sup>13</sup> The state has a training and technical assistance system that includes cross sector trainers, a 15-hour training, and a variety of resources.
- <sup>14</sup> Provision of information is through early learning standards training, at conferences, through some technical assistance providers, and through web-based resources.
- <sup>15</sup> Teachers in the Head Start State Supplement programs are employees of the Head Start grantee and they must follow the federal Head Start requirements and local policies.
- <sup>16</sup> All agencies must have a Head Start grant in good standing to be eligible for the supplement.
- <sup>17</sup> Head Start does not require specific tools.

#### **GUAM** - Guam Department of Education Pilot Prekindergarten Program

- <sup>1</sup> The Guam Department of Education (GDOE) is a unitary school district, comprised of four regions. There is one Pilot Prekindergarten School in each of the four regions.
- <sup>2</sup> Professional Development (such as attendance at the NAEYC Professional Learning Institute).
- <sup>3</sup> Every three years, the Department of Education's Research, Planning and Evaluation Division provides an evaluation on the implementation of the Pilot Prekindergarten Program.
- <sup>4</sup> The Pilot Prekindergarten Program is voluntary.
- <sup>5</sup> All children enrolled in pre-K must complete a registration form, which includes a physical examination and a TB Clearance.
- <sup>6</sup> The 2018 Family Engagement Conference was held for the seventy-two (72) families participating in the Pilot Prekindergarten Program.
- <sup>7</sup> Each child registered in the Prekindergarten Program must have a home language screening form completed. Teachers may avail themselves of ESL Coordinators if DLL support is needed.
- <sup>8</sup> Pilot Prekindergarten Teachers meet monthly to talk about both instructional practices and program issues.
- <sup>9</sup> State funding for the Pilot Prekindergarten Program is targeted to address the Personnel and Fringe Benefit Category cost. The Department continues to leverage funding with other federal programs to provide training as well as technology support.
- <sup>10</sup> The State developed a Progress Report that identifies the various components that must be assessed on a semester basis. The components include: Language Arts/ Literacy; Mathematical Thinking, Scientific Thinking; and Physical Development & Health. Preschool Brigance Assessments are administered twice a year: a preassessment in August and a post-assessment in May.

# APPENDIX B: HEAD START DATA

## STATE-FUNDED HEAD START

STATE	State funding (Fiscal year 2019) <sup>1</sup>	State enrollment: additional funded slots for 3- and 4-year-olds (Program year 2018-2019) <sup>1</sup>
Alabama		
Alaska	Not reported	136
Arizona		
Arkansas		
California		
Colorado		
Connecticut	\$5,083,238	267
Delaware	Not reported	174
District of Columbia		
Florida		
Georgia		
Hawaii		
Idaho		
Illinois		
Indiana		
lowa		
Kansas		
Kentucky		
Louisiana		
Maine	\$3,124,038	0
Maryland	\$1,800,000	2
Massachusetts	\$9,600,000	135
Michigan	Not reported	48
Minnesota	\$11,112,490	1,202
Mississippi		
Missouri		
Montana		
Nebraska		
Nevada		
New Hampshire		
New Jersey		
New Mexico		
New York		
North Carolina		
North Dakota		
Ohio		
Oklahoma		
Oregon	\$74,436,226	7,829
Pennsylvania	\$59,177,799	6,545
Rhode Island	\$1,190,000	130
South Carolina	\$1,170,000	
South Dakota		
Tennessee		
Texas		
Utah		
Vermont		
Virginia		
Washington		
West Virginia	\$1.014.100	
Wisconsin	\$6,264,100	615
Wyoming		
50 States + DC	\$171,787,891	17,083
Guam		
Data sources	а	b

# APPENDIX B: HEAD START DATA (continued)

### FEDERAL HEAD START

Federal actual spending		Funded enrollment (Program year 2018-2019)²		American Indian/Alaska Native funded enrollment (Program year 2018-2019)²		Migrant & seasonal funded enrollment (Program year 2018-2019)²		Percent of children enrolled full-day, 5 days per week, all ages
STATE	(Fiscal year 2019) <sup>2</sup>	3-year-olds	4-year-olds	3-year-olds	4-year-olds	3-year-olds 4-year-olds		(Program year 20172018) <sup>3</sup>
Alabama	\$107,563,968	5,555	6,048	· · · ·		93	89	77%
Alaska	\$38,517,039	471	565	670	703			15%
Arizona	\$159,680,887	4,150	6,246	1,262	1,577	423	233	26%
Arkansas	\$54,679,908	3,544	2,769			162	86	100%
California	\$946,841,833	33,169	32,194	247	350	3,005	1,666	39%
Colorado	\$89,238,668	3,370	4,289	60	80	163	190	35%
Connecticut	\$47,054,372	1,928	2,278	•				57%
Delaware	\$13,199,992	635	849					13%
District of Columbia	\$15,623,618	1,032	1,118					100%
Florida	\$304,713,474	13,847	17,212			1,046	445	90%
Georgia	\$179,353,244	11,312	8,275			172	83	98%
Hawaii	\$21,288,971	993	1,291					22%
Idaho	\$42,177,936	780	1,514	83	121	328	245	31%
Illinois	\$268,031,152	12,084	13,830			134	127	59%
Indiana	\$112,353,813	5,179	6,314					32%
lowa	\$52,110,895	2,577	2,994					43%
Kansas	\$58,716,305	2,138	2,939	26	36			27%
Kentucky	\$125,661,348	5,607	6,556			105	39	24%
Louisiana	\$147,496,182	10,642	7,065	· · · · · ·				87%
Maine	\$28,536,875	949	1,267	28	32			27%
Maryland	\$79,250,715	4,124	3,504					68%
Massachusetts	\$116,497,665	5,056	4,456			46	23	29%
Michigan	\$257,337,503	11,431	10,924	225	132	416	304	25%
Minnesota	\$106,093,056	4,242	3,925	336	314	303	228	17%
Mississippi	\$164,518,491	9,398	10,055	141	67		220	86%
Missouri	\$122,787,425	5,863	5,033	171	07			40%
Montana	\$38,740,356	1,070	1,344	678	771			36%
Nebraska	\$35,213,474	1,475	1,788	74	145	19	18	44%
Nevada	\$26,900,372	1,097	987	164	198	17	10	18%
New Hampshire	\$14,745,707	572	606	104	170			21%
New Jersey	\$126,903,633	5,924	5,962			35	19	91%
New Mexico	\$68,496,018	2,715	2,628	985	1,099		17	54%
New York	\$429,776,207	18,009	18,505	88	55	145	62	82%
North Carolina	\$149,849,238	6,985	9,024	76	68	171	152	96%
			856		441	171	152	
North Dakota Ohio	\$25,395,617 \$274,981,207	664	14,664	341	441			17% 30%
				1 204	1 150			
Oklahoma	\$104,028,632	6,988	4,282	1,284	1,153	1.2/0	005	71%
Oregon	\$114,943,144	1,810	2,536	159	159	1,368	905	54%
Pennsylvania	\$253,323,698	10,523	13,060			121	71	56%
Rhode Island	\$22,853,434	891	986	10	07			23%
South Carolina	\$88,915,169	5,926	3,616	43	37	51	37	86%
South Dakota	\$35,160,320	892	1,295	750	677		7.	31%
Tennessee -	\$137,717,389	6,632	7,807	. –		87	79	54%
Texas	\$554,548,099	28,685	29,553	17	17	2,848	815	77%
Utah	\$62,292,669	1,921	2,455	115	127	149	142	24%
Vermont	\$14,533,859	429	536					31%
Virginia	\$104,076,235	5,835	5,687			29	28	75%
Washington	\$160,338,901	3,500	4,362	517	561	1,043	873	39%
West Virginia	\$56,177,427	2,374	4,407					32%
Wisconsin	\$115,191,716	5,911	4,118	425	278	150	132	29%
Wyoming	\$16,238,794	512	701	110	89			11%
50 States + DC	\$6,690,666,651	294,707	305,271	8,901	9,289	12,613	7,091	58%
Guam	\$3,474,939	154	380					26%
Data sources	С	С	C	С	С	d	d	d

# APPENDIX B: HEAD START DATA (continued)

# AVERAGE SALARIES FOR HEAD START TEACHERS AND ASSISTANT TEACHERS (PROGRAM YEAR 2018-2019)<sup>4</sup>

STATE	Teachers, all degree levels	Teachers with CDA credentials	Teachers with AA degrees	Teachers with BA degrees	Teachers with graduate degrees	Assistant teachers
Alabama	\$28,834	\$17,083	\$24,376	\$30,806	\$30,483	\$18,673
Alaska	\$36,613	\$32,952	\$34,609	\$39,112	\$57,171	\$24,454
Arizona	\$34,007	\$27,658	\$30,620	\$36,289	\$45,000	\$22,080
Arkansas	\$30,013	\$22,144	\$26,754	\$31,097	\$38,840	\$22,570
California	\$38,147	\$30,698	\$32,967	\$41,330	\$46,318	\$27,319
Colorado	\$35,541	\$23,624	\$28,151	\$38,231	\$46,963	\$22,940
Connecticut	\$38,016	N/A	\$29,001	\$36,710	\$54,421	\$22,855
Delaware	\$23,221	N/A	\$20,502	\$24,141	\$26,072	\$16,451
District of Columbia	\$87,220	N/A	\$41,164	\$64,863	\$95,193	\$28,557
Florida	\$35,838	\$23,406	\$27,082	\$39,377	\$45,636	\$22,672
Georgia	\$30,216	\$23,471	\$24,589	\$31,695	\$37,633	\$20,040
Hawaii	\$37,944	\$25,650	\$42,943	\$36,891	\$40,186	\$25,957
Idaho	\$26,539	\$12,855	\$20,681	\$26,491	\$31,613	\$16,457
Illinois	\$45,846	\$18,463	\$26,742	\$40,709	\$67,720	\$27,331
Indiana	\$28,384	\$19,286	\$25,997	\$30,552	\$38,570	\$19,429
lowa	\$33,838	\$20,198	\$28,746	\$34,529	\$48,466	\$21,528
Kansas	\$38,067	\$31,398	\$27,905	\$38,971	\$48,548	\$17,473
Kentucky	\$30,240	\$21,979	\$22,814	\$30,453	\$41,951	\$16,569
Louisiana	\$29,409	\$23,225	\$27,638	\$31,711	\$41,532	\$18,297
Maine	\$32,467	N/A	\$28,967	\$33,764	\$34,113	\$23,882
Maryland	\$41,194	\$26,920	\$29,013	\$36,068	\$63,562	\$24,638
Massachusetts	\$33,830	\$31,616	\$29,991	\$34,464	\$36,634	\$25,588
Michigan	\$33,132	\$15,310	\$27,946	\$35,554	\$39,477	\$22,507
Minnesota	\$36,311	\$31,565	\$35,591	\$38,020	\$43,110	\$23,987
Mississippi	\$23,266	\$21,944	\$16,968	\$25,296	\$25,052	\$16,194
Missouri	\$28,194	\$22,003	\$25,355	\$31,168	\$36,626	\$20,234
Montana	\$27,041	\$21,187	\$25,976	\$30,679	\$29,166	\$18,534
Nebraska	\$35,433	\$23,124	\$25,584	\$34,405	\$47,696	\$18,675
Nevada	\$34,916	\$27,071	\$34,126	\$38,191	\$36,440	\$24,268
New Hampshire	\$29,461	\$23,975	\$28,274	\$30,142	\$32,668	\$21,943
New Jersey	\$45,450	\$15,235	\$23,498	\$46,172	\$57,855	\$25,277
New Mexico	\$29,090	\$21,374	\$27,054	\$35,563	\$39,424	\$18,762
New York	\$37,644	\$24,158	\$28,452	\$35,114	\$44,352	\$25,489
North Carolina	\$27,436	\$19,359	\$21,509	\$30,699	\$25,062	\$20,527
North Dakota	\$33,336	\$29,180	\$29,812	\$36,940	\$51,660	\$19,731
Ohio	\$31,533	\$19,952	\$27,450	\$31,936	\$40,197	\$22,023
Oklahoma	\$32,817	\$23,240	\$26,922	\$35,129	\$35,017	\$22,086
Oregon	\$31,311	\$26,658	\$30,854	\$33,719	\$32,515	\$21,091
Pennsylvania	\$43,947	\$14,411	\$27,638	\$43,293	\$54,745	\$22,504
Rhode Island	\$37,830	N/A	\$32,272	\$38,944	\$39,391	\$25,278
South Carolina	\$25,169	\$16,231	\$22,299	\$25,366	\$29,457	\$18,458
South Dakota	\$32,788	\$26,527	\$27,010	\$36,293	\$54,496	\$17,462
Tennessee	\$30,383	\$14,904	\$24,145	\$33,622	\$42,248	\$20,156
Texas	\$37,140	\$24,854	\$28,199	\$39,666	\$44,866	\$20,049
Utah	\$28,942	\$20,227	\$26,810	\$30,593	\$36,309	\$22,988
Vermont	\$37,171	N/A	\$29,098	\$35,352	\$41,465	\$27,308
Virginia	\$37,080	\$20,481	\$26,087	\$36,807	\$46,275	\$21,033
Washington	\$35,960	\$31,797	\$34,309	\$39,067	\$40,090	\$26,486
West Virginia	\$37,323	\$19,686	\$27,036	\$34,651	\$51,621	\$23,261
Wisconsin	\$35,472	\$10,778	\$27,295	\$38,663	\$54,631	\$19,939
Wyoming	\$28,958	\$26,751	\$25,547	\$34,344	\$41,565	\$18,045
50 States + DC	\$35,094	\$24,647	\$28,069	\$36,091	\$47,394	\$22,218
Guam	\$41,447	N/A	\$41,123	\$41,044	\$53,445	\$20,030
Data sources	d	d	d	d	d	d

# APPENDIX B: HEAD START DATA (continued)

#### DATA SOURCES

- a Data are from NIEER's survey of state supplements to Head Start and the NIEER Yearbook survey.
- b Head Start enrollment supported by state match from the Administration for Children and Families (ACF) or as reported in NIEER's survey of state supplements to Head Start or the NIEER Yearbook survey.
- c Federal spending and enrollment data from the Administration for Children and Families (ACF). ACF did not provide enrollment by single year of age. Therefore, enrollment by age was estimated based on enrollment and proportions of all enrollees who were age 3 or age 4, as reported in the 2018-2019 Head Start PIR.
- d Data from Head Start Program Information Reports (PIR) for 2018-2019.

#### NOTES

Several state's Head Start state supplements also meet the requirements for inclusion as state-funded pre-K programs in this report. The state-funded Head Start enrollment and spending numbers reflected here match those in the state pre-K section of the report for these states: Minnesota Head Start, Oregon Pre-Kindergarten, Pennsylvania Head Start program, Wisconsin Head Start.

- 1 Some programs in these states meet some or all of the required non-federal share requirement for 20% of the total costs of the program to come from non-federal sources through state funds to support children. This does not represent all state funds that may be used for Head Start but those funds used to meet the federally required match. ACF did not provide enrollment by single year of age. Therefore, enrollment by age was estimated based on enrollment and proportions of all enrollees who were age 3 or age 4, as reported in the 2018-2019 Head Start PIR.
- 2 Funded enrollment was not available by single age of year. Data shown here are estimated based on the percentage of all 3- and 4-year-olds enrolled, as reported in the 2018-2019 Head Start PIR, and the total enrollment by by state as reported by ACF. These numbers do not include children funded by state match. Migrant & Seasonal and American Indian/Alaska Native (AIAN) enrollment and funding are attributed to the state where the program is headquartered, although many programs serve children across state lines throughout the year. The sum for federal Head Start funding only represents the portion of funding provided to states and does not include funding for programs in U.S. territories, but does include AIAN and Migrant & Seasonal programs. Total federal Head Start funding, including U.S. territories, was \$6,943,889,197.
- 3 The percent of children enrolled in full-day, five day per week programs includes AIAN and Migrant & Seasonal Head Start..
- 4 National salary averages include data from programs in the U.S. territories, including Puerto Rico, as well as AIAN and Migrant & Seasonal Head Start.

# APPENDIX C: U.S. CENSUS POPULATION ESTIMATES

### NUMBER OF 3- AND 4-YEAR-OLDS, BY STATE 2018

STATE	3-year-olds	4-year-olds	Total 3- and 4-year-olds		
Alabama	59,872	59,200	119,072		
Alaska	10,582	10,597	21,179		
Arizona	89,977	89,982	179,959		
Arkansas	38,888	38,423	77,311		
California	498,325	496,104	994,429		
Colorado	68,294	68,176	136,470		
Connecticut	37,674	37,678	75,352		
Delaware	11,092	11,056	22,148		
District of Columbia	8,908	8,289	17,197		
Florida	231,519	231,848	463,367		
Georgia	134,469	133,835	268,304		
Hawaii	17,491	17,896	35,387		
Idaho	24,141	23,631	47,772		
Illinois	155,702	153,118	308,820		
Indiana	85,801	85,442	171,243		
lowa	40,477	40,374	80,851		
Kansas	38,443	38,867	77,310		
Kentucky	55,824	55,924	111,748		
Louisiana	62,025	62,022	124,047		
Maine	13,126	13,188	26,314		
Maryland	74,367	73,263	147,630		
Massachusetts	72,739	73,003	145,742		
Michigan	116,558	117,032	233,590		
Minnesota	72,308	72,786	145,094		
Mississippi	37,696	37,647	75,343		
Missouri	75,700	75,906	151,606		
Montana	12,859	12,733	25,592		
Nebraska	27,323	26,894	54,217		
Nevada	38,222	37,718	75,940		
New Hampshire	13,196	13,057	26,253		
New Jersey	105,141	105,304	210,445		
New Mexico	25,619	26,048	51,667		
New York	230,190	225,648	455,838		
North Carolina	123,840	123,626	247,466		
North Dakota	11,069	10,700	21,769		
Ohio	141,734	141,991	283,725		
Oklahoma	52,814	53,264	106,078		
Oregon	47,737	48,172	95,909		
Pennsylvania	143,556	144,288	287,844		
Rhode Island	11,078	10,870	21,948		
South Carolina	60,341	59,747	120,088		
South Dakota	12,549	12,563	25,112		
Tennessee	82,894	82,164	165,058		
Texas	414,429	412,105	826,534		
Utah	51,050	51,168	102,218		
Vermont	6,037	6,265	12,302		
Virginia	103,808	102,973	206,781		
Washington	93,747	93,125	186,872		
West Virginia	19,709	20,052	39,761		
Wisconsin	68,242	68,041	136,283		
Wyoming	7,380	7,365	14,745		
50 states + DC	4,036,562	4,021,168	8,057,730		
Guam	3,219	3,153	6,372		
Suam	5,217	5,155	0,372		

Source: U.S. Census Bureau, Population Division, Annual Estimates of the Resident Population by Single Year of Age and Sex for the United States, States, and Puerto Rico Commonwealth: April 1, 2010 to July 1, 2018. Downloaded from: https://factfinder.census.gov/faces/tableservices/jsf/pages/productview.xhtml?pid=PEP\_2018\_PEPSYASEX&prodType=tabl

# APPENDIX D: PRE-K SPECIAL EDUCATION ENROLLMENT

STATE		ear-olds		ear-olds		nd 4-year-olds
	Number enrolled	Percent of state population	Number enrolled	Percent of state population	Number enrolled	Percent of state populatior
Alabama	1,518	3%	2,534	4%	4,052	3%
Alaska	559	5%	876	8%	1,435	7%
Arizona	3,737	4%	5,993	7%	9,730	5%
Arkansas	2,941	8%	5,444	14%	8,385	11%
California	22,208	4%	30,099	6%	52,307	5%
Colorado	3,604	5%	5,020	7%	8,624	6%
Connecticut	2,711	7%	3,335	9%	6,046	8%
Delaware	694	6%	968	9%	1,662	8%
District of Columbia	407	5%	705	9%	1,112	6%
Florida	8,846	4%	14,255	6%	23,101	5%
Georgia	3,640	3%	6,030	5%	9,670	4%
Hawaii	744	4%	849	5%	1,593	5%
daho	905	4%	1,343	6%	2,248	5%
		· · · · · · · · · · · · · · · · · · ·				
llinois	9,381	6%	13,245	9%	22,626	7%
Indiana	4,709	5%	6,276	7%	10,985	6%
owa	1,646	4%	2,402	6%	4,048	5%
Kansas	3,144	8%	4,207	11%	7,351	10%
Kentucky	3,832	7%	6,362	11%	10,194	9%
Louisiana	1,768	3%	3,440	6%	5,208	4%
Maine	750	6%	1,264	10%	2,014	8%
Maryland	3,996	5%	5,064	7%	9,060	6%
Massachusetts	4,381	6%	6,499	9%	10,880	7%
Vichigan	5,500	5%	6,878	6%	12,378	5%
Minnesota	3,951	5%	6,325	9%	10,276	7%
Mississippi	1,380	4%	2,768	7%	4,148	6%
Missouri	3,890	5%	6,708	9%	10,598	7%
Montana	340	3%	554	4%	894	3%
Nebraska	1,459	5%	2,316	9%	3,775	7%
Nevada	1,869	5%	2,853	8%	4,722	6%
New Hampshire	1,023	8%	1,251	10%	2,274	9%
New Jersey	5,853	6%	7,523	7%	13,376	6%
New Mexico	1,653	6%	2,253	9%	3,906	8%
New York	19,665	9%	27,090	12%	46,755	10%
North Carolina	4,361	4%	6,782	5%	11,143	5%
North Dakota	560	5%	843	8%	1,403	6%
Ohio	6,139	4%	9,627	7%	15,766	6%
Oklahoma	1,867	4%	3,200	6%	5,067	5%
Oregon	3,165	7%	4,414	9%	7,579	8%
Pennsylvania	9,974	7%	13,978	10%	23,952	8%
Rhode Island	865	8%	1,110	10%	1,975	9%
South Carolina	2,019	3%	3,095	5%	5,114	4%
South Dakota	639	5%	981	8%	1,620	6%
Tennessee	3,191	4%	4,534	6%	7,725	5%
Гехаз	10,741	3%	18,010	4%	28,751	3%
Jtah	2,760	5%	3,700	7%	6,460	6%
Vermont	522	9%	740	12%	1,262	10%
Virginia	4,309	4%	6,485	6%	10,794	5%
Washington	3,926	4%	5,989	6%	9,915	5%
West Virginia	1,090	6%	1,648	8%	2,738	7%
Wisconsin*	3,482	5%	5,448	8%	8,930	7%
Wyoming	868	12%	1,219	17%	2,087	14%
50 States + DC	193,182	5%	284,532	7%	477,714	<u> </u>
Guam	47	1%	48	2%	95	1%

Source: Enrollment information provided by the U.S. Department of Education, Office of Special Education Programs, Number of Children with Disabilities (IDEA) Receiving Special Education and Related Services by Age: Fall 2018. Table generated from 2018 Part B Child Count and Educational Environments data in the EDFacts reporting system. Retrieved 2/21/20 from https://www2.ed.gov/programs/osepidea/618-data/state-level-data-files/index.html#bccee. \* 2016, 2017, and 2018 data were reported to be of questionable quality and were not reported by the U.S. Department of Education. Therefore, 2015 data are used as an estimate