

## NO PROGRAM

ACCESS RANKINGS 4-YEAR-OLDS

56

3-YEAR-OLDS

RESOURCES RANKINGS STATE SPENDING ALL REPORTED SPENDING

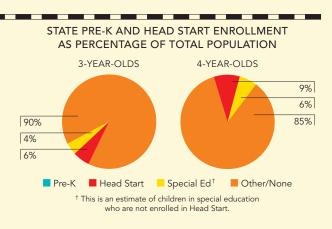


No Program

THE STATE OF PRESCHOOL 2011 - STATE PRESCHOOL YEARBOOK - NATIONAL INSTITUTE FOR EARLY EDUCATION RESEARCH - WWW.NIEER.ORG

## ACCESS

Total state program enrollment	0
School districts that offer state program	NA
Income requirement	NA
Hours of operation	NA
Operating schedule	NA
Special education enrollment	10,900
Federally funded Head Start enrollment	12,957
State-funded Head Start enrollment	0



## QUALITY STANDARDS CHECKLIST



## RESOURCES

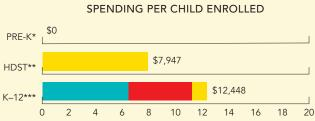
Total state pre-K spending	\$0
Local match required?	
State spending per child enrolled	\$0
All reported spending per child enrolled*	


\* Pre-K programs may receive additional funds from federal or local sources that are not included in this figure.

\*\* Head Start per-child spending for the 2010-2011 year includes funding from the American Recovery and Reinvestment Act (ARRA).

\*\*\* K-12 expenditures include capital spending as well as current operating expenditures.

Data are for the '10-'11 school year, unless otherwise noted.





TANF Spending

57