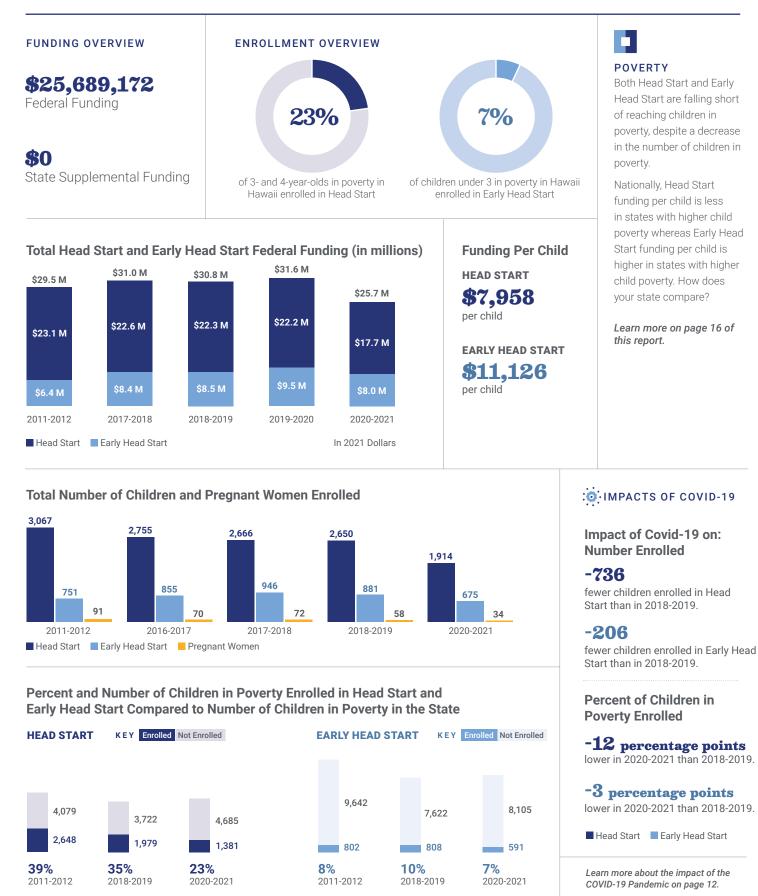
Hawaii

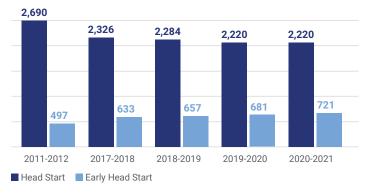


All funding and salary amounts have been adjusted for differences in cost of living between states. See the Methodology for more information.

Head Start and Early Head Start Federal Funding Per Child



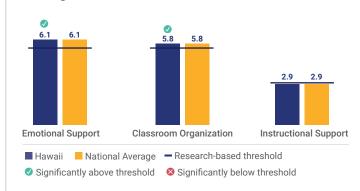
Head Start and Early Head Start Funded Enrollment



RACE & ETHNICITY

Nationally, Head Start funding per child is less in states with a higher percent of Black children in enrolled. Additionally, observed classroom quality—specifically Emotional Support and Classroom Organization scores—was significantly lower in states in which Black children were a larger percentage of Head Start enrollment.

Learn more on page 18 of this report.



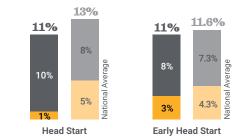
STATE VARIATION

There are large state-by-state differences in Head Start and Early Head Start funding, enrollment, teacher salaries, program components, and quality that are not explained by differences in state population eligibility and needs. How does your state compare?

Learn more on page 22 of this report.



- IEP/IFSP at enrollment
- IEP/IFSP determined during program year

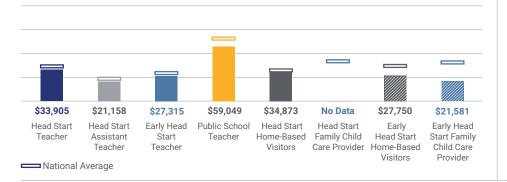


IMPACTS OF COVID-19

Nationally, the Covid-19 pandemic did not have a negative impact on staff turnover, though it is still concerning that 14% of Head Start and Early Head Start staff left during the program year. How did your state compare?

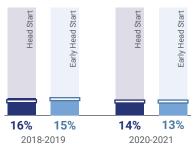
Average Head Start and Early Head Start Education & Child Development Staff Salaries Compared to Public School Teacher Salaries

Salaries adjusted for state cost of living.



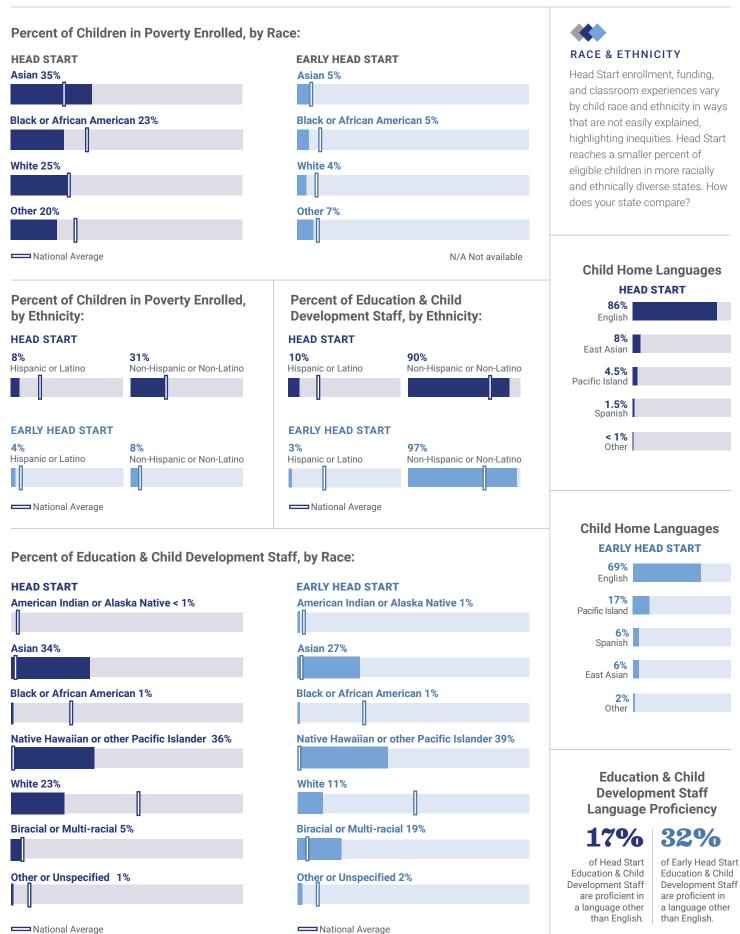
Head Start and Early Head Start Staff Turnover

2018-2019 compared to 2020-2021



National Average

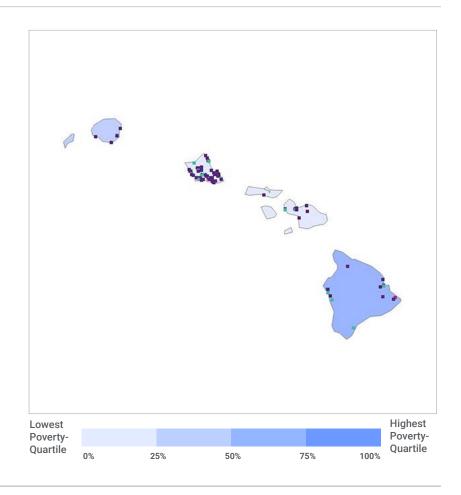
Funded Enrollment Average CLASS Pre-K Scores 2016-2019



32%

Location of Head Start Centers Compared to the Percent of Families with Children under age 5 in Poverty, by County

Total Centers	114
Head Start	81
Early Head Start	30
Head Start & Early Head Start	3
AIAN Head Start & Early Head Start	0
Migrant and Seasonal Head Start	0



The location of Head Start programs in relation to where children in poverty live varies greatly by state.



In some states centers tend to be concentrated in higher poverty counties; but in other states, the location of Head Start centers is related to population density.

States should ensure programs are accessible to eligible families. This could include ensuring programs are located in neighborhoods near children living in poverty and/or providing transportation to a greater number of children.

Learn more on page 22 of this report.

